



8 NATIONAL CHAMPIONSHIPS | 49 SEC TITLES | 31 SEC TOURNAMENT CHAMPIONSHIPS | 56 ALL-AMERICANS | 138 NBA DRAFT PICK:

#17/17 KENTUCKY (18-7, 8-4) at LSU (13-12, 5-7)

Wednesday, Feb. 21 • 9 p.m. ET • Pete Maravich Assembly Center (13,215) • Baton Rouge, La. #GoBigBlue • #LaFamilia • @KentuckyMBB 🕐 👔 @

PREVIOUS GAME'S STARTERS

THE MATCHUP

	Series Breakdown	
	Overall - UK, 92-28	1
_	At LSU - UK, 32-19	2
	Calipari vs. LSU - 15-4	5
	McMahon vs. UK - 0-1	7
	Current UK Streak - W2	Ċ,

John Calipari	Matt McMahon
Overall Record: 850-260*	Overall Record: 181-98
Record at UK: 405-120	Record at LSU: 27-31
Overall Seasons: 32nd	Overall Seasons: 9th
at Kentucky: 15th	at LSU: 2nd
*on-court record	

BY THE NUMBERS

71.0	Nation's all-time leader in winning percentage
49	SEC regular-season titles in program history
24	Reeves' points to become a UK 1,000-point scorer
12	Sheppard's steals rank in UK single-season history

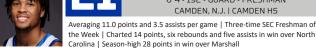
TALE OF THE TAPE

UK	STATISTIC	OPP.
88.2	Points Per Game	77.3
38.6	Rebounds PG	35.9
17.4	Assists PG	12.0
6.2	Blocks PG	3.8
7.8	Steals PG	8.4
10.1	Turnovers PG	12.9
.490	FG Pct.	.460
.405	3-Pt FG Pct.	.358
.752	FT Pct.	.720
+1.7	Assist-to-TO Ratio	+0.9

A UK WIN WOULD ...

- Improve Calipari's all-time conference record to 402-130, including 194-64 in the SEC
- Mark the fourth straight win away from home
- Improve UK to 8-3 in games played away from Rupp Arena in 2023-24
- Push UK's record to 334-69 under Calipari against unranked competition
- Be the third straight over LSU

ATAL A	1
	1
Jane Carlo	1





ANTONIO REEVES 6-6 · 195 · GUARD · SENIOR

D.J. WAGNER 6-4 • 192 • GUARD • FRESHMAN CAMDEN, N.J. | CAMDEN HS

CHICAGO | ILLINOIS STATE UNIVERSITY Averaging a team-high 19.5 points per game | Scored 30 points in the win at

Louisville | Has double-digit points in 24 games and 20+13 times | Jerry West Award Top 10 candidate | 24 points shy of 1,000-point club at Kentucky



JUSTIN EDWARDS 6-8 • 203 • FORWARD • FRESHMAN PHILADELPHIA I IMHOTEP INSTITUTE CHARTER HS

Averaging 8.1 points and 3.5 rebounds per game | Had a career-high 17 points, including 6 of 6 from the free-throw line in the win at Vanderbilt | Topped double-digit scoring in nine games | Has recorded 2+ steals in eight games



ADOU THIERO 6-8 • 222 • GUARD • SOPHOMORE PITTSBURGH I QUAKER VALLEY HS

Recording 7.6 points and 5.4 rebounds per game | Had a double-double with career highs in points (16) and rebounds (13) against No. 1-ranked Kansas | Missed eight games with injury | Made 13 starts in 17 appearances



POINTS PER GAME

REBOUNDS PER GAME

ASSISTS PER GAME

STEALS PER GAME

BLOCKS PER GAME

3-POINTERS

FIELD-GOAL PERCENTAGE (min. 100 att.)

FREE-THROW PERCENTAGE (min. 50 att.)

19.5

15.6

7.5

5.1

41

2.6

2.6

1.8

3.1

1.0

65

39

.526

.529

.865

.811

STAT LEADERS

UK Antonio Reeves

LSU Jalen Cook

UK Tre Mitchell

IJК

LSU

UK

LSU

LSU

UK

LSU

UK

LSU

UK

LSU Jordan Wright

Reed Sheppard

Jordan Wright

Reed Sheppard

Jordan Wright

UK Ugonna Onyenso

Antonio Reeves

Jordan Wright

Reed Sheppard

Antonio Reeves

Will Baker

LSU Jordan Wright

Jalen Reed

UGONNA ONYENSO 7-0 • 247 • FORWARD • SOPHOMORE

OWERRI, IMO STATE, NIGERIA I PUTNAM SCIENCE

Logging 4.3 points, 5.1 rebounds and 3.1 blocks per game | Has multiple rejections in 12 games | Registered career highs in points (13), rebounds (16) and blocks (8) against Florida | Per KenPom, block rate percentage is 18%

NEED TO KNOW

Kentucky has not played a complete game at full-strength this season.

Antonio Reeves has scored in double figures in all but one game and has 13 games with 20 or more points. He is the only Power 5 player in the country averaging at least 1.5 made 3-pointers and at least .490 from the field, .400 from 3-point range and .860 from the free-throw line.

Reed Sheppard is the only player in the country that has made 50 3-pointers, dished out 100 assists and snatched 60 steals. He ranks third in UK single-season history as a freshman with 65 steals and that mark is good for 12th among all UK players in its history.

UK ranks fourth in the nation in blocks per game with an average of 6.2. Ugonna Onyenso has multiple blocks in 12 games and averages 3.1 swats to lead the way.

The Wildcats limited both Ole Miss and Auburn to 63 points or fewer and a .369 field-goal clip or lower last week.

MER	ICAN	s I	138 NBA DRAFT PIC	ΓKS	
5	CHE	DU	LE		
0	стое	BER			
27	16/16	-/-	GEORGETOWN COLLEGE [^]	SECN	W, 92-69
N	OVE	MBE	R		
2	16/16	-/-	KENTUCKY STATE [^]	SECN+	W, 99-53
6	16/16	-/-	NEW MEXICO STATE	SECN	W, 86-46
10	16/16	-/-	TEXAS A&M-COMMERCE ¹	SECN+	W, 81-61
14	17/16	1/1	vs. Kansas ²	ESPN	L, 89-84
17	17/16	-/-	STONEHILL ¹	SECN+	W, 101-67
20	16/16	-/-	SAINT JOSEPH'S ¹	SECN	W, 96-88 ⁰⁷
24	16/16	-/-	MARSHALL	SECN	
28	12/12	8/8	MIAMI ³	ESPN	,
	ECEN				.,
2			UNC WILMINGTON	SECN	L, 80-73
9	16/17		vs. Penn⁴	ESPN2	W, 81-66
16			vs. North Carolina ⁵	CBS	W, 87-83
21	9/9		at Louisville	ESPN	W, 95-76
29	8/10	-/-	ILLINOIS STATE	SECN	W, 96-70
JA	NUA	RY			
6	6/6	-/-	at Florida*	ESPN	W, 87-85
9	6/6	-/-	MISSOURI*	ESPN	W, 90-77
13	6/6	-/-	at Texas A&M*	ESPN	L, 97-92 ⁰⁷
17	8/10	RV/NR	MISSISSIPPI STATE*	ESPN2	W, 90-77
20	8/10	-/-	GEORGIA*	SECN	W, 105-96
23	6/6	-/-	at South Carolina*	SECN	L, 79-62
27	6/6		at Arkansas*	ESPN	W, 63-57
	10/8		FLORIDA*	ESPN	L, 94-91 ⁰⁷
FE	EBRU				
3			TENNESSEE*	ESPN	L, 103-92
6	17/15		at Vanderbilt*	SECN	W, 109-77
10	17/15	RV/RV	GONZAGA	CBS	L, 89-85
13	22/20	RV/NR	OLE MISS*	ESPN	W, 75-63
17			at Auburn*	ESPN	W, 70-59
21			at LSU*	ESPN	9 p.m.
			ALABAMA	CBS	4 p.m.
			at Mississippi State*	ESPN	7 p.m.
_	IARC			600	1.20
2			ARKANSAS*	CBS	1:30 p.m.
6 9	-/- -/-		VANDERBILT*	SECN	9 p.m.
9	-/-	-/-	at Tennessee*	CBS	4 p.m.

All times Eastern | *SEC conference game | HOME GAMES IN CAPS

[^] Exhibition game
¹ Wildcat Challenge presented by Kentucky Tourism

- (Rupp Arena | Lexington, Ky.)
- ² Champions Classic (United Center | Chicago)

³ ACC/SEC Challenge (Rupp Arena | Lexington, Ky.)

⁴ Wells Fargo Center | Philadelphia

BROADCAST INFO

TELEVISION Play-by play: Dave Pasch Analyst: Jay Williams

UK RADIO Play-by play: Tom Leach Analyst: Jack Givens

SiriusXM App



SATELLITE RADIO







TV CHART



No.	NAME	Pos.	HT.	Wт.	CL.	HOMETOWN (PREVIOUS SCHOOL)	Head Coach: John Calipari (Clarion, 1982)
2	Aaron Bradshaw	F	7-1	226	Fr.	Rahway, N.J. (Camden HS)	Associate to the Head Coach: James "Bruiser" Flint (St. Joseph's, 1987)
23	Jordan Burks	F	6-8	202	Fr.	Decatur, Ala. (Overtime Elite)	Associate Coach: Orlando Antigua (Pittsburgh, 1995)
14	Brennan Canada	F	6-5	200	Gr.	Mount Sterling, Ky. (George Rogers Clark HS)	Assistant Coaches: Ronald "Chin" Coleman (Lamar, 1997), Chuck Martin
13	Grant Darbyshire	G	6-3	190	So.	Cincinnati (Sycamore HS)	
0	Rob Dillingham	G	6-3	176	Fr.	Hickory, N.C. (Overtime Elite)	(Monmouth, 1993), John Welch (UNLV, 1986)
1	Justin Edwards	G	6-8	203	Fr.	Philadelphia (Philadelphia Imhotep Institute HS)	Assoc. AD/Basketball Operations: Chris Woolard (UCLA, 1997)
20	Joey Hart	G	6-5	203	Fr.	Linton, Ind. (Linton-Stockton HS)	Director of Basketball Admin.: Will Barton (Kentucky, 2013)
22	Walker Horn	G	6-3	190	So.	Austin, Texas (Westlake HS)	Assistant to the Head Coach and Director of Player Development:
44	Zvonimir lvišić	F	7-2	234	Fr.	Vodice, Croatia	Brett Rybak (Otterbein, 2008)
4	Tre Mitchell	F	6-9	231	Gr.	Pittsburgh (West Virginia University)	Strength and Conditioning Coach: Brady Welsh (Eastern Illinois, 2015)
33	Ugonna Onyenso	F	7-0	247	So.	Owerri, Imo State, Nigeria (Putnam Science Acad.)	Head Athletic Trainer: Geoffrey Staton (North Carolina, 2007)
12	Antonio Reeves	G	6-6	195	Sr.	Chicago (Illinois State University)	
15	Reed Sheppard	G	6-3	187	Fr.	London, Ky. (North Laurel HS)	Equipment Manager: Mark Evans (Kentucky, 2013)
3	Adou Thiero	G	6-8	222	So.	Pittsburgh (Quaker Valley HS)	
21	D.J. Wagner	G	6-4	192	Fr.	Camden, N.J. (Camden HS)	
25	Kareem Watkins	G	5-8	175	Sr.	Camden, N.J. (Kingsway Regional HS)	



POLLS, STATS, MEDIA INFO

		Week	ly Med	lia Sch	edule	all time	es ET unless inc	licated otherwise
21 wed. at LSU 9 p.m. ESPN	22_{Thu.} Practice 3 p.m. No media availability	23 Fri. Practice 3 p.m. UK players availability TBD			25 Sun. Practice 3 p.m. No media availability	26 Mon. Practice 3 p.m. UK assistant coach availabil- ity TBD Depart for Starkville	p.m. at Mississipp 7 p.m. ESPN t coach availabil-	
Communications & PR Staff Second Staff Deb Moore Senior Associate Director Cell - 859.559.5781 Email - deb.moore@uky.edu Second Staff Second Staff Second Staff Cell - 215.990.0199 Email - gregory.welsh@uky.edu Second Staff Requests Second Staff Second Staff Buy Staff Second Staff Second Staff Cate And Close Five days prior to game day online at stortssystems.com/Kentucky: Second Staff Second Staff Second Staff Second Staff Second Staff Second Staff Second Staff Cell Collowing: Professionalism Professionalism Staff Second Staff Second Staff Second Staff Second Staff Second Staff Second Staff Cate And Close Five days prior to game day online at storts storts stortstorts stortstortst		 Deb Moore Senior Associate Director Cell - 859.559.5781 Email - deb.moore@uky.edu Greg Welsh Assistant Director Cell - 215.990.0199 Email - gregory.welsh@uky.edu Media Information TAL REQUESTS Tennessee Iowa State Marquette Duke Kansas Tennessee Iowa State Marquette Duke Kansas North Carolina Alabama Auburn Alabama Auburn Creighton Dayton Alabama Auburn Creighton Dayton Saint Mary's Saint Mary's Saint Mary's Saint Mary's Saint Mary's Saint Mary's San Diego State Colorado State South Carolina Washington State Colorado State South Carolina Washington State Feistigan State, TCU, South Florida, New Mexico, Florida Atlantic, Utah State, Grand Canyon, Nevada, Pitt, Clemson, Appalachian 		 Polls USA Today Coaches Poll Feb. 19 UConn (32) Houston Purdue Arizona Tennessee Iowa State Duke Marquette North Carolina Kansas Baylor Illinois Alabama Auburn Creighton Dayton Creighton Dayton Sant Mary's Sant Diego State South Carolina South Carolina BYU Washington State Texas Tech Colorado State TCU Receiving Votes: Gonzag, Virginia, Florida, South Florida, Utah State, Michigan State, Grand Canyon, Wisconsin, Clemson, Oklahoma, Florida Atlantic, Nevada, James Madison, Boise State 		UK in the Rankings Category Stat SEC [NCAP Scoring Scoring 88.2 2nd [3rd] Scoring Defense 77.4 13th [306] Scoring Margin +10.8 4th [32nd] Free-Throw % -752 4th [32nd] Free-Throw % -490 1st [13th] Field-Goal % -490 1st [13th] Field-Goal % -405 1st [13th] 3-Point FG % -405 1st [13th] 3-Point FG % -405 1st [15th] Rebounding Margin +1.0 8th [177th] Opponent Rebs. Per Game 33.3 12th Rebounding Margin +2.1 4th [65th] Assists Per Game 1.3.2 10th [174t] Off. Rebo. Per Game 2.8 1st [21st] Def. Rebound % .298 9th 3-Point FG Per Game 9.6 2.01d [17th] Def. Rebound % .298 9th 3-Point FG Per Game 9.6 2.01 [17th] Def		
						Assist-to-TO Ratio/Wagiler Assist-to-TO Ratio/Wagiler Assists Per Game/Sheppard Assists Per Game/Mitchell Blocks Per Game/Mitchell Double-Double/Mitchell Double-Double/Mitchell Double-Double/Sheppard Double-Double/Sheppard Double-Double/Sheppard Double-Double/Sheppard Double-Double/Wagner Field-Goal %/Dillingham Free-Throw %/Reeves Field-Goal %/Reeves Field-Goal %/Reeves Minutes Per Game/Mitchell Points Per Game/Mitchell Steals Per Game/Mitchell Steals Per Game/Mitchell Steals Per Game/Sheppard 3-Pointers Per Game/Reeves 3-Pointers Per Game/Reeves 3-Pointers Per Game/Dillingham	1.14 4 1 1 1 1 .493 .485 .865 33:05 19.5 19.5 19.5 19.5 19.7 7.5 2.60 .439 2.60	(11148(f) (011130(f) (011130(f) (011111) (011111) (011111) (011111) (011111) (011111) (011111
other team quarters are priva not permitted in these areas u university personnel. PRACTICE/PRESS CONFEREI		Team Alabama Tennessee	SEC Record 10-2 9-3			Upcoming		*as of Feb. 1
closed to the media. Player interviews are conduc available to all UK media. UK w views, but they must be subm uled availability. Coach John Calipari will meet once a week in the Memorial (Game-day shoot-arounds are	closed to the media.	Auburn South Carolina Florida Kentucky Ole Miss	9-4 9-4 8-4 8-4 6-6	20-6 (21-5 (18-7 (19-6 (769) 808) 720) 720)	Feb. 2 Contest Wednesday, Feb. 21 Florida at Alabama Georgia at Vanderbilt Kentucky at LSU Ole Miss at Mississippi State Saturday, Feb. 24 Missouri at Arkansas	Time 7 p.m. 8:30 p.m. 9 p.m. 9 p.m.	TV Network ESPN2 SEC Network ESPN2 ESPN2
TELEPHONE PLAYER INTERVIEWS Telephone interviews are available to the media on a call-back basis. Individual player and coach telephone numbers will not be given to members of the media. Players are instructed not to conduct interviews when contacted directly by telephone. The Communications and Public Relations office will arrange for telephone interviews at a time most con- venient for the student-athlete. Other special requests are handled on a case-by-case basis. POSTGAME INTERVIEWS Following each game, there is a cooling-off period, during which time the players shower and dress. Approximately 10 minutes after the game ends, Coach Calipari conducts his postgame press conference while a player speaks to the UK Sports Network. Following Coach Calipari's press conference in the Rupp Arena interview room and the cooling-off period, selected UK players are available in the interview room.		Mississippi State Texas A&M LSU Georgia Arkansas	6-6 6-6 5-7 4-8 3-9	17-8 (15-10 13-12 14-11 12-13	(.600) (.520) (.560)	Vanderbilt at Florida South Carolina at Ole Miss Alabama at Kentucky Auburn at Georgia Texas A&M at Tennessee Mississippi State at LSU Tuesday, Feb. 27 Kentucky at Mississippi State Georgia at LSU	1 p.m. 3:30 p.m. 4 p.m. 6 p.m. 8 p.m. 8:30 p.m. 7 p.m. 7 p.m.	SEC Network SEC Network CBS SEC Network ESPN SEC Network SEC Network
		Vanderbilt Missouri	2-10 0-12	7-18 (8-17 (Vanderbilt at Arkansas Wednesday, Feb. 28 Missouri at Florida Auburn at Tennessee South Carolina at Texas A&M Alabama at Ole Miss	9 p.m. 6:30 p.m. 7 p.m. 8:30 p.m. 9 p.m.	SEC Network SEC Network ESPN2 SEC Network ESPN2

Honoring the Cats

Aaron Bradshaw

• SEC Freshman of the Week (Jan. 8)

Rob Dillingham

- Associated Press National Player of the Week (Feb. 6)
- SEC Freshman of the Week (Feb. 5)

Antonio Reeves

- Naismith Trophy Men's College Player of the Year Midseason Team
- Wooden Award late season Top 20
- Jerry West Award Top 10
- Dick Vitale National Player of the Week (Jan. 22)
- Bluegrass Sports Commission MVP of Kentucky-Louisville Game (Dec. 21)

Reed Sheppard

- SEC Freshman of the Week (Dec. 26)
- SEC Freshman of the Week (Dec. 4)

D.J. Wagner

- SEC Freshman of the Week (Jan. 22)
- SEC Freshman of the Week (Dec. 18)
- SEC Freshman of the Week (Nov. 27)

Clutch Free Throws

Free throws during a two-possession game (six points or less) at any point with 3:00 or less to play or overtime:

Player	FTs	Pct.
Reed Sheppard	17-20	.850
D.J. Wagner	5-6	.833
Justin Edwards	3-4	.750
Antonio Reeves	3-4	.750
Ugonna Onyenso	4-6	.667
Aaron Bradshaw	4-7	.571
Tre Mitchell	6-11	.545
Rob Dillingham	3-6	.500
Adou Thiero	0-2	.000
Kentucky	44-63	.698

All-Time Winningest Schools

SCHOOL	WINS
1. Kentucky	2,393
2. Kansas	2,390
3. North Carolina	2,363
4. Duke	2,293
5. UCLA	2,001
6. Syracuse	1,989
7. Temple	1,986
8. Notre Dame	1,959
9. St. John's	1,936
10. Indiana	1,926
	*As of Feb. 18, 2024

Last Time Out: Auburn Recap

Kentucky has heard it all season long. The Cats have heard how their defense and toughness are not up to the level of what is expected.

On Saturday night, UK faced a tough task. The Cats faced a red-hot Auburn team that was 13-0 at home, ranked 13th in the country and that had won 43 of its last 45 games at home.

No. 22 Kentucky (18-7, 8-4 Southeastern Conference) showed solid defensive play and toughness in a hostile environment on Saturday night, as the Cats beat Auburn 70-59. UK never trailed and held Auburn to just 30.9 percent shooting from the floor and made the most of Auburn's 12 turnovers, converting those into 23 points.

Antonio Reeves led the Cats with 22 points and Adou Thiero added 14 points and eight rebounds. Rob Dillingham had 11 points, all in the first half, while Ugonna Onyenso had seven points and 11 rebounds

Kentucky scored first on a Justn Edwards dunk before Auburn tied the game at 2-2. The Cats would score the next nine points, including five from Dillingham, to lead 11-2.

Auburn (20-6, 9-4) would get a three from Chad Baker-Mazara to get within six, 11-5 before Reeves hit a pair of free throws to give UK a 13-5 advantage. After Auburn scored four straight, Kentucky got D.J. Wagner layup and a three from Reeves to extend the lead to 18-9 and force an Auburn timeout.

UK would extend the lead to 19-9 on an Onyenso free throw, but Auburn scored the next four points to make it 19-13. However, Kentucky responded with an 8-2 run, the last six of which came from Theiro, to lead 27-15 with 5:09 left in the half.

Auburn fought back, scoring the next five points before a Reed Sheppard bank shot gave the Cats a 29-20 lead. Auburn would get back within five, 30-25, before UK got another Reeves three and four straight points from Dillingham to extend the lead to 37-25 with 1:11 remaining in the half. UK would hold a 39-29 lead at the break.

Kentucky scored the first four points of the second half to lead 43-29. Auburn answered with a 7-2 run to get back within nine, 45-36. After a Theiro dunk, Auburn responded with an 8-2 run to make it 49-44 with 11:53 to play.

Once again, UK responded. Reeves drove to the basket for a layup and Thiero hit a pair of free throws to make it 53-44. After a K.D. Johnson basket for Auburn, Reeves made another layup, then a three to extend the lead to 58-46 with 8:38 to play. A pair of Wagner free throws made it 60-46.

Auburn would not go away. The Tigers mounted a 10-4 run to make it 64-56 with 2:59 to play. Auburn would eventually get within seven, 66-59, but UK scored the final four points to seal the victory.

<u>Cats Yet to be at Full Strength for a Complete</u> <u>Game</u>

With only six regular-season games reamining, the 2023-24 season, the Wildcats have yet to be at full strength for a full game. The Wildcats' highly-anticipated full roster made its debut against Ole Miss on Feb. 13, but early in the second half Tre Mitchell suffered a left shoulder injury and did not return. His status is to be determined.

Eight players have missed a total of 49 games because of injury, illness or other factors. Among regular-rotation players only Antonio Reeves, Reed Sheppard and Jordan Burks have been available every game.

Aaron Bradshaw: Missed the team's first seven games recovering from offseason foot surgery. He returned to action Dec. 2 vs. UNC Wilmington

Rob Dillingham: Missed the game at Arkansas with an illness Justin Edwards: Missed the home game vs. Florida with a leg injury

Zvonimir Ivišić: Missed the team's first 16 games of the season and was cleared to play for the Georgia game on Jan. 20

Tre Mitchell: Did not play at Vanderbilt or at home vs. Gonzaga with a back injury. Returned against Ole Miss but missed the majority of the second half with a left shoulder injury and did not play at Auburn

Ugonna Onyenso: Missed the team's first nine games recovering from offseason foot surgery. He returned to action Dec. 16 vs. North Carolina

Adou Thiero: Has missed eight total games this season, including seven in row beginning with the Dec. 29 game vs. Illinois State

D.J. Wagner: UK's everyday starter at point guard, missed UK's games against UNC Wilmington and back-to-back home games against Florida and Tennessee, as well as the road game at Vanderbilt with a seperate ankle injuries. Wagner has been out of the lineup in losses to UNC Wilmington, Florida and Tennessee

Antonio Th-REEVES: All-America Candidate

Senior Antonio Reeves is firmly cemented in the race to become an All-American. He is among the final 10 candidates for the Jerry West Award, honoring the nation's best shooting guard as well as a Wooden Award late season Top 20 finalist and the Naismith Trophy midseason list.

He is UK's leading scorer at 19.5 points per game. Reeves is tallying marks of 49.3% from the field, 43.9% from 3-point range and 86.5% from the free-throw line -- all career bests. He is the only Power 5 player averaging at least 1.5 made 3-pointers and tallying at least .490% from the field, .435 from 3-point range and .865 from the charity stripe.

He tallied 30 points in a win at Louisville and followed that performance with 27 against Illinois State. He was just the fourth UK player to ever score 30 or more in the series vs. Louisville. With the 30-point effort at Louisville, Reeves joined Oscar Tshiebwe (4), Malik Monk (4) and Jamal Murray (3) as the only players in the UK-Calipari era to have multiple games with 30 or more points.

Reeves has topped double-figure scoring in all but one game this season and eclipsed the 20-point plateau in 13 games. He is just the second UK player under John Calipari to have 20 career 20-or-more scoring efforts in his career, joining 2022 National Player of the Year, Tshiebwe, in that category. Nine of his 23 career 20-plus point scoring efforts have come on the road.

Against Georgia, he eclipsed 2,000 career points combining his time at Illinois State and at Kentucky. As a Wildcat, he's just 24 points shy of reaching the 1,000-point plateau.

In his career with UK he has 49 double-digit scoring games, 38 games with multiple made 3s, 23 20-point games and eight games with five or more made 3s.

He's also moving up the charts in UK's record books from long range:

Kentucky Career Leaders in 3-Point Field Goals

1. Tony Delk (283 in 133 games, 2.13 per game) 2. Keith Bogans (254 in 135 games, 1.88 per game)

- 15. Patrick Sparks (151 in 69 games, 2.19 per game)
- 16. Jamal Mashburn (148 in 98 games, 1.51 per game)
- 17. Richie Farmer (147 in 118 games, 1.25 per game)
- 18. Antonio Reeves (145 in 59 games, 2.46 per game)

Forever Young

Similar to early teams under John Calipari's direction, the 2023-24 Kentucky Wildcats are one of the nation's youngest teams. With an average age of 20.0 years, the Cats rank as the seventh youngest team in the country. Only Arizona, at 19.77 years is younger from a Power Five standpoint.

This UK team is powered by the nation's No. 1 recruiting class. Calipari has had success before with teams led by the nation's best first-year players. Results of other No. 1 ranked classes under Calipari and corresponding seasons:

- 2010 35-3 (SEC Champion, SECT Champion, Elite Eight)
- 2011 29-9 (SECT Champion, Final Four)
- 2012 38-2 (SEC Champion, National Champion)
- 2013 21-12
- 2014 29-11 (Final Four)
- 2016 27-9 (SEC Champion, SECT Champion, Sweet 16)
- 2017 32-6 (SEC Champion, SECT Champion, Elite Eight)

Similar Stories ...

In 15 years as head coach of the Wildcats, John Calipari has won a national title, claimed six Southeastern Conference regular-season crowns, six league tournament titles and won more NCAA tournament games than any other coach during this span. He's also led teams plagued by slow starts to memorable late-season runs:

• The 2020 squad suffered a home loss to Evansville in November, lost back-to-back games in Las Vegas prior to Christmas and fell to 16-5 on Feb. 1 with a loss at Auburn. The Wildcats would then rattle off eight straight wins and nine of their last 10 to win the SEC regular-season by a comfortable margin of three games. COVID-19's rise in the United States canceled the SEC and NCAA Tournaments

• In 2018, the Wildcats lost four in a row from Feb. 3-14, marking the first four-game losing streak during Calipari's UK tenure. That team went on to win nine of its next 10 games and captured the SEC Tournament title



2023-24 Lead-Deficit Comparison

Opponent E	Biggest Lead	Biggest Deficit	Biggest Run	Changes	Ties	Led	Trailed	Result
NEW MEXICO ST.	40 (2nd)	4 (1st)	17-0	2	0	36:41	3:01	W, 86-46
A&M-COMMERCE	22 (2nd)	13 (1st)	9-0	1	0	27:41	11:20	W, 81-61
vs. Kansas	14 (2nd)	9 (1st)	8-0	10	8	18:58	15:29	L, 89-84
STONEHILL	37 (2nd)	6 (1st)	14-0	3	1	35:46	3:45	W, 101-67
SAINT JOSEPH'S	9 (2nd)	5 (1st)	8-0	3	8	33:05	7:23	W, 96-88 ⁰⁷
MARSHALL	41 (2nd)	2 (1st)	10-0	2	0	38:07	1:18	W, 118-82
MIAMI	29 (2nd)	6 (1st)	10-0	3	3	28:37	9:54	W, 95-73
UNC WILMINGTON	6 (2nd)	14 (1st)	9-0	4	2	4:27	34:30	L, 80-73
vs. Penn	17 (2nd)	-	10-0	-	2	37:41	0:00	W, 81-66
vs. North Carolina	12 (2nd)	1 (2nd)	8-0	2	3	37:13	0:16	W, 87-83
at Louisville	26 (2nd)	5 (1st)	12-0	7	4	33:14	4:31	W, 95-76
ILLINOIS STATE	28 (2nd)	4 (1st)	9-0	5	2	33:52	4:36	W, 96-70
at Florida	5 (2nd)	11 (1st)	7-0	4	7	5:25	28:35	W, 87-85
MISSOURI	15 (2nd)	2 (1st)	7-0	4	2	37:37	0:57	W, 90-77
at Texas A&M	7 (2nd)	11 (1st)	7-0	8	11	11:59	27:33	L, 97-92 ⁰⁷
MISSISSIPPI STATE	20 (1st)	3 (1st)	13-0	2	1	37:37	1:06	W, 90-77
GEORGIA	28 (2nd)	3 (1st)	11-0	3	2	34:11	4:59	W, 105-96
at South Carolina	5 (1st)	20 (2nd)	6-0	5	2	7:09	29:25	L, 79-62
at Arkansas	10 (2nd)	10 (1st)	8-0	5	3	11:00	25:28	W, 63-57
FLORIDA	10 (1st)	7 (OT)	7-0	29	15	28:36	8:34	L, 94-91 ^{от}
TENNESSEE	_	16 (2nd)	8-0	0	0	0:00	39:48	L, 103-92
at Vanderbilt	33 (2nd)		8-0	0	0	39:41	0:00	W, 109-77
GONZAGA	6 (2nd)	13 (1st)	12-0	5	2	5:02	33:49	L, 89-85
OLE MISS	17 (2nd)	6 (1st)	10-0	3	1	27:46	11:19	W, 75-63
at Auburn	16 (2nd)		9-0	0	1	38:39	0:00	W, 70-59
at LSU	-	-	-		-	-	-	-
ALABAMA	_	-	_	-	-	-	_	-
at Mississippi State	_		_		-	-	_	-
ARKANSAS	-	-	-	-	-	-	-	-
VANDERBILT	-	-	-	-	-	-	_	-
at Tennessee	-	_	_	-	-	-	_	-
BIGGEST/MOST	41	20	17-0	29	15	39:41	39:48	
TOTALS						649:04	307:56	

 The 2017 squad lost three of four games from Jan. 24-Feb. 4 before rattling off 14 straight victories. Within that run, the Wildcats won the SEC Tournament title and marched all the way to the Elite Eight before a buzzer-beater by eventual champion North Carolina ended their tournament run

 In 2014, the freshman class was heralded as the best ever and preseason expectations had fans dreaming of a 40-0 season. However, that team dropped nine regular-season games before putting together one of the most magical NCAA Tournament runs in program history. The Cats overcame double-digit deficits in all but one game and were led by late-game heroics from Aaron Harrison all the way to the NCAA Championship game

• In 2011, the Wildcats lost six times on the road in SEC play before charting a 10-game winning streak that included an SEC Tournament title and a run to Calipari's first Final Four with UK. Behind late-game heroics from Brandon Knight, that team knocked off the tournament's No. 1 overall seed in Ohio State and upset North Carolina to reach the Final Four

U-Gonna Get Blocked by Onyenso

A staple of John Calipari-coached defenses is the ability to block shots and the 2023-24 squad resembles some of his early teams with a trademark shot-blocker.

Led by sophomore Ugonna Onyenso the Wildcats rank fourth in the country with 6.2 blocks per game. Since Onyenso returned to the lineup against North Carolina, UK is rejecting 7.1 shots per game -- that mark would lead the nation.

Per KenPom.com, UK's 16.3 block percentage ranks third in the country. Onyenso's 18% leads the county.

• Onyenso tied David Robinson (Navy, 1987) with 10 blocks inside of Rupp Arena on Feb. 13 against Ole Miss. It's the most blocks for a UK player ever in the building's history.

• The 10 blocks were the most since Nerlens Noel had a program-record 12 swats at Ole Miss in 2013.

• With 50 blocks in just 16 games, Onyenso already ranks among the top 40 in program history in single-season allure.

• His 3.125 blocks per game would rank third in single-season history. Anthony Davis (4.650) and Nerlens Noel (4.417) are the only other players who have a better per game average.

• Onyenso has charted multiple blocks in 12 games.

• He leads the team with 50 blocks, but UK is getting contributions from Tre Mitchell (25), Reed Sheppard (20), Adou Thiero (16) and Aaron Bradshaw (14) as well.

Reed This: Sheppard Stats' Snapshot

Reed Sheppard is the only player in the country that has amassed at least 50 steals, dished out at least 100 assists and made at least 50 3-pointers through Feb. 18.

Per KenPom.com, his 3-point percentage of 51.4% ranks second in the country, his true-shooting percentage (68.4%), is eighth and his effective field-goal percentage ranks 13th (66.3%).

Meanwhile, Sheppard has been a nemasis defensively racking up 65 steals on the season. Since steals became an official stat in 1979, the 65 steals are the third-most by a UK freshman in program history. Only John Wall (66) and Rajon Rondo (87) have more. Rondo's 87 steals are the single-season record set in 2004-05.

Sheppard ranks 12th for steals among any player in UK single-season allure. He needs just five more to rank fifth. The London, Kentucky, native's 2.60 per game average ranks seventh in the country and leads the Southeastern Conference.

The 6-foot-3 guard also leads the team with 103 assists on the year. His 4.1 per game average fanks fifth in the league. The 103 assists ranks as the 15th-most in single-season history by a UK freshman and he is the 76th player in program history to have 100 or more assists in a season.

With a 51.4% 3-point clip, Sheppard would rank third in single-season history in that category if the season ended today. Cameron Mills made 42 of 79 (53.16) in 1996-97 and Travis Ford hit 101 of 191 (52.88) in 1992-93.

Running, Gunning and Sharing ... Oh, My!

To say that Kentucky is clicking offensively would be an understatement.

UK has scored at least 81 points in all but five games this season.
This is the first UK team to score at least 81 points in 16 of its first 17 games of a season in program history.

• UK is averaging 88.2 points per game for the season. That ranks third in the country.

 Kentucky scored a Calipari-era record 118 points against Marshall.

• The Wildcats also put up a Rupp Arena-record 69 points in the opening half against the Thundering Herd.



. Kentucky's 95 points at Louisville are the most the Cardinals have ever surrendered at home at the KFC Yum! Center.

- The Wildcats' 90 points against Missouri were the most in an SEC game since scoring 90 in a 90-81 win over Alabama on Feb. 19. 2022.
- Kentucky scored 90 or more in four straight SEC games (Missouri, at Texas A&M, Mississippi State and Georgia) for the first time since scoring 107 at Vanderbilt (Jan. 4, 1994), 90 at Georgia (Jan. 8, 1994), 96 vs. Ole Miss (Jan. 12, 1994) and 93 vs. Tennessee (Jan. 15, 1994). • The Wildcats scored 90 points against Mississippi State at home. It was the most the Bulldogs (a top-10 KenPom defense) has surrendered to date this season.
- Kentucky scored 109 points at Vanderbilt. It was the most points UK has scored against an SEC foe on the road since scoring 120 at Vanderbilt on Feb. 7, 1996.
- UK was 12 for 12 at the free-throw line at Vanderbilt. It was the most makes without a miss
- in a true road game since Jan. 28, 1989 at Ole Miss (13). • They're playing at a fast pace, averaging just 15.7 seconds per possession which ranks 24th in the country.
- UK is logging 16.04 fast-break points per game. That mark is the ninth best in the nation. • Kentucky made at least 12 3-pointers in four straight games (Kansas, Stonehill, Saint Joseph's, Marshall) for the first time since December of 1989. UK has made at least eight in all but eight games this season.
- The Wildcats are averaging 9.6 made 3s per game. That is the 17th-best nationally.
- It's 3-point percentage (.405) paces in the country.
- UK has five players averaging double-figure points.
- Five Wildcats have multiple 20-point scoring efforts.
- The Wildcats rank seventh in the country with a 1.72 assist-to-turnover ratio.
- Kentucky is dishing out 17.4 assists per game, ranking 14th in the country in that category. Four players have 68 or more assists (3.1 per game) thus far.
- Per KenPom, UK's offensive efficiency ranks seventh.
- Per KenPom, UK's effective field-goal percentage ranks 11th and its turnover percentage is seventh in the nation.

<u>The Winner is ... Kentucky!</u>

The Wildcats garnered their seventh Southeastern Conference weekly award on Feb. 5 when Rob Dillingham earned his first SEC Freshman of the Week honor. He averaged 27.5 points, four assists and 2.5 rebounds against Florida and No. 5 Tennessee. Dillingham opened the week with 20 points, four assists and four rebounds against the Gators. He then scored a career-high 35 points on 14-of-20 (.700) shooting from the field and 6-of-8 (.750) shooting from 3-point range. He was also tabbed the Associated Press National Player of the Week for his efforts.

- Kentucky has dominated the weekly SEC awards with John Calipari at the helm. UK has won more weekly SEC honors (132) than any other school during the Calipari era, including 101 SEC Freshman of the Week awards and 31 SEC Player of the Week honors.
 - Additional honors this season:
- Aaron Bradshaw waws the Freshman of the Week on Jan. 8 after scoring 10 points in the final 9:05 of UK's 87-85 win over Florida.
- Reed Sheppard was the Freshman of the Week on Dec. 4 after he averaged 23.0 points, 7.0 rebounds and 5.0 assists per game against No. 8 Miami and UNC Wilmington. He won for a second time on Dec. 26 after registering his first double-double with 11 points and 11 assists in the road victory at Louisville
- D.J. Wagner was the Freshman of the Week on Nov. 27 after averaging 25.0 points and 5.5 assists per game in an overtime win over Saint Joseph's and a record-breaking victory over Marshall. He earned the honor again on Dec. 18 after producing 14 points, a season-high six



rebounds and five assists in a game-high 35 minutes in the upset of No. 9 North Carolina. He earned it a league-high third time on Jan. 22 after averaging 12.5 points and 6.0 assists per game as UK earned victories over both Mississippi State and Georgia. The Camden, New Jersey, native posted his first-career double-double in the win over Georgia, tallying 18 points and a career-high 10 assists

Associated Press Poll All-Time Leader

Not only is Kentucky the nation's all-time wins leader and the team with the best all-time winning percentage, it has been ranked in the Associated Press more than any other program. Kentucky has been ranked in the AP poll during 965 weeks in the poll's 75-year history.

North Carolina (952), Duke (888), Kansas (855) and UCLA (737) round out the top five. The Wildcats were ranked No. 1 for the first time in the second month of the poll in Feb.

1949. UK has played a total of 252 games as the nation's top-ranked team, including 77 under current coach John Calipari.

Record-Breaking Seven UK NBA All-Stars Headline All-Star Weekend

Among the world's greatest talent, it was the Kentucky Wildcats who made history at the 2024 NBA All-Star week. UK had a record-breaking seven players earn All-Star nods.

Shail Gilgeous-Alexander (second selection overall) was tabbed a starter for the Western Conference. He was joined by Anthony Davis (ninth selection), Devin Booker (fourth selection) and Karl-Anthony Towns (fourth selection). Bam Adebayo (third selection), Julius Randle (third selection) and Tyrese Maxey (first selection) were picked to the Eastern Conference squad.

Wildcat players represented nearly 30% of the 24-player rosters in this year's annual game. With seven total selections, it was the most All-Stars in one season from one college in the game's history. Duke, with two selections, was the only other program to have multiple honorees in 2024.

UK's seven selections bests the previous All-Star Game record of four players from one collegiate program. UCLA had four players in the 1983 game, while Kenutcky had four players in 2023 and 2018.

And the Wildcats didn't just get to the All-Star game. They performed on the greatest of stages.

Towns scored a game-high 50 points and added eight rebounds. Gilgeous-Alexander tallied 31 points, six assists and four rebounds. Booker added 15 points and Davis had six points, eight assists and eight boards for the Western Conference.

Adebayo started for the Eastern Conference and had three points, two assists and two rebounds. Maxey contributed 10 points and a trio of assists. Randle did not participate due to injury.

Kentucky has enjoyed unprecedented success at putting players in the NBA under Calipari. In the 14-plus seasons of the Calipari era, 47 players have been selected in the NBA Draft, more than any other school. Included in the recent run are 35 first-round picks, three No. 1 overall selections (Davis, Towns and John Wall) and 23 lottery selections. A staggering 26 players from Kentucky were on 2023-24 NBA opening-day rosters (including two-way and inactive lists), the most of any school.

Calipari's players are not only reaching the next level, but they are also succeeding when they do. Since 2010, nine Calipari-coached players have garnered 39 All-Star selections with the latest picks. Derrick Rose (from Memphis) was named league MVP in 2011. Nine of his players have been tabbed All-NBA (Booker, DeMarcus Cousins, De'Aaron Fox, Gilgeous-Alexander, Randle, Rose, Wall, Davis, and Towns), three have been named NBA Rookie of the Year (Rose, Tyreke Evans and Towns), Randle was tabbed the NBA's Most Improved Player in 2021, Tyler Herro won NBA Sixth Man of the Year in 2022 and 15 players from Calipari's first

Ouick Facts

GENERAL INFORMATION
Location: Lexington, Ky.
Enrollment: 32,710
Founded: 1865
Colors: Blue and White
Nickname: Wildcats
Conference: Southeastern Conference
All-Time Record: 2,393-755-1 (76.0%)
Arena: Rupp Arena (20,500)
Rupp Arena Record: 658-85 (88.6%) - 48th season
NCAA Championships: 8 (1948, '49, '51, '58, '78, '96,
'98, 2012)
NCAA Runners-Up: 4 (1966, '75, '97, 2014)
NCAA Tournament Record: 129-53 (70.9%)
Last NCAAT Appearance: 2022, First Round
President: Dr. Eli Capilouto (Alabama, 1971)
Athletics Director: Mitch Barnhart (Ottawa, 1981)
MBB Administrators: Marc Hill (Iowa Wesleyan, 1993),
Ray Oliver (Kansas, 1985)
Head Coach: John Calipari (Clarion, 1982)
Calipari On-Court Record: 850-260 (76.6%)
Calipari UK Record: 405-120 (77.1%)
Athletics Phone Number: 859.257.8000
Starters Returning/Lost: 0/5
Players Returning/Lost: 7/8

Rob Dillingham

Wing Span

Lane Agility

Standing Vert.

T1. Joey Hart - 33.0"

Max Vert.

1. Jordan Burks - 40.5"

T3. Joey Hart - 39.0"

T5. Adou Thiero - 38.5"

3/4 Court Sprint

1. D.J. Wagner - 3.161

3. Adou Thiero - 3.221

1. Ugonna Onyenso - 7'4" 1. Reed Sheppard - 10.40 2. Aaron Bradshaw - 7'1" 2. D.J. Wagner - 10.50 T1. Kareem Watkins - 33.0" 2. Rob Dillinghamd - 40.0" 2. Antonio Reeves - 3.201

3. Jordan Burks - 7'0" 3. Rob Dillingham - 10.54 3. Rob Dillingham - 32.0" T4. Tre Mitchell - 6'11" 4. Brennan Canada - 10.95 4. Adou Thiero - 31.0" T3. Kareem Watkins - 39.0" 4. Rob Dillingham - 3.225 T4. Adou Thiero - 6'11" 5. Antonio Reeves - 11.07 5. Jordan Burks - 30.5"

*Zvonimir Ivišić was not measurea



T5. Reed Sheppard - 38.5" 5. Reed Sheppard - 3.288

12 teams at Kentucky have made the NBA All-Rookie teams.

Among all active collegiate coaches, Calipari has more total players (10) and more total All-Star selections (39) than any other coach.

John Calipari Captures Win No. 400 as UK's Head Coach

Kentucky head coach John Calipari claimed his 400th win as UK's head coach on Jan. 17, 2024 in a 90-77 victory over Mississippi State. His record now stands at 405-120.

• With that win, Calipari became the third-fastest active head coach to 400 wins at a single program, trailing only Bill Self (Kansas - 484 games) and Mark Few (Gonzaga - 499 games). Calipari needed just 516 games to reach the 400-win plateau, and in Division I history he reached that milestone in the eighth-fewest games. Adolph Rupp in just 477 games was the fastest to achieve the feat.

- Among active head coaches, Calipari leads:
- 1. With 110 victories at the Associated Press No. 1 team
- 2. Six wins against AP No. 1 ranked teams
- 3. Most NCAA Tournament wins (57)
- 4. Most Sweet 16 apperances (15)
- 5. Most 20-win seasons (27) 6. Most 30-win seasons (10)
- 7. Most wins in overtime (33-19 record)

<u>S-E-C! S-E-C! S-E-C!</u>

Kentucky is the Southeastern Conference's gold standard. Since the SEC's inception in 1932-33, the Wildcats are the most dominant team in the league, recording a 1,054-307 mark (77.4%) in regular-season conference play. Only Alabama has won more than 800 regular-season SEC games and no other team owns a better winning percentage.

- UK has averaged 11.6 wins and only 3.4 losses per season in 90 seasons in the SEC
- Kentucky has won 49 SEC regular-season titles and 31 SEC Tournament championships

• Kentucky is 12-3 in the opening game of the SEC season under John Calipari and 14-1 in the first home league opener. UK is 70-20 alltime in SEC openers

• The Wildcats have won 16 of the last 30 SEC Tournaments (the 2020 one was not played because of the COVID-19 pandemic)

UK has captured at least a share of six of the last 14 SEC regular-season championships under John Calipari
Kentucky has played in the championship game of the SEC Tournament in eight of Calipari's 13 tourneys, winning six times (2020 tour-

nament not played because of COVID) • UK won its 1,000th game in SEC regular-season action vs. Alabama on Jan. 11, 2020. Kansas has won 1,000 conference games when combining its records in the Big 6, Big 7, Big 8 and Big 12, but no other team in the country had won 1,000 or more regular-season league

games in one conference alone • Eight teams made the 2023 NCAA Tournament field

- The SEC has had 43 NCAA Tournament selections over the last six tournaments
- The SEC went 9-8 in NCAA Tournament games in 2023. SEC teams were 87-57 (60.4%) in the NCAA tourney since 2012

• The league has advanced at least one team to the Elite Eight in 10 of the last 13 tournaments and nine different SEC teams have advanced to the Sweet Sixteen in the last six NCAA Tournaments

• As of the Feb. 19 Associated Press Top 25, the SEC has six teams ranked in the top 25

Playing the New Role of Underdog

Led by 15th-year head coach John Calipari, Kentucky was picked fourth in the Southeastern Conference Preseason Poll, behind Tennessee, Texas A&M and Arkansas. Freshman Justin Edwards was named to the preseason All-SEC First Team, while senior Antonio Reeves garnered preseason All-SEC Second Team laurels by the media. The coaches voted Reeves to the first team and Edwards to the early-season second team.

- UK has won the regular-season title 49 times in the history of the program
- Kentucky has captured the SEC Tournament crown 31 times
- Calipari has directed his teams to regular-season SEC crowns in 2010, 2012, 2015, 2016, 2017 and 2020
- Kentucky has claimed the SEC Tournament title six times under his direction in 2010, 2011, 2015, 2016, 2017 and 2018

Calipari Leading the Way in SEC Play

John Calipari leads the way among all current SEC head coaches in 2023-24 in career wins, league victories and titles. He is also ascending the all-time charts in league history:

• With 405 victories as UK's head coach, he's one of only four coaches to amass 400 or more wins at an SEC program. Adolph Rupp (875), Billy Donovan (467) and Dale Brown (448) are the others

• Calipari is fifth all-time in SEC regular-season wins with 193. Rupp (397) has the most. C.M. Newton is fourth with 195. Donovan (200) and Brown (238) are the others ahead of Calipari

• Calipari is 24-7 in the SEC Tournament. His 24 victories are tied with Tubby Smith for the third-most in tournament history. Only Donovan (27) and Wimp Sanderson (25) have more

• Calipari has won six SEC Tournament titles. Only Alabama (8) has more in program history than Calipari has won in total

• From his time at UMass, Calipari ranks ninth in total wins (193) and eighth in wins in Atlantic 10 regular-season play (91). In his time at Memphis, Calipari accumulated the second-most total victories (252) and the most regular-season wins (133) in Conference USA history

Cats Give Back

As part of the University of Kentucky's commitment to the people of the Commonwealth and Big Blue Nation around the globe, the Wildcats continue to give back to those in need.

• Dating back to his time at Memphis, John Calipari has worked with local businesses to partner and help families (usually around 10-12 families) in need for the holidays. Families are identified by local leaders and are uplifted with gifts, gift cards, food for the holidays and even rent checks. UK players helped host a reception with a holiday meal and Christmas carols sung on Dec. 17 to continue Calipari's tradition

• Kentucky spent Thanksgiving serving lunch to people in need alongside the Salvation Army

• The Wildcats spent time at Philadelphia's Philabundance packing boxes of food prior to their game vs. Penn

All ticket revenue from the Cats' annual Blue-White Game, went to Team Kentucky benefiting people in the state of Kentucky who have been impacted by devistating flooding and toradoes during the past two years.
Kentucky's men's and women's basketball team partnered with the Mamba and Mambacita Foundation to host a youth skills academy

 Rentucky s men's and women's basketball team partnered with the Mamba and Mambacita Foundation to host a youth skills academy for underprivileged local boys and girls for the second straight season

Wins vs. Losses in 2023-24

Result	FG%	Opp. FG%	3-Pt. FG%	Opp 3-Pt. FG%	FT%	RPG	APG	TOPG	BPG	SPG	PPG	Opp PPG
Wins	.519	.402	.423	.292	.760	38.2	18.6	10.3	5.8	8.5	90.3	72.4
Losses	.422	.449	.362	.376	.732	39.6	14.4	9.6	7.4	6.1	82.7	90.1

Game	Off. PPP	Def. PPP
NEW MEXICO STATE	1.23	0.66
TEXAS A&M-COMMERCE	1.23	0.92
vs. Kansas	1.01	1.07
STONEHILL	1.36	0.91
SAINT JOSEPH'S	1.20	1.10
MARSHALL	1.48	1.02
MIAMI	1.32	1.01
UNC WILMINGTON	0.95	1.04
vs. Penn	1.14	0.93
vs. North Carolina	1.07	1.02
at Louisville	1.25	1.00
ILLINOIS STATE	1.35	0.99
at Florida	1.06	1.04
MISSOURI	1.18	1.01
at Texas A&M	1.15	1.21
MISSISSIPPI STATE	1.30	1.12
GEORGIA	1.27	1.16
at South Carolina	0.98	1.25
at Arkansas	0.90	0.81
FLORIDA	1.14	1.18
TENNESSEE	1.24	1.39
at Vanderbilt	1.47	1.04
GONZAGA	1.20	1.25
OLE MISS	1.04	0.88
at Auburn	1.04	0.88
at LSU	-	-
ALABAMA	-	-
at Mississiani Stata	-	-
at mississippi state		
at Mississippi State ARKANSAS	-	-

Points Per Possession

Overall

at Tennessee

UK offensive high - 1.48, MARSHALL, (11/24)
UK offensive SEC high - 1.47, at Vanderbilt (2/6)
UK offensive postseason high -
UK offensive low - 0.90, at Arkansas (1/27)
UK offensive SEC low - 0.90, at Arkansas (1/27)
UK offensive postseason low -

Opp. offensive high - 1.39, vs. TENNESSEE (2/3) Opp. SEC high - 1.39, vs. TENNESSEE (2/3) Opp. postseason high -Opp. offensive low - 0.66, NEW MEXICO ST. (11/6) Opp. SEC low - 0.81, at Arkansas (1/27) Opp. postseason low -





<u>Cats Historically Don't Count on the 3 ... But are Firing Away (and making!) in 2023-24</u>

Kentucky has never been reliant on the 3 under John Calipari, but this 2023-24 team is bucking the trend. Kentucky is averaging 32.8% of its points from distance and a whopping 36.5% of its field-goal attempts are from 3-point range. The percentage of attempts is the highest in the Calipari era, while the percentage of makes is also one of the highest.

Against Stonehill, UK drained a Calipari-era record 17 3-pointers. That mark is also the most since making 20 against LSU in 1995. The Cats didn't just make their shots, however, they did it at a 53.1% clip. The Wildcats hit 15 of 26 at Vanderbilt, good for 57.7%.

Kentucky drained at least 12 3-pointers in four straight games from Nov. 14-24. That was the longest streak of at least 12 makes since December of 1989. UK has made at least eight in 17 games.

The highest percentage of 3-point shots taken under Calipari was the 2010-11 Final Four team that lofted 32.4% of its shots from beyond the arc. That team is also Calipari's top 3-point shooting team at Kentucky. The most attempts per game in the Calipari era was the 2016-17 squad that took 19.89 3-point shots per game. This squad is currently taking 23.8 attempts per game. UK is averaging 9.64 made 3-pointers this season. Only two teams in UK's storied history have averaged 10 or more made 3-pointers for the year: 1992-93 (10.0 per game) and 1989-90 (10.1 per game).

Not relying on the three certainly hasn't hurt the Wildcats. UK is 10-3 all-time under Calipari when making one or fewer from long range.

Year	% of Attempts from 3	3-Point FG%
2009-10:	.304	.363
2010-11:	.324	.397
2011-12:	.265	.378
2012-13:	.293	.346
2013-14:	.276	.332 (lowest)
2014-15:	.271 (lowest)	.349
2015-16:	.310	.366
2016-17:	.316	.353
2017-18:	.258	.357
2018-19:	.296	.354
2019-20	.266	.343
2020-21	.322	.336
2021-22	.279	.347
2022-23	.300	.347
2023-24	.365 (highest)	.405 (highest)

Freshmen Phenoms

Kentucky's latest No. 1-ranked recruiting class has been another collection of the best talent the country has to offer -- and they've lived up to the hype in big ways. • Aaron Bradshaw quickly made his presence felt. In UK's win over Penn in just his second-career game. Bradshaw registered game highs in points (17) and rebounds (11) to go along with three blocked shots and a steal. It marked just the second double-double of the season for the Wildcats. He is just the third player in the John Calipari era to come off the bench and record at least 17 points, 11 boards and three blocks in a game. Only Oscar Tshiebwe (vs. Michigan State on Dec. 9, 2023) and Willie Cauley-Stein (vs. Ole Miss on Feb. 4, 2014) had done it. Bradshaw then came up clutch in the road with at Florida with all 10 of his points scored over the final 10 minutes of action, including a go-ahead 3-pointer with just under 90 seconds to play. He logged 12 points and seven boards in the win at Vanderbilt.

Jordan Burks is this team's energy guy off the bench. He's scored five or more points four times and played more than 10 minutes in six games. Burks had the best plus-minus against Kansas at plus-19. He had a career-high 13 points and five boards in 15 minutes at Vanderbilt.
Rob Dillingham has scored in double figures in 20 games and averages 14.7 points per game. Against UK's five ranked opponents this season, Dillingham is averaging 18.6 points per game and 4.0 assists. He is also connecting on 60.9% of his shots from 3-point range and averaging 2.8 made 3s per game in those contests. He has dished out five or more assists in six games. Dillingham has five 20-plus scoring efforts and eight games with at least three made 3-pointers. His 35 points against Tennessee were the fourth-most in a game for a freshmen in program history. Only Malik Monk (twice, 47 and 37) and De'Aaron Fox (39)

• Justin Edwards nearly had his first career double-double with 16 points and seven rebounds in a come-from-behind win over A&M-Commerce at home. Edwards has nine double-figure scoring efforts, including a career-high 17 in a road win at Vanderbilt, and has shot 50% or better in 13 games. Edwards has scored in double figures in two of the last four games. He's averaging 8.1 points and 3.5 boards for the season.

• Zvonimir Ivišić had one of the most memorable debuts in program history. Ivišić logged a block in his first defensive possession and then made four straight jumpers, including three 3-pointers over a 2:24-span to push UK's lead to 17 against Georgia in the opening half. For the game, Ivišić recorded 13 points, five rebounds, three blocks, two assists and two steals. At Vanderbilt, Ivišić tallied 11 points, a team-high seven boards, a pair of assists and a blocked shot in 12 minutes.

Reed Sheppard has provided a steady presence on both ends of the floor. He scored 25 points highlighted by 7 of 8 from 3-point range in the win over Stonehill. He's averaging 12.1 points per game and connecting on 51.4% from 3-point range, while leading UK in steals (65) and assists (103). He registered his first-career double-double with 11 points and 11 assists at Louisville. It was the most assists in a game for a UK player in the series' history. Sheppard sank six clutch free-throws over the final 20 seconds to close out a road win at Florida. Playing all 45-minutes of an overtime loss to Florida, Sheppard recorded 24 points, eight rebounds, six assists and two blocks. Sheppard is the only player in the country who has hit at least 50 3-pointers, dished out at least 100 assists and snatched at least 60 steals.
D.J. Wagner has a 2.1 assist-to-turnover ratio and did not commit one against No. 1 Kansas in 25 minutes of action. Wagner had a breakthrough game with a 22-point, six-assist effort in the overtime win over Saint Joseph's. For the season, Wagner is logging 11.0 points per game and adding 3.5 assists per outing. He is a three-time SEC Freshman of the Week selection. Wagner scored 12 of his 14 points in the second half to help lead UK to an 11-point-come-

														Op	pone	nt Ra	nk											
Kentucky (RK)	1	2	3	4	5	6	7	8	9	10	11	12	13			16		18	19	20	21	22	23	24	25	RV	NR	TOT
L	-	0-1	0-1	1-0	2-0	2-0	-	2-0	1-0	-	0-1	-	-	-	-	2-0	1-0	1-0	-	1-0	3-0	1-0	-	-	-	6-2	46-3	69-8
2	1-0	-	-	0-1	1-0	0-1	-	-	-	-	-	1-0	1-0	-	1-0	-	1-0	-	0-1	-	-	-	-	-	-	4-0	24-0	34-3
3	-	-	-	1-0	-	-	-	-	0-1	-	-	1-0	-	-	-	-	-	-	-	0-1	-	-	-	-	-	1-0	17-0	20-2
1	-	0-2	-	-	-	-	0-1	0-1	-	-	-	-	-	1-0	-	0-1	-	-	-	-	-	-	-	-	2-0	2-0	12-2	17-7
5	1-0	-	-	-	-	0-1	-	-	0-1	1-0	-	-	-	-	-	-	-	-	0-1	-	-	-	-	1-0	-	2-0	13-0	18-3
5	-	-	-	-	0-1	-	1-0	1-0	-	0-1	-	-	-	-	-	-	-	0-1	1-0	-	-	-	-	-	-	2-0	12-4	17-2
7	-	-	-	0-1	-	-	-	-	-	-	1-0	-	-	0-1	-	-	-	-	1-0	-	-	-	-	-	-	-	7-2	9-4
3	-	-	-	-	-	-	-	-	1-0	-	-	-	1-0	-	1-0	-	-	-	-	-	-	1-0	-	0-1	-	3-3	15-0	22-4
)	-	-	-	-	-	-	-	-	-	-	-	-	-	-	-	-	-	-	-	-	-	-	-	-	-	-	10-2	10-2
LO	-	-	-	-	0-1	-	-	-	0-1	-	-	-	-	0-1	-	-	-	-	-	-	-	-	-	-	-	3-4	15-4	18-
.1	1-0	-	-	-	-	-	1-0	-	0-1	-	-	-	1-0	-	-	-	-	0-1	-	-	-	2-0	-	-	-	-	6-1	11-3
2	-	0-1	-	-	1-0	-	-	1-0	-	-	-	-	-	1-0	-	1-0	-	-	-	-	-	-	-	-	-	2-0	5-2	11-
3	-	-	-	-	-	-	-	-	-	-	-	-	-	-	-	0-1	0-1	-	-	-	-	-	-	-	-	1-0	8-2	9-4
14	-	-	0-1	-	-	-	-	-	1-0	-	-	-	-	-	-	-	-	-	-	-	-	-	-	-	-	1-1	9-1	11-3
15	-	-	-	-	-	-	-	-	-	-	-	1-0	-	-	-	-	-	1-0	-	-	-	-	-	-	-	1-0	7-0	10-0
16	-	-	-	-	-	-	-	-	-	-	-	-	-	-	-	-	1-0	-	-	-	0-1	-	-	-	-	2-0	11-1	14-3
.7	0-1	-	-	-	-	-	-	-	-	-	-	-	-	-	-	-	-	-	-	-	-	-	1-1	-	-	0-1	6-2	7-5
8	-	-	-	-	-	-	-	-	-	-	-	-	-	-	-	-	-	-	-	-	-	1-0	0-1	-	-	3-2	9-1	13-
19	-	-	1-0	1-0	-	-	-	-	1-0	-	-	-	-	-	-	-	-	-	-	-	-	-	-	-	-	1-1	5-0	9-1
20	-	-	-	0-1	-	-	0-1	-	-	-	-	-	-	-	-	-	-	-	-	-	1-0	-	-	-	-	-	4-2	5-4
21	-	-	-	-	-	-	-	-	-	-	-	-	-	-	-	-	-	-	-	-	-	-	-	-	-	2-0	2-1	4-1
22	-	-	-	-	-	-	-	-	-	-	-	-	2-0	-	-	-	-	-	-	-	-	-	-	-	-	2-0	5-1	9-1
23	-	-	-	-	-	-	-	-	-	-	-	-	-	-	-	-	-	-	-	-	-	-	-	-	-	1-2	3-1	4-3
24	-	-	-	-	-	-	-	-	-	-	-	-	-	-	0-1	-	-	-	-	-	-	-	-	-	-	-	0-1	0-2
25	0-1	-	-	-	-	-	0-1	-	-	-	-	-	-	-	-	-	-	-	-	-	-	-	-	-	-	-	1-1	1-3
RV	0-1	1-0	-	-	1-0	-	2-1	-	0-1	0-1	-	1-0	1-0	-	0-1	-	-	0-1	-	-	-	-	-	-	-			
NR	-	-	-	0-1	1-0	-	-	-	0-1	1-0	1-1	-	-	-	-	1-0	-	0-1	1-0	-	-	0-1	-	-	-			
																											Total	352
OTAL	3-3	1-4	1-2	3-4	6-2	2-2	4-4	4-1	4-6	2-2	2-2	4-0	6-0	2-2	2-2	4-2	3-1	2-4	3-2	1-1	4-1	5-1	1-2	1-1	1-0		Total	72-

scored more.

@KentuckyMBB

from-behind win on the road at Florida. He logged his first double-double of the year with 18 points and 10 assists vs. Georgia.

Veteran Voices

For all that the 2023-24 class is providing this team, four veterans in Antonio Reeves, Tre Mitchell, Ugonna Onyenso and Adou Thiero have been the glue guys.

• Tre Mitchell is averaging 12.0 points per game and a team-high 7.5 rebounds, while also dishing 68 assists (a career-high that he achieved just 19 games into the season when he hit 62). He also has a team-high four double-doubles. Mitchell was clutch for the Cats against Saint Joseph's with a dunk that tied the game to force overtime and then opened the extra period with back-to-back threes. He scored a season-high 22 points in the win. Mitchell had 18 points and a season-high 12 rebounds in the win at Louisville and then logged another double-double with 12 points and 10 boards to help UK to its first league road win at Florida. Against Missouri, Mitchell posted 20 points and a season-high 14 rebounds for his third double-double in four contests. He had a perfect shooting night in a home win over Mississippi State (5 for 5 from the floor, 1 for 1 from 3-point range and 4 for 4 from the charity stripe). • Ugonna Onyenso logged 10 minutes in the win over North Carolina in his first action of the season. He's had multiple blocks in 12 games this season. He had seven points and 10 rebounds in a then-career-high 31 minutes against Texas A&M. He was instrumental in a win at Arkansas with six points, four boards and five blocks. In the home loss to Florida, Onvenso recorded his first-career double-double with career highs in points (13), rebounds (16) and blocks (8). He is the only player in the history of the program to have a game with at least 13 points, at least 16 boards and at least eight blocks. Onyenso then blocked a Rupp Arena-tying-record 10 shots against Ole Miss and contributed eight points in the win. Only Nerlens Noel (12) has more blocks in a single game for UK than Onyenso.

• Antonio Reeves paces the team at 19.5 points per game and 65 made 3-pointers thus far. He's scored 20 or more points in 13 games, including becoming just the fourth UK player to ever score 30 or more in the series vs. Louisville. Reeves logged 30 points, including 22 in the first half, to earn MVP honors of the game. With the 30-point effort at Louisville, Reeves joined Oscar Tshiebwe (4), Malik Monk (4) and Jamal Murray (3) as the only players in the UK-Calipari era to have multiple games with 30 or more points.

• Adou Thiero is averaging 7.6 points and 5.4 rebounds per game. He registered his first-career double-double with 16 points and 13 boards against No. 1 Kansas, and then was a spark off the bench in the win over No. 9 North Carolina with a career-high four rejections. Against Gonzaga, he went for 15 points, five rebounds and a trio of blocks and at Auburn he had 14 points and eight rebounds. Thiero missed seven games with general soreness in January and has missed eight games in total this season.

Wildcats Ink Four for 2024

Kentucky men's basketball head coach John Calipari announced the signing of four standout student-athletes to the program's 2024 signing class on Nov. 16. Somto Cyril, Boogie Fland, Travis Perry and Jayden Quaintance each inked national letters of intent with UK during the fall signing period.

In every season but one of the Calipari era, the Wildcats have signed a top-three recruiting class according to the Recruiting Services Consensus Index, which tallies major recruiting rankings and plugs them into a formula to calculate a consensus ranking. With the additions, Kentucky has signed 74 top-50 recruits, 58 top-25 players and 34 top-10 players (according to Rivals) in what will now be Calipari's 16 recruiting classes at Kentucky.

• Somto Cyril (Enugu, Nigeria): Forward | 6-10, 240 pounds | No. 44 overall by Rivals, No. 55 by ESPN and No. 68 by 247Sports | Through the preseason of his senior year, Cyril is averaging 11.6 points, 11.7 rebounds and 3.6 blocks per game while shooting 70.5% from the field for Rod Wave Elite and Overtime Elite | As a junior, he logged 8.1 points, 6.4 rebounds and 3.4 blocks per game | Was named the OTE Defensive Player of the Year as a junior after leading the league in blocks per game at 3.4

• Boogie Fland (Bronx, N.Y.): Guard | 6-2, 170 pounds | No. 10 overall by Rivals, No. 18 by ESPN and No. 33 by 247Sports | Averaged 18.11 points, 4.2 rebounds, 3.7 assists and 2.0 steals per game as a junior | Logged 14.4 points, 5.0 rebounds, 2.7 assists and 1.9 steals as a sophomore | Played for USA Basketball U17 National Team and helped team to a gold medal at the 2022 FIBA U17 World Cup | Naismith Boys High School Player of the Year midseason watch list selection | 2024 NIKE Hoop Summit selection | McDonald's All American Game selection

• Travis Perry (Eddyville, Ky.): Guard | 6-2, 170 pounds | No. 70 overall by 247Sports, No. 84 by ESPN and No. 92 by Rivals | Ranked third in the state in scoring as a junior at 31.6 points per game, while adding 6.1 rebounds | Shot 52.3% from the field, 44.9% from long range and 87.4% from the charity stripe | 2023 Gatorade Kentucky Player of the Year | A varsity player since the seventh grade, Perry is the state of Kentucky's all-time leading scorer (4,359) and

3-pointers made (463) entering his senior season | 2023 Lexington Herald Leader Kentucky Sports Person of the Year

• Jayden Quaintance (Cleveland, Ohio): Forward | 6-9, 230 pounds | No. 9 overall by 247Sports, No. 11 by Rivals and No. 14 by ESPN | Led North Laurel to the state Sweet 16, averaging 25.2 points, 7.6 assists, 6.8 rebounds and 4.4 steals per game as a junior | Averaged 17.3 points, 11.6 boards, 2.4 blocks, 1.4 assists and 1.4 steals per game as a junior | Reclassified from the 2025 class to the 2024 class and played up an age group during the Nike grassroots circuit this summer where he averaged 9.9 points, 6.2 boards, 1.6 blocks and 1.4 assists | Owns a 7-foot-3-plus wingspan | Won a gold medal with Team USA at the 2023 FIBA Americas U16 Championship where he averaged 6.7 points, 6.5 rebounds and 2.8 blocks per game | Naismith Boys High School Player of the Year midseason watch list selection | 2024 NIKE Hoop Summit selection | McDonald's All American Game selection

Calipari Ahead of the Pack

Through 14 seasons at Kentucky, John Calipari's time in Lexington has been every bit as successful -- and more -- as fans hoped it would when he agreed to become the head coach at Kentucky in the spring of 2009.

By just about every measure, he is the most successful coach in college basketball during the last decade-plus. Among schools who have been to at least two Final Fours since 2009-10, Calipari ranks:

- First in NCAA Tournament wins (32)
- First in Final Four appearances (four)
- First in Elite Eight appearances (seven)
- First in Sweet Sixteen appearances (eight)
- Second in league tournament titles (six)
- Third in regular-season conference titles (six)
- Third in NCAA titles (one)

<u>Calipari to Receive John R. Wooden Award Legends of Coaching</u> <u>Honor</u>

Kentucky men's basketball head coach John Calipari will receive the John R. Wooden Award Legends of Coaching honor in 2024. Calipari will be presented with the honor along with the 2024 Wooden Award winners on April 12, 2024.

The Legends of Coaching Award was adopted by the Wooden Award Steering Committee in 1999. The honorees are selected based on character, success on the court, graduation rate of student-athletes in their basketball program, coaching philosophy and identification with the goals of the John R. Wooden Award.

"To receive an honor in John Wooden's name is really special to me because he not only is the greatest coach of all-time, but because of the relationship I developed with his family over the years," Calipari said. "His daughter, Nan, and he have been so kind to me. I look forward to April and hopefully having a Player of the Year candidate there with me."

The Naismith Memorial Basketball Hall of Famer and 2012 Nell & John R. Wooden Coach of the Year Leadership Award winner Calipari has tried to lead by example and instill servant leadership as one of the pillars of his program. He continually encourages his players to lead with a kind heart and has included them in a number of causes throughout his carreer. Those experiences, while a player under Calipari, have paved the way for the likes of Devin Booker, DeMarcus Cousins and John Wall to earn the NBA's Cares Community Assist Award.

All 29 players at UK who were eligible to graduate by the end of their senior years walked away with a diploma in hand, including five players who earned their degree in just three years. Calipari's teams routinely have posted a combined team grade-point average of 3.0 or better.

Calipari has spearheaded the creation of the John McLendon Minority Leadership Initiative, a nationwide coach-driven initiative to provide minorities a jump-start to their careers through practical experiences, opportunities to build their network and instilling the values of John McLendon: integrity, education, leadership and mentorship. Participants in the initiative will be known as MLI Future Leaders.

Just last November, Calipari also was recognized for his work in putting others first when he received the Jefferson Award for Outstanding Public Service in Sports by Multiplying Good. The organization, which has honored many of the country's most significant trailblazers and changemakers for more than 50 years, is the world's most foremost and highly-celebrated organization focused on and honoring public service.

<u>Big-Game Cal, Cats</u>

Some notes about Cal's teams against the best of the best:

• Not only does Kentucky own a 72-51 record (58.5%) vs. Associated Press Top 25 teams

	Lineup C	omparison			
Most Frequent Lineups	Total Minutes	Points For	Points Against	+/-	+/- Per 40 Min.
Edwards, Mitchell, Reeves, Wagner, Bradshaw	68:36	144	128	+16	+9.33
Edwards, Thiero, Mitchell, Reeves, Wagner	66:07	125	131	-6	-3.63
Mitchell, Reeves, Dillingham, Sheppard, Onyenso	44:39	108	91	+17	+15.23
Edwards, Mitchell, Reeves, Wagner, Dillingham	33:23	81	72	+9	+10.78
Mitchell, Reeves, Dillingham, Sheppard, Bradshaw	33:19	64	46	+18	+21.61
Mitchell, Reeves, Wagner, Sheppard, Onyenso	32:00	80	49	+31	+38.75
Edwards, Mitchell, Wagner, Dillingham, Sheppard	31:03	78	32	+46	+59.26
Edwards, Thiero, Mitchell, Reeves, Sheppard	29:20	69	51	+18	+24.55
Mitchell, Reeves, Wagner, Sheppard, Bradshaw	28:10	65	57	+9	+12.78
Thiero, Reeves, Dillingham, Sheppard, Onyenso	26:03	64	40	+24	+36.85





under John Calipari, UK is 7-5 when both teams are ranked in the AP top five

• All-time, Calipari is 13-9 when both teams are ranked in the AP top five

- When both teams are ranked in the AP Top 25, Calipari's all-time record is 92-68, including a 61-40 mark at Kentucky
- When both are ranked in the top 10 he has a 27-23 record, including 16-16 at UK

• By defeating top-ranked Michigan State to start the 2019-20 season, UK knocked off the No. 1 team in consecutive seasons for the first time in school history. Kentucky downed Tennessee on Feb. 19, 2019

• With the win over MSU to begin 2019-20, the Wildcats have nine victories over the No. 1 team in 24 tries in program history

• Calipari is 6-5 all-time against the No. 1 ranked team

<u>Always Efficient</u>

According to Ken Pomeroy's calculations on kenpom.com, Kentucky teams under John Calipari have consistently ranked among the most efficient teams in the country per possession. Pomeroy's rankings as of Feb. 18, 2024:

Season 2023-24 2022-23 2021-22 2019-20 2018-19 2017-18 2016-17 2015-16 2014-15 2013-14 2012-13 2011-12 2010-11	Offense (Rank) 120.6 (7) 116.2 (17) 120.0 (5) 108.0 (84) 112.7 (24) 117.6 (14) 115.8 (24) 119.1 (12) 120.4 (5) 119.3 (5) 117.6 (10) 108.8 (42) 122.9 (2) 118.1 (7)	Defense (Rank) 100.9 (81) 98.8 (68) 94.3 (36) 95.1 (35) 95.1 (52) 90.1 (8) 95.4 (22) 91.4 (7) 98.0 (53) 86.5 (2) 96.9 (41) 99.1 (129) 88.2 (9) 90.4 (15)	Overall 21st 27th 6th 29th 29th 8th 17th 4th 6th 1st 11th 42nd 1st 6th
	• •		

Cats Deliver the Knockout Punch

Kentucky is 345-16 (95.6%) in the John Calipari era when leading by at least 10 points at any time in the contest. Twelve of the 16 losses in the Calipari era are to conference opponents. Perhaps most impressive of all is that 68.8% of games Calipari has coached in at Kentucky have produced 10-point leads at some point during the game for UK. The Wildcats have led by 10 points or more in a whopping 85.2% of Calipari's 405 career wins at Kentucky.

Hold Them to 55 Points, 40%

Defense has always been a recipe for success for the Wildcats under John Calipari. The special ingredient: 55 points. Kentucky is a perfect 90-0 under Calipari when holding the opponent to 55 points or fewer, including 1-0 this season after limiting New Mexico State to 46 points.

The Wildcats are 219-10 (95.6%) under Calipari when limiting the opponent to 63 points or less, including 5-0 this season. Kentucky also fares well when it keeps the competition to 40% or less from the floor. UK is 240-24 (90.9%) vs. opponents under Calipari when their field-goal percentage is 40% or less.

Taking Care of Business

Kentucky's 72-51 record vs. opponents ranked in the Associated Press Top 25 in John Calipari's tenure is impressive, but the Wildcats' ability to beat all comers can't be overlooked. Under Calipari, UK is 333-69 vs. unranked competition, 82.8%.

UK Leads with 26 on NBA Opening-Day Rosters

Kentucky men's basketball's ability to develop and prepare players for the next step continues to manifest itself as 26 former Wildcat student-athletes appeared on NBA opening-day rosters. Kentucky led the nation for the 12th consecutive season with the most alumni on opening-day rosters.

• The total of 26 players on NBA opening-day rosters (including two-way and inactive players) that played and finished their college basketball careers at Kentucky is more than any other college program in the country. Duke, with 24, is the only other school with more than 20 players in the NBA.

• Of the 15 NBA franchises featuring a Wildcat, eight have multiple Kentucky players. New York, Sacramento and Oklahoma City each have a trio of Wildcats on their roster while the Heat, Lakers, Pacers, Bucks and Hornets each have two

• In 14 seasons under head coach John Calipari, 47 players have been selected in the NBA Draft, including 35 first-round selections and three No. 1 overall picks (Anthony Davis, Karl-Anthony Towns and John Wall)

• Calipari has a streak of 16 consecutive drafts with a first-round pick dating back to his time at Memphis

• Calipari is one of only two coaches in the history of the sport to have four players drafted No. 1 overall (Derrick Rose – 2008, Wall – 2010, Davis – 2012, Towns – 2015)

• Using figures compiled by basketball-reference.com and spotrac.com, Calipari-coached players have amassed nearly than \$4 billion in career NBA contracts

• In the 14 seasons Calipari has been the head coach at Kentucky, his players have totaled nearly \$3.5 billion in NBA contracts



KENTUCKY BY THE NUMBERS

	• • •		.				
Date	Opponent	Result	Points	Rebounds	Assists	Steals	Blocks
N. 6	NEW MEXICO STATE	W, 86-46	Dillingham - 17 [^]	Mitchell - 9 [^]	Mitchell - 5	Wagner - 3 [^]	Sheppard - 2 [^]
N. 10	A&M-COMMERCE ¹	W, 81-61	Reeves - 21 [^]	Mitchell - 8 [^]	Dillingham - 4 [^]	Two with - 3 [^]	Sheppard - 2 [^]
N. 14	vs. Kansas ²	L, 89-84	Reeves - 24	Thiero - 13	Two with - 3	Sheppard - 4 [^]	Mitchell - 2 [^]
N. 17	STONEHILL ¹	W, 101-67	Sheppard - 25 [^]	Four with - 5 [^]	Two with - 7 [^]	Sheppard - 3	Two with - 2 [^]
N. 20	SAINT JOSEPH'S ¹	W, 96-88 ^{ot}	Two with - 22	Mitchell - 6	Two with - 6 [^]	Sheppard - 5 [^]	Mitchell - 4 [^]
N. 24	MARSHALL	W, 118-82	Wagner - 28^	Thiero - 7	Dillingham - 8 [^]	Wagner - 3	Thiero - 2 [^]
N. 28	MIAMI ³	W, 95-73	Sheppard - 21 [^]	Thiero - 6	Dillingham - 9 [^]	Sheppard - 3 [^]	Mitchell - 2 [^]
D. 2	UNC WILMINGTON	L, 80-73	Sheppard - 25	Sheppard - 9	Sheppard - 6 [^]	Two with - 2 [^]	Four with - 1 [^]
D. 9	vs. Penn⁴	W, 81-66	Two with - 17 [^]	Bradshaw - 11 [^]	Wagner - 7 [^]	Sheppard - 3 [^]	Bradshaw - 3
D. 16	vs. North Carolina⁵	W, 87-83	Dillingham - 17	Three with - 6	Wagner - 5 [^]	Two with - 2	Thiero - 4 [^]
D. 21	at Louisville	W, 95-76	Reeves - 30 [^]	Mitchell - 12 [^]	Sheppard - 11 [^]	Four with - 2 [^]	Mitchell - 3 [^]
D. 29	ILLINOIS STATE	W, 96-70	Reeves- 27 [^]	Mitchell - 11	Dillingham - 7 [^]	Dillingham - 3 [^]	Onyenso - 3 [^]
J. 6	at Florida*	W, 87-85	Reeves - 19	Mitchell - 10	Wagner - 3 [^]	Two with - 2 [^]	Two with - 1
J. 9	MISSOURI*	W, 90-77	Dillingham - 23 [^]	Mitchell - 14 [^]	Sheppard - 4 [^]	Two with - 2 [^]	Mitchell - 2 [^]
J. 13	at Texas A&M*	L, 97-92 ^{0T}	Reeves- 22	Mitchell - 13 [^]	Mitchell - 6 [^]	Sheppard - 3	Onyenso - 5 [^]
J. 17	MISSISSIPPI STATE*	W, 90-77	Reeves - 27 [^]	Two with - 6	Sheppard - 6 [^]	Two with - 2 [^]	Onyenso - 4 [^]
J. 20	GEORGIA*	W, 105-96	Mitchell - 23	Four with - 5	Wagner - 10 [^]	Two with - 2 [^]	lvišić - 3 [^]
J. 19	at South Carolina*	L, 79-62	Dillingham - 16	Bradshaw - 8	Wagner - 3	Wagner - 3 [^]	Two with - 2
J. 27	at Arkansas*	W, 63-57	Reeves - 24 [^]	Mitchell - 11	Sheppard - 5 [^]	Sheppard - 4 [^]	Onyenso - 3
J. 31	FLORIDA*	L, 94-91 ^{от}	Sheppard - 24 [^]	Onyenso - 16 [^]	Sheppard - 6	Onyenso - 2 [^]	Onyenso - 8 [^]
F. 3	TENNESSEE*	L, 103-92	Dillingham - 35 [^]	Three with - 6	Sheppard - 6	Dillingham - 2	Onyenso - 4 [^]
F. 6	at Vanderbilt*	W, 109-77	Reeves - 24 [^]	Two with - 7 [^]	Dillingham - 9 [^]	Sheppard - 5 [^]	Three with - 1 [^]
F. 10	GONZAGA	L, 89-85	Sheppard - 21	Three with - 5	Two with - 3	Two with - 2 [^]	Two with - 3 [^]
F. 13	OLE MISS*	W, 75-63	Reeves - 15	Reeves - 7 [^]	Sheppard - 5	Sheppard - 5 [^]	Onyenso - 10 [^]
F. 17	at Auburn*	W, 70-59	Reeves - 22 [^]	Onyenso - 11 [^]	Two with - 3 [^]	Sheppard - 5 [^]	Onyenso - 2
F. 21	at LSU*						
F. 24	ALABAMA*						
F. 27	at Mississippi State*						
M. 2	ARKANSAS*						
M. 6	VANDERBILT*						
M. 9	at Tennessee*						
*SEC game, 4 1 - Wildcat C 2 - Champior	nes in BOLD CAPS ^A game high hallenge (Rupp Arena Lexing 1s Classic (United Center Chi Challenge (Rupp Arena Lexir	cago)	Times Led Reeves - 11 Dillingham - 6 Sheppard - 5	Times Led Mitchell - 10 Thiero - 6 Bradshaw - 5 Onyenso - 5	Times Led Sheppard - 11 Dillingham - 10 Wagner - 6 Mächen - 2	Times Led Sheppard - 18 Bradshaw - 3 Dillingham - 3	Times Led Onyenso - 9 Mitchell - 7 Sheppard - 4

-	That a chance be that be that be the provide the providet the provide the provide the provide the prov	
2 -	Champions Classic (United Center	Chicago)

3 - ACC/SEC Challenge (Rupp Arena | Lexington, Ky.)
 4 - CBS Sports Classic (State Farm Arena | Atlanta)

Times Led	
Reeves - 11 Dillingham - 6 Sheppard - 5 Mitchell - 2 Wagner - 2 Bradshaw - 1	

Bradshaw - 5 Onyenso - 5 Edwards - 3 Reeves - 3 Sheppard - 3 Ivišić - 2 Wagner - 2

Dillingham - 10 Wagner - 6 Mitchell - 3

Bradshaw - 3 Dillingham - 3 Edwards - 3 Mitchell - 3 Wagner - 3 lvišić - 1 Onyenso - 1

Reeves - 1

Mitchell - 7 Sheppard - 4 Thiero - 4 Bradshaw - 3 lvišić - 3 Reeves - 2 Edwards - 1 Wagner - 1

Comparing the Calipari Era

A look at the statistics throughout the John Calipari era through 25 games ...

Year	FG%	Opp. FG%	3-Pt. FG%	FT%	RPG	Assists	TOs.	Blocks	Steals	Points	PPG	Record
2023-24	.490	.416	.405	.752	38.6	435	253	156	196	2,204	88.2	18-7
2022-23	.456	.433	.366	.695	38.2	397	285	102	162	1,870	74.8	16-9
2021-22	.491	.403	.356	.726	41.2	428	297	109	178	2,032	81.3	21-4
2020-21	.417	.413	.335	.729	38.0	314	349	148	157	1,761	70.4	9-16^
2019-20	.460	.385	.319	.789	38.0	343	315	129	127	1,877	75.1	20-5
2018-19	.477	.407	.353	.743	39.0	354	320	123	164	1,967	78.7	21-4
2017-18	.466	.411	.333	.687	38.9	336	346	129	145	1,900	76.0	17-8
2016-17	.485	.430	.353	.689	40.3	419	300	144	161	2,233	89.3	20-5
2015-16	.476	.394	.345	.672	38.9	351	301	143	155	1,970	78.8	19-6
2014-15	.463	.338	.347	.701	38.6	379	276	177	174	1,841	73.6	25-0
2013-14	.468	.396	.325	.673	41.4	298	301	163	117	1,951	78.0	19-6
2012-13	.481	.389	.363	.650	38.2	357	336	182	157	1,859	74.4	17-8
2011-12	.488	.358	.379	.721	39.8	338	304	232	165	1,954	78.2	24-1
2010-11	.463	.390	.399	.710	38.2	326	284	162	147	1,931	77.2	18-7
2009-10	.486	.379	.378	.678	42.2	391	383	175	183	2,032	81.3	24-1
^season conclud	ed at 25 games											



MISCELLANEOUS STATS

llaneous

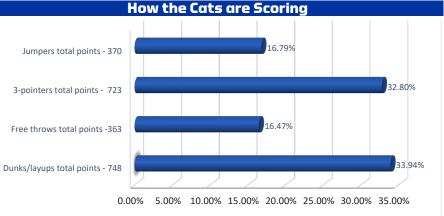
		Game L	.edders							Game	s with	•••		
No.	Name	Points	Rebounds	Blocks	Assists	Steals	10+ Pts	20+ Pts	10+ Rebs	3+ Assts	3+ Blks	3+ Stls	3+ 3s	Double-Double
0	Rob Dillingham	6 (6)	0 (0)	0 (0)	10 (10)	3 (3)	20 (20)	5 (5)	0 (0)	17 (17)	0 (0)	1(1)	8 (8)	0 (0)
1	Justin Edwards	0 (0)	3 (3)	1 (1)	0 (0)	3 (3)	9 (9)	0 (0)	0 (0)	1 (1)	0 (0)	0 (0)	1 (1)	0 (0)
2	Aaron Bradshaw	1 (1)	5 (5)	3 (3)	0 (0)	3 (3)	6 (6)	0 (0)	1(1)	0 (0)	1(1)	0 (0)	0 (0)	1 (1)
3	Adou Thiero	0 (0)	6 (6)	4 (7)	0 (0)	0 (4)	3 (3)	0 (0)	1 (1)	2 (2)	2 (2)	1 (1)	0 (0)	1 (1)
4	Tre Mitchell*	2 (36)	10 (48)	7 (53)	3 (16)	3 (25)	13 (84)	3 (22)	6 (17)	14 (37)	2 (8)	1 (6)	2 (11)	4 (15)
12	Antonio Reeves*	11 (58)	3 (9)	2 (9)	0 (8)	1 (23)	24 (110)	13 (44)	0 (1)	6 (24)	0(1)	0 (5)	12 (48)	0 (1)
13	Grant Darbyshire	0 (0)	0 (0)	0 (0)	0 (0)	0 (0)	0 (0)	0 (0)	0 (0)	0 (0)	0 (0)	0 (0)	0 (0)	0 (0)
14	Brennan Canada	0 (0)	0 (0)	0 (1)	0 (0)	0 (0)	0 (0)	0 (0)	0 (0)	0 (0)	0 (0)	0 (0)	0 (0)	0 (0)
15	Reed Sheppard	5 (5)	3 (3)	4 (4)	11 (11)	18 (18)	17 (17)	5 (5)	0 (0)	19 (19)	0 (0)	11 (11)	9 (9)	1 (1)
20	Joey Hart	0 (0)	0 (0)	0 (0)	0 (0)	0 (0)	0 (0)	0 (0)	0 (0)	0 (0)	0 (0)	0 (0)	0 (0)	0 (0)
21	D.J. Wagner	2 (2)	2 (2)	1 (1)	6 (6)	3 (3)	10 (10)	2 (2)	0 (0)	15 (15)	0 (0)	3 (3)	1 (1)	1 (1)
22	Walker Horn	0 (0)	0 (0)	0 (0)	0 (0)	0 (0)	0 (0)	0 (0)	0 (0)	0 (0)	0 (0)	0 (0)	0 (0)	0 (0)
23	Jordan Burks	0 (0)	0 (0)	0 (0)	0 (0)	0 (0)	1 (1)	0 (0)	0 (0)	0 (0)	0 (0)	0 (0)	0 (0)	0 (0)
25	Kareem Watkins	0 (0)	0 (0)	0 (0)	0 (0)	0 (0)	0 (0)	0 (0)	0 (0)	0 (0)	0 (0)	0 (0)	0 (0)	0 (0)
33	Ugonna Onyenso	0 (0)	5 (6)	9 (13)	0 (0)	1 (1)	1 (1)	0 (0)	3 (4)	0 (0)	9 (13)	0 (0)	0 (0)	1 (1)
44	Zvonimir Ivišić	0 (0)	2 (2)	3 (3)	0 (0)	1(1)	2 (2)	0 (0)	0 (0)	0 (0)	1(1)	0 (0)	1(1)	0 (0)

Career total in (parentheses); *includes pre-UK career Starting Lineups

starting Encaps						
Guard	Guard	G/F	Forward	Forward	Games	W-L
Wagner	Reeves	Edwards	Mitchell	Bradshaw	9	7-2
Wagner	Reeves	Edwards	Thiero	Mitchell	7	6-1
Sheppard	Reeves	Edwards	Thiero	Onyenso	2	1-1
Wagner	Reeves	Edwards	Thiero	Onyenso	1	1-0
Wagner	Reeves	Edwards	Mitchell	Onyenso	1	1-0
Wagner	Reeves	Dillingham	Edwards	Mitchell	1	1-0
Wagner	Reeves	Thiero	Mitchell	Bradshaw	1	1-0
Sheppard	Reeves	Edwards	Thiero	Mitchell	1	0-1
Sheppard	Reeves	Thiero	Mitchell	Onyenso	1	0-1
Sheppard	Reeves	Edwards	Mitchell	Onyenso	1	0-1

Streaks		Miscellane
Overall	Won 2	Charges Drawn
Unranked AP teams anywhere	Won 1	Tre Mitchell - 2
Ranked AP teams anywhere	Won 1	
Home	Won 1	
Home AP ranked teams	Lost 1	First Sub
Home AP unranked teams	Won 1	Rob Dillingham - 21
Home SEC	Won 1	Reed Sheppard - 17
Home nonconference	Lost 1	
Home AP ranked SEC	Lost 1	Ugonna Onyenso - 4
Home AP unranked SEC	Won 1	Jordan Burks - 3
Home AP ranked nonconference	Won 1	Aaron Bradshaw - 2
Home AP unranked nonconference	Lost 1	Adou Thiero - 1
Road	Won 3	Adou Thiero - 1
Road AP ranked teams	Won 2	
Road AP unranked teams	Won 2	5-Second Violations
Road SEC	Won 3	
Road nonconference	Won 1	
Road AP ranked SEC	Won 2	10-Second Violations
Road AP unranked SEC	Won 2	Kentucky forced - 1
Road AP ranked nonconference	Lost 1	
Road AP unranked nonconference	Won 1	
Neutral	Won 2	Shot-Clock Violations
Neutral AP ranked teams	Won 1	Kentucky forced - 9
Neutral AP unranked teams	Won 2	Opponent forced - 4
Neutral SEC Tournament	Lost 2	Opponent forced - 4
Neutral nonconference	Won 2	_
Neutral AP ranked SEC Tournament	Lost 3	Tipoffs (including OT)
Neutral AP unranked SEC Tournament	Lost 1	
Neutral AP ranked nonconference	Won 1	Kentucky - 14
Neutral AP unranked nonconference	Won 3	Opponent - 14
Active Consecutive Made Kentucky Starts	(Camer Blaved)	
Active consecutive made kentucky starts	29	3-Point Plays
Tre Mitchell	22	
Ugonna Onyenso	6	Tre Mitchell - 8
Justin Edwards	5	Antonio Reeves - 8
D.J. Wagner	2	Reed Sheppard - 6
Adou Thiero	1	Adou Thiero - 5
- Adda Hilero	-	
Active Consecutive Made Kentucky Free T	hrows	D.J. Wagner - 4
Adou Thiero	10	Rob Dillingham - 3
D.J. Wagner	9	Jordan Burks - 1
Reed Sheppard	5	Justin Edwards - 1
Zvonimir Ivisic	4	
Jordan Burks	3	Ugonna Onyenso - 1
Justin Edwards	1	
Tre Mitchell	1	4-Point Plays
Ugonna Onyenso	1	
		Rob Dillingham - 1
Active Consecutive Games Played with a 3	-Pointer	
Antonio Reeves	11	
Rob Dillingham	7	

	Kentu	cky's R	ecord When		
KENTUCKY RECORD	ALL	SEC	KENTUCKY RECORD	ALL	SEC
Leading at halftime:	16-2	6-1	On CBS:	1-1	0-0
Tied at the half:	0-0	0-0	On ABC:	0-0	0-0
Trailing at halftime:	2-5	2-3	On ESPN/ESPN2/ESPNU:	9-4	6-3
Shoot 50% or better:	11-0	5-0	On SEC Network:	6-2	2-1
Shoot less than 50%:	7-7	3-4	On ESPN+/SEC Network+:	2-0	0-0
Shoot higher % than opp.:	17-3	8-3	vs. SEC at home:	4-2	4-2
Shoot lower % than opp.:	1-4	0-1	vs. SEC on road:	4-2	4-2
Opp. shoot worse than 40%:	7-0	4-0	Games vs. AP ranked opp.:	3-2	1-1
Opp. shoot 40% or higher:	11-7	4-4	Games following a loss:	6-1	4-1
Score less than 60 points:	0-0	0-0	Games following a win:	11-6	4-3
Score 60-69 points:	1-1	1-1	More points in the paint:	14-2	4-1
Score 70-79 points:	2-1	2-0	Fewer or same points in the paint:		4-3
Score 80-89 points:	5-2	1-0	More bench points than opp.:	13-5	5-3
Score 90-99 points:	6-3	2-3	Fewer or same bench pts.:	5-2	3-1
Score 100+ points:	4-0	2-0	More second-chance points:	8-3	3-2
Opp. score less than 60 pts.:	3-0	2-0	Fewer or same second-chance pts.		5-2
Opp. score 60-69 pts.:	4-0	1-0	More points off TOs:	17-2	7-1
Opp. score 70-79 pts.:	6-1	3-1	Fewer or same points off TOs:	1-5	1-3
Opp. score 80-89 points:	4-3	1-0	On Monday:	2-0	0-0
Opp. score 90-99 points:	1-2	1-2	On Tuesday:	3-2	2-1
Opp. score 100+ points:	0-1	0-1	On Wednesday	1-1	1-1
Outrebounded opponent:	11-0	5-0	On Thursday:	1-0	0-0
Outrebounded by opponent:	6-7	2-4	On Friday:	4-0	0-0
Equal number of rebounds:	1-0	1-0	On Saturday:	6-4	4-2
Fewer turnovers than opp.:	10-3	2-1	On Sunday:	0-0	0-0
Same turnovers as opp.:	3-1	1-1	In November	6-1	0-0
More turnovers than opp.:	6-3	6-2	In December	4-1	0-0
Make 8 or more 3-pointers:	13-4	3-3	In January	5-3	5-3
Make 7 or fewer 3-pointers:	5-3	5-1	In February	3-2	3-1
Games decided by 5 or fewer:	2-4	1-2	In March	0-0	0-0
Overtime games:	1-2	0-2	In April	0-0	0-0



Percentage of Point Distribution

	Dunk Tracker		Fast Fa	icts	First	Points of	[;] the Go	ame	
Player Tre Mitchell Antonio Reeves Justin Edwards Ugonna Onyenso Aaron Bradshaw Adou Thiero Jordan Burks Rob Dillingham Reed Sheppard Zvonimir Ivišić D.J. Wagner	Dunks in 2023-24 4 7 16 12 15 13 7 4 4 4 4 4 1	Dunks in Career 38 25 16 15 15 7 4 4 4 4 1	Shooting Percentage Avg. Assists Per Game Points Off Turnovers Second-Chance Points Points in the Paint Fast Break Points Bench Points Points Per Possession Avg. Time of Possession	.490 17.4 15.3 12.7 37.5 16.0 29.2 1.183 15.7	Player Aaron Bradshaw Rob Dillingham Justin Edwards Tre Mitchell Antonio Reeves Reed Sheppard Adou Thiero D.J. Wagner	Dunk/Layup 3 2 1 2 1	Jumper 1 2 3 1	ЗРТ 3 1 2	FT 1 1



THE LAST TIME UK ...

INDIVIDUALS

SCORING

- Scored 25 points: Rob Dillingham (35) vs. TENNESSEE, 2/3/24 Scored 30 points: Rob Dillingham (35) vs. TENNESSEE, 2/3/24 Scored 35 Points: Rob Dillingham (35) vs. TENNESSEE, 2/3/24 Scored 40 points: Malik Monk (47) vs. North Carolina,
- 12/17/16 Scored 45 points: Malik Monk (47) vs. North Carolina,
- 12/17/16 Scored 50 points: Jodie Meeks (54) at Tennessee, 1/13/09
- Scored 55 points: Never Two players had 20 points: Antonio Reeves (24), Rob Dilling-
- ham (20) at Vanderbilt, 2/6/24 Three players had 20 points: Tre Mitchell (22), D.J. Wagner
- (22) and Antonio Reeves (20) vs. SAINT JOSEPH'S, 11/20/23 Two players had 30 points: Patrick Patterson (33) and Jodie
- Meeks (32) vs. TENNESSEE STATE, 12/22/08 Scored 20 points in two straight games: Antonio Reeves (2),
- 2/3/24-2/6/24 Scored 20 points in three straight games: Rob Dillingham (3)
- 1/31/24 2/6/24 Scored 20 points in four straight games: PJ Washington (4), 2/5/19 - 2/16/19
- 2/3/15 2/10/15 Scored 20 points in five straight games: Jamal Murray (12), 2/2/16 - 3/12/16
- Scored 20 points in six straight games: Jamal Murray (12), 2/2/16 3/12/16
- Scored 20 points in seven straight games: Jamal Murray (12), 2/2/16 3/12/16
- Scored 20 points in eight straight games: Jamal Murray (12), 2/2/16 3/12/16
- Scored 20 points in nine straight games: Jamal Murray (12), 2/2/16 - 3/12/16
- Scored 20 points in 10 straight games: Jamal Murray (12), 2/2/16 3/12/16
- Scored 20 points in 11 straight games: Jamal Murray (12), 2/2/16 3/12/16
- Scored 20 points in 12 straight games: Jamal Murray (12), 2/2/16 3/12/16
- Scored 20 points in 15 straight games: Dan Issel (18), 12/1/69 2/7/70
- Scored 25 points in two straight games: Antonio Reeves (2) 12/23/23 12/29/23
- Scored 25 points in three straight games: Tayshaun Prince (3), 3/11/01-3/17/01
- Scored 30 points in two straight games: Jodie Meeks vs. Appalachian State (46), 12/20/08; vs. TENNESSEE STATE (32), 12/22/08
- Scored 30 points in three straight games: Dan Issel (6) 2/14/70 3/2/70
- Scored in double figures in 10 straight games: Antonio Reeves (15), 12/21/23-2/17/24
- Scored in double figures in 15 straight games: Antonio Reeves (15), 12/21/23-2/17/24
- Scored in double figures in 20 straight games: Immanuel Quickley (20), 12/28/19-3/7/20
- Scored in double figures in 25 straight games: Malik Monk (30), 11/11/16-2/28/17
- Scored in double figures in 30 straight games: Malik Monk (30), 11/11/16-2/28/17
- Scored in double figures in 33 straight games: Jamal Murray (34), 11/17/15 - 3/19/16
- Scored in double figures in 34 straight games: Jamal Murray (34), 11/17/15 3/19/16
- Scored in double figures in 35 straight games: Kenny Walker (36), 11/14/85 - 3/22/86
- Five players scored in double figures: Antonio Reeves (24), Rob Dillingham (20), Justin Edwards (17), Jordan Burks (13), Aaron Bradshaw (12), Zvonimir Ivisic (11) at Vanderbilt, 2/6/24
- Six players scored in double figures: Antonio Reeves (24), Rob Dillingham (20), Justin Edwards (17), Jordan Burks (13), Aaron Bradshaw (12), Zvonimir Ivisic (11) at Vanderbilt, 2/6/24
- Seven players scored in double figures: Randolph Morris (17), Kelenna Azubuike (15), Patrick Sparks (14), Chuck Hayes (12), Rajon Rondo (11), Ravi Moss (10) and Ramel Bradley (10) vs. MISSISIPPI STATE 2/19/05
- Four players with 15 or more points: D.J. Wagner (28), Antonio Reeves (23), Tre Mitchell (18), Rob Dillingham (16), vs. MARSHALL, 11/24/23

DOUBLE-DOUBLES

- Double-double: Ugonna Onyenso (13 points, 16 rebounds) vs. FLORIDA, 1/31/24 Triple-double: Isaiah Briscoe (19 points, 10 rebounds, 11 as-
- sists) at Ole Miss, 12/29/16 20-10 (rebs) game: Tre Mitchell (20 points, 14 rebounds) vs
- 20-10 (rebs) game: Tre Mitchell (20 points, 14 rebounds) vs. MISSOURI, 1/9/24 20-10 (assts) game: De'Aaron Foy (24 points, 10 assists) vs.
- 20-10 (assts) game: De'Aaron Fox (24 points, 10 assists) vs. North Carolina, 12/17/16

2023-24 Kentucky Men's Basketball

- 20-15 game: Oscar Tshiebwe (25 points, 18 rebounds) vs. Kansas State, 3/19/23
- **20-20 game:** Oscar Tshiebwe (21 points, 20 rebounds), vs. VANDERBILT, 3/1/23
- **30-10 game:** Oscar Tshiebwe (37 points, 24 rebounds) vs. GEORGIA, 1/17/23
- **30-15 game:** Oscar Tshiebwe (37 points, 24 rebounds) vs. GEORGIA, 1/17/23
- **30-20 game:** Oscar Tshiebwe (37 points, 24 rebounds) vs. GEORGIA, 1/17/23
- 40-30 game: Bill Spivey (40 points, 34 rebounds) vs. XAVIER, 2/13/51
- Back-to-back 20-10 games: Oscar Tshiebwe (22 p, 17 r) vs. AUBURN, 2/25/23; (21 p, 20 r) vs. VANDERBILT, 1/3/23 Three straight 20-10 games: Julius Randle (23 p. 16 r) vs. UNC

ASHEVILLE, 11/8/13; (22 p, 14 r) vs. NORTHERN KENTUCKY, 11/10/13; (27 p, 13 r) vs. Michigan State, 11/12/13

- Double-double in points and rebs.: Ugonna Onyenso (13 points, 16 rebounds) vs. FLORIDA, 1/31/24
- Double-double in points and assists: D.J. Wagner (18 points, 10 assists) vs. GEORGIA, 1/20/24
- Double-double in points and blocks: Never
- Double-double in points and steals: Never
- Double-double in two consecutive games: Tre Mitchell (2) 1/6/24-1/9/24 Double-double in three consecutive games: Oscar Tshiebwe
- (4) 2/25/23-3/10/23
- Double-double in four consecutive games: Oscar Tshiebwe (4) 2/25/23-3/10/23
- Double-double in five consecutive games: Oscar Tshiebwe (17) 1/19/22-11/15/22
- Double-double in 10 consecutive games: Oscar Tshiebwe (17) 1/19/22-11/15/22
- Double-double in 15 consecutive games: Oscar Tshiebwe (17) 1/19/22-11/15/22
- Two players record double-doubles: Tre Mitchell (18 points, 12 rebounds), Reed Sheppard (11 points, 11 assists) at Louisville, 12/21/23
- Three players record double-doubles: PJ Washington (20 points, 13 rebounds), Reid Travis (18 points, 12 rebounds), Keldon Johnson (15 points, 10 rebounds) vs. KANSAS, 1/26/19
- Four players record double-doubles: Jack Givens (30 pts, 13 rebs), Kyle Macy (16 pts, 10 assts), Mike Phillips (22 pts, 18

rebs), Rick Robey (23 pts, 13 rebs) vs. SMU 11/26/77 Five players record double-doubles: Never

FIELD GOALS

- Made 12 FG in a game: Rob Dillingham (14) vs. TENNESSEE, 2/3/24
- Made 15 FG in a game: Malik Monk (18) vs. North Carolina, 12/17/16 Made 16 FG in a game: Malik Monk (18) vs. North Carolina,
- 12/17/16 Made 17 EG in a game: Malik Monk (18) vs. North Carolina,
- Made 17 FG in a game: Malik Monk (18) vs. North Carolina, 12/17/16
- Made 18 FG in a game: Malik Monk (18) vs. North Carolina, 12/17/16
- Made 19 FG in a game: Dan Issel (19) at Alabama, 2/23/70 Made 20 FG in a game: Dan Issel (22) at Ole Miss, 2/7/70
- Made 20 FG in a game: Dan Issel (23) at Ole Miss, 2/7/70 Made 21 FG in a game: Dan Issel (23) at Ole Miss, 2/7/70
- Made 22 FG in a game: Dan Issel (23) at Ole Miss, 2/7/70
- Made 23 FG in a game: Dan Issel (23) at Ole Miss, 2/7/70
- Made 24 FG in a game: Never
- Attempted 17 FG in a game: Antonio Reeves (20) at Auburn, 2/17/24 Attempted 18 FG in a game: Antonio Reeves (20) at Auburn,
- 2/17/24
- Attempted 19 FG in a game: Antonio Reeves (20) at Auburn, 2/17/24
- Attempted 20 FG in a game: Antonio Reeves (20) at Auburn, 2/17/24
- Attempted 25 FG in a game: Antonio Reeves (25) vs. Kansas, 11/14/23
- Attempted 30 FG in a game: Kevin Grevey (30) vs. UCLA, 3/31/75
- Attempted 40 FG in a game: Bill Spivey (41) XAVIER, 2/13/51

3-POINTERS

- Made 5 3-pointers in a game: Antonio Reeves (6) at Vanderbilt, 2/6/24 Made 6 3-pointers in a game: Antonio Reeves (6) at Vander-
- bilt, 2/6/24 Made 7 3-pointers in a game: Reed Sheppard (7) STONEHILL,
- 11/17/23 Made 8 3-pointers in a game: Immanuel Quickley (8) at Texas A&M, 2/25/20
- Made 9 3-pointers in a game: Jodie Meeks (10) at Tennessee, 1/13/09
- Made 10 3-pointers in a game: Jodie Meeks (10) at Tennessee, 1/13/09
- Made 11 3-pointers in a game: Never Two players made at least 5 3-pointers in a game: Davion

Mintz (6), Brandon Boston Jr. (6) vs. SOUTH CAROLINA, 3/6/21

- Two players made at least 6 3-pointers in a game: Davion Mintz (6), Brandon Boston Jr. (6) vs. SOUTH CAROLINA, 3/6/21
- Two players made at least 7 3-pointers in a game: Never
- Attempted 10 3-pointers in a game: Antonio Reeves (10), Rob Dillingham (10) at Texas A&M, 1/13/24
- Attempted 15 3-pointers in a game: Antonio Reeves (17) vs. Kansas, 11/14/23 Attempted 16 3-pointers in a game: Antonio Reeves (17) vs.
- Kansas, 11/14/23 Attempted 17 3-pointers in a game: Antonio Reeves (17) vs.
- Kansas, 11/14/23 Attempted 18 3-pointers in a game: Derrick Miller (19) at
- Kansas 12/9/89 Attempted 19 3-pointers in a game: Derrick Miller (19) at

Made a 3-pointer in 15 straight games: Reed Sheppard (17),

Made a 3-pointer in 20 straight games: Antonio Reeves (24),

Made a 3-pointer in 30 straight games: Jamal Murray (36),

Made two 3-pointers in 10 straight games: Jamal Murray

Made three 3-pointers in 10 straight games: Gerald Fitch

Made three 3-pointers in 15 straight games: Gerald Fitch

Made three 3-pointers in 20 straight games: Gerald Fitch

Made three 3-pointers in 25 straight games: Keith Bogans

Made 8 FT in a game: Antonio Reeves (9), vs. MISSISSIPPI

Made 9 FT in a game: Antonio Reeves (9), vs. MISSISSIPPI

Made 10 FT in a game: Antonio Reeves (11) at Arkansas,

Made 11 FT in a game: Antonio Reeves (11) at Arkansas,

Made 12 FT in a game: Oscar Tshiebwe (13) vs. GEORGIA,

Made 13 FT in a game: Oscar Tshiebwe (13) vs. GEORGIA,

Made 14 FT in a game: Olivier Sarr (14) vs. VANDERBILT,

Made 15 FT in a game: Rodrick Rhodes (16) vs. Ole Miss,

Made 16 FT in a game: Rodrick Rhodes (16) vs. Ole Miss,

Attempted 10 FT in a game: Rob Dillingham (10) vs. MIS-

Made 17 FT in a game: Dwight Anderson (18) vs. MISSISSIPPI

Made 18 FT in a game: Dwight Anderson (18) vs. MISSISSIPPI

Attempted 15 FT in a game: Oscar Tshiebwe (15) vs. VANDER-

Attempted 20 FT in a game: PJ Washington (20) vs. Kansas

Made 20 Straight FT: Antonio Reeves (23), 1/14/23-2/7/23

REBOUNDS

Made 30 Straight FT: Tyler Herro (38), 2/16/19-3/29/19

15 Rebs: Ugonna Onyenso (16) vs. FLORIDA, 1/31/24

20 Rebs: Oscar Tshiebwe (25) vs. Providence, 3/17/23

25 Rebs: Oscar Tshiebwe (25) vs. Providence, 3/17/23

26 Rebs: Oscar Tshiebwe (28) vs. WESTERN KENTUCKY,

27 Rebs: Oscar Tshiebwe (28) vs. WESTERN KENTUCKY,

28 Rebs: Oscar Tshiebwe (28) vs. WESTERN KENTUCKY,

20+ Rebs in two consecutive games: Oscar Tshiebwe (2),

10+ Rebs in three consecutive games: Tre Mitchell (5),

10+ Rebs in four consecutive games: Tre Mitchell (5),

10+ Rebs in five consecutive games: Tre Mitchell (5),

30 Rebs: Cotton Nash (30) vs. OLE MISS, 2/8/64

34 Rebs: Bob Burrow (34) vs. TEMPLE, 12/10/55

FREE THROWS

- Kansas 12/9/89
- Attempted 20 3-pointers in a game: Never Made a 3-pointer in 10 straight games: Antonio Reeves (11), 1/13/24-2/17/24

11/24/23-2/6/24

11/13/15-3/19/16

(17), 1/23/16-3/17/16

(20), 1/14/03-3/23/03

(20), 1/14/03-3/23/03

(20). 1/14/03-3/23/03

(29), 3/14/02-2/26/03

STATE, 1/17/24

STATE, 1/17/24

3/4/23

3/4/23

1/17/23

1/17/23

1/5/21

1/18/95

1/18/95

STATE, 2/12/79

STATE, 2/12/79

SOURI. 1/9/24

BILT. 3/1/23

12/22/21

12/22/21

12/22/21

35 Rebs: Never

12/22/21-12/29/21

12/21/23-1/13/24

12/21/23-1/13/24

12/21/23-1/13/24

@KentuckyMBB

State, 3/22/18

Made 19 FT in a game: Never

Attempted 25 FT in a game: Never

2/7/23-1/6/24

THE LAST TIME UK

- 10+ rebs in 10 consecutive games: Oscar Tshiebwe (22), 1/4/22-11/15/22
- 10+ rebs in 15 consecutive games: Oscar Tshiebwe (22), 1/4/22-11/15/22

10+ rebs in 20 consecutive games: Oscar Tshiebwe (22), 1/4/22-11/15/22

- 10+ rebs in 25 consecutive games: Never
- Two players had 10 rebounds: Tre Mitchell (13), Ugonna Onyenso (10) at Texas A&M, 1/13/24

Three players had 10 rebounds: Oscar Tshiebwe (15), Jacob Toppin (10), Ugonna Onyenso (10) vs. NORTH FLORIDA, 11/23/22

ASSISTS

6 assists: Reed Sheppard (6) vs. OLE MISS, 2/13/24 7 assists: Rob Dillingham (9) at Vanderbilt, 2/6/24 8 assists: Rob Dillingham (9) at Vanderbilt, 2/6/24 9 assists: Rob Dillingham (9) at Vanderbilt, 2/6/24 10 assists: D.J. Wagner (10) vs. GEORGIA, 1/20/24 **11 assists:** Reed Sheppard (11) at Louisville, 12/21/23 **12 assists:** TyTy Washington Jr. (17) vs. GEORGIA, 1/8/22 **13 assists:** TyTy Washington Jr. (17) vs. GEORGIA, 1/8/22 14 assists: TyTy Washington Jr. (17) vs. GEORGIA, 1/8/22 15 assists: TyTy Washington Jr. (17) vs. GEORGIA, 1/8/22 16 assists: TyTy Washington Jr. (17) vs. GEORGIA, 1/8/22 17 assists: TyTy Washington Jr. (17) vs. GEORGIA, 1/8/22 18 assists: Never

5+ assists in four consecutive games: Rob Dillingham (4), 11/17/23-11/28/23

8+ assists in two consecutive games: Rob Dillingham (2), 11/24/23-11/28/23

BLOCKS

4 blocks: Ugonna Onyenso (10) vs. OLE MISS, 2/13/24 5 blocks: Ugonna Onyenso (10) vs. OLE MISS, 2/13/24 6 blocks: Ugonna Onyenso (10) vs. OLE MISS, 2/13/24 7 blocks: Ugonna Onyenso (10) vs. OLE MISS, 2/13/24

- 8 blocks: Ugonna Onyenso (10) vs. OLE MISS, 2/13/24
- 9 blocks: Ugonna Onyenso (10) vs. OLE MISS, 2/13/24
- **10 blocks:** Ugonna Onyenso (10) vs. OLE MISS, 2/13/24 **11 blocks:** Nerlens Noel (12) at Ole Miss, 1/29/13 **12 blocks:** Nerlens Noel (12) at Ole Miss, 1/29/13
- 13 blocks: Never

STEALS

4 steals: Reed Sheppard (5) at Auburn, 2/17/24 **5 steals:** Reed Sheppard (5) at Auburn, 2/17/24

6 steals: Cason Wallace (8) vs. Michigan State, 11/15/22

7 steals: Cason Wallace (8) vs. Michigan State, 11/15/22 8 steals: Cason Wallace (8) vs. Michigan State, 11/15/22

9 steals: Never

3+ steals in five consecutive games: Ashton Hagans (7), 12/22/18 - 1/19/19 3+ steals in 10 consecutive games: Never

MINUTES

Played every minute: Reed Sheppard (45) vs. FLORIDA, 1/31/24

Played 40+ minutes: Reed Sheppard (45) vs. FLORIDA, 1/31/24

Played more than 50 minutes: Patrick Patterson (50) vs. VAN-DERBILT, 1/12/08

FOULS

Fouled out: Justin Edwards at Auburn, 2/17/24 Two players fouled out: Reed Sheppard, Rob Dillingham vs. TENNESSEE, 2/3/24

Three players fouled out: Terrence Clarke, Isaiah Jackson, Olivier Sarr, Lance Ware vs. North Carolina, 12/19/20

- Four players fouled out: Terrence Clarke, Isaiah Jackson, Olivier Sarr, Lance Ware vs. North Carolina, 12/19/20
- Technical foul: Aaron Bradshaw and Rob Dillingham vs. TEN-NESSEE, 2/3/24

TEAM

WINS/LOSSES

Won 10 straight games: 10, 1/8/19-2/9/19 Won 20 straight games: 38, 11/14/14-3/28/15 Won 30 straight games: 38, 11/14/14-3/28/15 Won 40 straight games: Never Lost consecutive games: 2, 1/31/24-2/3/24 Lost three straight games: 4, 1/26/21-2/9/21 Lost four straight games: 4, 1/26/21-2/9/21 Lost five straight games: 6, 11/29/20-12/26/20 Lost six straight games: 6, 11/29/20-12/26/20 Lost 10 straight games: Never

STARTS

Started four freshmen: Devin Askew, Brandon Boston Jr., Terrence Clarke, Isaiah Jackson vs. Georgia Tech, 12/6/20

Started five freshmen: Hamidou Diallo, Shai Gilgeous-Alexander, Kevin Knox, Nick Richards, PJ Washington vs. Kansas State, 3/22/17

SCORING

- Scored 90 or more points: 109 at Vanderbilt, 2/6/24 (W, 109-77)
- Scored 90 or more points (SEC game): 109 at Vanderbilt, 2/6/24 (W, 109-77) Scored 100 or more points: 109 at Vanderbilt, 2/6/24 (W,
- 109-77) Scored 100 or more points (SEC game): 109 at Vanderbilt,
- 2/6/24 (W, 109-77) Scored 110 or more points: 118 vs. MARSHALL, 11/24/23 (W,
- 118-82) Scored 110 or more points (SEC game): 110 vs. AUBURN, 2/21/15 (W, 110-75)
- Scored 120 or more points: 120 at Vanderbilt, 2/7/96 (W,
- 120-81) Scored 120 or more points (SEC game): 120 at Vanderbilt,
- 2/7/96 (W, 120-81) Scored 130 or more points: 143 vs. Georgia, 2/27/56 (W,
- 143-66) Scored 140 or more points: 143 vs. Georgia, 2/27/56 (W, 143-66)
- Scored 150 or more points: Never
- Scored less than 50 points: 48 vs. Vanderbilt, 3/15/13 (L, 64-48)
- Scored 100 points in two consecutive games: vs. CLEVELAND STATE (11/23/16), vs. UT MARTIN (11/25/16), vs. Arizona State (11/28/16)
- Scored 100 Points in three consecutive games: vs. CLEVE-LAND STATE (11/23/16), vs. UT MARTIN (11/25/16), vs. Arizona State (11/28/16)
- Scored 100 points in consecutive SEC games: 2/27/56 -3/3/56

SHOOTING PERCENTAGES

Shot 70% from the field: .722 (39-54) vs. MISSISSIPPI STATE, 2/15/86

Shot 65% from the field: .679 (38-56) vs. TENNESSEE. 1/15/22 Shot 30% or less from the field: .288 (21-73) at Alabama (1/7/23)

Allowed 50% shooting: .500 (31-62) vs. GEORGIA, 1/20/24 Allowed 60% shooting: .627 (32-51) ARKANSAS, 2/7/23 Allowed 30% or less shooting: .281 (18-64) at Alabama, 2/5/22

Allowed 20% or less shooting: .197 (12-61) vs. MONTANA STATE, 11/23/14

FREE THROWS

Shot 90% or better from FT line: 1.000 (12-12) at Vanderbilt, 2/6/24

Shot 100% from FT Line: (12-12) at Vanderbilt, 2/6/24 Shot 50% or less from FT line: .500 (5-10) vs. Penn, 12/9/23 Attempted 40 FT: 41 (27-41) vs. TENNESSEE STATE, 11/23/18 Attempted five or less FT: 2 (1-2) at Vanderbilt, 1/24/23 Made 30 FT: 31 (31-36) vs. MISSISSIPPI STATE, 2/4/20

3-POINTERS

Hit 0 3-pointers: 0 (0-10) vs. RICHMOND, 11/29/20 Hit 10 3-pointers: 15 (15-26) at Vanderbilt, 2/6/24 Hit 11 3-pointers: 15 (15-26) at Vanderbilt, 2/6/24 Hit 12 3-pointers: 15 (15-26) at Vanderbilt, 2/6/24 **Hit 13 3-pointers:** 15 (15-26) at Vanderbilt, 2/6/24 **Hit 14 3-pointers:** 15 (15-26) at Vanderbilt, 2/6/24 **Hit 15 3-pointers:** 15 (15-26) at Vanderbilt, 2/6/24 Hit 16 3-pointers: 16 (16-27) vs. MARSHALL, 11/24/23 Hit 17 3-pointers: 17 (17-32) vs. STONEHILL, 11/17/23 Hit 18 3-pointers: 20 (20-35) vs. LSU, 3/4/95 Hit 19 3-pointers: 20 (20-35) vs. LSU, 3/4/95 Hit 20 3-pointers: 20 (20-35) vs. LSU, 3/4/95 Hit 21 3-pointers: 21 (21-48) vs. North Carolina, 12/27/89 Hit 22 3-pointers: Never

SCORING MARGINS

- Won game by 50 points or more: 58 vs. MONTANA STATE (W, 86-28), 11/23/14
- Won game by 60 points or more: 62 vs. VANDERBILT (W, 106-44), 3/5/03
- Won game by 70 points or more: 74 vs. UT MARTIN (W, 124-50), 11/26/94 Lost game by 20 points or more: 26 at ALABAMA (L, 78-52),
- 1/7/23
- Lost game by 30 points or more: 34 vs. Duke (L, 118-84), 11/6/18
- Lost game by 40 points or more: 41 at Vanderbilt (L, 93-52), 2/12/08 Lost game by 50 points or more: 55 at Kansas (L, 150-95),
- 12/9/89
- Lost game by 60 points or more: 70 at Central (L, 87-17), 1/28/1910
- Lost game by 70 points or more: 70 at Central (L, 87-17),



1/28/1910

- Game decided by one point: vs. Mississippi State, 3/11/21 (L, 74-73)
- Game decided by two or fewer points: at Florida, 1/6/24 (W, 87-85)
- Game decided by three or fewer points: vs. FLORIDA, 1/31/24 (L, 94-91^{ot})
- Two consecutive games decided by one point: vs. NORTH CAROLINA (W, 73-72), 12/3/11; at Indiana (L, 73-72), 12/10/11
- Three consecutive games decided by one point: Never Two consecutive games decided by two or fewer points: Ar-
- kansas (L, 81-80), 2/9/21; Auburn (W, 82-80), 2/13/21 Three consecutive games decided by three or fewer points: at Auburn (L, 99-97 OT), 2/11/74, vs. TENNESSEE (W, 61-58), 2/16/74 and at Ole Miss (L, 61-60), 2/18/74

COMEBACKS

- Came back from 10-point deficit for win: 63-57 at Arkansas
- (1/27/24); Trailed by 10 at 14-4 (9:32 in 1st) Came back from 11-point deficit for win: 87-85 at Florida (1/6/24); Trailed by 11 at 42-31 (2:10 in 1st)
- Came back from 12-point deficit for win: 81-61 vs.
- A&M-COMMERCE (11/10/23); Trailed by 13 at 19-6 (13:28 in 1st)
- Came back from 13-point deficit for win: 81-61 vs. A&M-COMMERCE (11/10/23); Trailed by 13 at 19-6 (13:28 in 1st)
- Came back from 14-point deficit for win: 71-70 at Florida (3/7/20); Trailed by 18 at 59-41 (11:48 in 2nd)
- Came back from 15-point deficit for win: 71-70 at Florida (3/7/20); Trailed by 18 at 59-41 (11:48 in 2nd)
- Came back from 16-point deficit for win: 71-70 at Florida (3/7/20); Trailed by 18 at 59-41 (11:48 in 2nd)
- Came back from 17-point deficit for win: 71-70 at Florida
- (3/7/20); Trailed by 18 at 59-41 (11:48 in 2nd) Came back from 18-point deficit for win: 71-70 at Florida (3/7/20); Trailed by 18 at 59-41 (11:48 in 2nd)
- Came back from 19-point deficit for win: 73-67 vs. Vanderbilt (2/28/17); Trailed by 19 at 25-6 (8:03 in 1st)

REBOUNDS

Pulled down 50 rebounds: 50 (18-32) at Vanderbilt, 2/6/24

Pulled down 60 rebounds: 62 (19-43) vs. Morehead State.

OVERTIME GAMES Played an overtime game: vs. FLORIDA, 1/31/24 (L, 94-91 OT) Won an overtime game: SAINT JOSEPH'S, 11/20/23 (W, 96-88

Lost an overtime game: vs. FLORIDA, 1/31/24 (L, 94-91 OT)

Played an SEC overtime game: vs. FLORIDA, 1/31/24 (L, 94-91

Won an SEC overtime game: MISSISSIPPI STATE, 1/25/22 (W,

Played an overtime game in SEC Tournament: vs. Texas A&M, 3/13/16 (W, 82-77 OT)

Won an overtime game in SEC Tournament: vs. Texas A&M,

Played an overtime game in NCAA Tournament: vs. Saint Peter's, 3/17/22 (L, 85-79 OT) Won an overtime game in NCAA Tournament: vs. St. Bonaventure, 3/16/00 (W, 85-80 2OT)

Lost an overtime game in NCAA Tournament: vs. Saint Pe-

Played three overtimes: vs. TEMPLE 12/7/57 (W, 85-83)

Played two consecutive overtime games: 1/6/15 vs. OLE

Played three consecutive overtime games: Never

MISS (W, 89-86) and 1/10/15 at Texas A&M (70-64)

Played two overtimes: vs. Michigan State, 11/15/22 (L, 86-77

Lost an SEC overtime game: vs. FLORIDA, 1/31/24 (L, 94-91

- Came back from 30-point deficit for win: 99-95 at LSU (2/15/94); Trailed by 31 at 68-37 (15:34 in 2nd)
- Came back from 31-point deficit for win: 99-95 at LSU (2/15/94); Trailed by 31 at 68-37 (15:34 in 2nd)

Pulled down 55 rebounds: 59 (20-39) vs. Arizona State,

11/28/16

12/16/95

OT)

OT)

OT)

20T)

82-74 OT)

3/13/16 (W, 82-77 OT)

ter's, 3/17/22 (L, 85-79 OT)

Played four or more overtimes: Never

THE LAST TIME A UK OPPONENT ...

INDIVIDUALS

SCORING

Scored 25 points: Zakai Zeigler (26), Josiah-Jordan James (26), TENNESSEE, 2/3/24

Scored 30 points: Jabri Abdur-Rahim (34), GEORGIA, 1/20/24 Scored 35 Points: Bubba Parham (35), VMI, 11/21/18 Scored 40 points: Elston Turner (40), TEXAS A&M, 1/12/13

Scored 40 points: Elston Turner (40), TEXAS A&M, 1/12/13 Scored 45 points: David Robinson (45), Navy, 1/25/87

Scored 50 points: Austin Carr (50), Notre Dame, 12/29/79 Scored 60 points: Pete Maravich (64), LSU, 2/21/70

Scored 65 points: Never

Two players had 20 points: Zakai Zeigler (26), Josiah-Jordan James (26), TENNESSEE, 2/3/24

Three players had 20 points: Walter Clayton Jr. (23), Tyrese Samuel (22), Zyon Pullin (21) vs. FLORIDA, 1/31/24

Two players had 30 points: Ronnie Henderson (36) and Claren Ceasar (32), LSU, 2/15/94

Five players scored in double figures: GONZAGA, 2/10/24

FIELD GOALS

Made 15 FG in a game: David Robinson (17), NAVY, 1/25/87

Made 16 FG in a game: David Robinson (17), NAVY, 1/25/87 Made 17 FG in a game: David Robinson (17), NAVY, 1/25/87

Made 18 FG in a game: Steve Downing (19), Indiana, 12/11/71

Made 19 FG in a game: Steve Downing (19), Indiana, 12/11/71

Made 20 FG in a game: Johnny Neumann (20), Ole Miss, 1/2/71

Made 21 FG in a game: Austin Carr (21), Notre Dame, 12/29/70

Made 22 FG in a game: Austin Carr (22), Notre Dame, 3/12/70

Made 23 FG in a game: Pete Maravich (23), LSU, 2/21/70

Made 24 FG in a game: Never Attempted 17 FG in a game: Graham Ike (17), vs. GONZAGA, 2/10/24

Attempted 18 FG in a game: Josiah-Jordan James (18), vs. TENNESSEE, 2/3/24

Attempted 19 FG in a game: Tyrese Samuel (21), vs. FLORIDA, 1/31/24

Attempted 20 FG in a game: Tyrese Samuel (21), vs. FLORIDA, 1/31/24

Attempted 25 FG in a game: JD Notae (26), Arkansas, 2/26/22 Attempted 30 FG in a game: Freeman Williams (40), Portland

State, 12/16/17 Attempted 35 FG in a game: Freeman Williams (40), PORT-

LAND STATE, 12/16/77 Attempted 40 FG in a game: Freeman Williams (40), PORT-

LAND STATE, 12/16/77 Attempted 45 FG in a game: Johnny Neumann (50), Ole Miss,

1/2/71 Attempted 50 FG in a game: Johnny Neumann (50), Ole Miss, 1/2/71

Attempted 53 FG in a game: Pete Maravich (53), LSU, 2/22/69 Attempted 54 FG in a game: Never

3-POINTERS

Made 5 3-pointers in a game: Evan Taylor (5) at Vanderbilt, 2/6/24

Made 6 3-pointers in a game: Walter Clayton Jr. (7) vs. FLOR-IDA, 1/31/24

Made 7 3-pointers in a game: Walter Clayton Jr. (7) vs. FLOR-IDA, 1/31/24

Made 8 3-pointers in a game: Bubba Parham (10), VMI, 11/18/18

Made 9 3-pointers in a game: Bubba Parham (10), VMI, 11/18/18

Made 10 3-pointers in a game: Bubba Parham (10), VMI, 11/18/18

Made 11 3-pointers in a game: Corey Allmond (11), Sam Houston State, 11/19/2009

Made 12 3-pointers in a game: Never

Attempted 10 3-pointers in a game: Walter Clayton Jr. (13) vs. FLORIDA, 1/31/24

Attempted 15 3-pointers in a game: Bubba Parham (16), VMI, 11/18/18

Attempted 16 3-pointers in a game: Bubba Parham (16), VMI, 11/18/18

Attempted 17 3-pointers in a game: Chris Jackson (17), LSU, 2/15/90

Attempted 18 3-pointers in a game: Jeff Boschee (18), Kansas, 3/14/99

Attempted 19 3-pointers in a game: Never

FREE THROWS

Made 10 FT in a game: Jabri Abdur-Rahim (11), Silas Demary Jr. (10), vs. GEORGIA, 1/20/24

Made 11 FT in a game: Jabri Abdur-Rahim (11), vs. GEORGIA, 1/20/24

2023-24 Kentucky Men's Basketball

Made 12 FT in a game: Xavier Pinson (12), LSU, 2/23/22 Made 13 FT in a game: Samir Doughty (14), Auburn, 2/1/20 Made 14 FT in a game: Samir Doughty (14), Auburn, 2/1/20 Made 15 FT in a game: Brenton Williams (15), South Carolina, 3/1/14

Made 16 FT in a game: Dan Cross (16), FLORIDA, 2/18/95 Made 17 FT in a game: John Mengelt (17), AUBURN, 3/2/70 Made 18 FT in a game: Pete Maravich (18), LSU, 2/21/70 Made 19 FT in a game: Never

Attempted 15 FT in a game: Never 2/1/20

Attempted 20 FT in a game: Harding McCaleb (25), Louisville, 2/22/1916

Attempted 25 FT in a game: Harding McCaleb (25), Louisville, 2/22/1916

Attempted 26 FT in a game: Never

REBOUNDS

15 Rebs: Myles Foster (15), vs. ILLINOIS STATE, 12/29/23 16 Rebs: Hunter Dickinson (21), vs. Kansas, 11/14/23 17 Rebs: Hunter Dickinson (21), vs. Kansas, 11/14/23 18 Rebs: Hunter Dickinson (21), vs. Kansas, 11/14/23 19 Rebs: Hunter Dickinson (21), vs. Kansas, 11/14/23 20 Rebs: Hunter Dickinson (21), vs. Kansas, 11/14/23 25 Rebs: Leon Douglas (25), ALABAMA, 1/20/75 30 Rebs: Kenneth Stanley (30), SOUTHERN CAL, 12/4/61 31 Rebs: Never Two players had 10 rebounds: Hunter Dickinson (21) and

Kevin McCullar Jr. (10), vs. Kansas, 11/14/23 Three players had 10 rebounds: Craig Victor II (12), Tim Quar-

terman (10), Ben Simmons (10), LSU, 1/5/16

ASSISTS

10 assists: Zakai Zeigler (13), vs. TENNESSEE, 2/3/24 11 assists: Zakai Zeigler (13), vs. TENNESSEE, 2/3/24 12 assists: Zakai Zeigler (13), vs. TENNESSEE, 2/3/24 13 assists: Zakai Zeigler (13), vs. TENNESSEE, 2/3/24 14 assists: Billy McCaffrey (14), Vanderbilt, 1/13/93 15 assists: Eric Richardson (15), Alabama, 2/4/84 16 assists: Never

BLOCKS

5 blocks: Makhel Mitchell (5), ARKANSAS, 2/7/23
6 blocks: Jamarion Sharp (7), WESTERN KENTUCKY, 12/22/21
7 blocks: Jamarion Sharp (7), WESTERN KENTUCKY, 12/22/21
8 blocks: Jarvis Varnado (10), Mississippi State, 1/15/08
9 blocks: Jarvis Varnado (10), Mississippi State, 1/15/08
10 blocks: Samaki Walker (11), Louisville, 1/1/95
12 blocks: Never

STEALS

5 steals: Andersson Garcia (5), at Texas A&M, 1/13/24 6 steals: Mark Sears (6), at Alabama, 1/7/23 7 steals: Ben Simmons (7), LSU, 3/5/16 8 steals: Never

TRIPLE-DOUBLE

Had a triple-double: Kevin McCullar Jr. 12 points, 10 rebounds, 10 assists, vs. Kansas, 11/14/23

TEAM

SCORING

- Scored 90 or more points: 103, vs. TENNESSEE, 2/3/24 (L, 103-92)
- Scored 90 or more points (SEC game): 103, vs. TENNESSEE,
- 2/3/24 (L, 103-92) Scored 100 or more points: 103, vs. TENNESSEE, 2/3/24 (L,
- 103-92) Scored 100 or more points (SEC game): 103, vs. TENNESSEE, 2/3/24 (L, 103-92)
- Scored 110 or more points: 118, Duke, 11/6/18 (L, 118-84)
- Scored 110 or more points (SEC game): 110, Vanderbilt, 3/4/67 (L, 110-94)
- Scored 120 or more points: 121, North Carolina, 12/27/89 (L, 121-110)
- Scored 120 or more points (SEC game): Never
- Scored 130 or more points: 150, Kansas, 12/9/89 (L, 150-95)
- Scored 140 or more points: 150, Kansas, 12/9/89 (L, 150-95) Scored 150 or more points: 150, Kansas, 12/9/89 (L, 150-95)

Scored 160 or more points: Never

- Scored less than 50 points: 46, NEW MEXICO STATE, 11/6/23 (W, 86-46)
 - Scored less than 50 points (SEC game): 48, SOUTH CARO-LINA, 2/5/19 (W, 76-48)

- Scored less than 40 points: 39, West Virginia, 3/26/15 (W, 78-39)
- Scored less than 40 points (SEC game): 37, MISSOURI, 1/13/15 (W, 86-37)

Scored less than 30 points: 28, MONTANA STATE, 11/23/14 (W, 86-28)

Scored less than 30 points (SEC game): 26, GEORGIA TECH, 1/28/46 (W, 86-37)

Scored less than 20 points: 18, WESTERN ONTARIO, 12/10/49 (W, 90-21)

Scored less than 20 points (SEC game): 18, ALABAMA, 2/10/40 (W, 46-18)

Scored less than 10 points: 9, Tulane, 12/21/34 (W, 39-9) Scored less than 10 points (SEC game): Never

SHOOTING PERCENTAGES

Shot 70% from the field: Never

Shot 60% from the field: .627 (32-51), ARKANSAS, 2/7/23 Shot 50% from the field: .500 (31-62), vs. GEORGIA, 1/20/24

Shot 30% or less from the field: .281 (18-64) at Alabama,

2/5/22 Shot 20% or less from the field: .197 (12-61), MONTANA STATE, 11/23/14

Shot 10% or less from the field: Never (shooting percentages not recorded prior to 1947)

3-Pointers

Made 10 or more 3-pointers: 11 (11-34), at Vanderbilt, 2/6/24 Made 15 or more 3-pointers: 15 (15-37), SAINT JOSEPH'S, 11/20/23

FREE THROWS

Shot 90% or better from FT line: 90.0 (18-20), vs. Vanderbilt,

Shot 50% or less from FT line: .455 (5-11), A&M-COMMERCE,

REBOUNDS

Pulled down 50 rebounds: 50 (17-33), vs. FLORIDA, 1/31/24

Made 20 or more 3-pointers: Never

2/6/24

3/10/23

11/10/23

11/6/23

1/13/24

@KentuckyMBB

Made zero 3-pointers: 0 (0-15), Auburn, 1/19/13 Attempted 30 or more 3-pointers: 34 (11-34), at Vanderbilt,

Shot 100% from FT Line: 16-16. TEXAS A&M. 1/21/23

Attempted five or less FT: 5 (5-5), NEW MEXICO STATE,

Pulled down 20 offensive rebounds: 25, at Texas A&M,

Attempted 40 FT: 44 (33-44), Auburn, 2/1/20

Made 30 FT: 33 (33-44), Auburn, 2/1/20

RUPP ARENA AT CENTRAL BANK CENTER

Year-b	y-Year F	Records
Season	W-L	Percentage
2023-24	11-4	.733
2022-23	14-4	.778
2021-22	18-0	1.000
2020-21	5-6	.455
2019-20	16-2	.889
2018-19	17-1	.944
2017-18	16-2	.889
2016-17	15-2	.882
2015-16	17-0	1.000
2014-15	19-0	1.000
2013-14	16-2	.889
2012-13	16-2	.889
2011-12	18-0	1.000
2010-11	15-0	1.000
2009-10	18-0	1.000
2008-09	12-6	.667
2007-08	14-4	.778
2006-07	14-2	.875
2005-06	10-5	.667
2004-05	14-1	.933
2003-04	11-2	.846
2002-03	12-1	.923
2002-03	12-1	.800
2000-01	11-1	.917
1999-2000	14-0	1.000
1998-99	12-1	.923
1997-98	9-3	.750
1996-97	12-1	.923
1995-96	13-0	1.000
1994-95	12-1	.923
1993-94	13-1	.929
1992-93	16-0	1.000
	15-2	.882
1990-91	13-0	1.000
1989-90 1988-89	13-2	.867
	8-6	.571
1987-88	14-2	.875
1986-87	13-2	.867
1985-86	18-0	1.000
1984-85	11-3	.786
1983-84	16-0	1.000
1982-83	14-1	.933
1981-82	15-1	.938
1980-81	15-0	1.000
1979-80	12-3	.800
1978-79	11-4	.733
1977-78	16-0	1.000
1976-77	12-2	.857
Total	658-85	.886

Nov. 27, 1976 658-85 (88.6%) 231-25 (90.2%) 20,500 24 470 (11) First Game: All-Time Record: Record Under Calipari: Capacity: Record Crowd: Longest Win Streak: Current Win Streak: 24,479 (1/20/10) 54 (11/9/10-12/1/12)

Cats Rock at Rupp

The Wildcats are 658-85 (88.6%) in Rupp Arena. Among the most notable marks of dominance as the nation's toughest venue to play include:

- School record 54-game winning streak to begin the John Calipari era
- Kentucky is 355-51 (87.4%) in regular-season SEC games in Rupp
- The Wildcats set a program home record of 19 wins in 2014-15
- UK has gone undefeated at home in six of Calipari's 14 seasons Kentucky has a perfect mark in 14 of Rupp Arena's 46 seasons

600 Wins at Rupp in Record Time

With a victory over Fairleigh Dickinson on Dec. 7, 2019, Kentucky reached the 600-win mark at Rupp Arena faster than any other program in NCAA Division I level history. UK needed just 670 games to reach win No. 600 in Rupp Arena.

It took UCLA, which previously owned the fastest pace to 600 wins, 689 games in Pauley Pavilion. Only one other team, Kansas, achieved win No. 600 in fewer than 700 games at its home venue. The Jayhawks reached the significant win in their 699th game.

Cal Owns Longest Win Streaks in Rupp

With UK's 2011-12 season-opening victory over Marist, UK head coach John Calipari recorded his 34th consecutive win in Rupp Arena as UK's head coach. It broke former UK head coach Rick Pitino's longest streak of 33 games in the venue.

The winning streak reached as long as 54 games. Calipari didn't suffer his first loss in Rupp Arena until losing to Baylor in his fourth season, in 2012-13. The 54-game run, however, was his longest career home winning streak. He also had the second-longest streak in the arena as the Cats won 42 straight from March 4, 2014 to Nov. 25, 2016.

New Court Design in 2023-24

A new basketball court is slated to come to Rupp Arena at Central Bank Center in 2023-24. It features the UK logo at midcourt and a contrasting wood stain outline of the State of Kentucky earlier this season. The updated court design also features perimeter borders painted Kentucky Blue with the Kentucky Wordmark on each baseline, the Rupp Arena at Central Bank Center logos on the wings and the Southeastern Conference logos in the lanes.

The Cawood's Court marker memorializing legendary radio play-by-play announcer Cawood Ledford remains at midcourt in front of the broadcast table on the opposite side from the team benches, and the UK logo with "Mr. Wildcat" honoring longtime manager Bill Keightley is still in front of the UK bench.

Pack the House

Until reducing capacity for the 2019-20 season, Kentucky had led the nation in average home attendance in 20 of 24 seasons. That number included a Rupp Arena record of 24,110 in John Calipari's first season (2009-10) as head coach and averaging more than 23,000 in seven of Calipari's first 10 seasons.

Kentucky averaged 19,873 in 18 home games in 2022-23.

The Top-Ranked Team at Home

Kentucky has lost just four times at home as the Associated Press topranked team in the history of the program and just three times in Rupp Arena. Prior to the losses to Evansville (Nov. 12, 2019) and UCLA (Dec. 3, 2016), the other two losses came by just one point.

The Wildcats are 54-3 all-time as the AP No. 1 team in Rupp Arena since its opening in 1976. The first loss was to Auburn, 53-52, on Jan. 9, 1988.

Coach Cal in Rupp Arena

It's been downright difficult to beat Kentucky in Rupp Arena during the John Calipari era. UK is 231-25 (90.2%) in Rupp Arena under Calipari.

- Kentucky is 26-8 (76.5%) vs. Associated Press Top 25 opponents in Rupp in the Calipari era
- UK is 205-17 (92.3%) vs. AP unranked teams in Rupp under Calipari The Wildcats are 118-9 (92.9%) at home vs. nonconference foes under Calipari
- Calipari notched his 100th career win in Rupp Arena as Kentucky's coach with the Wildcats' 110-75 rout of Auburn on Feb. 21, 2014. It took Calipari 104 games to reach the century mark, the fastest of any UK coach

Cal is All-Time Winningest Coach in Rupp History

With a 101-70 victory over Cleveland State on Nov. 23, 2016, John Calipari passed former UK head coach Joe B. Hall for most wins in Rupp Arena. Calipari now has 231 wins inside the historic venue, more than 100 than Hall's 122 victories.

2023-24 Opponent Breakdown

New Mexico State (Nov. 6) All-time games in Rupp Arena: 1 UK record in Rupp vs. NMSU: 1-0 Last time in Rupp Arena: UK, 86-46 (11/6/23)

Texas A&M-Commerce (Nov. 10)

All-time games in Rupp Arena: 1 UK record in Rupp vs. TAMUC: 1-0 Last time in Rupp Arena: UK, 81-61 (11/10/23)

Stonehill (Nov. 17)

All-time games in Rupp Arena: 1 UK record in Rupp vs. SC: 1-0 Last time in Rupp Arena: UK, 101-67 (11/17/23)

Saint Joseph's (Nov. 20)

All-time games in Rupp Arena: 1 UK record in Rupp vs. SJU: 1-0 Last time in Rupp Arena: UK, 96-88^{ot} (11/20/23)

Marshall (Nov. 24) All-time games in Rupp Arena: 5 UK record in Rupp vs. MU: 5-0 Last time in Rupp Arena: UK, 118-82 (11/24/23)

Miami (Nov. 28)

All-time games in Rupp Arena: 3 UK record in Rupp vs. UM: 2-1 Last time in Rupp Arena: UK, 95-73 (11/28/23)

UNC Wilmington (Dec. 2)

All-time games in Rupp Arena: 1 UK record in Rupp vs. UNCW: 0-1 Last time in Rupp Arena: UNCW, 80-73 (12/2/23)

Illinois State (Dec. 29)

All-time games in Rupp Arena: 2 UK record in Rupp vs. ISU: 2-0 Last time in Rupp Arena: UK, 90-76 (12/29/23)

Missouri (Jan. 9)

All-time games in Rupp Arena: 6 UK record in Rupp vs. MU: 7-0 Last time in Rupp Arena: UK, 90-77 (1/9/24)

Mississippi State (Jan. 17)

All-time games in Rupp Arena: 33 UK record in Rupp vs. MSU: 31-2 Last time in Rupp Arena: UK, 90-77 (1/17/24)

Georgia (Jan. 20)

All-time games in Rupp Arena: 44 UK record in Rupp vs. UGA: 40-4 Last time in Rupp Arena: UK, 105-96 (1/20/24)

Florida (Jan. 31)

All-time games in Rupp Arena: 48 UK record in Rupp vs. UF: 38-10 Last time in Rupp Arena: UF, 94-91^{ot} (1/31/24)

Tennessee (Feb. 3)

All-time games in Rupp Arena: 48 UK record in Rupp vs. UT: 40-8 Last time in Rupp Arena: UT, 103-92 (2/3/24)

Gonzaga (Feb. 10)

All-time games in Rupp Arena: 1 UK record in Rupp vs. GU: 0-1 Last time in Rupp Arena: GU, 89-85 (2/10/24)

Ole Miss (Feb. 13) All-time games in Rupp Arena: 34 UK record in Rupp vs. OM: 33-1 Last time in Rupp Arena: UK, 75-63 (2/13/24)

Alabama (Feb. 24)

UK record in Rupp Arena: 34 UK record in Rupp vs. UA: 28-6 Last time in Rupp Arena: UK, 90-81 (2/23/22)

Arkansas (March 2)

All-time games in Rupp Arena: 18 UK record in Rupp vs. UA: 13-5 Last time in Rupp Arena: UA, 88-73 (2/7/23)

Vanderbilt (March 6)

All-time games in Rupp Arena: 45 UK record in Rupp vs. VU: 42-3 Last time in Rupp Arena: VU, 68-66 (3/1/23)



COACH CALIPARI

<u>Calipari Reaches 800 Career Victories in 2021-22; 400 Wins at</u> Kentucky in 2023-24

With Kentucky's overtime win over Mississippi State on Jan. 25, 2022, John Calipari reached 800 on-court wins. At the time he was one of just 22 coaches, regardless of NCAA level of classification, to reach that barrier. Only 14 coaches have done it with at least 10 seasons at the Division I level.

Calipari became the fourth-fastest coach to 800 on-court wins ever at 1,037 games. Only Adolph Rupp (972 games), Roy Williams (1,012 games) and Dean Smith (1,029 games) did it faster. At Kentucky, Calipari owns the second-most wins in program history, trailing only the legendary Adolph Rupp, who led the Wildcats for 41 seasons and spanned 1,066 games.

Although Calipari is still climbing the charts, he is doing it nearly as fast as anyone else in NCAA history. When he defeated Mississippi State on Jan. 17, 2024, Calipari became the third-fastest active head coach to 400 wins at a single program, trailing only Bill Self (Kansas - 484 games) and Mark Few (Gonzaga - 499 games). Calipari needed just 516 games to reach the 400-win plateau, and in Division I history he reached that milestone in the eighth-fewest games. Rupp in just 477 games was the fastest to achieve the feat.

Coaching On-Court Win Totals at the Division I Level through games on Feb. 18, 2024: 1. Mike Krzyzewski - 1,202

7. Adolph Rupp - 876
8. Bob Huggins - 863
9. John Calipari - 850 (active)
10. Rick Pitino - 848 (active)

Calipari Ahead of the Pack at Kentucky

Through 14 seasons at Kentucky, John Calipari's time in Lexington has been every bit as successful -- and more -- as fans hoped it would when he agreed to become the head coach at Kentucky in the spring of 2009.

By just about every measure, he is the most successful coach in college basketball during the last decade-plus. Among schools who have been to at least two Final Fours since 2009-10, Calipari ranks:

- First in NCAA Tournament wins (32)
- First in Final Four appearances (four)
- First in Elite Eight appearances (seven)
- First in Sweet Sixteen appearances (eight)
- Second in league tournament titles (six)
- Third in regular-season conference titles (six)
- Third in NCAA titles (one)

First-Ballot Hall of Famer

Kentucky men's basketball coach John Calipari joined basketball's fraternity of legends in September 2015 after being elected to the Naismith Memorial Basketball Hall of Fame on the first ballot.

Calipari joined an elite group of basketball players and coaches in the Naismith Hall of Fame, considered to be one of the ultimate honors in the sport. The Class of 2015 included Calipari, Dick Bevetta, Wildcat Louie Dampier, Lindsay Gaze, Tom Heinsohn, John Isaacs, Spencer Haywood, Lisa Leslie, Dikembe Mutombo, George Raveling and JoJo White.

Calipari was inducted in Springfield, Massachusetts. Nearly 70 former players joined him on stage during his acceptance speech.

Calipari Receives Jefferson Award

Kentucky men's basketball head coach John Calipari received the Jefferson Award for Outstanding Public Service in Sports by Multiplying Good on Nov. 2, 2022. For more than 50 years, Multiplying Good has honored those who put others first. Those receiving the Jefferson Award are empowered to do more, while their stories of extraordinary public service inspire others to action. It is an award that underscores impact.

• Founded over 50 years ago by Jackie Kennedy Onassis, Sen. Bob Taft Jr., and Sam Beard, Multiplying Good is the world's most foremost and highly celebrated organization focused on and honoring public service

• Other recipients of the Jefferson Award include Arthur Ashe, Tom Brokaw, Larry Fitzgerald, Betty Ford, John Glenn, Bob Hope, Steve Jobs, Shaquille O'Neal, General Colin Powell, John D. Rockefeller and Oprah Winfrey

• Calipari is the first men's college basketball coach to receive the honor

Coach Cal Immortalized at UMass, Clarion, Conference USA

John Calipari's Hall of Fame rise began at UMass, and the school honored his program's breakthrough in the 1990s by unveiling a statue of Calipari on the Amherst campus in September 2021. Calipari was one of four icons synonymous with UMass basketball to earn the honor. Calipari's statue was unveiled next to Marcus Camby, Julius Erving and the late Jack Leaman outside the Mullins Center.

At UMass, Calipari led the Minutemen to a 193-71 on-court record in his eight seasons as head coach from 1989-96. His .731 career winning percentage remains the best in school history, and he ranks second all-time at UMass in victories with 193. Calipari led UMass to

five straight NCAA Tournament appearances from 1992 to1996 after UMass had gone to the NCAAs only once in the first 81 years of the program. His Minutemen made the Atlantic 10's first and only Final Four appearance during the 1996 season, during which they went 35-2 overall and spent 10 weeks ranked No. 1 in the nation. Following the 1996 season, Calipari was named National Coach of the Year by the National Association of Basketball Coaches, The Sporting News and Naismith.

Not only did John Calipari have a statue erected in his honor, the court at Clarion -- Calipari's alma mater -- is now named after the Hall of Famer. The court in Tippin Gymnasium was officially renamed the John V. Calipari Court in September 2021 and will be known as Coach Cal Court.

Like many coaches, Calipari began his career in basketball on the court as a player. He he was a star high school basketball player at Moon High School in Western Pennsylvania under another Clarion graduate Joe Sacco. Calipari started his college playing career at UNC Wilmington before transferring to Clarion in 1981, helping the Golden Eagles reach their first NCAA Division II Tournament in program history that year.

In the summer of 2022, Calipari was enshrined into the Conference USA Hall of Fame. Calipari is being honored by the league for his impressive tenure as head men's basketball coach at the University of Memphis, where he coached from the 2000-01 season through 2008-09. Calipari led the Tigers to the 2008 NCAA title game, including 38 wins that season, making him the winningest coach for a single season in NCAA history. As a result, he earned his second Naismith National Coach of the Year honor, becoming only the second coach to earn the honor multiple times since its inception in 1987. He was also C-USA Coach of the Year that season.

Calipari, the 2009 Sports Illustrated National Coach of the Year, led the Tigers to nine straight 20-win campaigns and nine consecutive postseason appearances, the only Memphis coach to do that. He posted 252 on-court wins — 28.0 wins per season — as the Tigers' head coach, making him the winningest coach in school history. From 2006-08, the Tigers won 104 games, making Calipari the winningest head coach in NCAA Division I history in a three-year span.

Calipari Named Coach of the Decade

Underscored by more victories than any other coach or program in his first 10 seasons at the helm at Kentucky, more Final Four appearances, a record number of NBA Draft picks, and the 2012 national championship, John Calipari was named the College Basketball Coach of the Decade by Sporting News in January 2020.

In a piece penned by national writer Mike DeCourcy, Sporting News credited Calipari for changing the college basketball landscape. Detailing Calipari's success – what DeCourcy described as a "college basketball revolution" – DeCourcy wrote that "no one defined the 2010s in the same way as Calipari ... nor achieved the same degree of consistent success."

In an era where kids can enter the NBA Draft at 19 years old, Calipari masterfully balances the priority of players' long-term professional dreams with individual and team development, leading to on-court success that no other team has matched.

Calipari Unrivaled in Conference

John Calipari has won 16 league regular-season championships (including six Southeastern Conference titles) seven more than the next-closest coach in the SEC (Bruce Pearl has nine). Calipari has won six SEC Tournament championships at Kentucky and owns 15 conference tournament titles in his career, 10 more than his closest competitor (Nate Oats).

Calipari has tallied a 401-130 (75.5%) all-time record within conference play as a head coach and owns a 193-64 (75.1%) record since joining the SEC.

Although he's been publicly outspoken against conference tournaments -- only because he doesn't favor playing three or more games on consecutive days to win the tournament -- his teams have gotten up for them. Calipari's teams at UMass, Memphis and Kentucky have been to 19 conference championship games in his career, winning a remarkable 15 of them. Calipari is 58-15 (79.5%) all-time in conference tournaments, including 24-7 (77.4%) at UK. Calipari ranks third in SEC Tournament wins.

<u>There's No Place Like Home</u>

John Calipari-coached teams have posted an all-time record of 470-57 (89.2%) record at home in his stops at UMass, Memphis and Kentucky. At UK, Coach Cal is 231-25 (90.2%) in Rupp Arena.

In six of Calipari's seasons at Kentucky, the Wildcats have posted an undefeated record at home, including a school-record 19-0 mark during the 2014-15 season.

Calipari owns both of UK's longest winning streaks in the arena. He began his career at UK with a 54-game winning streak at Rupp Arena. It was the longest winning streak since the arena opened in 1976. With a win over Georgia on Feb. 9, 2016, he secured the second-longest streak in the storied building at 34 games (which ended at 42).

	Coach	Streak (Yrs)
1.	John Calipari	54 (2010-13)
2.	John Calipari	42 (2014-17
3.	Rick Pitino	33 (1992-94
4.	Joe B. Hall	30 (1981-82
5.	John Calipari	28 (2021-23

COACH CALIPARI

Record as AP Top-Ranked Coach Since 2009-10

Coach	Schools	Records
1. John Calipari	Kentucky	69-8
2. Mark Few	Gonzaga	68-8
3. Mike Krzyzewski	Duke	53-12
4. Bill Self	Kansas	51-10
5. Jay Wright	Villanova	28-6
6. Scott Drew	Baylor	16-4
7. Jim Boeheim	Syracuse	15-4
Matt Painter	Purdue	15-6
9. Tom Crean	Indiana	14-3
10. Thad Matta	Ohio State	13-2

Record as AP Top-Ranked Coach Active

Coach 1. John Calipari	Schools UK, Memphis, UMass	Records 110-13
2. Mark Few	Gonzaga	68-8
3. Bill Self	Kansas	53-11
Bruce Weber	Illinois	30-2
5. Thad Matta	Ohio State	22-3
6. Scott Drew	Baylor	16-4
7. Tom Izzo	Michigan State	15-5
Matt Painter	Purdue	15-6
9. Sean Miller	Arizona	12-1
10. Danny Hurley	UConn	9-0
Rick Barnes	Texas. Tennessee	9-3

as of

All-Time Calipari Draft P

Player (School)RoundYear (OverallBam Adebayo (UK)First2017 (14)Eric Bledsoe (UK)First2010 (18)Devin Booker (UK)First2015 (13)Brandon Boston Jr. (UK)Second2021 (51)Antonio Burks (MEM)Second2004 (36)Marcus Camby (UMASS)First1996 (2)Rodney Carney (MEM)First2010 (5)Willie Cauley-Stein (UK)First2010 (5)Willie Cauley-Stein (UK)First2011 (1)Hamidou Diallo (UK)Second2008 (33)C. Douglas-Roberts (MEM)Second2008 (33)C. Douglas-Roberts (MEM)Second2009 (40)Tyreke Evans (MEM)First2013 (20) (5)Virke Evans (MEM)First2013 (20) (4)De'Aaron Fox (UK)First2013 (29) (4)Josh Harrellson (UK)Second2013 (29) (4)Josh Harrellson (UK)Second2015 (44)Tyler Herro (UK)First2019 (13) (20) (14)Isaiah Jackson (UK)First2012 (21) (22) (23) (24)Jakari Johnson (UK)First2012 (21) (22) (23) (24)Brandon Knight (UK)First2012 (21) (21) (23) (24)Brandon Knight (UK)First2011 (3)Michael Kidd-Gilchrist (UK)First2012 (21) (23) (24) (24) (24) (24) (24) (24) (24) (24
Barn Adebayo (UK) First 2017 (14) Eric Bledsoe (UK) First 2010 (18) Devin Booker (UK) First 2010 (18) Brandon Boston Jr. (UK) Second 2021 (51) Antonio Burks (MEM) Second 2004 (36) Marcus Camby (UMASS) First 1996 (2) Rodney Carney (MEM) First 2010 (5) Willie Cauley-Stein (UK) First 2011 (6) Antony Davis (UK) First 2012 (1) Hamidou Diallo (UK) Second 2008 (33) C. Douglas-Roberts (MEM) Second 2008 (33) C. Douglas-Roberts (MEM) First 2017 (5) S. Gilgeous-Alexander (UK) First 2013 (29) Josh Harrellson (UK) Second 2013 (29) Josh Harrellson (UK) Second 2013 (29) Josh Harrellson (UK) First 2012 (14) Tyler Herro (UK) First 2013 (29) Josh Harrellson (UK) Second 2013 (44) Tyler Herro (UK) First 2012 (12)
Eric Bledsoe (UK) First 2010 (18) Devin Booker (UK) First 2015 (13) Brandon Boston Jr. (UK) Second 2021 (51) Antonio Burks (MEM) Second 2021 (51) Marcus Camby (UMASS) First 1996 (2) Rodney Carney (MEM) First 2010 (15) Willie Cauley-Stein (UK) First 2010 (5) Willie Cauley-Stein (UK) First 2012 (1) Hamidou Diallo (UK) Second 2018 (45) Joev Dorsey (MEM) Second 2008 (33) C. Douglas-Roberts (MEM) Second 2008 (40) Robert Dozier (MEM) Second 2018 (41) De'Aaron Fox (UK) First 2017 (5) S. Gilgeous-Alexander (UK) First 2013 (29) Josh Harrellson (UK) Second 2011 (45) Andrew Harrison (UK) First 2013 (29) Josh Harrellson (UK) First 2013 (29) Josh Harrellson (UK) First 2011 (45) Antrew Goodwin (UK) First 2015 (13)
Brandon Boston Jr. (UK) Second 2021 (51) Antonio Burks (MEM) Second 2004 (36) Marcus Camby (UMASS) First 1996 (2) Rodney Carney (MEM) First 2010 (5) DeMarcus Cousins (UK) First 2010 (5) Willie Cauley-Stein (UK) First 2012 (1) Hamidou Diallo (UK) Second 2018 (45) Joey Dorsey (MEM) Second 2008 (33) C. Douglas-Roberts (MEM) Second 2008 (40) Robert Dozier (MEM) Second 2009 (6) Tyreke Evans (MEM) First 2017 (5) S. Gilgeous-Alexander (UK) First 2013 (29) Josh Harrellson (UK) Second 2013 (29) Josh Harrellson (UK) First 2013 (29) Josh Harrellson (UK) First 2011 (45) Andrew Harrison (UK) First 2011 (45) Johnson (UK) First 2012 (29) Tyler Herro (UK) First 2012 (21) Dakari Johnson (UK) First 2012 (44)
Brandon Boston Jr. (UK) Second 2021 (51) Antonio Burks (MEM) Second 2004 (36) Marcus Camby (UMASS) First 1996 (2) Rodney Carney (MEM) First 2006 (16) DeMarcus Cousins (UK) First 2010 (5) Willie Cauley-Stein (UK) First 2012 (1) Hamidou Davis (UK) First 2012 (1) Hamidou Davis (UK) Second 2008 (33) C. Douglas-Roberts (MEM) Second 2008 (33) C. Douglas-Roberts (MEM) Second 2009 (6) Tyreke Evans (MEM) First 2017 (5) S. Gilgeous-Alexander (UK) First 2013 (29) Josh Harrellson (UK) Second 2013 (29) Josh Harrellson (UK) Second 2015 (44) Tyler Herro (UK) First 2012 (21) Dakari Johnson (UK) First 2012 (21) Dakari Johnson (UK) First 2012 (21) Tyler Herro (UK) First 2011 (3) Isaiah Jackson (UK) First 2012 (22)
Antonio Burks (MEM) Second 2004 (36) Marcus Camby (UMASS) First 1996 (2) Rodney Carney (MEM) First 2006 (16) DeMarcus Cousins (UK) First 2010 (5) Willie Cauley-Stein (UK) First 2015 (6) Anthony Davis (UK) First 2012 (1) Hamidou Diallo (UK) Second 2018 (45) Joey Dorsey (MEM) Second 2008 (33) C. Douglas-Roberts (MEM) Second 2009 (60) Tyreke Evans (MEM) First 2017 (5) S. Gilgeous-Alexander (UK) First 2013 (29) Josh Harrellson (UK) Second 2011 (45) Andrew Harrison (UK) Second 2015 (44) Tyler Herro (UK) First 2019 (13) Isalah Jackson (UK) First 2012 (22) Dakari Johnson (UK) Second 2015 (48) Keidon Johnson (UK) First 2012 (21) Dakari Johnson (UK) First 2012 (21) Brandon Knight (UK) First 2011 (3)
Marcus Camby (UMASS) First 1996 (2) Rodney Carney (MEM) First 2006 (16) DeMarcus Cousins (UK) First 2010 (5) Willie Cauley-Stein (UK) First 2011 (5) Anthony Davis (UK) First 2012 (1) Hamidou Diallo (UK) Second 2018 (45) Joey Dorsey (MEM) Second 2008 (33) C. Douglas-Roberts (MEM) Second 2008 (40) Robert Dozier (MEM) Second 2009 (60) Tyreke Evans (MEM) First 2013 (29) Josh Harrellson (UK) First 2013 (29) Josh Harrellson (UK) Second 2015 (44) Tyler Herro (UK) First 2012 (21) Jakari Johnson (UK) Second 2011 (45) Andrew Harrison (UK) First 2012 (22) Dakari Johnson (UK) First 2012 (22) Dakari Johnson (UK) First 2012 (22) Parter (UK) First 2012 (21) Brandon Knight (UK) First 2012 (21) Brando
Rodney Carney (MEM) First 2006 (16) DeMarcus Cousins (UK) First 2010 (5) Willie Cauley-Stein (UK) First 2013 (6) Anthony Davis (UK) First 2012 (1) Hamidou Diallo (UK) Second 2008 (33) C. Douglas-Roberts (MEM) Second 2008 (33) C. Douglas-Roberts (MEM) Second 2009 (60) Tyreke Evans (MEM) First 2017 (5) S. Gilgeous-Alexander (UK) First 2013 (29) Josh Harrellson (UK) Second 2013 (29) Josh Harrellson (UK) Second 2015 (44) Tyler Herro (UK) First 2012 (21) Dakari Johnson (UK) First 2012 (22) Dakari Johnson (UK) First 2012 (21) Terrence Jones (UK) First 2012 (21) Brandon Knight (UK) First 2012 (21) Brandon Knight (UK) First 2012 (21) Brandon Knight (UK) First 2012 (21) Skal Labissière (UK) First 2016 (28) <tr< td=""></tr<>
Willie Cauley-Stein (UK) First 2015 (6) Anthony Davis (UK) First 2012 (1) Hamidou Diallo (UK) Second 2018 (45) Joey Dorsey (MEM) Second 2008 (33) C. Douglas-Roberts (MEM) Second 2009 (40) Robert Dozier (MEM) Second 2009 (40) De'Azron Fox (UK) First 2017 (5) S. Gilgeous-Alexander (UK) First 2013 (29) Josh Harrellson (UK) Second 2015 (44) Tyler Herro (UK) First 2019 (13) Isaiah Jackson (UK) First 2019 (22) Dakari Johnson (UK) Second 2015 (44) Tyler Herro (UK) First 2019 (22) Dakari Johnson (UK) First 2019 (29) Terrence Jones (UK) First 2011 (21) Brandon Knight (UK) First 2012 (18) Enes Kanter (UK) First 2012 (21) Brandon Knight (UK) First 2016 (28) Doron Lamb (UK) Second 2011 (8) Keidan
Anthony Davis (UK) First 2012 (1) Hamidou Diallo (UK) Second 2018 (45) Joey Dorsey (MEM) Second 2008 (33) C. Douglas-Roberts (MEM) Second 2008 (40) Robert Dozier (MEM) Second 2009 (60) Tyreke Evans (MEM) First 2017 (5) S. Gilgeous-Alexander (UK) First 2013 (29) Josh Harrellson (UK) First 2013 (29) Josh Harrellson (UK) Second 2015 (44) Tyler Herro (UK) First 2012 (13) Isaiah Jackson (UK) First 2019 (13) Isaiah Jackson (UK) First 2019 (29) Terrence Jones (UK) First 2012 (21) Dakari Johnson (UK) First 2012 (21) Brandon Knight (UK) First 2012 (21) Brandon Knight (UK) First 2012 (21) Brandon Knight (UK) First 2016 (28) Doron Lamb (UK) Second 2011 (31) Skal Labissière (UK) First 2016 (28) D
Hamidou Diallo (UK) Second 2018 (45) Joey Dorsey (MEM) Second 2008 (33) C. Douglas-Roberts (MEM) Second 2008 (40) Robert Dozier (MEM) Second 2009 (60) Tyreke Evans (MEM) First 2017 (5) S. Gilgeous-Alexander (UK) First 2013 (29) Josh Harrellson (UK) Second 2014 (42) Andrew Harrison (UK) Second 2015 (44) Tyler Herro (UK) First 2019 (13) Isaiah Jackson (UK) First 2012 (22) Dakari Johnson (UK) Second 2015 (48) Keldon Johnson (UK) First 2012 (21) Dakari Johnson (UK) First 2012 (21) Dakari Johnson (UK) First 2012 (21) Brandon Knight (UK) First 2011 (3) Michael Kidd-Gilchrist (UK) First 2016 (28) Doron Lamb (UK) Second 2012 (42) DeAndre Liggins (UK) Second 2011 (53) Chris Livingston (UK) Second 2011 (53) <tr< td=""></tr<>
Joey Dorsey (MEM) Second 2008 (33) C. Douglas-Roberts (MEM) Second 2009 (40) Robert Dozier (MEM) Second 2009 (60) Tyreke Evans (MEM) First 2007 (5) S. Gilgeous-Alexander (UK) First 2013 (29) Josh Harrellson (UK) Second 2013 (29) Josh Harrellson (UK) Second 2011 (45) Andrew Harrison (UK) Second 2015 (44) Tyler Herro (UK) First 2019 (13) Isaiah Jackson (UK) First 2012 (22) Dakari Johnson (UK) Second 2015 (48) Keldon Johnson (UK) First 2012 (22) Dakari Johnson (UK) First 2012 (21) Terrence Jones (UK) First 2012 (21) Brandon Knight (UK) First 2012 (21) Brandon Knight (UK) First 2012 (21) Brandon Knight (UK) First 2016 (28) Doron Lamb (UK) Second 2012 (42) DeAndre Liggins (UK) Second 2011 (53)
C. Douglas-Roberts (MEM) Second 2008 (40) Robert Dozier (MEM) Second 2009 (6) Tyreke Evans (MEM) First 2007 (5) S. Gilgeous-Alexander (UK) First 2017 (5) S. Gilgeous-Alexander (UK) First 2013 (29) Josh Harrellson (UK) Second 2011 (45) Andrew Harrison (UK) Second 2011 (45) Andrew Harrison (UK) Second 2015 (44) Tyler Herro (UK) First 2019 (13) Isaiah Jackson (UK) First 2019 (29) Terrence Jones (UK) First 2012 (21) Dakari Johnson (UK) First 2012 (21) Terrence Jones (UK) First 2012 (21) Brandon Knight (UK) First 2012 (21) Brandon Knight (UK) First 2011 (8) Kevin Knox (UK) First 2016 (28) Doron Lamb (UK) Second 2011 (42) DeAndre Liggins (UK) Second 2012 (42) DeAndre Liggins (UK) Second 2013 (53)
Robert Dozier (MEM) Second 2009 (60) Tyreke Evans (MEM) First 2009 (4) De'Aaron Fox (UK) First 2017 (5) S. Gilgeous-Alexander (UK) First 2018 (11) Archie Goodwin (UK) First 2013 (29) Josh Harrellson (UK) Second 2011 (45) Andrew Harrison (UK) Second 2015 (44) Tyler Herro (UK) First 2019 (13) Isalah Jackson (UK) First 2012 (22) Dakari Johnson (UK) Second 2015 (48) Keldon Johnson (UK) First 2012 (21) Dakari Johnson (UK) First 2012 (21) Dakari Johnson (UK) First 2011 (3) Michael Kidd-Gilchrist (UK) First 2011 (3) Michael Kidd-Gilchrist (UK) First 2016 (28) Doron Lamb (UK) First 2016 (28) Doron Lamb (UK) Second 2011 (53) Chris Livingston (UK) Second 2011 (53) Chris Livingston (UK) First 2015 (12)
Tyreke Evans (MEM) First 2009 (4) De'Aaron Fox (UK) First 2017 (5) S. Gilgeous-Alexander (UK) First 2018 (11) Archie Goodwin (UK) First 2013 (29) Josh Harrellson (UK) Second 2011 (45) Andrew Harrison (UK) Second 2015 (44) Tyler Herro (UK) First 2019 (13) Isaiah Jackson (UK) First 2012 (22) Dakari Johnson (UK) Second 2015 (48) Keldon Johnson (UK) First 2012 (21) Terrence Jones (UK) First 2011 (3) Michael Kidd-Gilchrist (UK) First 2012 (21) Brandon Knight (UK) First 2012 (21) Brandon Knight (UK) First 2016 (28) Doron Lamb (UK) First 2016 (28) Doron Lamb (UK) Second 2011 (53) Chris Livingston (UK) Second 2011 (53) Chris Livingston (UK) First 2015 (12) Tyrese Maxey (UK) First 2012 (21) Da
De'Aaron Fox (UK) First 2017 (5) S. Gilgeous-Alexander (UK) First 2018 (11) Archie Goodwin (UK) First 2013 (29) Josh Harrellson (UK) Second 2011 (45) Andrew Harrison (UK) Second 2011 (45) Andrew Harrison (UK) Second 2015 (44) Tyler Herro (UK) First 2019 (13) Isaiah Jackson (UK) First 2012 (22) Dakari Johnson (UK) Second 2015 (48) Keldon Johnson (UK) First 2012 (29) Terrence Jones (UK) First 2012 (21) Brandon Knight (UK) First 2012 (21) Brandon Knight (UK) First 2011 (8) Kevin Knox (UK) First 2016 (28) Doron Lamb (UK) Second 2011 (42) DeAndre Liggins (UK) Second 2011 (53) Chris Livingston (UK) First 2016 (28) Trey Lyles (UK) First 2012 (21) Darius Miller (UK) First 2012 (21) Darius Mil
S. Gilgeous-Alexander (UK) First 2018 (11) Archie Goodwin (UK) First 2013 (29) Josh Harrellson (UK) Second 2011 (45) Andrew Harrison (UK) Second 2015 (44) Tyler Herro (UK) First 2019 (13) Isaiah Jackson (UK) First 2012 (22) Dakari Johnson (UK) First 2012 (21) Dakari Johnson (UK) First 2012 (21) Dakari Johnson (UK) First 2012 (22) Dakari Johnson (UK) First 2012 (21) Brandon Johnson (UK) First 2011 (3) Michael Kidd-Gilchrist (UK) First 2011 (2) Brandon Knight (UK) First 2016 (28) Doron Lamb (UK) First 2016 (28) Doron Lamb (UK) Second 2012 (42) DeAndre Liggins (UK) Second 2011 (53) Chris Livingston (UK) First 2015 (12) Tyrtese Maxey (UK) First 2012 (21) Darius Miller (UK) Second 2012 (46) <t< td=""></t<>
Archie Goodwin (UK) First 2013 (29) Josh Harrellson (UK) Second 2011 (45) Andrew Harrison (UK) Second 2015 (44) Tyler Herro (UK) First 2019 (13) Isaiah Jackson (UK) First 2019 (22) Dakari Johnson (UK) Second 2015 (48) Keldon Johnson (UK) First 2019 (29) Terrence Jones (UK) First 2011 (8) Enes Kanter (UK) First 2012 (18) Brandon Knight (UK) First 2012 (2) Brandon Knight (UK) First 2016 (28) Doron Lamb (UK) Second 2011 (3) Chris Livingston (UK) Second 2011 (53) Chris Livingston (UK) First 2015 (12) Tyrese Maxey (UK) First 2012 (21) Darius Miller (UK) Second 2012 (46) Malik Monk (UK)<
Josh Harrellson (UK) Second 2011 (45) Andrew Harrison (UK) Second 2015 (44) Andrew Harrison (UK) First 2019 (13) Isaiah Jackson (UK) First 2021 (22) Dakari Johnson (UK) Second 2015 (48) Keldon Johnson (UK) First 2019 (29) Terrence Jones (UK) First 2011 (3) Michael Kidd-Gilchrist (UK) First 2011 (2) Brandon Knight (UK) First 2011 (2) Skal Labissière (UK) First 2011 (8) Kevin Knox (UK) First 2018 (9) Skal Labissière (UK) First 2016 (28) Doron Lamb (UK) Second 2012 (42) DeAndre Liggins (UK) Second 2012 (42) DeAndre Liggins (UK) First 2015 (12) Trey Lyles (UK) First 2015 (12) Tyrese Maxey (UK) First 2020 (21) Darius Miller (UK) Second 2012 (46) Malik Monk (UK) First 2017 (11) Jamal Murray
Andrew Harrison (UK) Second 2015 (44) Tyler Herro (UK) First 2019 (13) Isaiah Jackson (UK) First 2021 (22) Dakari Johnson (UK) First 2011 (24) Dakari Johnson (UK) First 2012 (24) Dakari Johnson (UK) First 2012 (29) Terrence Jones (UK) First 2012 (18) Enes Kanter (UK) First 2012 (2) Brandon Knight (UK) First 2011 (3) Kevin Knox (UK) First 2016 (28) Doron Lamb (UK) Second 2011 (42) DeAndre Liggins (UK) Second 2011 (53) Chris Livingston (UK) Second 2012 (42) DeAndre Liggins (UK) First 2015 (12) Tyrese Maxey (UK) First 2015 (12) Tyrese Maxey (UK) First 2012 (46) Malik Monk (UK) First 2017 (11) Jamal Murray (UK) First 2017 (11)
Tyler Herro (UK) First 2019 (13) Isaiah Jackson (UK) First 2021 (22) Dakari Johnson (UK) Second 2015 (48) Keldon Johnson (UK) First 2019 (29) Terrence Jones (UK) First 2011 (3) Michael Kidd-Gilchrist (UK) First 2011 (3) Michael Kidd-Gilchrist (UK) First 2011 (8) Kevin Knox (UK) First 2016 (28) Doron Lamb (UK) Second 2012 (42) DeAndre Liggins (UK) Second 2012 (21) Skal Labissière (UK) First 2016 (28) Doron Lamb (UK) Second 2011 (53) Chris Livingston (UK) Second 2013 (58) Trey Lyles (UK) First 2015 (12) Tyrese Maxey (UK) First 2012 (21) Darius Miller (UK) Second 2012 (46) Malik Monk (UK) First 2017 (11) Jamal Murray (UK) First 2016 (7)
Isaiah Jackson (UK) First 2021 (22) Dakari Johnson (UK) Second 2015 (48) Keldon Johnson (UK) First 2019 (29) Terrence Jones (UK) First 2011 (3) Michael Kidd-Gilchrist (UK) First 2012 (2) Brandon Knight (UK) First 2011 (3) Kevin Knox (UK) First 2011 (8) Kevin Knox (UK) First 2011 (8) Skal Labissière (UK) First 2016 (28) Doron Lamb (UK) Second 2011 (53) Chris Livingston (UK) Second 2011 (53) Chris Livingston (UK) First 2015 (12) Tyrese Maxey (UK) First 2020 (21) Darius Miller (UK) Second 2012 (42) Darius Miller (UK) First 2015 (12) Tyrese Maxey (UK) First 2012 (42) Darius Miller (UK) Second 2011 (13) Malik Monk (UK) First 2012 (41) Jamal Murray (UK) First 2016 (7)
Dakari Johnson (UK) Second 2015 (48) Keldon Johnson (UK) First 2019 (29) Terrence Jones (UK) First 2012 (18) Enes Kanter (UK) First 2011 (3) Michael Kidd-Gilchrist (UK) First 2012 (2) Brandon Knight (UK) First 2011 (8) Kevin Knox (UK) First 2016 (28) Doron Lamb (UK) Second 2011 (53) Christ Livingston (UK) Second 2012 (42) DeAndre Liggins (UK) Second 2013 (58) Trey Lyles (UK) First 2015 (12) Tyrese Maxey (UK) First 2020 (21) Darius Miller (UK) Second 2012 (46) Malik Monk (UK) First 2016 (7)
Keldon Johnson (UK) First 2019 (29) Terrence Jones (UK) First 2012 (18) Enes Kanter (UK) First 2011 (3) Michael Kidd-Gilchrist (UK) First 2011 (2) Brandon Knight (UK) First 2012 (2) Brandon Knight (UK) First 2011 (8) Kevin Knox (UK) First 2016 (28) Doron Lamb (UK) Second 2011 (42) DeAndre Liggins (UK) Second 2011 (53) Chris Livingston (UK) Second 2015 (12) Tyrese Maxey (UK) First 2020 (21) Darius Miller (UK) Second 2012 (46) Malik Monk (UK) First 2017 (11) Jamal Murray (UK) First 2016 (7)
Terrence Jones (UK) First 2012 (18) Enes Kanter (UK) First 2011 (3) Michael Kidd-Gilchrist (UK) First 2012 (2) Brandon Knight (UK) First 2012 (2) Brandon Knight (UK) First 2011 (8) Kevin Knox (UK) First 2016 (28) Doron Lamb (UK) Second 2011 (53) Chris Livingston (UK) Second 2013 (58) Trey Lyles (UK) First 2015 (12) Tyrese Maxey (UK) First 2020 (21) Darius Miller (UK) Second 2012 (46) Malik Monk (UK) First 2017 (11) Jamal Murray (UK) First 2016 (7)
Enes Kanter (UK) First 2011 (3) Michael Kidd-Gilchrist (UK) First 2012 (2) Brandon Knight (UK) First 2011 (8) Kevin Knox (UK) First 2018 (9) Skal Labissière (UK) First 2016 (28) Doron Lamb (UK) Second 2012 (42) DeAndre Liggins (UK) Second 2012 (42) DeAndre Liggins (UK) Second 2023 (58) Trey Lyles (UK) First 2015 (12) Tyrese Maxey (UK) First 2020 (21) Darius Miller (UK) Second 2012 (46) Malik Monk (UK) First 2015 (12) Tyrese Maxey (UK) First 2012 (46) Malik Monk (UK) First 2017 (11) Jamal Murray (UK) First 2017 (12)
Michael Kidd-Gilchrist (UK) First 2012 (2) Brandon Knight (UK) First 2011 (8) Kevin Knox (UK) First 2018 (9) Skal Labissière (UK) First 2016 (28) Doron Lamb (UK) Second 2011 (52) DeAndre Liggins (UK) Second 2011 (53) Chris Livingston (UK) Second 2015 (12) Trey Lyles (UK) First 2015 (12) Darius Miller (UK) Second 2012 (46) Dains Miller (UK) First 2017 (11) Jamal Murray (UK) First 2017 (12)
Brandon Knight (UK) First 2011 (8) Kevin Knox (UK) First 2018 (9) Skal Labissière (UK) First 2016 (28) Doron Lamb (UK) Second 2011 (53) Chris Livingston (UK) Second 2011 (53) Chris Livingston (UK) Second 2023 (58) Trey Lyles (UK) First 2015 (12) Tyrese Maxey (UK) First 2020 (21) Darius Miller (UK) Second 2012 (46) Malik Monk (UK) First 2017 (11) Jamal Murray (UK) First 2016 (7)
Kevin Knox (ÜK) First 2018 (9) Skal Labissière (UK) First 2016 (28) Doron Lamb (UK) Second 2012 (42) DeAndre Liggins (UK) Second 2011 (53) Chris Livingston (UK) Second 2023 (58) Trey Lyles (UK) First 2015 (12) Tyrrese Maxey (UK) First 2020 (21) Darius Miller (UK) Second 2012 (46) Malik Monk (UK) First 2017 (11) Jamal Murray (UK) First 2016 (7)
Skal Labissière (UK) First 2016 (28) Doron Lamb (UK) Second 2012 (42) DeAndre Liggins (UK) Second 2011 (53) Chris Livingston (UK) Second 2023 (58) Trey Lyles (UK) First 2015 (12) Tyrrese Maxey (UK) First 2020 (21) Darius Miller (UK) Second 2012 (46) Malik Monk (UK) First 2017 (11) Jamal Murray (UK) First 2016 (7)
Doron Lamb (UK) Second 2012 (42) DeAndre Liggins (UK) Second 2011 (53) Chris Livingston (UK) Second 2023 (58) Trey Lyles (UK) First 2015 (12) Tyrese Maxey (UK) First 2020 (21) Darius Miller (UK) Second 2012 (46) Malik Monk (UK) First 2017 (11) Jamal Murray (UK) First 2016 (7)
DeAndre Liggins (UK) Second 2011 (53) Chris Livingston (UK) Second 2023 (58) Trey Lyles (UK) First 2015 (12) Tyrese Maxey (UK) First 2020 (21) Darius Miller (UK) Second 2012 (46) Malik Monk (UK) First 2017 (11) Jamal Murray (UK) First 2016 (7)
Chris Livingston (UK) Second 2023 (58) Trey Lyles (UK) First 2015 (12) Tyrese Maxey (UK) First 2020 (21) Darius Miller (UK) Second 2012 (46) Malik Monk (UK) First 2017 (11) Jamal Murray (UK) First 2016 (7)
Trey Lyles (UK) First 2015 (12) Tyrese Maxey (UK) First 2020 (21) Darius Miller (UK) Second 2012 (46) Malik Monk (UK) First 2017 (11) Jamal Murray (UK) First 2016 (7)
Tyrese Maxey (UK) First 2020 (21) Darius Miller (UK) Second 2012 (46) Malik Monk (UK) First 2017 (11) Jamal Murray (UK) First 2016 (7)
Darius Miller (UK) Second 2012 (46) Malik Monk (UK) First 2017 (11) Jamal Murray (UK) First 2016 (7)
Malik Monk (UK) First 2017 (11) Jamal Murray (UK) First 2016 (7)
Jamal Murray (UK) First 2016 (7)
Nerlens Noel (UK) First 2013 (6)
Daniel Orton (UK) First 2010 (29)
Patrick Patterson (UK) First 2010 (14)
Immanuel Quickley (UK) First 2020 (25)
Julius Randle (UK) First 2014 (7)
Nick Richards (UK) Second 2020 (42)
Lou Roe (UMass) Second 1995 (30)
Derrick Rose (MEM) First 2008 (1)
Shaedon Sharpe (UK) First 2022 (7)
Marquis Teague (UK) First 2012 (29)
Karl-Anthony Towns (UK) First 2015 (1)
Tyler Ulis (UK) Second 2016 (34)
Jarred Vanderbilt (UK) Second 2018 (41)
Dajuan Wagner (MEM) First 2002 (6)
John Wall (UK) First 2010 (1)
Cason Wallace (UK) First 2023 (10)
PJ Washington (UK) First 2019 (12)
TyTy Washington Jr. (UK) First 2022 (29)
Shawne Williams (MEM) First 2006 (17)
James Young (UK) First 2014 (17)

UK vs. AP Ranked Foes Under Cal Life Away From Home Isn't So Bad Either

As good as John Calipari's team's have been at home, they're pretty good in hostile environments on the road. Dating back to the 2005-06 season, Calipari has recorded a 129-64 (66.8%) record on the road. At neutral-site venues, Kentucky is 85-34 (71.4%) under Calipari.

Calipari in Elite Company with Conference Championships

When Kentucky clinched a share of the 2017 Southeastern Conference championship, John Calipari became the first NCAA Division I coach to lead three different programs (UMass, Memphis, Kentucky) to five on-court regular-season league titles five different times. He won the Atlantic 10 at the helm of UMass in 1992, '93, '94, '95 and '96, Memphis claimed the Conference USA crown in 2004, '06, '07, '08 and '09, and Kentucky has captured the SEC six times in 2010, '12, '15, '16, '17 and '20. Perhaps more impressive is that Calipari has 31 combined regular-season and tournament championships after clinching the

SEC regular-season crown in 2020. That trails only Mark Few of Gonzaga (41 titles), among all active coaches. All-time, Calipari trails only the great Adolph Rupp (41) and Few. Bill Self (Kansas) also has 31 combined titles.

Calipari at No. 1

John Calipari is one of just two coaches (Frank McGuire) to lead three programs to a No. 1 ranking in the Associated Press Top 25.

Calipari has led seven of his 15 UK teams to the No. 1 ranking and eight of his last 17 teams to the top (he's done it 10 times overall). When Coach Cal's teams are at the top, they're difficult to knock off:

UK Collegiate Awards Under Calipari

• Calipari is 110-13 (89.4%) as the top-ranked Associated Press Top 25 coach in the country

15-5		egiace Ama		pan	
15-6	National Player of the Year	Julius Randle	2014 (Coaches/AP)	Willie Cauley-Stein	2013
	John Wall (2010)		2015 (Coaches/AP)	Archie Goodwin	2013
12-1	Adolph Rupp, Yahoo!, Rivals	Malik Monk	2017 (Coaches/AP)	Nerlens Noel	2013
9-0	Adolph happ, Tanool, hivais	Kevin Knox	2018 (Coaches)	Alex Poythress	2013
9-3	Anthony Davis (2012)		2019 (AP)	Julius Randle	2013
9-5					2014
	Adolph Rupp, AP, CBS, Basketball Times,	Keldon Johnson	2019 (Coaches)	James Young	
f Feb. 17, 2024	Naismith, Sporting News, USBWA, Wooden			Devin Booker	2015
, , c.b. 17, 2024		SEC Sixth Man of the Yea		Trey Lyles	2015
	Oscar Tshiebwe (2022)		2012 (Coaches)	Karl-Anthony Towns	2015
Picks	AP, CBS, College Hoops Today, NABC, Na-	Kyle Wiltjer	2013 (Coaches)	Tyler Ulis	2015
	ismith, Sporting News, The Athletic, The Field	Devin Booker	2015 (Coaches)	Jamal Murray	2016
ear (Overall)	of 68, USBWA, USA Today, Wooden	Antonio Reeves	2023 (Coaches)	Bam Adebayo	2017
)17 (14)				De'Aaron Fox	2017
010 (18)	All-America Honors (NCAA Recognized)	CoSIDA Academic All-An	nerica	Malik Monk	2017
015 (13)	DeMarcus Cousins (2010)		2016	Shai Gilgeous-Alexander	2018
	AP (1), NABC (2), USBWA (2), SN (2)			Kevin Knox	2018
021 (51)	/ (1)///////////////////////////////////	All-SEC		Tyler Herro	2019
04 (36)	John Wall (2010)	DeMarcus Cousins (2010) 1st (Coaches/AP)	Keldon Johnson	2019
96 (2)	AP (1), NABC (1), USBWA (1), SN (1)	Patrick Patterson (2010)		Tyrese Maxey	2020
006 (16)	AF (1), NADC (1), USBNA (1), SN (1)				2020
010 (5)	Authors David (2012)	John Wall (2010)	1st (Coaches/AP)	Isaiah Jackson	
015 (6)	Anthony Davis (2012)	Terrence Jones (2011)	1st (Coaches/AP)	TyTy Washington Jr.	2022
	AP (1), NABC (1), USBWA (1), SN (1)	Brandon Knight (2011)	1st (Coaches)/2nd (AP)	Chris Livingston	2023
012 (1)		Anthony Davis (2012)	1st (Coaches/AP)	Cason Wallace	2023
)18 (45)	Michael Kidd-Gilchrist (2012)	Mike Kidd-Gilchrist (2012)			
008 (33)	USBWA (2), SN (2), AP (3), NABC (3)	Terrence Jones (2012)	2nd (Coaches/AP)	NCAA Final Four Team	
008 (40)		Doron Lamb (2012)	2nd (Coaches)	Anthony Davis (MVP)	2012
009 (60)	Julius Randle (2014)	Nerlens Noel (2013)	1st (Coaches/AP)	Michael Kidd-Gilchrist	2012
009 (4)	AP (3), NABC (3)	Julius Randle (2014)	1st (Coaches/AP)	Doron Lamb	2012
		James Young (2014)	2nd (Coaches)	Julius Randle	2014
017 (5)	Willie Cauley-Stein (2015)	Devin Booker (2015)	2nd (Coaches)	James Young	2014
018 (11)	AP (1), NABC (1), USBWA (1), SN (1)	Willie Cauley-Stein (2015)		0	
)13 (29)		Aaron Harrison (2015)	2nd (Coaches/AP)	NCAA All-Regional	
)11 (45)	Karl-Anthony Towns (2015)	Karl-Anthony Towns (201		DeMarcus Cousins	2010
)15 (44)	AP (2), NABC (2), SN (3)	Jamal Murray (2016)	1st (Coaches/AP)	John Wall	2010
)19 (13)	(-),	Tyler Ulis (2016)	1st (Coaches/AP)	Josh Harrellson	2011
)21 (22)	Jamal Murray (2016)	Bam Adebayo (2017)	2nd (Coaches/AP	Brandon Knight (MVP)	2011
	AP (3)	De'Aaron Fox (2017)	1st (Coaches/AP)	DeAndre Liggins	2011
015 (48)	Ar (J)	Malik Monk (2017)	1st (Coaches/AP)	M. Kidd-Gilchrist (MVP)	2012
)19 (29)	Tyder Ulia (2016)				2012
)12 (18)	Tyler Ulis (2016)	Shai GAlexander (2018)	2nd (Coaches)	Anthony Davis	
)11 (3)	AP (1), SN (1), USBWA (2), NABC (2)	Kevin Knox (2018)	1st (Coaches)	Doron Lamb	2012
)12 (2)		Tyler Herro (2019)	2nd (Coaches)	Aaron Harrison	2014
)11 (8)	Malik Monk (2017)	Keldon Johnson (2019)	2nd (Coaches	Marcus Lee	2014
	SN (2), USBWA (2), NABC (2), AP (2)	PJ Washington (2019)	1st (Coaches/AP)	Julius Randle (MVP)	2014
018 (9)		Tyrese Maxey (2020)	2nd (Coaches)	Willie Cauley-Stein	2015
016 (28)	PJ Washington (2019)	Nick Richards (2020)	1st (Coaches/AP)	Andrew Harrison	2015
)12 (42)	SN (3), USBWA (3), NABC (3), AP (3)	Immanuel Quickley (2020		Karl-Anthony Towns (MVP)	
)11 (53)		Oscar Tshiebwe (2022)	1st (Coaches/AP)	De'Aaron Fox	2017
)23 (58)	Oscar Tshiebwe (2022)	TyTy Washington Jr. (202	2)2nd (Coaches)	Isaac Humphries	2017
)15 (12)	SN (1) , USBWA (1), NABC (1), AP (1)	Sahvir Wheeler (2022)	2nd (Coaches)	Tyler Herro	2019
)20 (21)		Oscar Tshiebwe (2023)	1st (Coaches/AP)	PJ Washington	2019
	Oscar Tshiebwe (2023)			Ū	
012 (46)	SN (3), USBWA (2), NABC (2), AP (2)	Coaches' SEC All-Defensi	ive Team	SEC All-Tournament Team	
017 (11)	, ,, , , , , , , , , , , , , , , , , , ,	Patrick Patterson	2010	John Wall (MVP)	2010
016 (7)	SEC Player of the Year	DeAndre Liggins	2011	Eric Bledsoe	2010
)13 (6)	John Wall 2010 (Coaches/AP)	Anthony Davis	2012	DeMarcus Cousins	2010
010 (29)	Anthony Davis 2012 (Coaches/AP)	Michael Kidd-Gilchrist	2012	Darius Miller (MVP)	2011
010 (14)	Tyler Ulis 2016 (Coaches/AP)	Nerlens Noel	2012	Brandon Knight	2011
)20 (25)	Malik Monk 2017 (AP)	Willie Cauley-Stein	2013	Josh Harrellson	2011
	Immanuel Quickley 2020 (Coaches)	Willie Cauley-Stein	2014 2015	Anthony Davis	2012
014 (7)			2015	Terrence Jones	2012
020 (42)	Oscar Tshiebwe 2022 (Coaches/AP)	Tyler Ulis	2016		2012
95 (30)		Ashton Hagans		Aaron Harrison	
008 (1)	SEC Defensive Player of the Year	Ashton Hagans	2020	Julius Randle	2014
)22 (7)	Anthony Davis 2012 (Coaches)	Nick Richards	2020	Willie Cauley-Stein (MVP)	2015
012 (29)	Nerlens Noel 2013 (Coaches)	Isaiah Jackson	2021	Aaron Harrison	2015
	Willie Cauley-Stein 2015 (Coaches)	Oscar Tshiebwe	2022	Andrew Harrison	2015
$\frac{15(1)}{16(24)}$	Tyler Ulis 2016 (Coaches)			Jamal Murray	2016
016 (34)	Ashton Hagans (shared) 2019 (Coaches)	Coaches' SEC All-Freshm		Tyler Ulis (MVP)	2016
)18 (41)		Eric Bledsoe	2010	Bam Adebayo	2017
002 (6)	SEC Freshman(Coaches)/Newcomer (AP) of	DeMarcus Cousins	2010	De'Aaron Fox (MVP)	2017
)10 (1)	the Year	John Wall	2010	Dominique Hawkins	2017
023 (10)	DeMarcus Cousins 2010 (Coaches)	Brandon Knight	2011	Wenyen Gabriel	2018
)19 (12)	John Wall 2010 (AP)	Terrence Jones	2011	Shai GAlexander (MVP)	2018
	Terrence Jones 2011 (Coaches/AP)	Doron Lamb	2011	Kevin Knox	2018
)22 (29)	Anthony Davis 2012 (Coaches/AP)	Anthony Davis	2012		
006 (17)	Nerlens Noel 2013 (Coaches/AP)	Michael Kidd-Gilchrist	2012		
)14 (17)	Lord (counce)/All	Shace had one mot			



COACH CALIPAR

- He's 69-8 (89 6%) when his team is aton the AP Ton 25 as UK's head coach
- Calipari tallied a 32-4 mark at UMass at No. 1 and he was 9-1 at Memphis
- His (110) victories are the most among active coaches with victories at No. 1
- Calipari has coached 123 career games as a No. 1 team, fourth most in NCAA history, trailing Mike Krzyzewski (255), John Wooden (228) and Adolph Rupp (127)
- Among coaches who have owned a No. 1 ranking in at least 119 games, Calipari's winning percentage of 89.4% trails only Wooden (95.2%) and is ahead of Krzyzewski (85.8%)
- Calipari is 6-5 vs. the AP top-ranked team in the land, including 3-3 at UK

Dream Maker

As someone who prides himself on helping young men reach their dreams, John Calipari has helped 58 players earn selec-

- tion in the NBA Draft during his college coaching career, including 47 in his first 14 seasons at UK, more than any other coach. · Four No. 1 overall selections (Derrick Rose, John Wall, Anthony Davis and Karl-Anthony Towns) during the nine drafts
 - from 2008 to 2016. No other coach has more than three No. 1 picks
 - In 2010, five of his UK players were selected in the first round for the first time in NBA history
 - His six players in the 2012 and 2015 NBA drafts are the most in the two-round era
 - Churned out 47 NBA Draft picks. 35 first-rounders, three No. 1 selections, seven top-five picks and 23 lottery picks at Kentuckv
 - · Of the 68 full-time scholarship players who have finished their college careers at Kentucky under Calipari (did not transfer or leave the program early), 46 have been selected in the NBA Draft, a 67.6% success rate. Another 10 of those made the NBA. This does not include the late Terrence Clarke
 - Of the 34 players at UK who have declared for the NBA Draft at the conclusion of their freshman seasons, 30 have been first-round picks. All previous players have played game in the NBA. He is 35 for 38 when including his players from Memphis. This does not include the late Terrence Clarke
 - Only coach to produce the top two picks in the same draft (2012, Davis and Michael Kidd-Gilchrist)
 - Produced a top-10 pick in 12 straight drafts from 2008-19, the only school to do so during that time period
 - Eleven of his former players have been named NBA All-Stars (39 total and all since 2010), seven have been tabbed All-NBA (13 times), three were named NBA Rookie of the Year, and 15 players from Calipari's first 12 teams at UK have made the NBA All-Rookie teams. Rose was named NBA MVP in 2011 and Davis won NBA All-Star MVP honors in 2017
 - · He is the only coach in history to have a former player win each of the following awards: NBA Rookie of the Year, NBA Sixth Man of the Year, NBA Most Improved Player of the Year, NBA Clutch Player of the Year and MVP

Developing Talent

John Calipari hasn't just signed the best talent in the country while he's been at Kentucky; he's been the best at developing that talent and getting it ready for the next level.

Of the 54 top-25 Rivals.com players Kentucky has signed who did not transfer or leave the program early (and aren't still actively playing at UK), 39 were drafted and 30 were selected in the first round. This note does not include the late Terrence Clarke. But that's only half the story. Calipari's players don't just make it to the pros, they're better prepared than anyone else. The proof is in the numbers.

Entering the 2023-24 NBA season, Calipari's NBA pros had amassed almost \$4 billion in career NBA contracts, which doesn't include endorsement deals and overseas contracts. Of his UK players in the NBA, they have made nearly \$3.5 billion in career contracts

Double-Digit Win Streaks

John Calipari's teams have posted 19 streaks of 10 or more wins at Kentucky, Memphis and UMass, including six at UK. They have won 15 or more straight games nine times, 20 or more six times, 25 or more five times, and 30 or more once. Of course, the most famous streak was the 38-0 start during the 2014-15 season.

6. 24 Kentucky, 2011-12	T10. 14 UMass, 1991-92	T16. 10 Kentucky, 2018-19
7. 19 Kentucky, 2009-10	T12. 12 Memphis, 2007-08	T16. 10 Kentucky, 2010-11
8. 16 UMass, 1994-95	T12. 12 Memphis, 2002-03	T16. 10 Memphis, 2001-02
9. 15 Memphis, 2005-06	T12. 12 UMass, 1992-93T	16. 10 UMass, 1993-94
T10. 14 Kentucky, 2016-17	15. 11 Memphis, 2003-04	
	7. 19 Kentucky, 2009-10 8. 16 UMass, 1994-95 9. 15 Memphis, 2005-06	7. 19 Kentucky, 2009-10 T12. 12 Memphis, 2007-08 8. 16 UMass, 1994-95 T12. 12 Memphis, 2002-03 9. 15 Memphis, 2005-06 T12. 12 UMass, 1992-93T

Calipari Nearly Perfect vs. Former Assistants

John Calipari has made it known that he doesn't enjoy coaching against friends. That hasn't stopped him from winning anyway. Calipari is 20-1 all-time when coaching against former assistants with a win over Kenny Payne and Louisville on Dec. 21, 2023 in his most recent matchup. He suffered his first and only loss to a former assistant against former Memphis assistant Josh Pastner on Dec. 6, 2020.

٠	Orlando Antigua - 1-0	Tony Barbee - 9-0	Bruiser Flint - 2-0
٠	Derek Kellogg - 1-0	Chuck Martin - 2-0	Josh Pastner - 1-1

•	Derek Kellogg - 1-0	Chuck Martin - 2-0	J
•	Steve Roccaforte - 2-0	Kenny Payne - 2-0	

Recruiting Trail

The Wildcats have signed more top-25 players under John Calipari's than any other school. Nearly a quarter of all Rivals' top-10 prospects over the past 15 classes have signed with Coach Cal and the Cats. The following list is

freshman signees only.	i and the	e Cats. Th	e tollowi	ing list	IS
PLAYER (YEAR)	ESPN	RIVALS		MCD	JB
Somto Cyril ('24) Boogie Fland ('24)	55 18	44 10	68 33	Y	
Jayden Quaintance ('24)	14	11	9	Y	
Travis Perry ('24) Aaron Bradshaw ('23)	84 6	92 2	70 4	Y	Y
Jordan Burks ('23)	NR	NR	NR		
Robert Dillingham('23) Justin Edwards ('23)	15 3	15 3	16 3	Y	Y Y
Joey Hart ('23)	NR	NR	NR		
Zvonimir Ivisic ('23) Reed Sheppard ('23)	NR 23	NR 28	NR 43	Y	
D.J. Wagner ('23)	4	6	6	Y	Υ
Chris Livingston ('22) Ugonna Onyenso ('22)	12 35~	11 35	12 39	Y	Y
Adou Thiero ('22)	NR	NR	165		
Cason Wallace ('22) Daimion Collins ('21)	20 19	8 18	8 13	Y Y	Y Y
Bryce Hopkins ('21)	33	38	43		Ý
Shaedon Sharpe ('21) TyTy Washington Jr. ('21)	1~ 14	1~ 14	1~ 19		Y
Devin Askew ('20)	26	33	37		Υ
Brandon Boston Jr. ('20) Terrence Clarke ('20)	7 10	5 8	6 10	Y Y	Y Y
Cam'Ron Fletcher ('20)	61	49	80		
Isaiah Jackson ('20)	34 46	28 36	34 43		Y
Lance Ware ('20) Kareem Watkins ('20)	NR@	NR@	43 NR@		
Dontaie Allen ('19)	NR	68	98		v
Keion Brooks Jr. ('19) Brennan Canada ('19)	36 NR@	29 NR@	14 NR@		Y
Johnny Juzang ('19)	30	34	31		v
Tyrese Maxey ('19) Kahlil Whitney ('19)	13 12	10 14	10 11	Y Y	Y Y
Ashton Hagans ('18)	20	13	12		
Tyler Herro ('18) Keldon Johnson ('18)	30 7	36 15	38 18	Y	Y Y
EJ Montgomery ('18)	14	11	6	Ŷ	
Zan Payne ('18) Immanuel Quickley ('18)	NR 25	NR 22	NR 19	Y	
Jemarl Baker Jr. ('17)	66	82	90	'	
Hamidou Diallo ('17) Shai Gilgeous-Alexander ('17)	11~ 35	10~ 34	11 20		
Quade Green ('17)	24	22	33	Y	Y
Kevin Knox (17)	10	10	18	Y	Y
Nick Richards ('17) Jarred Vanderbilt ('17)	17 19	17 14	15 12	Y Y	Y Y
PJ Washington ('17)	12	15	9	Y	Y
Bam Adebayo ('16) Brad Calipari ('16)	5 NR	7 NR	12 NR	Y	Y
De'Aaron Fox ('16)	6	6	6	Y	Y
Wenyen Gabriel ('16) Sacha Killeya-Jones ('16)	14 24	13 24	14 25	Y	Y
Malik Monk ('16)	9	9	10	Ŷ	Υ
Tai Wynyard ('16) Isaiah Briscoe ('15)	NR 13	NR 10	NR 16	Y	Y
Jonny David ('15)	NR@	NR@	NR@		
Isaac Humphries ('15) Skal Labissière ('15)	49 2	NR^ 1	62 2		Y
Charles Matthews ('15)	42	48	74		Ŷ
Jamal Murray ('15) Devin Booker ('14)	NA^ 18	9 29	10 22	Y	Y
Trey Lyles ('14)	6	13	17	Y	Υ
Karl-Anthony Towns ('14) Tyler Ulis ('14)	9 25	5 21	2 20	Y Y	Y Y
EJ Floreal ('13)	NR@	NR@	NR@		
Aaron Harrison ('13) Andrew Harrison ('13)	9 5	7 5	5 3	Y Y	Y Y
Dominique Hawkins ('13)	NR	NR	151		
Dakari Johnson ('13) Marcus Lee ('13)	7 25	9 19	8 14	Y Y	Y Y
Julius Randle ('13)	3	2	2	Ý	Ý
Derek Willis ('13)	NR	115	58	v	v
James Young ('13) Archie Goodwin ('12)	8 15	11 14	10 18	Y Y	Y Y
Willie Cauley-Stein ('12)	40	40	47		
Nerlens Noel ('12) Alex Poythress ('12)	1 13	2 8	1 7	Y	Y Y
Anthony Davis ('11)	1	2	1	Y	Y
Michael Kidd-Gilchrist ('11) Sam Malone ('11)	4 NR@	3 NR@	2 NR@	Y	Y
Brian Long ('11)	NR@	NR@	NR@		
Marquis Teague ('11) Kyle Wiltjer ('11)	8 19	5 22	6 21	Y Y	Y Y
Terrence Jones ('10)	9	13	8*	Ŷ	Ŷ
Enes Kanter ('10) Brandon Knight ('10)	25 4	3 6	3* 6*	Y	Y
Doron Lamb ('10)	29	21	28*	Ý	Ŷ
Jarrod Polson ('10) Stacey Poole, Jr. ('10)	NR@ 51	NR@ 33	NR*@ 67*		
Eric Bledsoe ('09)	NR	23	37*		
DeMarcus Cousins ('09) Jon Hood ('09)	4 92	2 40	3* 46*	Y	Y
Daniel Orton ('09)	13	22	17*		Y
John Wall ('09)	5	1	2*		Y
Top-10 Players	27		31		
Top-25 Players Top-50 Players	56 69		56 70		
McDonald's All-Americans			. •	46	
Jordan Brand Classic All-Americans					53

* Scout.com ranking | ~ final ranking in the 2023, 2022, 2017 classes before early enrollment | ^ reclassified after final rankings were released @ originally joined team as walk-on

COACH CALIPARI

UK vs. AP Ranked Foes Under Cal

Record: 72-51 (.585)

KECOIU. /E-51 (.5		
at No. 13 Auburn	Feb. 17, 2024	W, 70-59
vs. No. 5 TENNESSEE	Feb. 3, 2024	L, 103-92
vs. No. 9 North Carolina	Dec. 16, 2023	W, 87-83
vs. No. 8 MIAMI	Nov. 28, 2023	W, 95-73
vs. No. 1 Kansas	Nov. 14, 2023	L, 89-84
vs. No. 15 Kansas State	March 19, 2023	L, 75-69
vs. No. 10 TENNESSEE	Feb. 18, 2023	W, 66-54
vs. No. 9 KANSAS	Jan. 28, 2023	L, 77-68
at No. 5 Tennessee	Jan. 14, 2023	W, 63-56
at No. 7 Alabama	Jan. 7, 2023	L, 78-52
vs. No. 16 UCLA (New York)	Dec. 17, 2022	L, 63-53
at No. 2 Gonzaga	Nov. 20, 2022	L, 88-72
vs. No. 9 Tennessee (SECT)	March 12, 2022	L, 69-62
at No. 18 Arkansas	Feb. 26, 2022	L, 75-73
vs. No. 25 ALABAMA	Feb. 19, 2022	W, 90-81
at No. 16 Tennessee	Feb. 15, 2022	L, 76-63
at No. 5 Kansas	Jan. 29, 2022	W, 80-62
at No. 2 Auburn	Jan. 22, 2022	L, 80-71
vs. No. 22 TENNESSEE	Jan. 15, 2022	W, 107-79
at No. 21 LSU	Jan. 4, 2022	L, 65-60
vs. No. 9 Duke	Nov. 9, 2021	L, 79-71
at No. 19 Tennessee	Feb. 20, 2021	W, 70-55
vs. No. 11 TENNESSEE	Feb. 6, 2021	L, 82-71
at No. 18 Missouri	Feb. 3, 2021	L, 75-70
at No. 9 Alabama	Jan. 26, 2021	L, 70-59
vs. No. 22 N. Carolina (Cleveland)		L, 75-63
vs. No. 7 Kansas (Indianapolis)		L, 65-62
vs. No. 15 AUBURN	Feb. 29, 2020	W, 73-66
at No. 17 Auburn	Feb. 1, 2020	L, 75-66
at No. 18 Texas Tech	Jan. 25, 2020	W, 78-76 ^{ot}
vs. No. 3 LOUISVILLE	Dec. 28, 2019	W, 78-70 ^{ot}
vs. No. 5 Ohio State (Las Vegas)	,	L, 71-65
vs. No. 1 Mich. State (New York		
		W, 69-62 L ,77-71 ^{ot}
vs. No. 14 Auburn (NCAAT)	March 31, 2019	
vs. No. 11 Houston (NCAAT)	March 29, 2019	W, 62-58
vs. No. 19 Wofford (NCAAT)	March 23, 2019	W, 62-56
vs. No. 8 Tennessee (SECT)	March 16, 2019	L, 82-78
at No. 7 Tennessee	March 2, 2019	L, 71-52
vs. No. 1 TENNESSEE	Feb. 16, 2019	W, 86-69
vs. No. 19 LSU	Feb. 13, 2019	L, 73-71
vs. No. 9 KANSAS	Jan. 26, 2019	W, 71-63
vs. No. 22 MISSISSIPPI STATE	Jan. 22, 2019	W, 76-55
at No. 14 Auburn	Jan. 19, 2019	W, 82-80
vs. No. 9 N. Carolina (Chicago)	Dec. 22, 2018	W, 80-72
vs. No. 4 Duke (Indianapolis)	Nov. 6, 2018	L, 118-84
vs. No. 13 Tennessee (SECT)	March 11, 2018	W, 77-72
at No. 10 Auburn	Feb. 14, 2018	L, 76-66
vs. No. 15 TENNESSEE	Feb. 6, 2018	L, 61-59
at No. 7 West Virginia	Jan. 27, 2018	W, 83-76
at No. 23 Tennessee	Jan. 6, 2018	L, 76-65
vs. No. 4 Kansas (Chicago)	Nov. 14, 2017	L, 65-61
vs. No. 6 N. Carolina (NCAAT)	March 26, 2017	L, 75-73
vs. No. 8 UCLA (NCAAT)	March 24, 2017	W, 86-75
vs. No. 19 Wichita State (NCAAT)	March 19, 2017	W, 65-62
vs. No. 13 FLORIDA	Feb. 25, 2017	W, 76-66
at No. 24 Florida	Feb. 4, 2017	L, 88-66
vs. No. 2 KANSAS	Jan. 28, 2017	L, 79-73
vs. No. 24 SOUTH CAROLINA	Jan. 21, 2017	W, 85-69
		vv, oj=05
at No. 10 Louisville	Dec. 21, 2016	L, 73-70
	Dec. 21, 2016)Dec. 17, 2016	L, 73-70
vs. No. 7 N. Carolina (Las Vegas)Dec. 17, 2016	L, 73-70 W, 103-100
vs. No. 7 N. Carolina (Las Vegas vs. No. 11 UCLA)Dec. 17, 2016 Dec. 3, 2016	L, 73-70 W, 103-100 L, 97-92
vs. No. 7 N. Carolina (Las Vegas vs. No. 11 UCLA vs. No. 13 Mich. State (New York)Dec. 17, 2016 Dec. 3, 2016 Nov. 15, 2016	L, 73-70 W, 103-100 L, 97-92 W, 69-48
vs. No. 7 N. Carolina (Las Vegas vs. No. 11 UCLA vs. No. 13 Mich. State (New York vs. No. 14 Indiana (NCAAT))Dec. 17, 2016 Dec. 3, 2016 Nov. 15, 2016 March 19, 2016	L, 73-70 W, 103-100 L, 97-92 W, 69-48 L, 73-67
vs. No. 7 N. Carolina (Las Vegas vs. No. 11 UCLA vs. No. 13 Mich. State (New York vs. No. 14 Indiana (NCAAT) vs. No. 17 Texas A&M (SECT))Dec. 17, 2016 Dec. 3, 2016 Nov. 15, 2016 March 19, 2016 March 13, 2016	L, 73-70 W, 103-100 L, 97-92 W, 69-48 L, 73-67 W, 82-77
vs. No. 7 N. Carolina (Las Vegas vs. No. 11 UCLA vs. No. 13 Mich. State (New York vs. No. 14 Indiana (NCAAT) vs. No. 17 Texas A&M (SECT) at No. 4 Kansas)Dec. 17, 2016 Dec. 3, 2016 Nov. 15, 2016 March 19, 2016 March 13, 2016 Jan. 30, 2016	L, 73-70 W, 103-100 L, 97-92 W, 69-48 L, 73-67 W, 82-77 L, 90-84
vs. No. 7 N. Carolina (Las Vegas vs. No. 11 UCLA vs. No. 13 Mich. State (New York vs. No. 14 Indiana (NCAAT) vs. No. 17 Texas A&M (SECT) at No. 4 Kansas vs. No. 16 LOUISVILLE)Dec. 17, 2016 Dec. 3, 2016 Nov. 15, 2016 March 19, 2016 March 13, 2016 Jan. 30, 2016 Dec. 27, 2015	L, 73-70 W, 103-100 L, 97-92 W, 69-48 L, 73-67 W, 82-77 L, 90-84 W, 75-73
vs. No. 7 N. Carolina (Las Vegas vs. No. 11 UCLA vs. No. 13 Mich. State (New York vs. No. 14 Indiana (NCAAT) vs. No. 17 Texas A&M (SECT) at No. 4 Kansas vs. No. 16 LOUISVILLE vs. No. 5 Duke (Chicago))Dec. 17, 2016 Dec. 3, 2016 Nov. 15, 2016 March 19, 2016 March 13, 2016 Jan. 30, 2016 Dec. 27, 2015 Nov. 17, 2015	L, 73-70 W, 103-100 L, 97-92 W, 69-48 L, 73-67 W, 82-77 L, 90-84 W, 75-73 W, 74-63
vs. No. 7 N. Carolina (Las Vegas vs. No. 11 UCLA vs. No. 13 Mich. State (New York vs. No. 14 Indiana (NCAAT) vs. No. 17 Texas A&M (SECT) at No. 4 Kansas vs. No. 16 LOUISVILE vs. No. 5 Duke (Chicago) vs. No. 3 Wisconsin (NCAAT))Dec. 17, 2016 Dec. 3, 2016 Nov. 15, 2016 March 19, 2016 March 13, 2016 Jan. 30, 2016 Dec. 27, 2015 Nov. 17, 2015 April 4, 2015	L, 73-70 W, 103-100 L, 97-92 W, 69-48 L, 73-67 W, 82-77 L, 90-84 W, 75-73 W, 74-63 L, 71-64
vs. No. 7 N. Carolina (Las Vegas vs. No. 11 UCLA vs. No. 13 Mich. State (New York vs. No. 14 Indiana (NCAAT) vs. No. 17 Texas A&M (SECT) at No. 4 Kansas vs. No. 16 LOUISVILLE vs. No. 5 Duke (Chicago) vs. No. 3 Wisconsin (NCAAT) vs. No. 8 Notre Dame (NCAAT))Dec. 17, 2016 Dec. 3, 2016 Nov. 15, 2016 March 19, 2016 March 13, 2016 Jan. 30, 2016 Dec. 27, 2015 Nov. 17, 2015 April 4, 2015 March 28, 2015	L, 73-70 W, 103-100 L, 97-92 W, 69-48 L, 73-67 W, 82-77 L, 90-84 W, 75-73 W, 74-63 L, 71-64 W, 68-66
vs. No. 7 N. Carolina (Las Vegas vs. No. 11 UCLA vs. No. 13 Mich. State (New York vs. No. 14 Indiana (NCAAT) vs. No. 17 Texas A&M (SECT) at No. 4 Kansas vs. No. 16 LOUISVILE vs. No. 5 Duke (Chicago) vs. No. 3 Wisconsin (NCAAT) vs. No. 8 Notre Dame (NCAAT) vs. No. 20 W. Virginia (NCAAT))Dec. 17, 2016 Dec. 3, 2016 Nov. 15, 2016 March 19, 2016 March 13, 2016 Jan. 30, 2016 Dec. 27, 2015 Nov. 17, 2015 April 4, 2015 March 28, 2015	L, 73-70 W, 103-100 L, 97-92 W, 69-48 L, 73-67 W, 82-77 L, 90-84 W, 75-73 W, 74-63 L, 71-64 W, 68-66 W, 78-39
vs. No. 7 N. Carolina (Las Vegas vs. No. 11 UCLA vs. No. 13 Mich. State (New York vs. No. 14 Indiana (NCAAT) vs. No. 17 Texas A&M (SECT) at No. 4 Kansas vs. No. 16 LOUISVILLE vs. No. 5 Duke (Chicago) vs. No. 3 Wisconsin (NCAAT) vs. No. 8 Notre Dame (NCAAT) vs. No. 20 W. Virginia (NCAAT) vs. No. 21 Arkansas (SECT))Dec. 17, 2016 Dec. 3, 2016 Nov. 15, 2016 March 19, 2016 March 13, 2016 Jan. 30, 2016 Dec. 27, 2015 Nov. 17, 2015 April 4, 2015 March 28, 2015 March 26, 2015 March 15, 2015	L, 73-70 W, 103-100 L, 97-92 W, 69-48 L, 73-67 W, 82-77 L, 90-84 W, 75-73 W, 74-63 L, 71-64 W, 68-66 W, 78-39 W, 78-63
vs. No. 7 N. Carolina (Las Vegas vs. No. 11 UCLA vs. No. 13 Mich. State (New York vs. No. 14 Indiana (NCAAT) vs. No. 17 Texas A&M (SECT) at No. 4 Kansas vs. No. 16 LOUISVILE vs. No. 5 Duke (Chicago) vs. No. 3 Wisconsin (NCAAT) vs. No. 8 Notre Dame (NCAAT) vs. No. 20 W. Virginia (NCAAT) vs. No. 18 ARKANSAS)Dec. 17, 2016 Dec. 3, 2016 Nov. 15, 2016 March 19, 2016 March 13, 2016 Dec. 27, 2015 Nov. 17, 2015 March 28, 2015 March 28, 2015 Feb. 28, 2015	L, 73-70 W, 103-100 L, 97-92 W, 69-48 L, 73-67 W, 82-77 U, 90-84 W, 75-73 W, 74-63 L, 71-64 W, 78-66 W, 78-39 W, 78-63 W, 84-67
vs. No. 7 N. Carolina (Las Vegas vs. No. 11 UCLA vs. No. 13 Mich. State (New York vs. No. 14 Indiana (NCAAT) vs. No. 17 Texas A&M (SECT) at No. 4 Kansas vs. No. 16 LOUISVILLE vs. No. 5 Duke (Chicago) vs. No. 3 Wisconsin (NCAAT) vs. No. 8 Notre Dame (NCAAT) vs. No. 21 Arkansas (SECT) vs. No. 18 ARKANSAS at No. 4 Louisville)Dec. 17, 2016 Dec. 3, 2016 Nov. 15, 2016 March 19, 2016 March 13, 2016 Dec. 27, 2015 Nov. 17, 2015 Nov. 17, 2015 March 28, 2015 March 26, 2015 Feb. 28, 2015 Dec. 27, 2014	$\begin{array}{l} L, 73\text{-}70 \\ W, 103\text{-}100 \\ L, 97\text{-}92 \\ W, 69\text{-}48 \\ L, 73\text{-}67 \\ W, 82\text{-}77 \\ L, 90\text{-}84 \\ W, 75\text{-}73 \\ W, 74\text{-}63 \\ L, 71\text{-}64 \\ W, 68\text{-}66 \\ W, 78\text{-}39 \\ W, 78\text{-}63 \\ W, 84\text{-}67 \\ W, 58\text{-}50 \end{array}$
vs. No. 7 N. Carolina (Las Vegas vs. No. 11 UCLA vs. No. 13 Mich. State (New York vs. No. 14 Indiana (NCAAT) vs. No. 17 Texas A&M (SECT) at No. 4 Kansas vs. No. 16 LOUISVILE vs. No. 5 Duke (Chicago) vs. No. 3 Wisconsin (NCAAT) vs. No. 3 Wisconsin (NCAAT) vs. No. 20 W. Virginia (NCAAT) vs. No. 20 W. Virginia (NCAAT) vs. No. 21 Arkansas (SECT) vs. No. 18 ARKANSAS at No. 4 Louisville vs. No. 21 NORTH CAROLINA)Dec. 17, 2016 Dec. 3, 2016 Nov. 15, 2016 March 19, 2016 March 13, 2016 Jan. 30, 2016 Dec. 27, 2015 Nov. 17, 2015 April 4, 2015 March 28, 2015 March 26, 2015 March 15, 2015 Dec. 27, 2014 Dec. 13, 2014	L, 73-70 W, 103-100 L, 97-92 W, 69-48 L, 73-67 W, 82-77 L, 90-84 W, 75-73 W, 74-63 L, 71-64 W, 78-63 W, 78-63 W, 78-63 W, 78-63 W, 84-67 W, 58-50 W, 84-70
vs. No. 7 N. Carolina (Las Vegas vs. No. 11 UCLA vs. No. 13 Mich. State (New York vs. No. 14 Indiana (NCAAT) vs. No. 14 Indiana (NCAAT) vs. No. 17 Texas A&M (SECT) at No. 4 Kansas vs. No. 16 LOUISVILLE vs. No. 5 Duke (Chicago) vs. No. 3 Wisconsin (NCAAT) vs. No. 20 W. Virginia (NCAAT) vs. No. 21 Arkansas (SECT) vs. No. 18 ARKANSAS at No. 4 Louisville vs. No. 21 NORTH CAROLINA vs. No. 6 TEXAS)Dec. 17, 2016 Dec. 3, 2016 Nov. 15, 2016 March 19, 2016 March 13, 2016 Dec. 27, 2015 Nov. 17, 2015 April 4, 2015 March 28, 2015 March 26, 2015 March 15, 2015 Feb. 28, 2015 Dec. 27, 2014 Dec. 13, 2014	L, 73-70 W, 103-100 L, 97-92 W, 69-48 L, 73-67 W, 82-77 L, 90-84 W, 75-73 W, 74-63 L, 71-64 W, 68-66 W, 78-39 W, 78-63 W, 84-67 W, 58-50 W, 84-70 W, 63-51
vs. No. 7 N. Carolina (Las Vegas vs. No. 11 UCLA vs. No. 13 Mich. State (New York vs. No. 14 Indiana (NCAAT) vs. No. 14 Indiana (NCAAT) vs. No. 17 Texas A&M (SECT) at No. 4 Kansas vs. No. 16 LOUISVILLE vs. No. 5 Duke (Chicago) vs. No. 3 Wisconsin (NCAAT) vs. No. 3 Wisconsin (NCAAT) vs. No. 20 W. Virginia (NCAAT) vs. No. 21 Arkansas (SECT) vs. No. 21 Arkansas (SECT) vs. No. 21 Arkansas (SECT) vs. No. 21 ARKANSAS at No. 4 Louisville vs. No. 21 NORTH CAROLINA vs. No. 6 TEXAS vs. No. 5 Kansas (Indianapolis))Dec. 17, 2016 Dec. 3, 2016 Nov. 15, 2016 March 19, 2016 March 13, 2016 Dec. 27, 2015 Nov. 17, 2015 March 28, 2015 March 28, 2015 March 26, 2015 March 15, 2015 Dec. 27, 2014 Dec. 13, 2014 Dec. 5, 2014 Nov. 18, 2014	L, 73-70 W, 103-100 L, 97-92 W, 69-48 L, 73-67 W, 82-77 L, 90-84 W, 75-73 W, 74-63 L, 71-64 W, 68-66 W, 78-39 W, 78-63 W, 84-67 W, 58-50 W, 84-70 W, 63-51 W, 72-40
vs. No. 7 N. Carolina (Las Vegas vs. No. 11 UCLA vs. No. 13 Mich. State (New York vs. No. 14 Indiana (NCAAT) vs. No. 17 Texas A&M (SECT) at No. 4 Kansas vs. No. 16 LOUISVILE vs. No. 5 Duke (Chicago) vs. No. 3 Wisconsin (NCAAT) vs. No. 20 W. Virginia (NCAAT) vs. No. 20 W. Virginia (NCAAT) vs. No. 21 Arkansas (SECT) vs. No. 18 ARKANSAS at No. 4 Louisville vs. No. 21 NORTH CAROLINA vs. No. 6 TEXAS vs. No. 5 Kansas (Indianapolis) vs. No. 18 UConn (NCAAT))Dec. 17, 2016 Dec. 3, 2016 Nov. 15, 2016 March 19, 2016 March 13, 2016 Dec. 27, 2015 Nov. 17, 2015 April 4, 2015 March 28, 2015 March 28, 2015 Feb. 28, 2015 Feb. 28, 2015 Dec. 27, 2014 Dec. 13, 2014 Dec. 5, 2014 April 7, 2014	$\begin{array}{l} L, 73\text{-}70\\ W, 103\text{-}100\\ L, 97\text{-}92\\ W, 69\text{-}48\\ L, 73\text{-}67\\ W, 82\text{-}77\\ U, 90\text{-}84\\ W, 75\text{-}73\\ W, 74\text{-}63\\ L, 71\text{-}64\\ W, 68\text{-}66\\ W, 78\text{-}39\\ W, 78\text{-}63\\ W, 84\text{-}67\\ W, 58\text{-}50\\ W, 84\text{-}67\\ W, 58\text{-}50\\ W, 84\text{-}70\\ W, 63\text{-}51\\ W, 72\text{-}40\\ L, 60\text{-}54\\ \end{array}$
vs. No. 7 N. Carolina (Las Vegas vs. No. 11 UCLA vs. No. 13 Mich. State (New York vs. No. 14 Indiana (NCAAT) vs. No. 14 Indiana (NCAAT) vs. No. 16 LOUISVILLE vs. No. 5 Duke (Chicago) vs. No. 3 Wisconsin (NCAAT) vs. No. 20 W. Virginia (NCAAT) vs. No. 21 Arkansas (SECT) vs. No. 21 Arkansas (SECT) vs. No. 18 ARKANSAS at No. 4 Louisville vs. No. 5 Kansas (Indianapolis) vs. No. 5 Woron (NCAAT) vs. No. 12 Wisconsin (NCAAT))Dec. 17, 2016 Dec. 3, 2016 Nov. 15, 2016 March 19, 2016 March 13, 2016 Dec. 27, 2015 Nov. 17, 2015 April 4, 2015 March 28, 2015 March 26, 2015 March 26, 2015 March 15, 2015 Dec. 27, 2014 Dec. 13, 2014 April 7, 2014	$\begin{array}{l} L, 73\text{-}70\\ W, 103\text{-}100\\ L, 97\text{-}92\\ W, 69\text{-}48\\ L, 73\text{-}67\\ W, 82\text{-}77\\ W, 82\text{-}77\\ W, 74\text{-}63\\ U, 71\text{-}64\\ W, 68\text{-}66\\ W, 78\text{-}39\\ W, 78\text{-}39\\ W, 84\text{-}67\\ W, 58\text{-}50\\ W, 84\text{-}67\\ W, 68\text{-}51\\ W, 63\text{-}51\\ W, 72\text{-}40\\ L, 60\text{-}54\\ W, 74\text{-}73\\ \end{array}$
vs. No. 7 N. Carolina (Las Vegas vs. No. 11 UCLA vs. No. 13 Mich. State (New York vs. No. 14 Indiana (NCAAT) vs. No. 17 Texas A&M (SECT) at No. 4 Kansas vs. No. 16 LOUISVILLE vs. No. 5 Duke (Chicago) vs. No. 3 Wisconsin (NCAAT) vs. No. 8 Notre Dame (NCAAT) vs. No. 20 W. Virginia (NCAAT) vs. No. 21 Arknasa (SECT) vs. No. 21 Arknasa (SECT) vs. No. 21 NORTH CAROLINA vs. No. 5 Kansas (Indianapolis) vs. No. 18 UConn (NCAAT) vs. No. 12 Wisconsin (NCAAT) vs. No. 12 Wisconsin (NCAAT))Dec. 17, 2016 Dec. 3, 2016 Nov. 15, 2016 March 19, 2016 March 13, 2016 Dec. 27, 2015 Nov. 17, 2015 March 28, 2015 March 28, 2015 March 26, 2015 March 26, 2015 Dec. 27, 2014 Dec. 13, 2014 Dec. 5, 2014 Nov. 18, 2014 April 7, 2014 April 7, 2014	L, 73-70 W, 103-100 L, 97-92 W, 69-48 L, 73-67 W, 82-77 L, 90-84 W, 75-73 W, 74-63 W, 74-63 W, 78-89 W, 78-63 W, 84-70 W, 68-66 W, 78-50 W, 84-70 W, 63-51 W, 72-40 L, 60-54 W, 74-73 W, 75-72
vs. No. 7 N. Carolina (Las Vegas vs. No. 11 UCLA vs. No. 13 Mich. State (New York vs. No. 14 Indiana (NCAAT) vs. No. 17 Texas A&M (SECT) at No. 4 Kansas vs. No. 16 LOUISVILE vs. No. 5 Duke (Chicago) vs. No. 3 Wisconsin (NCAAT) vs. No. 8 Notre Dame (NCAAT) vs. No. 8 Notre Dame (NCAAT) vs. No. 21 Arkansas (SECT) vs. No. 21 NORTH CAROLINA vs. No. 21 NORTH CAROLINA vs. No. 5 Kansas (Indianapolis) vs. No. 18 Wisconsin (NCAAT) vs. No. 12 Wisconsin (NCAAT) vs. No. 7 Michigan (NCAAT) vs. No. 7 Louisville (NCAAT))Dec. 17, 2016 Dec. 3, 2016 Nov. 15, 2016 March 19, 2016 March 13, 2016 Dec. 27, 2015 Nov. 17, 2015 Nov. 17, 2015 March 28, 2015 March 28, 2015 March 15, 2015 Feb. 28, 2015 Dec. 27, 2014 Dec. 5, 2014 Dec. 5, 2014 April 7, 2014 April 5, 2014 March 30, 3014 March 28, 2014	$\begin{array}{l} L, 73\text{-}70\\ W, 103\text{-}100\\ L, 97\text{-}92\\ W, 69\text{-}48\\ L, 73\text{-}67\\ W, 82\text{-}77\\ U, 90\text{-}84\\ W, 75\text{-}73\\ W, 74\text{-}63\\ L, 71\text{-}64\\ W, 78\text{-}69\\ W, 78\text{-}69\\ W, 78\text{-}63\\ W, 84\text{-}67\\ W, 58\text{-}50\\ W, 84\text{-}67\\ W, 74\text{-}33\\ W, 75\text{-}72\\ W, 74\text{-}69\\ \end{array}$
vs. No. 7 N. Carolina (Las Vegas vs. No. 11 UCLA vs. No. 13 Mich. State (New York vs. No. 14 Indiana (NCAAT) vs. No. 14 Indiana (NCAAT) vs. No. 16 LOUISVILE vs. No. 5 Duke (Chicago) vs. No. 3 Wisconsin (NCAAT) vs. No. 20 W. Virginia (NCAAT) vs. No. 20 W. Virginia (NCAAT) vs. No. 20 W. Virginia (NCAAT) vs. No. 21 Arkansas (SECT) vs. No. 18 AKKANSAS at No. 4 Louisville vs. No. 21 NORTH CAROLINA vs. No. 6 TEXAS vs. No. 5 Kansas (Indianapolis) vs. No. 18 UConn (NCAAT) vs. No. 7 Michigan (NCAAT) vs. No. 7 Michigan (NCAAT) vs. No. 7 Michigan (NCAAT) vs. No. 2 Wichita State (NCAAT))Dec. 17, 2016 Dec. 3, 2016 Nov. 15, 2016 March 19, 2016 March 13, 2016 Dec. 27, 2015 Nov. 17, 2015 April 4, 2015 March 26, 2015 March 26, 2015 March 15, 2015 Feb. 28, 2015 Dec. 27, 2014 Dec. 13, 2014 Dec. 13, 2014 April 7, 2014 April 5, 2014 March 30, 3014 March 23, 2014	L, 73-70 W, 103-100 L, 97-92 W, 69-48 L, 73-67 W, 82-77 L, 90-84 W, 75-73 W, 74-63 L, 71-64 W, 68-66 W, 78-39 W, 78-63 W, 84-67 W, 58-50 W, 84-67 W, 63-51 W, 72-40 L, 60-54 W, 74-73 W, 74-73 W, 74-76
vs. No. 7 N. Carolina (Las Vegas vs. No. 11 UCLA vs. No. 13 Mich. State (New York vs. No. 14 Indiana (NCAAT) vs. No. 17 Texas A&M (SECT) at No. 4 Kansas vs. No. 16 LOUISVILE vs. No. 5 Duke (Chicago) vs. No. 3 Wisconsin (NCAAT) vs. No. 8 Notre Dame (NCAAT) vs. No. 8 Notre Dame (NCAAT) vs. No. 21 Arkansas (SECT) vs. No. 21 NORTH CAROLINA vs. No. 21 NORTH CAROLINA vs. No. 5 Kansas (Indianapolis) vs. No. 18 Wisconsin (NCAAT) vs. No. 12 Wisconsin (NCAAT) vs. No. 7 Michigan (NCAAT) vs. No. 7 Louisville (NCAAT))Dec. 17, 2016 Dec. 3, 2016 Nov. 15, 2016 March 19, 2016 March 13, 2016 Dec. 27, 2015 Nov. 17, 2015 Nov. 17, 2015 March 28, 2015 March 28, 2015 March 15, 2015 Feb. 28, 2015 Dec. 27, 2014 Dec. 5, 2014 Dec. 5, 2014 April 7, 2014 April 5, 2014 March 30, 3014 March 28, 2014	$\begin{array}{l} L, 73\text{-}70\\ W, 103\text{-}100\\ L, 97\text{-}92\\ W, 69\text{-}48\\ L, 73\text{-}67\\ W, 82\text{-}77\\ U, 90\text{-}84\\ W, 75\text{-}73\\ W, 74\text{-}63\\ L, 71\text{-}64\\ W, 78\text{-}69\\ W, 78\text{-}69\\ W, 78\text{-}63\\ W, 84\text{-}67\\ W, 58\text{-}50\\ W, 84\text{-}67\\ W, 74\text{-}33\\ W, 75\text{-}72\\ W, 74\text{-}69\\ \end{array}$
vs. No. 7 N. Carolina (Las Vegas vs. No. 11 UCLA vs. No. 13 Mich. State (New York vs. No. 14 Indiana (NCAAT) vs. No. 14 Indiana (NCAAT) vs. No. 16 LOUISVILE vs. No. 5 Duke (Chicago) vs. No. 3 Wisconsin (NCAAT) vs. No. 20 W. Virginia (NCAAT) vs. No. 20 W. Virginia (NCAAT) vs. No. 20 W. Virginia (NCAAT) vs. No. 21 Arkansas (SECT) vs. No. 18 AKKANSAS at No. 4 Louisville vs. No. 21 NORTH CAROLINA vs. No. 6 TEXAS vs. No. 5 Kansas (Indianapolis) vs. No. 18 UConn (NCAAT) vs. No. 7 Michigan (NCAAT) vs. No. 7 Michigan (NCAAT) vs. No. 7 Michigan (NCAAT) vs. No. 2 Wichita State (NCAAT))Dec. 17, 2016 Dec. 3, 2016 Nov. 15, 2016 March 19, 2016 March 13, 2016 Dec. 27, 2015 Nov. 17, 2015 April 4, 2015 March 26, 2015 March 26, 2015 March 15, 2015 Feb. 28, 2015 Dec. 27, 2014 Dec. 13, 2014 Dec. 13, 2014 April 7, 2014 April 5, 2014 March 30, 3014 March 23, 2014	L, 73-70 W, 103-100 L, 97-92 W, 69-48 L, 73-67 W, 82-77 L, 90-84 W, 75-73 W, 74-63 L, 71-64 W, 68-66 W, 78-39 W, 78-63 W, 84-67 W, 58-50 W, 84-67 W, 63-51 W, 72-40 L, 60-54 W, 74-73 W, 74-73 W, 74-76

vs. No. 1	3-3	vs. Top 25	72-51
vs. Top 3	5-9	Home	26-8
vs. Top 5	14-15	Away	12-21
vs. Top 10	30-30	Neutral	34-22
vs. Top 15	46-36	SEC Tourney	6-3
vs. Top 20	59-46	NCAA Tourney	17-8

vs. No. 3 FLORIDA	Feb. 15, 2014	L, 69-59
vs. No. 4 LOUISVILLE	Dec. 28, 2013	W, 73-66
at No. 18 North Carolina	Dec. 14, 2013	L, 82-77
vs. No. 20 Baylor (Dallas)	Dec. 6, 2013	L, 67-62
vs. No. 2 Mich. State (Chicago)	Nov. 12, 2013	L, 78-74
vs. No. 11 FLORIDA	March 9, 2013	W, 61-57
at No. 7 Florida	Feb. 12, 2013	L, 69-52
at No. 16 Ole Miss	Jan. 29, 2013	W, 87-74
at No. 4 Louisville	Dec. 29, 2012	L, 80-77
vs. No. 9 Duke (Atlanta)	Nov. 13, 2012	L, 75-68
vs. No. 6 Kansas (NCAAT)	April 2, 2012	W, 67-59
vs. No. 17 Louisville (NCAAT)	March 31, 2012	W, 69-61
vs. No. 9 Baylor (NCAAT)	March 25, 2012	W, 82-70
vs. No. 16 Indiana (NCAAT)	March 23, 2012	W, 87-71
vs. No. 22 Florida (SECT)	March 10, 2012	W, 74-71
at No. 16 Florida	March 4, 2012	W, 74-59
vs. No. 8 FLORIDA	Feb. 7, 2012	W, 78-58
vs. No. 4 LOUISVILLE	Dec. 31, 2011	W, 69-62
vs. No. 5 NORTH CAROLINA	Dec. 3, 2011	W, 73-72
vs. No. 12 Kansas (New York)	Nov. 15, 2011	W, 75-65
vs. No. 9 UConn (NCAAT)	April 2, 2011	L, 56-55
vs. No. 7 N. Carolina (NCAAT)	March 27, 2011	W, 76-69
vs. No. 1 Ohio State (NCAAT)	March 25, 2011	W, 62-60
vs. No. 22 W. Virginia (NCAAT)	March 19, 2011	W, 71-63
vs. No. 12 Florida (SECT)	March 13, 2011	W, 70-54
vs. No. 21 VANDERBILT	March 1, 2011	W, 68-66
vs. No. 13 FLORIDA	Feb. 26, 2011	W, 76-68
at No. 21 Vanderbilt	Feb. 12, 2011	L, 81-77
at No. 22 Louisville	Dec. 31, 2010	W, 78-63
vs. No. 23 Notre Dame (Louisville)	Dec. 8, 2010	W, 72-58
vs. No. 13 Washington (Maui)	Nov. 23, 2010	W, 74-67
vs. No. 6 West Virginia (NCAAT)	March 27, 2010	L, 73-66
vs. No. 15 Tennessee (SECT)	March 13, 2010	W, 74-45
at No. 19 Tennessee	Feb. 27, 2010	L, 74-65
at No. 17 Vanderbilt	Feb. 20, 2010	W, 58-56
vs. No. 12 TENNESSEE	Feb. 13, 2010	W, 73-62
vs. No. 25 OLE MISS	Feb. 2, 2010	W, 85-75
vs. No. 21 VANDERBILT	Jan. 30, 2010	W, 85-72
vs. No. 14 UConn (New York)	Dec. 9, 2009	W, 64-61
vs. No. 10 NORTH CAROLINA	Dec. 5, 2009	W, 68-66

#LaFamilia NBA Awards

"LUFU	iminu	NBA Awaras
NBA Player of the Year		Marcus Camby (2nd)
Derrick Rose	2011	NBA All-Star Team
NBA Rookie of the Year		Bam Adebayo
Karl-Anthony Towns	2016	Devin Booker
Tyreke Evans	2010	Anthony Davis
Derrick Rose	2009	Shai Gilgeous-Alexand
		Tyrese Maxey
NBA Defensive Player of t	he Year	Julius Randle
Marcus Camby	2007	Karl-Anthony Towns
		Bam Adebayo
NBA Most Improved Playe	er of	De'Aaron Fox
the Year		Shai Gilgeous-Alexand
Julius Randle	2021	Julius Randle
		Devin Booker
NBA Sixth Man of the Yea		Karl-Anthony Towns
Tyler Herro	2022	Devin Booker
		Anthony Davis
NBA Clutch Player of the Y		Julius Randle
De'Aaron Fox	2023	Bam Adebayo Devin Booker
NBA Cares Community As	rict	Anthony Davis
Award	5151	Anthony Davis
Devin Booker	2021	Karl-Anthony Towns
D. Cousins (offseason)	2017	DeMarcus Cousins
John Wall	2016	Anthony Davis
John Wan	2010	Karl-Anthony Towns
All-NBA Team		John Wall
Shai Gilgeous-Alexander (1st)	2023	DeMarcus Cousins
De'Aaron Fox (3rd)	2023	Anthony Davis
Julius Randle (3rd)	2023	John Wall
Devin Booker (1st)	2022	DeMarcus Cousins
Karl-Anthony Towns (3rd)	2022	Anthony Davis
Julius Randle (2nd)	2021	John Wall
Anthony Davis (1st)	2020	DeMarcus Cousins
Anthony Davis (1st)	2018	Anthony Davis
Karl-Anthony Towns (3rd)	2018	John Wall
Anthony Davis (1st)	2017	Anthony Davis
John Wall (3rd)	2017	John Wall
DeMarcus Cousins (2nd)	2016	Derrick Rose
Anthony Davis (1st)	2015	Derrick Rose
DeMarcus Cousins (2nd)	2015 2012	Derrick Rose
Derrick Rose (1st) Derrick Rose (1st)	2012	All-Star Game MVP
Derrick Rose (13t)	2011	Anthony Davis
All-NBA Rookie Team		
Immanuel Quickley (2nd)	2021	Rising Stars Challenge
Tyler Herro (2nd)	2020	Jamal Murray
PJ Washington (2nd)	2020	John Wall
S. Gilgeous-Alexander (2nd)	2019	Tyreke Evans
Jamal Murray (2nd)	2017	
Karl-Anthony Towns (1st)	2016	Slam Dunk Contest W
Devin Booker (1st)	2016	Hamidou Diallo
Willie Cauley-Stein (2nd)	2016	John Wall
Nerlens Noel (1st)	2015	
Anthony Davis (1st)	2013	3-Point Contest Winn
M. Kidd-Gilchrist (2nd)	2013	Karl-Anthony Towns
Brandon Knight (1st)	2012	Devin Booker
DeMarcus Cousins (1st)	2011	
John Wall (1st)	2011	Skills Challenge Winn
Eric Bledsoe (2nd)	2011	Bam Adebayo
Tyreke Evans (1st) Derrick Rose (1st)	2010 2010	Karl-Antony Towns Derrick Rose
Marcus Camby (1st)	1997	Deffick Rose
Walcus Calliby (150)	1997	
All-NBA Defensive Team		
Bam Adebayo (2nd)	2023	
Bam Adebayo (2nd)	2022	
Bam Adebayo (2nd)	2021	
Bam Adebayo (2nd)	2020	
Anthony Davis (1st)	2020	
Eric Bledsoe (2nd)	2020	
Eric Bledsoe (1st)	2019	
Anthony Davis (1st)	2018	
Anthony Davis (2nd)	2017	
Anthony Davis (2nd)	2015	
John Wall (2nd)	2015	
Marcus Camby (1st)	2008	
Marcus Camby (1st) Marcus Camby (2nd)	2007	

NBA All-Star Team	
Bam Adebayo	2024
Devin Booker	2024
Anthony Davis	2024
hai Gilgeous-Alexander	2024
yrese Maxey	2024
ulius Randle	2024
Carl-Anthony Towns	2024
Bam Adebayo	2023
De'Aaron Fox	2023
ihai Gilgeous-Alexander	2023
ulius Randle	2023
Devin Booker	2022
Carl-Anthony Towns	2022
Devin Booker	2021
Anthony Davis	2021
ulius Randle	2021
Bam Adebayo	2020
Devin Booker	2020
Anthony Davis Anthony Davis	2020 2019
Carl-Anthony Towns	2019
DeMarcus Cousins	2019
Anthony Davis	2018
Carl-Anthony Towns	2018
ohn Wall	2018
DeMarcus Cousins	2010
Anthony Davis	2017
ohn Wall	2017
DeMarcus Cousins	2016
Anthony Davis	2016
ohn Wall	2016
DeMarcus Cousins	2015
Anthony Davis	2015
ohn Wall	2015
Anthony Davis	2014
ohn Wall	2014
Derrick Rose	2012
Derrick Rose	2011
Derrick Rose	2010
All-Star Game MVP	
Anthony Davis	2017
Rising Stars Challenge MV	
amal Murray	2017
ohn Wall	2011
yreke Evans	2010
ilam Dunk Contest Winne	
lamidou Diallo	2019 2014
ohn Wall	2014
Doint Contact Winner	
B-Point Contest Winner	2022
Karl-Anthony Towns Devin Booker	2022
Jeviii bookei	2018
kills Challenge Winner	
Bam Adebayo	2020
Carl-Antony Towns	2016
Derrick Rose	2010
	2000

2005



Marcus Camby (2nd)

2006

A "players-first" coach with a penchant for helping people reach their dreams, John Calipari, a Naismith Memorial Basketball Hall of Famer, has guided six teams to the Final Four, led one to a national championship and helped 58 players earn selection in the NBA Draft during his 31-year college coaching career.

Calipari guided Kentucky to its eighth national championship and his first national title in 2012. In becoming only the second coach in NCAA history to lead three different schools to the Final Four. he has racked up more than 800 on-court victories, 23 NCAA Tournament on-court appearances, six Final Fours and numerous national coach of the year honors.

From UMass to Memphis and now Kentucky, Calipari's career has been successful throughout, but his most recent run in Lexington has been the best stretch of his career. During Calipari's first 14 seasons at UK, he has led all coaches in NCAA Tournament wins (32), Final Fours (four), Elite Eights (seven) and Sweet 16s (eight).

In 2015, Coach Cal led college basketball's first ever 38-0 team, and became one of just three coaches to make four Final Fours in a five-year span. At the end of the season, Calipari became the 96th coach to join the Naismith Memorial Basketball Hall of Fame.

While building a program out of obscurity at UMass, laying the foundation at Memphis and restoring luster at the sport's greatest program at Kentucky, he totaled the second-most wins in NCAA history in the first 20 years of a college coaching career.

Quite honestly, though, Calipari's on-court success overshadows a much more significant picture.

In his goal to lead a players-first program, he has helped more than 50 young men realize their dreams and reach the NBA level with 56 players earning NBA Draft selections, including a record five first-round draft picks in 2010. Two years later, six Wildcats heard their names called at the 2012 draft, the most in the two-round draft era. UK, with Calipari's help, would tie those six picks again in 2015, including a record-tying four lottery selections. His four No. 1 overall picks are more than any other coach, and he has had 45 players drafted during his first 13 years at Kentucky, including 34 first-round picks

Calipari's players have entered the league NBA-ready. His players have garnered 39 All-Star selections -- all since 2010 -- with Anthony Davis winning the game's MVP honor in 2017. Derrick Rose was named NBA MVP in 2011. Six of his players have been tabbed All-NBA (11 times), three have been named NBA Rookie of the Year and 15 players from Calipari's first 12 teams at Kentucky have made the NBA All-Rookie teams. He is the only coach in history to have a player win each of the NBA's major honors: MVP, Rookie of the Year, Most Improved Player and Sixth Man of the Year.

Much like he did at UMass, where his players graduated at nearly 80%, Calipari has stressed academics. Seventeen of his last 20 seniors at Memphis earned their bachelor's degrees, and all 23 players at UK who were eligible to graduate by the end of their senior years walked away with a diploma in hand, including five players who earned their degree in just three years. Calipari's teams routinely have posted a combined team grade-point average of 3.0 or better.

BIOGRAPHICAL INFORMATION

Date of Birth: Feb. 10, 1959 | Wife: Ellen Children: Erin, Megan, Brad

Education

Clarion State (1982)

Head Coaching Experience

University of Massachusetts (1989-96) New Jersey Nets (NBA) (1997-99) University of Memphis (2001-09) University of Kentucky (2010-present)

COACHING AWARDS

- 2023 Race Amity Medal of Honor
- 2022 Jefferson Award
- 2022 Conference USA Hall of Fame
- 2021 NABC Guardians of the Game Pillar Award Inclusion
- NABC District 20 Coach of the Year
- USBWA District IV Coach of the Year
- 2020 SEC Coach of the Year (Coaches)
- 2019 The Sporting News Coach of the Decade
- 2018 Naismith Hall of Fame 'Service Above Self'
- Honoree
- 2018 NABC Metropolitan Award
- 2015 Naismith Memorial Basketball Hall of Fame Inductee
- 2015 AP National Coach of the Year
- 2015 Naismith National Coach of the Year
- 2015 NABC National Coach of the Year
- 2015 The Sporting News National Coach of the Year
- 2015 Adolph Rupp National Coach of the Year
- 2015 SEC Coach of the Year (AP/Coaches)
- 2015 USBWA District IV Coach of the Year
- 2012 Nell & John Wooden Coach of the Year Leadership Award
- 2012 Naismith National Coach of the Year Finalist
- 2012 SEC Coach of the Year (AP/Coaches)
- 2010 Adolph Rupp National Coach of the Year
- 2010 Naismith National Coach of the Year Finalist
- 2010 SEC Coach of the Year (AP)
- 2010 Sporting News SEC Coach of the Year
- 2010 Yahoo! Sports SEC Coach of the Year
- 2010 USBWA District IV Coach of the Year
- 2009 NABC National Co-Coach of the Year
- 2009 Sports Illustrated National Coach of the Year
- 2009 Phelan National Coach of the Year
- 2009 Iba National Coach of the Year Finalist
- 2009 C-USA Coach of the Year
- 2008 Naismith National Coach of the Year
- 2008 C-USA Coach of the Year
- 2008 Iba National Coach of the Year Finalist
- 2008 Phelan National Coach of the Year Finalist
- 2007 Phelan National Coach of the Year Finalist
- 2007 USBWA District IV Coach of the Year
- 2007 Basketball Times South Region Coach of the Year
- 2006 C-USA Coach of the Year
- 2004 NABC District 7 Coach of the Year
- 1996 Naismith National Coach of the Year
- 1996 NABC National Coach of the Year
- 1996 The Sporting News National Coach of the Year

- 1993 USBWA District I Coach of the Year
- 1993 Atlantic 10 Coach of the Year
- 1992 Fastern Basketball Coach of the Year



- 1996 Atlantic 10 Coach of the Year
- 1995 Naismith National Coach of the Year Finalist
- 1994 Naismith National Coach of the Year Finalist

1994 Atlantic 10 Coach of the Year


G	2020, 2023 and 2024 NBA All-Star is a four-time selection to the All-NBA Defensive Second Team In his seventh season with the Miami Heat		 In his fourth NBA seasons with the Ch. Signed a three-year extension with the 	
	DEVIN BOOKER (Phoenix Suns) • First-team selection to the All-NBA Team in 2022 and a four-time NBA All-Star, including 2024 • In his ninth season with the Phoenix Suns, is the franchise's all-time 3-point leader		OLIVIER SARR (OF • In his third NBA season after signing a • Has appeared in 35 career games and	s an undrafted free agent
	 BRANDON BOSTON JR. (LA Clippers) Second-round pick in the 2021 draft and traded to the Clippers Has played in more than 70 career games, averaging 6.7 points and 1.9 boards per outing 		SHAEDON SHARF • Drafted seventh overall by the Blazers • Notching career averages of 10.5 poir	in the 2022 NBA Draft
	ANTHONY DAVIS (LA Lakers) • NBA Champion in 2020, four-time All-NBA selection, nine-time NBA All-Star and All-Star MVP in 2017 • In his 13th NBA season and the fifth with the Lakers		JACOB TOPPIN (N • Signed a two-way deal as an undrafte • Played in more than 100 collegiate ga	d free agent in 2023 with the Knic
	DE'AARON FOX (Sacramento Kings) • 2023 NBA All-Star and a third-team All-NBA selection; also the 2023 NBA Clutch Player of the Year • In his seventh season with the Kings after being drafted fifth overall in 2017		KARL-ANTHONY T • NBA Rookie of the Year in 2016, four-t • In his ninth NBA season after being th	ime NBA All-Star and two-time All
	SHAI GILGEOUS-ALEXANDER (OKC Thunder) Tabbed a starter for the 2024 NBA All-Star Game Named a 2023 All-Star and a first-team All-NBA selection		• Earned a two-way contract with the P • Unanimous 2022 National Collegiate F	acers after going undrafted
e uxe	TYLER HERRO (Miami Heat) • Claimed NBA Sixth Man of the Year honors in 2022 • In his fifth season with the Miami Heat		JARRED VANDER • Selected 41st overall in 2018, in his se • Averaging 6.2 points and 6.6 rebound	venth NBA season
	 ISAIAH JACKSON (Indianapolis Pacers) Drafted 22nd overall by Indianapolis in 2021 Played in more than 100 career games and is averaging 7.6 points and 4.3 rebounds per game 		CASON WALLACE • Drafted 10th overall in the 2023 NBA • Averaged 11.7 points and 4.3 assists p	Draft by the Mavericks and then t
B Sefe	KELDON JOHNSON (San Antonio Spurs) Signed a four-year, \$80 million extension in August of 2022 with San Antonio In his fifth NBA season, all with the Spurs 		PJ WASHINGTON • In his fifth season with Charlotte after • Traded from Charlotte Hornets to Dal	being picked 12th overall in 2019
	KEVIN KNOX II (Utah Jazz) • Ninth overall pick in the 2018 NBA Draft and is in his sixth season • Traded to the Utah Jazz on Feb. 7, 2024		• Taken 29th overall by the Grizzlies in 2 • Played in more than 30 games as a ro	2022, signed a two-way deal with
	CHRIS LIVINGSTON (Milwaukee Bucks) • Drafted 58th overall by the Bucks in the 2023 NBA Draft • Averaged 6.3 points and 4.3 rebounds per game in one season at UK		Player S	potlight
	 TREY LYLES (Sacramento Kings) In his ninth season and third with the Kings after being selected 12th overall in 2015 Averaging 7.8 points and 4.3 boards per game for his career 			
	TYRESE MAXEY (Philadelphia 76ers) • First-time All-Star selection in 2024 • In his fourth NBA season after being drafted 21st overall by the Sixers in 2020		breaking seven Kentucky ere selected for the 2024	Bam Adebayo played i group combined to sco
	MALIK MONK (Sacramento Kings) • Playing in his seventh NBA season and second with the Kings • Averaged 13.5 points per game in his first year with the Kings, helping the team to the postseason	NBA All-Sta end in India With Juliu	ar Game, held this past week-	from Towns. The UK assemblage a 29 rebounds, 29 assist
	JAMAL MURRAY (Denver Nuggets) • 2023 NBA Champion, averaged 21.4 points and 10.0 assists per game in the title series • In his seventh season after being selected seventh overall by the Nuggets in 2016	Alexander,	pevin Booker, Anthony Davis, ny Towns, Tyrese Maxey and	threes as the East wer annual exhibition by a
	IMMANUEL QUICKLEY (Toronto Raptors) • In his fourth NBA season after being selected 25th in 2020, traded to the Raptors on Dec. 31 • Was the runner-up for the NBA Sixth Man of the Year award in 2023			
	JULIUS RANDLE (New York Knicks) • The 2021 NBA Most Improved Player is three-time All-Star, and two-time All-NBA selection • In big 10th NBA cases and the fifth with the Knickr		e sersione de la compacticación de la compactic compacticación de la compacticación de la com	

NICK RICHARDS (Charlotte Hornets) • In his fourth NBA seasons with the Charlotte Hornets ion with the franchise this offseason

R (Oklahoma City Thunder) er signing as an undrafted free agent

games and is averaging 5.6 points and 4.1 boards per game

- HARPE (Portland Trail Blazers) the Blazers in the 2022 NBA Draft f 10.5 points and 3.1 rebounds per game
- IN (New York Knicks) n undrafted free agent in 2023 with the Knicks



NY TOWNS (Minnesota Timberwolves) 2016, four-time NBA All-Star and two-time All-NBA Third Team selection ter being the No. 1 overall selection in 2015

- Collegiate Player of the Year **IDERBILT** (LA Lakers)
- 18, in his seventh NBA season .6 rebounds per game for his career

LACE (Oklahoma City Thunder) 2023 NBA Draft by the Mavericks and then traded to the Thunder

4.3 assists per game in one season at Kentucky

TON JR. (Dallas Mavericks) rlotte after being picked 12th overall in 2019 nets to Dallas Mavericks on Feb. 8, 2024

INGTON JR. (Milwaukee Bucks) Grizzlies in 2022, signed a two-way deal with the Bucks this offseason

mes as a rookie and is averaging 4.6 points and 1.5 assists per game

yer Spotlight



Bam Adebayo played in the contest. The group combined to score 115 points between them, led by a game-high 50 from Towns.

The UK assemblage also combined for 29 rebounds, 29 assists and 15 made threes as the East went on to win the annual exhibition by a score of 211-186.



Scan for updated stats, news and more on each player ...

@KentuckyMBB

















In his 10th NBA season and the fifth with the Knicks

CATS IN THE NBA

• 2020, 2023 and 2024 NBA All-Star is a four-time selection to the All-NBA Defensive Second Team

BAM ADEBAYO (Miami Heat)

COACH CALIPARI

NCAA DIVISION I ACTIVE WINNINGEST COACHES

(On-court by percentage - min. 10 yrs. at Division I level entering the 2023-24 season)

NO.	COACH/TEAM	YRS.	PCT.
1.	Mark Few	24	.836
2.	Bill Self	29	.769
3.	John Calipari	31	.767
4.	Rick Pitino	35	.740
5.	Sean Miller	18	.730

SINCE 2005-06 ...

Since the 2005-06 season, John Calipari's on-court record ranks him as one of the winningest coaches. Totals as of Feb. 17, 2024.

	Соасн	RECORD
1.	Bill Self	557-122
2.	Mark Few	550-104
3.	John Calipari	542-134
4.	Mike Krzyzewski	481-122
5.	Tom Izzo	470-193

MISCELLANEOUS ON-COURT RECORDS

Overall On-Court Record:	850-260 (.766)
March/April Record:	169-58 (.744)
NCAAT Record:	
Record in Conference Games:	401-130 (.755)
Record in Conference Tournament:	58-15 (.795)

- Calipari owns the NCAA's most single-season wins with 38, tying his own record (Memphis in '08 and UK in '12) in 2015 with 38 wins. He owns the most single-season wins at UMass, Memphis and UK
- Calipari is the winningest coach in NCAA Division I history for a five-year span with 173 victories (2008-12)
- Calipari is the first coach in NCAA Division I history to record five straight on-court 30-win seasons. Memphis hit the 30-win plateau from 2006-09
- Calipari is one of only two coaches (Rick Pitino) to lead three different schools to a Final Four
- Calipari is one of only three coaches (John Wooden, Mike Kzryzewski) to go to four Final Fours in five seasons
- Calipari has advanced to the Sweet Sixteen in 12 of the last 16 NCAA Tournaments and the Elite Eight in 10 of the last 16
- Calipari started with a 54-0 record in Rupp Arena as head coach of the Wildcats
- Calipari has helped 45 players earn selection in the NBA Draft (34 first-round picks) over the last 13 seasons
- Calipari has more wins (327) in a 10-year period (2006-15) than any other coach in college basketball history
- Calipari is the eighth-fastest NCAA Division I men's basketball coach to reach 400 victories at a single school
- Calipari's 31 combined regular season and tournament league titles trail only Mark Few (41) of Gonzaga for the most among active coaches
- Calipari is the fourth-fastest coach to 800 on-court wins, behind Adolph Rupp, Roy Williams and Dean Smith
- Calipari has the second-most wins in school history, behind
 only Adolph Rupp
- Calipari's 32 NCAA Tournament wins are the most in school history. Rupp had 30

CAL IN CONFERENCE

	CONFERENCE	Tournament	NCAA Tournament
SEC COACHES	CHAMPIONSHIPS	Championships	Appearances
Nate Oats, Alabama	5	5	6
Eric Musselman, Arkansas	3	1	6
Bruce Pearl, Auburn	8	3	21
Todd Golden, Florida	0	0	1
Mike White, Georgia	3	0	4
John Calipari, Kentucky	16	15	22
Matt McMahon, LSU	4	3	3
Chris Beard, Ole Miss	2	1	5
Chris Jans, Mississippi State	4	3	4
Dennis Gates, Missouri	2	2	2
Lamont Paris, South Carolina	1	1	1
Rick Barnes, Tennessee	4	2	27
Buzz Williams, Texas A&M	1	0	9
Jerry Stackhouse, Vanderbilt	0	0	0
TOTALS	53	36	111

CALIPARI VS. ALL OPPONENTS

Abilene Christian1-0
Alabama19-7
Albany2-0
Arizona1-1
Arizona State2-1
Arkansas15-9
Arkansas-Little Rock
Arkansas-Pine Bluff1-0
Arkansas State
Auburn
Austin Peay6-1
Baylor 1-2
Bellarmine 1-0
Belmont2-0
Boise State 1-0
Boston7-1
Boston College2-0
Bradley1-0
Bucknell 1-0
Buffalo 3-0
BYU 1-0
Cal State Northridge1-0
Canisius1-0
Central Conn. St2-0
Central Michigan1-0
Charlotte2-3
Chattanooga2-0
Christian Brothers
Cincinnati
Cleveland State
Coastal Carolina1-0
Colorado
Colorado State0-1
Columbia 1-0
Connecticut
Coppin State 1-0
Cornell 1-0
Dartmouth1-0
Davidson1-0
Dayton 1-0
DePaul4-2
Detroit1-0
Drexel2-0
Duke1-4
Duquesne13-4
East Carolina7-0
East Tennessee State 4-0
Eastern Kentucky4-0
Eastern Michigan2-0
Evansville0-1
Fairfield1-0
Fairleigh Dickinson1-0
Florida25-10
Florida A&M1-0
Florida State
Florida Tech0-1
Fordham
- or analiti

Fort Wa	yne	 	1-0
Furman			
George			
George			
Georget			
Georgia			
Georgia			
Gonzag			
Grand C			
Hampto			
Hartfor			
Harvard			
High Po	int	 	1-0
Hofstra		 	1-0
Holy Cro	oss	 	4-1
Houstor	۱	 1	.7-3
Howard		 	2-0
Illinois .		 	1-1
Illinois S	state	 	2-0
Indiana			
lowa			
lowa Sta			
Jackson			
Kansas.			
Kansas S			
Keene S			
Kentuck			
La Salle			
Lafayett			
Lamar			
LIU-Bro			
Lipscom	10	 	1-0
Long Be			
Louisiar			
Louisvill			
Loyola .			
Lowell .			
LSU			
Manhat			
Marist .			
Marque			
Marsha	II	 	7-0
Marylar	۱d	 	5-3
Massac	husetts	 	1-0
Memph	is	 	1-0
Miami (Fla.)	 	1-1
Miami (
Michiga			
Michiga			
Middle			
Milwau			
Mississi			
Mississi			
Missour			
Monmo			
Montan			
wontan	a state	 •••••	т-О

Mount St. Mary's	.2-	0
Murray State	1	ñ
Nevada		
New Hampshire		
New Mexico	.1-	0
New Mexico State	1-	0
New Orleans	1	ñ
NJIT		
North Carolina		
North Carolina State	.1-	0
North Dakota		
North Florida		
North Texas		
Northeastern	. 3-	1
Northern Kentucky	2-	0
Northwestern State		
Notre Dame		
Oakland		
Ohio	. 1-	0
Ohio State	1-	З
Oklahoma		
Oklahoma State	.)-	1
Old Dominion		
Ole Miss	L9-	5
Oral Roberts	1-	0
Oregon State		
Penn		
Penn State	.4-	4
Pepperdine	.1-	0
Pittsburgh	2-	1
Portland		
Princeton		
Providence		
Purdue	. 2-	1
Radford	1-	0
Rhode Island		
Rice		
Richmond		
Rider	. 1-	0
Robert Morris	2-	1
Rutgers		
Saint Louis	.4-	3
Saint Peter's	. 4- . 0-	3 1
Saint Peter's	. 4- . 0-	3 1
Saint Peter's Sam Houston State	.4- .0- .1-	3 1 0
Saint Peter's Sam Houston State Samford	.4- .0- .1- .3-	3 1 0 0
Saint Peter's Sam Houston State Samford Santa Clara	. 4- . 0- . 1- . 3- . 1-	3 1 0 0
Saint Peter's Sam Houston State Samford Santa Clara Savannah State	.4- .0- .1- .3- .1- .1-	3 1 0 0 0
Saint Peter's Sam Houston State Samford Santa Clara Savannah State Seton Hall	.4- .0- .3- .1- .1- .1-	3 1 0 0 0 1
Saint Peter's Sam Houston State Samford Santa Clara Savannah State	.4- .0- .3- .1- .1- .1-	3 1 0 0 0 1
Saint Peter's Sam Houston State Samford Santa Clara Savannah State Seton Hall Siena	.4- .0- .1- .3- .1- .1- .1- .4-	3 1 0 0 0 1 0
Saint Peter's Sam Houston State Samford Santa Clara Savannah State Seton Hall Siena SMU	.4- .0- .3- .1- .1- .1- .4- .7-	3 1 0 0 0 1 0 0
Saint Peter's Sam Houston State Samford Santa Clara Savannah State Seton Hall Siena SMU	.4- .0- .1- .1- .1- .1- .4- .7-	3 1 0 0 0 1 0 0 6
Saint Peter's Sam Houston State Samford Santa Clara Savannah State Seton Hall Siena	.4- .0- .1- .3- .1- .1- .4- .7- L6- .1-	3 1 0 0 0 1 0 0 6 0
Saint Peter's Sam Houston State Samford Savannah State Seton Hall	.4- .0- .1- .3- .1- .1- .4- .7- .1- .1- .1-	3 1 0 0 0 1 0 0 6 0 0
Saint Peter's Sam Houston State Samford Savanah State Seton Hall Siena South Carolina	.4- .0- .1- .1- .1- .4- .7- .1- .1- .1- .1- .2-	3100001006000
Saint Peter's Sam Houston State Samford Savanah State Seton Hall Siena South Carolina	.4- .0- .1- .1- .1- .4- .7- .1- .1- .1- .1- .2-	3100001006000
Saint Peter's. Sam Houston State Samford Savannah State	.4- .0- .1- .1- .1- .1- .7- .1- .1- .1- .2- .1-	31000010060000
Saint Peter's Sam Houston State Samford Savanah State Seton Hall Siena South Carolina	.4- .0- .3- .1- .1- .1- .7- .1- .1- .2- .1- .3-	310000100600000

Southern Miss 15-4
Southwest Texas St
St. Bonaventure 17-1
St. John's1-0
St. Joseph's
St. Mary's1-0
St. Peter's1-0
Stanford 3-2
Stephen F. Austin 1-0
Stonehill1-0
Stony Brook1-0
Syracuse
TCU
Temple
Tennessee21-16
Tennessee State1-0
Tennessee Tech1-0
Texas2-2
Texas A&M12-4
Texas A&M-Commerce 1-0
Texas Tech1-0
Towson State 1-0
Troy1-0
Tulane 16-0
Tulsa11-1
UAB15-3
UCF5-0
UCLA
UIC1-0
UNC Asheville
UNC Greensboro
UNC Wilmington1-1
USF10-1
Utah2-2
Utah Valley2-0
UTEP
UT Arlington3-0
UT Martin
Valparaiso1-0
Vanderbilt26-6
Vermont3-0
Villanova2-0
Virginia0-1
Virginia Tech
VMI1-0
Wake Forest2-1
Washington1-0
West Virginia
Western Kontusting 2.2
Western Kentucky 3-0
Wichita State2-0
Winthrop3-0
Wisconsin1-1
Wofford2-0
Wright State1-0
Xavier
Yale
Ture

Morehead State......3-0

NDIVIDUAL GAME RECORDS CAL

18 18 18

18 18 18

MOST POINTS**			
Pts.	Player vs. Opponent	Date	
47	Malik Monk vs. North Carolina	12/17/16	
39	De'Aaron Fox vs. UCLA	3/24/17	
37	Antonio Reeves at Arkansas	3/4/23	
37	Oscar Tshiebwe vs. GEORGIA	1/17/23	
37	Malik Monk vs. GEORGIA	1/31/17	
35	Rob Dillingham vs. TENNESSEE	2/3/24	
35	Jamal Murray vs. FLORIDA	2/6/16	
35	Terrence Jones vs. AUBURN	1/11/11	
34	Kevin Knox at West Virginia	1/27/17	
34	Malik Monk at Ole Miss	12/29/16	
33	Malik Monk vs. FLORIDA	2/25/17	
33	Jamal Murray at Vanderbilt	2/27/16	
33	Jamal Murray vs. Ohio State	12/19/15	
32	Doron Lamb vs. WINTHROP	12/22/10	
30	Antonio Reeves at Louisville	12/21/23	
30	Oscar Tshiebwe vs. Saint Peter's	3/17/22	
30	Oscar Tshiebwe at Arkansas	2/26/22	
30	Oscar Tshiebwe at Vanderbilt	1/11/22	
30	Immanuel Quickley at Texas A&M	2/25/20	
30	Shai Gilgeous-Alexander vs. VANDERBILT	1/30/18	
30	Tyler Ulis vs. Texas A&M	3/13/16	
30	Brandon Knight vs. West Virginia	3/19/11	

SEC: 37, Antonio Reeves at Arkansas, 3/4/23 Postseason: 39, De'Aaron Fox vs. UCLA, 3/24/17 SEC Tourney: 30, Tyler Ulis vs. Texas A&M, 3/13/16 NCAA Tourney: 39, De'Aaron Fox vs. UCLA, 3/24/17 Rupp Arena: 37, Oscar Tshiebwe vs. GEORGIA, 1/17/23 Poerd, 37, Astrojo Borward A Velanzero 2/4/27 Rupp Arena: 37, Oscar Tshiebwe vs. GEORGIA, 1/17/23 Road: 37, Antonio Reeves at Arkansas, 3/4/23 Neutral: 47, Malik Monk vs. North Carolina, 12/17/16 Ranked Opp.: 47, Malik Monk vs. North Carolina, 12/17/16 Sophomore: 30, Immanuel Quickley at Texas A&M, 2/25/20 Junior: 30, Oscar Tshiebwe vs. Saint Peter's, 3/17/22 Senior: 37, Antonio Reeves at Arkansas, 3/4/23 Graduate: 25, Kellan Grady vs. ALABAMA, 2/19/22 Opener: 26, Tyrese Maxey vs. Michigan State, 11/5/19 SEC Opener: 34, Malik Monk at Ole Miss, 12/29/16

MOST POINTS IN AN SEC GAME

Pts.	Player vs. Opponent	Date
37	Antonio Reeves at Arkansas	3/4/23
37	Oscar Tshiebwe vs. GEORGIA	1/17/23
37	Malik Monk vs. GEORGIA	1/31/17
35	Rob Dillingham vs. TENNESSEE	2/3/24
35	Jamal Murray vs. FLORIDA	2/6/16
35	Terrence Jones vs. AUBURN	1/11/11
34	Malik Monk at Ole Miss	12/29/16
33	Malik Monk vs. FLORIDA	2/25/17
33	Jamal Murray at Vanderbilt	2/27/16
30	Oscar Tshiebwe at Arkansas	2/26/22
30	Oscar Tshiebwe at Vanderbilt	1/11/22
30	Immanuel Quickley at Texas A&M	2/25/20
30	Shai Gilgeous-Alexander vs. VANDERBILT	1/30/18
	37 37 37 35 35 35 35 34 33 33 30 30 30	37 António Reeves at Arkansas 37 Oscar Tshiebwe vs. GEORGIA 37 Malik Monk vs. GEORGIA 35 Rob Dillingham vs. TENNESSEE 35 Jamal Murray vs. FLORIDA 36 Terrence Jones vs. AUBURN 34 Malik Monk vs. TLORIDA 33 Jamal Murray vs. FLORIDA 33 Jamal Murray at Vanderbilt 30 Oscar Tshiebwe at Arkansas 30 Oscar Tshiebwe at Vanderbilt 30 Immanuel Quickley at Texas A&M

MOST POINTS IN A HALF

Pts.	Player vs. Opponent	Date	
30	Malik Monk ² vs. FLORIDA	2/25/17	
27	Malik Monk ¹ vs. North Carolina	12/17/16	
27	Jamal Murray ² vs. Ohio State	12/19/15	
25	Nick Richards ² vs. MISSISSIPPI STATE	2/4/20	
24	De'Aaron Fox ² vs. UCLA	3/24/17	
24	Malik Monk ¹ at Ole Miss	12/29/16	
23	Oscar Tshiebwe ² vs. GEORGIA	1/17/23	
23	Malik Monk ² vs. GEORGIA	1/31/17	
23	Julius Randle ² vs. Michigan State	11/12/13	
22	Antonio Reeves ² at Louisville	12/21/23	
22	Antonio Reeves ² at Arkansas	3/4/23	
22	Oscar Tshiebwe ² vs. YALE	12/10/22	
22	Immanuel Quickley ² vs. FLORIDA	2/22/20	
22	Terrence Jones ² vs. AUBURN	1/11/11	
22	Eric Bledsoe ² vs. MOREHEAD STATE	11/13/09	
	1 - First Half; 2 - Second Half	, 10, 00	

NOS	I POINTS OFF THE BENCH	
Pts.	Player vs. Opponent	Date
35	Rob Dillingham vs. TENNESSEE	2/3/24
35	Terrence Jones vs. AUBURN	1/11/11
32	Doron Lamb vs. WINTHROP	12/22/10
28	PJ Washington vs. Auburn	3/31/19
27	Antonio Reeves at Ole Miss	1/31/23
27	Malik Monk vs. VANDERBILT	2/28/17
26	Tyrese Maxey vs. Michigan State	11/5/19
26	Kyle Wiltjer at Ole Miss	1/29/13
25	Reed Sheppard vs. STONEHILL	11/17/23
MOS	ST 3-POINTERS MADE	
3s	Player vs. Opponent	Date
8	Immanuel Quickley at Texas A&M	2/25/20
8 8 7 7	Malik Monk vs. North Carolina	12/17/16
8	Jamal Murray vs. FLORIDA	2/6/16
8	Eric Bledsoe vs. ETSU	3/18/10
7	Reed Sheppard vs. STONEHILL	11/17/23
	Kellan Grady vs. ALABAMA	2/19/22
7	Kellan Grady vs. HIGH POINT	12/31/21
-		1 12/24

Kellan Grady vs. ALABAMA	2/19/22
Kellan Grady vs. HIGH POINT	12/31/21
Dontaie Allen at Mississippi State	1/2/21
Wenyen Gabriel vs. Alabama	3/10/18
Malik Monk vs. GEORGIA	1/31/17
Malik Monk vs. Michigan State	11/15/16
Derek Willis vs. TENNESSEE	2/18/16
Jamal Murray vs. Ohio State	12/19/15
	12/15/12
Kyle Wiltjer vs. LAFAYETTE	11/16/12
Doron Lamb vs. WINTHROP	12/22/10
	Kellan Gradý vs. HIGH POINT Dontaie Allen at Mississippi State Wenyen Gabriel vs. Alabama Malik Monk vs. GEORGIA Malik Monk vs. Michigan State Derek Willis vs. TENNÉSSEE Jamal Murray vs. Ohio State Kyle Wiltjer vs. LIPSCOMB Kyle Wiltjer vs. LAFAYETTE

FTs	Player vs. Opponent	Date
14	Olivier Sarr vs. VANDERBILT	1/5/21
14	Immanuel Quickley vs. MISSISSIPPI STATE	
14	Tyler Ulis at Arkansas	1/21/16
13	Oscar Tshiebwe vs. GEORGIA	1/17/23
13	Nick Richards vs. MISSISSIPPI STATE	2/4/20
13	Keldon Johnson vs. TENNESSEE STATE	11/23/18
13	De'Aaron Fox vs. UCLA	3/24/17
13	Julius Randle at Ole Miss	2/18/14
13	Julius Randle vs. BELMONT	12/21/13
	T REBOUNDS**	Data
Rebs		Date
28 25	Oscar Tshiebwe vs. WESTERN KENTUCKY Oscar Tshiebwe vs. Providence	12/22/21 3/17/23
	Oscar Tshiebwe vs. GEORGIA	1/17/23
24	Oscar Tshiebwe vs. MISSISSIPPI STATE	
22 20	Oscar Tshiebwe vs. VANDERBILT	1/25/22
		3/1/23
20 20	Oscar Tshiebwe vs. MISSOURI Oscar Tshiebwe vs. ROBERT MORRIS	12/29/21
	Oscar Tshiebwe vs. Duke	11/12/21
20		11/9/21
19	Oscar Tshiebwe at Missouri	12/28/22
19	Oscar Tshiebwe vs. FLORIDA	2/12/22
19	Nick Richards vs. SOUTHERN ILLINOIS	11/9/18
19	Michael Kidd-Gilchrist vs. LOUISVILLE	12/31/11
18	Oscar Tshiebwe vs. Kansas State	3/19/23
18	Oscar Tshiebwe vs. Michigan State	11/15/22

 Oscar Tshiebwe vs. Michigan State
 11/15/22

 Oscar Tshiebwe at Arkansas
 2/26/22

 PJ Washington vs. VMI
 11/18/18

 Bam Adebayo vs. Northern Kentucky
 3/17/17

 Anthony Davis vs. CHATTANOOGA
 12/17/11

 DeMarcus Cousins vs. LOUISVILLE
 1/2/1/09

 DeMarcus Cousins vs. SAM HOUSTON ST.
 11/19/09

SEC: 24, Oscar Tshiebwe, vs. GEORGIA, 1/17/23 SEC: 24, Oscar Tshiebwe, vs. GEORGIA, 1/17/23 SEC Tourney: 16, Julius Randle vs. LSU, 3/14/14 NCAA Tourney: 25, Oscar Tshiebwe vs. Providence, 3/17/23 Rupp Arena: 28, Oscar Tshiebwe vs. WESTERN KENTUCKY, 12/22/21 Road: 19, Oscar Tshiebwe, vs. WESTERN KENTUCKY, 12/22/21 Ranked Opp.: 20, Oscar Tshiebwe vs. Duke, 11/9/21 Freshman: 19, M. Kidd-Gilchrist vs. LOUISVILLE, 12/31/11 Sophomore: 19, Nick Richards vs. SOUTHERN ILLINOIS, 11/9/18 Junior: 28, Oscar Tshiebwe, vs. WESTERN KENTUCKY, 12/22/21 Senior: 25, Oscar Tshiebwe, vs. WESTERN KENTUCKY, 12/22/21 Senior: 25, Oscar Tshiebwe, vs. MUSSOURI, 1/9/24 Opener: 20, Oscar Tshiebwe, vs. NUKSOURI, 1/9/24 SEC Opener: 20, Oscar Tshiebwe, vs. MISSOURI, 12/29/21

MOST OFFENSIVE REBOUNDS

Rebs	Player vs. Opponent	Date	
12	Oscar Tshiebwe vs. Duke	11/9/21	
11	Oscar Tshiebwe vs. Providence	3/17/23	
11	Oscar Tshiebwe vs. Vanderbilt	3/10/23	
11	Oscar Tshiebwe vs. GEORGIA	1/17/23	
10	Oscar Tshiebwe vs. VANDERBILT	3/1/23	
10	Oscar Tshiebwe vs. FLORIDA	2/12/22	
10	Oscar Tshiebwe vs. ROBERT MORRIS	11/12/21	
9	Ugonna Onyenso vs. FLORIDA	1/31/24	
9	Oscar Tshiebwe vs. Kansas State	3/19/23	
9	Oscar Tshiebwe at Missouri	12/28/22	
9	Nick Richards vs. SOUTHERN ILLINOIS	11/9/18	
9	Willie Cauley-Stein vs. ARKANSAS	2/27/14	
9	DeMarcus Cousins vs. OLE MISS	2/2/10	
9	Patrick Patterson vs. RIDER	11/21/09	
	T DEFENSIVE REBOUNDS		
Rebs	Player vs. Opponent	Date	
23	Oscar Tshiebwe vs. WESTERN KENTUC		
15	Oscar Tshiebwe vs. MISSISSIPPI STATE	1/25/22	
15	Terrence Jones vs. Notre Dame	12/8/10	
14	Oscar Tshiebwe vs. Providence	3/17/23	
14	Keldon Johnson vs. AUBURN	2/23/19	
14	DeMarcus Cousins vs. LOUISVILLE	1/2/10	
13	Oscar Tshiebwe vs. GEORGIA	1/17/23	
13	Oscar Tshiebwe vs. VANDERBILT	2/2/22	
13	Oscar Tshiebwe vs. MISSOURI	12/29/21	
13 13	Anthony Davis vs. LSU	3/9/12	
	Michael Kidd-Gilchrist vs. LOUISVILLE	12/31/11	
13	Anthony Davis vs. CHATTANOOGA	12/17/11	
13	Terrence Jones vs. Washington	11/23/10	
	T ASSISTS**		
	Player vs. Opponent	Date	
17	TyTy Washington Jr. vs. GEORGIA	1/8/22	
16	John Wall vs. HARTFORD	12/29/09	
14	Sahvir Wheeler vs. NORTH FLORIDA	11/26/21	
14	Tyler Ulis vs. LSU	3/5/16	
14	John Wall vs. UNC Asheville	11/30/09	
12	Sahvir Wheeler vs. ROBERT MORRIS	11/21/21	
12	Ashton Hagans vs. UAB	11/29/19	
12 12	Ashton Hagans vs. Tennessee	3/16/19	
12	De'Aaron Fox vs. STEPHEN F. AUSTIN	11/11/16	
12	Tyler Ulis at South Carolina	2/13/16	
SEC: 17, TyTy Washington Jr. vs. GEORGIA, 1/8/22			
Postseason: 12, Ashton Hagans vs. Tennessee, 3/16/19 SEC Tourney: 12, Ashton Hagans vs. Tennessee, 3/16/19			
SEC TO	ourney: 12, Asnton Hagans vs. lennesse	e, 3/16/19	
NCAA Tourney: 11 John Wallys FTSU 3/18/10			

SEC Tourney: 12, Ashton Hāgans vs. Tennessee, 3/16/19 NCAA Tourney: 11, John Wall vs. ETSU, 3/18/10 Rupp Arena: 17, TyTy Washington Jr. vs. GEORGIA, 1/8/22 Road: 12, Tyler Ulis, at South Carolina, 2/13/16 Neutral: 12, Ashton Hagans vs. Tennessee, 3/16/19 Ranked Opp.: 12, Ashton Hagans vs. Tennessee, 3/16/19 Freshman: 17, TyTy Washington Jr. vs. GEORGIA, 1/8/22 Sophomore: 14, Tyler Ulis vs. LSU, 3/5/16 Junior: 14, Sahvir Ulis vs. LSU, 3/5/16 Junior: 11, Sahvir Wheeler vs. DUQUESNE, 11/11/22

Graduate: 10, Julius Mays vs. LAFAYETTE, 11/16/12 Opener: 12, De'Aaron Fox vs. STEPHEN F. AUSTIN, 11/11/16 SEC Opener: 11, Isaiah Briscoe at Ole Miss, 12/29/16

MOST POINTS-REBOUNDS-ASSISTS P.R-A Player vs. Opponent 62 (37-24-1) Oscar Tshiebwe vs. GEORGIA 50 (30-18-2) Oscar Tshiebwe at Arkansas Date 1/17/23 2/26/22 Malik Monk vs. North Carolina Oscar Tshiebwe vs. Saint Peter's Oscar Tshiebwe vs. FLORIDA 49 (47-0-2) 12/17/16 48 (30-16-2) 48 (27-19-2) 3/17/22 2/12/22 (29-17-1) (27-17-3) Oscar Tshiebwe vs. GEORGIA Terrence Jones vs. Notre Dame 1/8/22 12/8/10 47 47 46 (29-13-4) 46 (39-3-4) PJ Washington vs. Seton Hall De'Aaron Fox vs. UCLA 12/8/18 3/24/17 45 (29-13-3) 44 (30-13-1) Terrence Jones vs. Oklahoma Oscar Tshiebwe at Vanderbilt 11/22/10 1/11/22 45 (27-18-0) 44 (25-18-1) 44 (21-22-1) DeMarcus Cousins vs. S. HOUSTON 11/19/09 Oscar Tshiebwe vs. Kansas State 3/19/23 3/19/23 1/25/22 Oscar Tshiebwe vs. MISS, STATE 44 (24-19-1) M. Kidd-Gilchrist vs. LOUISVILLE 12/31/11

MOST MINUTES WITHOUT A TURNOVER

	Player vs. Opponent	Date
44	Reid Travis vs. Auburn	3/31/19
44	Darius Miller at Arkansas	2/23/11
41	Tre Mitchell vs. SAINT JOSEPH'S	11/20/23
41	Aaron Harrison vs. LSU	2/22/14
40	Kellan Grady vs. Saint Peter's	3/17/22
40	Jacob Toppin vs. ALABAMA	2/19/22
40	Tyler Ulis vs. Duke	11/17/15
40	Aaron Harrison vs. OLE MISS	1/6/15
40	Alex Poythress vs. MISSOURI	2/23/13

MOST BLOCKED SHOTS**

Player vs. Opponent	Date
Nerlens Noel at Ole Miss	1/29/13
Ugonna Onyenso vs. OLE MISS	2/13/24
Willie Cauley-Stein vs. BOISE STATE	12/10/13
Willie Cauley-Stein vs. Providence	12/1/13
Ugonna Onyenso vs. FLORIDA	1/31/24
Isaiah Jackson vs. Kansas	12/1/20
Nerlens Noel at Alabama	1/22/13
Anthony Davis at South Carolina	2/4/12
Anthony Davis vs. ST. JOHN'S	12/1/11
	Nerlens Noel at Ole Miss Ugonna Onyenso vs. OLE MISS Willie Cauley-Stein vs. BOISE STATE Willie Cauley-Stein vs. Providence Ugonna Onyenso vs. FLORIDA Isaiah Jackson vs. Kansas Nerlens Noel at Alabama Anthony Davis at South Carolina

SEC: 12, Nerlens Noel at Ole Miss, 1/29/13

Postseason: 7, Anthony Davis vs. Western Kentucky, 3/15/12 SEC Tourney: 6, Anthony Davis vs. LSU, 3/11/12 NCAA Tourney: 7, Anthony Davis vs. LSU, 3/11/12 NCAA Tourney: 7, Anthony Davis vs. Western Kentucky, 3/15/12 Rupp Arena: 10, Ugonna Onyenso, vs. OLE MISS, 2/13/24 Road: 12, Nerlens Noel at Ole Miss, 1/29/13 Network 9, Levisb, Hoteva vs. / Average 13/24/20 Koati 12, Neriens Noei at Ole Miss, 1/29/13
 Neutral: 8, Isaiah Jackson vs. Kansas, 12/1/20
 Ranked Opp.: 12, Neriens Noel at Ole Miss, 1/29/13
 Freshman: 12, Neriens Noel at Ole Miss, 1/29/13
 Sophomore: 10, Ugona Onyenso, vs. OLE MISS, 2/13/24
 Junior: 7, Nick Richards vs. LAMAR, 11/24/19
 Senior: 6, Josh Harrellson vs. PENN, 1/3/11
 Cendurate A Tare Mitchellues CAMUS 1055 PU/S 11/20/23 Graduate: 4, Tre Mitchell vs. SAINT JOSEPH'S, 11/20/23 Opener: 5, Anthony Davis vs. MARIST, 11/11/11 SEC Opener: 7, Anthony Davis vs. SOUTH CAROLINA, 1/7/12

MOST STEALS**

	I STEALS	
Stls.	Player vs. Opponent	Date
8	Cason Wallace vs. Michigan State	11/15/22
8 6	Ashton Hagans vs. North Carolina	12/22/18
6	Tyler Ulis vs. OLE MISS	1/2/16
6	Willie Cauley-Stein vs. GEORGIA	1/25/14
6 6 6	Nerlens Noel vs. BAYLOR	12/1/12
6	John Wall vs. UConn	12/9/09
6	John Wall vs. UNC Asheville	11/30/09
5	Reed Sheppard at Auburn	2/17/24
5	Reed Sheppard vs. OLE MISS	2/13/24
5	Reed Sheppard at Vanderbilt	2/6/24
5	Reed Sheppard vs. SAINT JOSEPH'S	11/20/23
5	Cason Wallace vs. KANSAS	1/28/23
5	Ashton Hagans vs. TEXAS A&M	1/8/19
5	Tyler Herro vs. MONMOUTH	11/28/18
5	Tyler Herro vs. NORTH DAKOTA	11/14/18
5	Shai Gilgeous-Alexander vs. Davidson	3/15/18
5	Malik Monk vs. UCLA	12/3/16
5	Aaron Harrison vs. ARKANSAS	2/28/15
5	Willie Cauley-Stein vs. Texas	12/5/14
5	DeAndre Liggins vs. TENNESSEE	
5	Darius Miller at Portland	11/19/10
6 5 5 5 5 5 5 5 5 5 5 5 5 5 5 5 5 5 5 5	Aaron Harrison vs. ARKANSAS Willie Cauley-Stein vs. Texas DeAndre Liggins vs. TENNESSEE	2/28/15 12/5/14 2/8/11

SEC: 6, Tyler Ulis vs. OLE MISS, 1/2/16 Postseason: 5, Shai Gilgeous-Alexander vs. Davidson, 3/14/10 SEC Tourney: 5, John Wall vs. Mississippi State, 3/14/10 NCAA Tourney: 5, Shai Gilgeous-Alexander vs. Davidson, 3/14/10 Rupp Arena: 6, Tyler Ulis vs. OLE MISS, 1/2/16 Road: 5, Reed Sheppard at Auburn, 2/17/24 Neutral: 8, Cason Wallace vs. Michigan State, 11/15/22 Ranked Opp.: 8, Ashton Hagans vs. North Carolina, 12/22/18 Freshman: 8, Cason Wallace vs. Michigan State, 11/15/22 Sonhomore: 6. Tuler Ulis vs. OLE MISS. 1/2/16

Sophomore: 6, Tyler Ulis vs. OLE MISS, 1/2/16 Junior: 5, Willie Cauley-Stein vs. TEXAS, 12/5/14 Senior: 4, CJ Fredrick vs. SOUTH CAROLINA ST., 11/17/22 Graduate: 3, Davion Mintz vs. ALABAMA, 2/19/22 Opener: 4, Lance Ware vs. HOWARD, 11/7/22 SEC Opener: 6, Tyler Ulis vs. OLE MISS, 1/2/16

**In some cases, the most recent occurrence is listed



TEAM GAME RECORDS CAL ERA

MOST FIELD GOALS			
FGs.	Opp.	Date	
46	MARIST	11/11/11	
45	MARSHALL	11/24/23	
44	vs. Arizona State	11/28/16	
44	AUBURN	2/21/15	
42	UIC	11/26/17	
42	LIU BROOKLYN	11/23/12	
41	at Vanderbilt	2/6/24	
41	UT MARTIN	11/25/16	
41	HARTFORD	12/29/09	
FEWE	ST FIELD GOALS		
FGs.	Орр.	Date	
14	at Tennessee	3/2/19	
14	at South Carolina	3/1/14	
16	vs. Kansas State	3/22/18	
16	ALABAMA	3/4/14	
17	GEORGIA	12/31/17	
17	LOUISVILLE	12/31/11	
17	at Auburn	2/12/14	
18	vs. LSU	3/9/12	
18	vs. Vanderbilt	3/15/13	
18	vs. Florida	3/16/14	
18	vs. UConn	4/7/14	
18	at Texas A&M	1/10/15	
18	at South Carolina	1/24/15	
MOS	T FIELD-GOAL ATTE	MPTS	
FGs.	Орр.	Date	
84	vs. Arizona State	11/28/16	
80	UCLA	12/3/16	
78	FLORIDA	1/31/24	
78	NORTH FLORIDA	11/26/21	
77	vs. Duke	11/9/21	
77	at Mississippi State	1/2/21	
77	ARKANSAS	1/23/10	
76	at Texas A&M	1/13/24	
76	vs. Kansas	11/14/23	
76	ARKANSAS	2/27/14	
		CMDTC	

FEWEST FIELD-GOAL ATTEMPTS

FGs.	Орр.	Date
39	at South Carolina	1/24/15
40	at Robert Morris	3/19/13
41	ALABAMA	1/31/15
41	TENNESSEE	1/31/12
42	ARKANSAS	2/26/19
42	at Missouri	2/19/19
42	vs. Kansas State	3/22/18
42	vs. Alabama	3/10/18
42	FLORIDA	2/15/14
42	vs. Providence	12/1/13
42	vs. LSU	3/9/12
42	vs. Cleveland State	11/24/09

HIGHEST FIELD-GOAL PCT.

Pct.	Opp.	Date
.679	TENNESSEE	1/15/22
.677	LIU BROOKLYN	11/23/12
.667	UIC	11/26/17
.647	AUBURN	2/21/15
.645	LAFAYETTE	11/16/12
.643	vs. Alabama	3/10/18
.643	vs. Providence	12/1/13
.639	STONEHILL	11/17/23
.619	GEORGIA	1/20/24
.614	SOUTH CAROLINA	2/5/13
.613	MARIST	11/11/11

LOWEST FIELD-GOAL PCT.

Pct.	Opp.	Date	
269	at South Carolina	3/1/14	
281	at Texas A&M	1/10/15	
288	at Alabama	1/7/23	
296	BAYLOR	12/1/12	
298	LOUISVILLE	12/31/11	
309	at Auburn	2/12/14	
313	at Missouri	2/3/18	
315	GEORGIA	12/31/17	
318	at Tennessee	3/2/19	
322	VANDERBILT	3/1/23	

MOST FREE THROWS FTs. Opp. Date 3/23/12 35 vs. Indiana 33 at South Carolina 3/1/14 32 LOUISVILLE 12/31/11 31 MISSISSIPPI STATE 2/4/20 31 UTAH VALLEY 11/18/19 MOREHEAD STATE 11/21/12 31 31 INDIANA 12/11/10 **FEWEST FREE THROWS** Date FTs. Opp. 1 at Vanderbilt 1/24/23 1/2/21 3 at Mississippi State 3 ETSU 11/17/17 4 HIGH POINT 12/31/21 NOTRE DAME 12/12/20 4 4 vs. UConn 4/2/11 4 VANDERBILT 1/23/16 12/9/23 5 vs. Penn 5 at Alabama 1/7/23 vs. UCLA 12/17/22 5 5 vs. Georgia 3/9/18 MOST FREE-THROW ATTEMPTS FTs. Opp. Date UNC ASHEVILLE 48 11/8/13 46 **ILLINOIS STATE** 11/30/15 44 vs. Baylor 3/25/12 12/11/10 44 INDIANA 43 at North Carolina 12/14/13

FEWEST FREE-THROW ATTEMPTS

12/31/11

3/1/14

LOUISVILLE

at South Carolina

43

42

FTs.	Орр.	Date	
2	at Vanderbilt	1/24/23	
6	NOTRE DAME	12/12/20	
6	VANDERBILT	1/23/16	
7	GEORGIA	1/8/22	
7	vs. Duke	11/9/21	
8	STONEHILL	11/17/23	
8	at Alabama	17/23	
8	HIGH POINT	12/31/21	
8	vs. MT. ST. MARY'S	11/16/21	
8	at Mississippi State	1/2/21	
HIGH	EST FREE-THROW P	ст.	
Pct.	Орр.	Date	
1.000	at Vanderbilt	2/6/24	
1.000	FLORIDA	2/22/20	
1.000	FLORIDA	2/7/12	
1.000	AUSTIN PEAY	12/19/09	
.960	at Vanderbilt	2/17/20	
.958	TENNESSEE	1/18/14	
.955	at Florida	2/7/15	
.952	TENNESSEE	1/15/22	
.946	vs. Indiana	3/23/12	
.941	OHIO	11/19/21	
.933	AUBURN	2/25/23	
.923	at Florida	1/9/21	
.923	at Mississippi State	2/25/15	
min. 1	0 attempts		
	Mon's Paskothall		7

LOWEST FREE-THROW PCT. Opp. Pct. Date .200 ETSU 11/17/17 .333 vs. UConn 4/2/11 .385 vs. UCLA 12/17/22 ETSU .391 11/12/10 .412 vs. Wake Forest 3/20/10 .435 at Vanderbilt 2/27/16 .471 at Texas A&M 2/10/18 11/30/14 .471 PROVIDENCE 12/29/12 .478 at Louisville min. 10 attempts MOST 3-POINTERS 3s. Opp. Date STONEHILI 11/17/23 17 MARSHALL 11/24/23 16 15 at Vanderbilt 2/6/24 15 at Texas A&M 1/13/24 15 GEORGIA 3/1/12 vs. ETSU 3/18/10 15 14 GEORGIA 1/20/24 14 ARKANSAS 2/9/21 14 HARTFORD 12/29/09 13 FLORIDA A&M 12/21/22 13 SOUTH CAROLINA 3/6/21 TEXAS A&M 1/3/17 13 13 vs. Alabama 3/11/16 13 ETSU 11/12/10 **FEWEST 3-POINTERS** 3s. Date Opp. RICHMOND 11/29/20 0 0 vs. Davidson 3/15/18 1/20/21 1 at Georgia 1 MISSISSIPPI STATE 2/4/20 GEORGIA 1/21/20 1 UTAH VALLEY 11/18/19 1 1/16/18 1 at South Carolina 1 at Vanderbilt 1/10/17 1 TEXAS 12/5/14 LSU 2/22/14 1 1 vs. LSU 3/9/12 TENNESSEE 1/31/12 1 1 vs. Alabama 3/12/10 **MOST 3-POINT ATTEMPTS** 3s. Opp. Date 39 at Texas A&M 1/13/24 11/14/23 38 vs. Kansas 33 CHATTANOOGA 12/17/11 33 vs. ETSU 3/18/10 33 ARKANSAS 1/23/10 STONEHILL 32 11/17/23 32 **TEXAS A&M** 1/21/23 32 vs. West Virginia 3/27/10 29 NEW MEXICO STATE 11/6/23 **FEWEST 3-POINT ATTEMPTS** 3s. Opp. Date vs. Wisconsin 4/4/15 5 4/5/14 5 vs. Wisconsin 5 at Tennessee 1/14/12 6 vs. Davidson 3/15/18 6 FLORIDA 3/7/15 VANDERBILT 1/20/15

HIGHEST 3-POINT PERCENTAGE Date Pct. Opp. .700 at Florida 3/1/16 DREXEL .692 12/21/09 vs. Alabama 3/10/18 .667 AUSTIN PEAY 12/19/09 .667 .643 ALABAMA 2/19/22 .636 vs. Michigan 3/30/14 .625 MISSOURI 2/24/18 .625 BOSTON 11/30/10 AUBURN 2/25/23 .615 .615 at Florida 3/7/20 TENNESSEE 1/15/22 .611 min. 10 attempts LOWEST 3-POINT PERCENTAGE Pct. Opp. Date .000 RICHMOND 11/29/20 .000 vs. Davidson 3/15/18 .077 at Georgia 1/20/21 vs. Alabama 3/12/10 .077 .083 UTAH VALLEY 11/18/19 .083 TEXAS 12/5/14 .091 OLE MISS 2/15/20 .091 at South Carolina 1/16/18 .091 at Tennessee 2/27/10 .100 vs. Tennessee 3/12/22 .100 MISSISSIPPI STATE 2/4/20 .100 at Missouri 2/3/18 TENNESSEE 1/31/12 .100 min. 10 attempts MOST REBOUNDS Rebs. Opp. Date 59 11/28/16 vs. Arizona State 59 ΔΒΚΔΝSΔS 1/23/10 57 LOUISVILLE 12/31/11 ROBERT MORRIS 11/17/13 56 54 RICHMOND 11/29/20 EASTERN KENTUCKY 11/8/19 54 54 NJIT 11/14/15 FEWEST REBOUNDS Rebs. Opp. Date ALABAMA 21 1/31/15 21 at Tennessee 2/16/13 22 vs. Wisconsin 4/4/15 23 UTAH 12/15/18 24 GEORGIA 2/3/15 NORTH CAROLINA 24 12/13/14 24 TENNESSEE 1/18/14 25 TENNESSEE 1/15/22 25 FLORIDA 2/27/21 25 vs. Ohio State 12/21/19 25 vs. Baylor 12/6/13 25 at Robert Morris 3/19/13 MOST OFFENSIVE REBOUNDS Rebs. Opp. Date ARKANSAS 26 2/27/14 24 **GRAND CANYON** 11/14/14 24 3/27/10 vs. West Virginia 22 NIIT 11/14/15 22 at Auburn 2/2/14 22 ARKANSAS 1/23/10 21 vs. Vanderbilt 3/10/23 21 vs. UCLA 12/17/22 21 RICHMOND 11/29/20 21 SOUTH CAROLINA 2/5/19

6 7

7

7

7

7

FLORIDA

at Missouri

PROVIDENCE

vs. Louisville

at Indiana

3/10/19

1/29/15

11/30/14

3/31/12

12/10/11

21

21

21

21

21 21

at West Virginia

at South Carolina

VALPARAISO COLUMBIA

BAYLOR

at Indiana

1/27/18

12/7/16

12/10/14

3/1/14

12/1/12

12/12/09

TEAM GAME RECORDS CAL ERA

_			-
FEWE Rebs.	ST OFFENSIVE REBC Opp.	DUNDS Date	
1	vs. Alabama	3/10/18	
3	at Florida	1/6/24	
3	at South Carolina	1/24/14	
4	GEORGIA	1/20/24	
4	KANSAS	1/28/23	
4	at Ole Miss	3/5/19	
5	OLE MISS	2/13/24	
5	STONEHILL	11/17/23	
5	TENNESSEE	1/15/22	
5	at Notre Dame	12/11/21	
	VANDERBILT		
5		1/5/21	
5	vs. Michigan State	11/5/19	
5	GEORGIA	2/3/15	
5	ALABAMA	1/31/15	
5	MISSISSIPPI STATE	2/15/11	
5	GEORGIA	1/29/11	
MOST	DEFENSIVE REBOU	NDS	
Rebs.	Орр.	Date	
42	EASTERN KENTUCKY	11/8/19	
39	vs. Arizona State	11/28/16	
39	ROBERT MORRIS	11/17/13	
39	EASTERN MICHIGA	N 1/2/13	
38	TROY	11/20/17	
38	vs. Hampton	3/19/15	
38	EASTERN KENTUCKY	12/7/14	
38	vs. Cleveland State	11/24/09	
		,,	
FEWE	ST DEFENSIVE REBO	OUNDS	
Rebs.	Орр.	Date	
9	at Tennessee	2/16/13	
13	NORTH CAROLINA	12/13/14	
14	SOUTH CAROLINA	1/10/23	
15	vs. Baylor	12/6/13	
15	at Alabama	1/18/11	
16	at Auburn	1/22/22	
16	FLORIDA	2/27/21	
16	at Florida	3/7/20	
16	TENNESSEE	3/3/20	
	vs. Ohio State		
16		12/21/19	
16	UTAH	12/15/18	
16	vs. Wisconsin	4/4/15	
16	ALABAMA	1/31/15	
16	TEXAS A&M	1/12/13	
16	at Auburn	1/11/12	
16	vs. UConn	11/24/10	
	EST REBOUND MAR		
Mg.	Opp.	Date	
+36	OHIO	11/19/21	
+31	NJIT	11/14/15	
+30	NORTH DAKOTA	11/14/18	
+30	GRAND CANYON	11/14/14	
+29	EASTERN KENTUCKY	11/8/19	
+29	SOUTHERN ILLINOIS	11/9/18	
+28	NKU	11/10/13	
+27	vs. Abilene Christian	3/21/19	
+27	vs. Little Rock	1/3/12	
+26	vs. Arizona State	11/28/16	
+26	LOUISVILLE	12/31/11	
10147			
	ST REBOUND MAR		
Mg.	Opp.	Date	
-25	at Florida	2/4/17	
-18	at Tennessee	2/16/13	
-16	vs. Mississippi State	3/11/21	
-16	vs. Baylor	12/6/13	
-16	vs. Maryland	11/9/12	
-15	TENNESSEE	1/18/14	

at Ole Miss

at Auburn

VANDERBILT

at LSU

-14

-14

-14

-13

3/2/21

2/1/20

1/5/16

1/5/21

	ASSISTS	Data
-	Opp.	Date
33	vs. Arizona State HARTFORD	11/28/16
30 28	LIU BROOKLYN	12/29/09 11/23/12
28 27	vs. UNC Asheville GEORGIA	11/30/09
27	MARSHALL	1/20/24 11/24/23
27	WESTERN KENTUCKY	
26	MIAMI	11/28/23
26	STONEHILL	11/28/23
25	S. CAROLINA STATE	11/1722
25	at South Carolina	2/8/22
25	CLEVELAND STATE	11/23/16
25	AUBURN	2/21/15
25	vs. UCLA	12/20/14
23	V3. OCLA	12/20/14
	ST ASSISTS Opp.	Date
3	LSU	2/23/22
5	RICHMOND	11/29/20
5	LSU	2/22/14
5	at Arkansas	3/2/13
6	at Florida	1/6/24
6	VANDERBILT	3/1/23
		3/1/23 12/26/20
6	at Louisville	
6	EVANSVILLE	11/12/19
6	vs. Kansas State	3/22/18
6	at Florida	3/3/18
6	vs. Vanderbilt	3/15/13
6	VANDERBILT	3/1/11
	TURNOVERS	_
TOs.	Орр.	Date
24	MOREHEAD STATE	11/13/09
23	SAM HOUSTON ST.	11/19/09
22	ETSU	11/17/17
21	vs. Georgia Tech	12/6/20
21	RICHMOND	11/29/20
21	LOUISVILLE	12/31/11
21 21	vs. Old Dominion NORTH CAROLINA	11/20/11
21	NORTH CAROLINA	12/5/09
FEWE	ST TURNOVERS	
TOs.	Орр.	Date
2	VANDERBILT	1/5/21
3	A&M-COMMERCE	11/10/23
3	at Georgia	3/3/15
3	at South Carolina	2/4/12
4	ALABAMA	2/23/16
4	COLUMBIA	12/10/14
4	vs. Wisconsin	4/5/14
4	PORTLAND	11/26/11
5	FLORIDA	2/12/22
5	at Notre Dame	12/11/21
5	vs. Mississippi State	3/11/21
5	vs. Georgia	3/9/18
5	vs. Georgia	3/12/16
5	at Vanderbilt	2/27/16
5	ALABAMA	1/31/15
	BLOCKS	
Blks.	Орр.	Date
18	ST. JOHN'S	12/1/11
15	vs. Stony Brook	3/17/16
14	FLORIDA	1/31/24
14	at Georgia	3/3/10
13	LAMAR	11/24/19
13	vs. UCLA	12/20/14
13	at Ole Miss	1/29/13
13	ARKANSAS	1/17/12
13	vs. Kansas	11/15/11
13	MARIST	11/11/11

FEWEST BLOCKS			
Blks.	Орр.	Date	
0	at Gonzaga	11/20/22	
0	FLORIDA	2/12/22	
0	at Kansas	1/29/22	
0	at Florida	3/7/20	
моят	STEALS		
Stls.	Opp.	Date	
15	LAFAYETTE	11/16/12	
13	NEW MEXICO STATE	11/6/23	
13	NORTH FLORIDA	11/26/21	
13	OLE MISS	1/2/16	
13	vs. UConn	12/9/09	
12	SAINT JOSEPH'S	11/20/23	
12	vs. Michigan State	11/15/22	
12	at Alabama	2/5/22	
12	vs. North Carolina	12/22/18	
12	NORTH DAKOTA	11/14/18	
12	STEPHEN F. AUSTIN	11/11/16	
12	BOSTON	11/24/15	
12	NORTH CAROLINA	12/13/14	
12	PROVIDENCE	11/30/14	
12	LIPSCOMB	12/15/12	
12	PORTLAND	11/26/11	
12	vs. Cornell	3/25/10	
12	GEORGIA	1/9/10	
12	vs. UNC Asheville	11/30/09	
	ST STEALS		
Stls.	Орр.	Date	

KENTUCKY'S 100-POINT GAMES			
Points (Score)	Opponent	Date	
118 (118-82)	MARSHALL	11/24/23	
115 (115-69)	vs. Arizona State	11/28/16	
111 (111-76)	UT MARTIN	11/25/16	
110 (110-75)	AUBURN	2/21/15	
109 (109-77)	at Vanderbilt	2/6/24	
108 (108-58)	MARIST	11/11/11	
107 (107-79)	TENNESSEE	1/15/22	
107 (107-73)	UIC	11/26/17	
106 (106-63)	S. CAROLINA STATE	11/17/22	
105 (105-96)	GEORGIA	1/20/24	
105 (105-76)	UT ARLINGTON	11/19/13	
104 (104-75)	LIU BROOKLYN	11/23/12	
104 (104-61)	HARTFORD	12/29/09	
103 (103-100)	vs. North Carolina	12/17/16	
102 (102-90)	vs. Indiana	3/23/12	
102 (102-92)	RIDER	11/21/09	
101 (101-67)	STONEHILL	11/17/23	
101 (101-70)	CLEVELAND STATE	11/23/16	
101 (101-49)	LAFAYETTE	11/16/12	
101 (101-70)	ARKANSAS	1/23/10	
100 (100-60)	ROBERT MORRIS	11/12/21	
100 (100-58)	TEXAS A&M	1/3/17	
100 (100-71)	ETSU	3/18/10	

Stls.	Opp.	Date
0	at Auburn	2/1/20
0	vs. Baylor	12/6/13
1	at Georgia	2/11/23
1	ARKANSAS	2/9/21
1	vs. Duke	11/6/18
1	at West Virginia	1/27/18
1	vs. Michigan State	11/12/13
1	at Robert Morris	3/19/13
1	vs. West Virginia	3/19/11
1	FLORIDA	2/26/11

MOST PERSONAL FOULS

Fls.	Opp.	Date
33	at Kansas	1/30/16
32	at South Carolina	1/16/18
31	at Arkansas	1/14/14
31	at North Carolina	12/14/13
30	vs. North Carolina	12/19/20
29	at Auburn	2/1/20
29	at Missouri	2/3/18
29	at South Carolina	3/1/14

FEWEST PERSONAL FOULS

Fls.	Opp.	Date
5	HIGH POINT	12/31/21
7	DUQUESNE	11/11/22
7	ALABAMA	2/19/22
7	NORTH FLORIDA	11/22/21
7	HARTFORD	12/29/09
8	STONEHILL	11/17/23
8	ROBERT MORRIS	11/12/21
8	MONTANA STATE	11/23/14
8	LAFAYETTE	11/16/12
8	vs. Florida	3/10/12
8	vs. Princeton	3/17/11
8	WINTHROP	12/22/10
8	DREXEL	12/21/09
8	vs. UNC Asheville	11/30/09

GAME MARGINS IN CAL ERA

ICTORY MARG				N ON THE ROAD IN THE		LOSS MARGINS		
largin (Score)	Opponent	Date	Margin (Score)	Opponent	Date	Margin (Score)	Opponent	Date
8 (86-28)	MONTANA STATE	11/13/14	+35 (87-52)	at Vanderbilt	1/29/19	-30 (85-55)	at Tennessee	2/16/13
2 (101-49)	LAFAYETTE	11/16/12	+34 (86-52)	at South Carolina	2/4/12	-26 (78-52)	at Alabama	1/7/23
(108-58)	MARIST	11/11/11	+32 (109-77)	at Vanderbilt	2/6/24	-22 (88-66)	at Florida	2/4/17
9 (86-37)	MISSOUI	1/13/15	+27 (89-62)	at South Carolina	2/13/16	-19 (71-52)	at Tennessee	3/2/19
3 (92-44)	UT ARLINGTON	11/25/14	+26 (81-55)	at LSU	2/6/10	-19 (84-65)	at Florida	3/18/14
3 (88-40)	RADFORD	11/23/11	+24 (74-50)	at LSU	1/28/12	-18 (85-67)	at LSU	1/5/16
5 (90-44)	MONMOUTH	11/28/18	+23)99-76)	at Ole Miss	12/29/16	-17 (79-62)	at South Carolina	1/23/24
(115-69)	vs. Arizona State	11/28/16	+22 (70-48)	at Alabama	1/17/15	-17 (69-52)	at Florida	2/12/13
(92-48)	HIGH POINT	12/31/21	+22 (75-53)	at Auburn	1/19/13	-16 (88-72)	at Gonzaga	11/0/22
1 (88-44)	DREXEL	12/21/09	+20 (69-49)	at Georgia	1/15/19	-14 (89-75)	at Missouri	12/28/22
+ (00-44)	DREXEL	12/21/09	+20 (09-49)	at Georgia	1/15/19		at Notre Dame	
	IN IN RUPP ARENA			N IN THE SEC TOURNAM	ENT	-14 (64-50)	at Notre Dame	11/29/12
rgin (Score)	Opponent	Date	Margin (Score)	Opponent	Date	LOSS MARGINS	AT NEUTRAL SITES	
(86-28)	MONTANA STATE	11/13/14	+29 (74-45)	vs. Tennessee	3/13/10	Margin (Score)	Opponent	Date
(101-49)	LAFAYETTE	11/16/12	+26 (85-59)	vs. Alabama	3/11/16	-34 (118-84)	vs. Duke	11/6/18
(108-58)	MARIST	11/11/11	+24 (91-67)	vs. Auburn	3/14/15	-17 (79-62)	vs. Georgia Tech	12/6/20
(86-37)	MISSOURI	1/13/15	+23 (86-63)	vs. Alabama	3/10/18	-17 (84-67)	vs. UConn	11/24/17
(92-44)	UT ARLINGTON	11/25/14	+18 (73-55)	vs. Alabama	3/15/19	-16 (64-48)	vs. Vanderbilt	3/15/13
(88-40)	RADFORD	11/23/11	+18 (85-67)	vs. LSU	3/14/14	-12 (75-63)	vs. North Carolina	12/19/20
(90-44)	MONMOUTH	11/28/18	+17 (82-65)	vs. Arkansas	3/12/17	-10 (63-53)	vs. UCLA	12/17/22
(92-48)	HIGH POINT	12/31/21	+16 (70-54)	vs. Florida	3/13/11	-9 (86-77 2OT)	vs. Michigan State	11/15/22
(88-44)	DREXEL	12/21/09	+15 (78-63)	vs. Arkansas	3/15/15	-8 (79-71)	vs. Duke	11/9/21
(106-63)	SOUTH CAROLINA STATE	11/17/22	+15 (64-49)	vs. Florida	3/13/15	-8 (83-75)	vs. UCLA	12/23/17
(104-61)	HARTFORD	12/29/09			-			
				N IN THE NCAA TOURNA			ON THE ROAD IN THE SE	
	GIN IN SEC PLAY		Margin (Score)	Opponent	Date	Margin (Score)	Opponent	Date
gin (Score)	Opponent	Date	+39 (78-39)	vs. West Virginia	3/26/15	-30 (85-55)	at Tennessee	2/16/13
(86-37)	MISSOURI	1/13/15	+35 (79-44)	vs. Abilene Christian	3/21/19	-26 (78-52)	at Alabama	1/7/23
(100-58)	TEXAS A&M	1/3/17	+30 (90-60)	vs. Wake Forest	3/20/10	-22 (88-66)	at Florida	2/4/17
(82-44)	LSU	1/15/11	+29 (100-71)	vs. ETSU	3/18/10	-19 (71-52)	at Tennessee	3/2/19
(87-52)	at Vanderbilt	1/29/19	+28 (85-57)	vs. Stony Brook	3/17/16	-19 (84-65)	at Florida	3/18/14
(110-75)	AUBURN	2/21/15	+23 (79-56)	vs. Hampton	3/19/15	-18 (85-67)	at LSU	1/5/16
(82-48)	GEORGIA	2/9/16	+20 (95-75)	vs. Buffalo	3/17/18	-17 (79-62)	at South Carolina	1/23/24
(88-54)	MISSOURI	1/27/16	+17 (62-45)	vs. Cornell	3/25/10	-17 (69-52)	at Florida	2/12/13
(77-43)	SOUTH CAROLINA	2/14/15	+17 (02-43) +16 (87-71)	vs. Iowa State	3/17/12	-14 (89-75)	at Missouri	12/28/22
(86-52)	at South Carolina	2/4/12	+15 (81-66)	vs. Western Kentucky	3/15/12	-13 (76-63)	at Tennessee	2/15/22
(109-77)	at Vanderbilt	2/6/24	+13 (64-51)	vs. Cincinnati	3/21/15	-13 (80-67)	at Florida	3/3/18
2 (86-54)	AUBURN	2/25/23				-13 (73-60)	at Arkansas	3/2/13
TODY 1			LOSS MARGINS	0		1000 100		
	GIN ON THE ROAD		Margin (Score)	Opponent	Date		IN RUPP ARENA IN THE S	
gin (Score)	Opponent	Date	-34 (118-84)	vs. Duke	11/6/18	Margin (Score)	Opponent	Date
(87-52)	at Vanderbilt	1/29/19	-30 (85-55)	at Tennessee	2/16/13	-20 (85-65)	ALABAMA	1/26/21
(86-52)	at South Carolina	2/4/12	-26 (78-52)	at Alabama	1/7/23	-15 (88-73)	ARKANSAS	2/7/23
(109-77)	at Vanderbilt	2/6/24	-22 (88-66)	at Florida	2/4/17	-12 (83-71)	TEXAS A&M	1/12/13
(79-48)	at Portland	11/19/10	-20 (85-65)	ALABAMA	1/26/21	-11 (82-71)	TENNESSEE	2/6/21
(89-62)	at South Carolina	2/13/16	-19 (71-52)	at Tennessee	3/2/19	-11 (103-92)	TENNESSEE	2/3/24
(81-55)	at LSU	2/6/10	-19 (84-65)	at Florida	3/18/14	-10 (69-59)	FLORIDA	2/15/14
(74-50)	at LSU	1/28/12	-18 (85-67)	at LSU	1/5/16	-8 (81-73)	TENNESSEE	3/7/20
						()		
(99-76)	at Ole Miss	12/29/16	-17 (79-62)	at South Carolina	1/23/24	-4 (71-67)	FLORIDA	2/27/21
(70-48)	at Alabama	1/17/15	-17 (79-62)	vs. Georgia Tech	12/6/20	-4 (71-67)	ARKANSAS	2/27/14
(75-53)	at Auburn	1/19/13	-17 (84-67)	vs. UConn	11/24/17	-3 (94-91)	FLORIDA	1/31/24
(69-49)	at Georgia	1/15/19	-17 (69-52)	at Florida	2/12/13	-3 (71-68)	SOUTH CAROLINA	1/10/23
	SIN AT A NEUTRAL SITE		LOSS MARGINS I					
gin (Score)	Opponent	Date	Margin (Score)	Opponent	Date		IN THE SEC TOURNAMEN	
(115-69)	vs. Arizona State	11/28/16	-20 (85-65)	ALABAMA	1/26/21	Margin (Score)	Opponent	Date
(78-39)	vs. West Virginia	3/26/15	-15 (88-73)	ARKANSAS	2/7/23	-16 (64-48)	vs. Vanderbilt	3/15/13
(83-44)	vs. UCLA	12/20/14	-12 (76-64)	RICHMOND	11/29/20	-7 (80-73)	vs. Vanderbilt	3/10/23
(85-47)	vs. Penn State	11/19/11	-12 (83-71)	TEXAS A&M	1/12/13	-7 (69-62)	vs. Tennessee	3/12/22
(79-44)	vs. Abilene Christian	3/21/19	-11 (103-92)	TENNESSEE	2/3/24	-7 (71-64)	vs. Vanderbilt	3/11/12
(72-40)	vs. Kansas	11/18/14	-11 (82-71)	TENNESSEE	2/6/21	-4 (82-78)	vs. Tennessee	3/16/19
(90-60)	vs. Wake Forest	3/20/10	-10 (69-59)	FLORIDA	2/15/14	-1 (74-73)	vs. Mississippi State	3/11/21
(98-69)	vs. North Carolina	12/18/21	-9 (77-68)	KANSAS	1/28/23	-1 (61-60)	vs. Florida	3/16/14
(100-71)	vs. ETSU	3/18/10	-9 (64-55)	BAYLOR	12/1/13	1 (01 00)		0, 10, 14
(74-45)	vs. Tennessee	3/13/10	-8 (81-73)	TENNESSEE	3/7/20	LOSS MARCING	IN THE NCAA TOURNAM	ENT
(74-45) (85-57)	vs. Stony Brook	3/13/10	0 (01-10)	LININLJJLL	5/1/20	Margin (Score)	Opponent	Date
(10-57)	VS. SLOTTY DIOUK	3/1//10	LOSS MARGINS I	N SEC PLAY		-7 (71-64)	vs. Wisconsin	4/4/15
	IN IN RUPP ARENA IN TH	FSEC	Margin (Score)	Opponent	Date	-7 (71-64) -7 (73-66)	vs. West Virginia	3/27/10
	Opponent	Date	-30 (85-55)	at Tennessee	2/16/13	-6 (75-69)	vs. Kansas State	3/19/23
gin (Score)	MISSOURI	1/13/15	-26 (78-52)	at Alabama	1/7/23	-6 (85-79)	vs. Saint Peter's	3/17/22
gin (Score) (86-37)		1/3/17	-22 (88-66)	at Florida	2/4/17	-6 (77-71)	vs. Auburn	3/31/19
gin (Score) (86-37) (100-58)	TEXAS A&M		20 (05 65)	ALABAMA	1/26/21	-6 (73-67)	vs. Indiana	3/19/16
r gin (Score) (86-37) (100-58)	TEXAS A&M LSU	1/15/11	-20 (85-65)					3/7/2014
gin (Score) (86-37) (100-58) (82-44)			-19 (71-52)	at Tennessee	3/2/19	-6 (60-54)	vs. UConn	3/1/2014
rgin (Score) (86-37) (100-58) (82-44) (110-75)	LSU AUBURN	1/15/11 2/21/15	-19 (71-52)					
gin (Score) (86-37) (100-58) (82-44) (110-75) (82-48)	LSU AUBURN GEORGIA	1/15/11 2/21/15 2/9/16	-19 (71-52) -19 (84-65)	at Florida	3/18/14	-3 (61-58)	vs. Kansas State	3/22/18
gin (Score) (86-37) (100-58) (82-44) (110-75) (82-48) (88-54)	LSU AUBURN GEORGIA MISSOURI	1/15/11 2/21/15 2/9/16 1/27/16	-19 (71-52) -19 (84-65) -18 (85-67)	at Florida at LSU	3/18/14 1/5/16	-3 (61-58) -3 (65-62)	vs. Kansas State vs. North Carolina	3/22/18 3/26/17
rgin (Score) (86-37) (100-58) (82-44) (110-75) (82-48) (88-54) (77-43)	LSU AUBURN GEORGIA MISSOURI SOUTH CAROLINA	1/15/11 2/21/15 2/9/16 1/27/16 2/14/15	-19 (71-52) -19 (84-65) -18 (85-67) -17 (79-62)	at Florida at LSU at South Carolina	3/18/14 1/5/16 1/23/24	-3 (61-58)	vs. Kansas State	3/22/18
gin (Score) (86-37) (100-58) (82-44) (110-75) (82-48) (88-54)	LSU AUBURN GEORGIA MISSOURI	1/15/11 2/21/15 2/9/16 1/27/16	-19 (71-52) -19 (84-65) -18 (85-67)	at Florida at LSU	3/18/14 1/5/16	-3 (61-58) -3 (65-62)	vs. Kansas State vs. North Carolina	3/22/18 3/26/17

ROB **DILLINGHAM**

Fr. | Guard | 6-3 | 176 | Hickory, N.C. | Overtime Elite

		_	
2023	-24 SEASO	N/CAREEF	HIGHS
Points			
Season	35, TENNESS	EE (2/3/24)	
Career	35, TENNESS	EE (2/3/24)	
Rebounds			
Season	5, 5x, last MI	AMI (11/28	/23)
Career	5, 5x, last MI	AMI (11/28	/23)
Field Goals			
Season	14, TENNESS	EE (2/3/24)	
Career	14, TENNESS	EE (2/3/24)	
Field Goals	Attempted		
Season	20, TENNESS	EE (2/3/24)	
Career	20, TENNESS	EE (2/3/24)	
3-Point Field	d Goals		
Season	6, TENNESSE	E (2/3/24)	
Career	6, TENNESSE	E (2/3/24)	
3-Point Field	d Goals Atterr	pted	
Season	10, at Texas /	A&M (1/13	/24)
Career	10, at Texas /	A&M (1/13	/24)
Free Throws	5		
Season	8, MISSOURI	(1/9/24)	
Career	8, MISSOURI	(1/9/24)	
Free Throws	Attempted		
Season	10, MISSOUR	I (1/9/24)	
Career	10, MISSOUR	1 (1/9/24)	
Assists			
Season	9, 2x, last at V	Vanderbilt (2/6/24)
Career	9, 2x, last at V	Vanderbilt (2/6/24)
Steals			
Season	3, ILLINOIS ST	FATE (12/29	/23)
Career	3, ILLINOIS ST	FATE (12/29	/23)
Blocked Sho	ots		
Season	1, 2x last FLO	RIDA (1/31	/24)
Career	1, 2x last FLO	RIDA (1/31	/24)
Minutes Pla	yed		
Season	39, FLORIDA	(1/31/24)	
Career	39, FLORIDA	(1/31/24)	
MISCELLAN	EOUS	2023-24	CAREER*
Dunks		4	4
Double-Figu	re		
Scoring Gam		20	20
Double-Figu			
		-	-

0

0

6

0

10

3

0

17

0

8

0

0

6

0

10

3

0

17

0

1

8

Rebounding Games

Games With Double-Double

Games Led UK in Scoring

Games Led UK

in Rebounding

Games Led UK in Assists

Games Led UK in Steals

Games Led UK in Blocks

Games With 3+ Assists

Games With 3+ Blocks

Games With 3+ Steals

Games With 3+ Three-Pointers

- Had third-straight 20 point game in UK's win at Vanderbilt, also matching his career high in assists with nine
- Named the Associated Press National Player of the Week and the SEC Freshman of the Week after he put up a career-high 35 points at home vs. Tennessee, connecting on 14 field goals and six threes while also leading team with two steals
- Has scored in double figures in 19 games this season
- Recorded third 20-point game of the season at home vs. Florida
- Notched 23 points in only 19 minutes in win vs. Missouri, making 6 of 7 from the field, 3 of 3 on 3-pointers, and 8-10 free throws
- Had a team-best 17 points in win vs. top-10 UNC, with 12 of his points coming in the second half
- Scored 20 points while handing out seven assists and grabbing four boards against Stonehill
- Went for 18 points, including 4 of 5 from deep, to go along with three assists, two steals and two boards against Kansas
- Led the Cats with 17 points and added three assists and a pair of steals in the season-opener against New Mexico State
- Ranked as high as No. 13 by 247Sports in the 2023 recruiting class
- Averaged 14.7 points and 4.9 assists per game during his senior season with Overtime Elite
- 2021 FIBA Americas U16 Championship MVP, averaging 15.7 points and 6.2 assists in more than 20 minutes per game

Opponent	Date	GS	Min	FG-A	Pct.	3FG-A	Pct.	FT-A	Pct.	Off-Def-Tot	PF	Ast	то	Blk	Stl	Pts
NEW MEXICO ST.	11/6		19	6-11	.545	2-6	.333	3-3	1.000	0-5-5	2	3	0	0	2	17
A&M-COMMERCE	11/10	*	30	4-13	.308	1-6	.167	3-4	.750	1-4-5	2	4	1	0	1	12
vs. Kansas	11/14		16	6-12	.500	4-5	.800	2-2	1.000	0-2-2	5	3	2	0	2	18
STONEHILL	11/17		24	7-10	.700	3-6	.500	3-4	.750	0-4-4	0	7	3	0	2	20
ST. JOSEPH'S	11/20		26	5-10	.500	2-3	.667	1-2	.500	0-5-5	1	6	1	0	1	13
MARSHALL	11/24		25	7-8	.875	2-2	1.000	0-1	.000	1-4-5	2	8	2	0	1	16
MIAMI	11/28		22	5-12	.417	2-2	1.000	0-0	.000	0-5-5	4	9	0	0	2	12
UNC WILMINGTON	12/2		24	1-9	.111	0-2	.000	0-0	.000	1-3-4	4	3	4	0	1	2
vs. Penn	12/9		22	6-14	.429	3-5	.600	2-3	.667	0-3-3	0	1	3	0	2	17
vs. North Carolina	12/16		25	6-16	.375	1-6	.167	4-6	.667	0-3-3	4	1	1	0	1	17
at Louisville	12/21		21	5-9	.556	0-2	.000	2-3	.667	1-1-2	2	2	1	1	1	12
ILLINOIS STATE	12/29		22	5-10	.500	1-2	.500	5-5	1.000	0-3-3	4	7	1	0	3	16
at Florida	1/6		18	2-7	.286	0-4	.000	2-2	1.000	0-1-1	1	1	4	0	0	6
MISSOURI	1/9		19	6-7	.857	3-3	1.000	8-10	.800	0-2-2	4	2	3	0	2	23
at Texas A&M	1/13		24	6-15	.400	3-10	.300	0-0	.000	0-0-0	3	4	2	0	1	15
MISSISSIPPI ST.	1/17		27	5-12	.417	1-5	.200	5-7	.714	0-4-4	1	4	2	0	0	16
GEORGIA	1/20		17	1-6	.167	0-3	.000	0-0	.000	0-1-1	4	2	3	0	1	2
at South Carolina	1/23		26	7-14	.500	1-4	.250	1-1	1.000	0-2-2	2	2	1	0	1	16
at Arkansas	1/27		DNP -	Illness												
FLORIDA	1/31		39	8-17	.471	3-8	.375	1-2	.500	0-4-4	2	4	2	1	0	20
TENNESSEE	2/3		27	14-20	.700	6-8	.750	1-3	.333	0-1-1	5	4	1	0	2	35
at Vanderbilt	2/6		30	7-12	.583	4-5	.800	2-2	1.000	0-3-3	2	9	1	0	0	20
GONZAGA	2/10		18	2-6	.333	2-3	.667	0-0	.000	0-2-2	0	3	1	0	1	6
OLE MISS	2/13		20	4-7	.571	2-3	.667	0-0	.000	0-4-4	3	4	3	0	0	10
at Auburn	2/17		18	4-9	.444	1-2	.500	2-5	.400	0-2-2	4	3	4	0	1	11

							Caree	r Stat	istics							
Year	GP-GS	Min-Avg	FG-FGA	Pct	3FG-FGA	Pct	FT-FTA	Pct	Off-Def-Tot-Avg	PF-FO	Ast	то	Blk	Stl	Pts	Avg
2023-24	24-1	559-23.3	129-266	.485	47-105	.448	47-65	.723	4-68-72-3.0	61-2	96	46	2	28	352	14.7
Career	24-1	559-23.3	129-266	.485	47-105	.448	47-65	.723	4-68-72-3.0	61-2	96	46	2	28	352	14.7



JUSTIN EDWARDS Fr. | Guard | 6-8 | 203 | Philadelphia | Imhotep Institute Charter HS

2023-24 SEASON/CAREER HIGHS Points Season 17, at Vanderbilt (2/6/24) Career 17, at Vanderbilt (2/6/24) Rebounds 7, 2x, last at Louisville (12/21/23) Season Career 7, 2x, last at Louisville (12/21/23) Field Goals Season 6, 2x, last at Louisville (12/21/23) Career 6, 2x, last at Louisville (12/21/23) Field Goals Attempted Season 14, UNC WILMINGTON (12/2/23) 14, UNC WILMINGTON (12/2/23) Career 3-Point Field Goals 3, MARSHALL (11/24/23) Season 3, MARSHALL (11/24/23) Career 3-Point Field Goals Attempted 5, 2x, last UNCW (12/2/23) Season Career 5, 2x, last UNCW (12/2/23) Free Throws 6, at Vanderbilt (2/6/24) Season Career 6, at Vanderbilt (2/6/24) Free Throws Attempted 6, at Vanderbilt (2/6/24) Season 6, at Vanderbilt (2/6/24) Career Assists 3, at Vanderbilt (2/6/24) Season 3, at Vanderbilt (2/6/24) Career Steals 2, 8x, last OLE MISS (2/13/24) Season Career 2, 8x, last OLE MISS (2/13/24) Blocked Shots 1. 6x. last at Texas A&M (1/13/24) Season 1, 6x, last at Texas A&M (1/13/24) Career Minutes Played 33, A&M-COMMERCE (11/10/23) Season Career 33, A&M-COMMERCE (11/10/23) MISCELLANEOUS 2023-24 CAREED*

MISCELLANEOUS	2023-24	CAREER*
Dunks	16	16
Double-Figure		
Scoring Games	9	9
Double-Figure		
Rebounding Games	0	0
Games With		
Double-Double	0	0
Games Led UK		
in Scoring	0	0
Games Led UK		
in Rebounding	3	3
Games Led UK		
in Assists	0	0
Games Led UK		
in Steals	3	3
Games Led UK		
in Blocks	1	1
Games With		
3+ Assists	1	1
Games With		
3+ Blocks	0	0
Games With		
3+ Steals	0	0
Games With		
3+ Three-Pointers	1	1

- Pitched in 12 points vs. Ole Miss, his second game scoring in double figures in SEC play. He also generated a pair of steals for the third straight game
- Played 29 minutes, scoring eight points and grabbing a team-high-tying five rebounds vs. Gonzaga
- Breakout game at Vanderbilt, scoring a career-high 17 points to go along with a career-best three assists. First SEC contest scoring in double-figures
- Scored seven points vs. Tennessee at home
- Had 13 points at Louisville with a season-high seven rebounds and two steals
- stealsHit a season-best three 3s against Marshall with a block and 10 points
- Had 16 points and seven rebounds vs. A&M-Commerce and hit two 3s with 12 points against St. Joe's
- Posted 12 points, five boards and a pair of steals in his collegiate debut against New Mexico State
 - Ranked as high as No. 3 overall in the recruiting rankings
 - Averaged 17.9 points and 7.5 rebounds per game for nationally ranked Imhotep en route to a state title as a senior
 - Mother, Ebony Twiggs, played college basketball at Cheyney University and had a pro career in Portugal. She was also named the MVP of the Philadelphia Public League championship game 23 years before her son was tabbed the MVP of the boy's event

Opponent	Date	GS	Min	FG-A	Pct.	3FG-A	Pct.	FT-A	Pct.	Off-Def-Tot	PF	Ast	то	Blk	Stl	Pts
NEW MEXICO ST.	11/6	*	28	5-11	.455	2-5	.400	0-0	.000	1-4-5	3	1	3	0	2	12
A&M-COMMERCE	11/10	*	33	6-10	.600	0-3	.000	4-4	1.000	3-4-7	1	1	0	0	0	16
vs. Kansas	11/14	*	29	0-6	.000	0-3	.000	1-2	.600	1-3-4	2	2	2	1	0	1
STONEHILL	11/17	*	23	4-8	.500	0-3	.000	1-2	.500	1-4-5	1	1	2	1	0	9
ST. JOSEPH'S	11/20	*	28	4-6	.667	2-3	.667	2-2	1.000	1-2-3	1	1	0	1	1	12
MARSHALL	11/24	*	21	3-6	.500	3-4	.750	1-2	.500	0-2-2	2	0	0	1	1	10
MIAMI	11/28	*	28	5-7	.714	0-1	.000	1-3	.333	2-1-3	3	0	0	0	2	11
UNC WILMINGTON	12/2	*	32	4-14	.286	0-5	.000	3-4	.750	4-2-6	3	2	2	1	2	11
vs. Penn	12/9	*	14	3-5	.600	0-0	.000	0-0	.000	1-2-3	4	0	0	0	0	6
vs. North Carolina	12/16	*	12	3-9	.333	0-1	.000	2-2	1.000	4-2-6	0	1	1	0	0	8
at Louisville	12/21	*	24	6-10	.600	1-3	.333	0-0	.000	3-4-7	4	1	2	0	2	13
ILLINOIS STATE	12/29	*	21	4-8	.500	1-4	.250	0-0	.000	1-3-4	2	2	1	0	2	9
at Florida	1/6	*	18	3-6	.500	0-0	.000	0-0	.000	0-2-2	3	0	0	0	1	6
MISSOURI	1/9	*	20	2-7	.286	0-3	.000	0-1	.000	1-1-2	3	0	1	0	1	4
MISSISSIPPI ST.	1/17	*	16	1-3	.333	0-1	.000	0-0	.000	1-1-2	0	2	2	0	0	2
GEORGIA	1/21	*	13	2-6	.333	2-4	.500	0-0	.000	0-3-3	5	0	0	0	0	6
at South Carolina	1/23	*	23	0-1	.000	0-0	.000	2-2	1.000	0-2-2	2	0	1	0	0	2
at Arkansas	1/27		9	0-1	.000	0-0	.000	0-0	.000	0-1-1	1	1	1	0	0	0
FLORIDA	1/31		DNP -	Injury (l	eg)											
TENNESSEE	2/3	*	18	3-8	.375	1-4	.250	0-0	.000	0-4-4	4	0	0	0	0	7
at Vanderbilt	2/6	*	20	5-10	.500	1-3	.333	6-6	1.000	0-0-0	3	3	1	0	2	17
GONZAGA	2/10	*	29	3-8	.375	1-3	.333	1-2	.500	1-4-5	1	0	0	0	2	8
OLE MISS	2/13	*	24	4-7	.571	0-1	.000	4-5	.800	1-1-2	2	1	2	0	2	12
at Auburn	2/17	*	18	2-3	.667	0-1	.000	0-0	.000	2-1-3	5	0	1	0	0	4

	Career Statistics															
Year	GP-GS	Min-Avg	FG-FGA	Pct	3FG-FGA	Pct	FT-FTA	Pct	Off-Def-Tot-Avg	PF-FO	Ast	то	Blk	Stl	Pts	Avg
2023-24	24-23	523-21.8	75-166	.452	16-57	.281	28-37	.757	30-55-85-3.5	55-2	20	22	6	21	194	8.1
Career	24-23	523-21.8	75-166	.452	16-57	.281	28-37	.757	30-55-85-3.5	55-2	20	22	6	21	194	8.1





AARON BRADSHAW

Fr. | Forward | 7-1 | 226 | Rahway, N.J. | Camden HS

2023	-24 Season/Career Highs
Points	
Season	17, vs. Penn (12/9/23)
Career	17, vs. Penn (12/9/23)
Rebounds	
Season	11, vs. Penn (12/9/23)
Career	11, vs. Penn (12/9/23)
Field Goals	
Season	7, vs. Penn (12/9/23)
Career	7, vs. Penn (12/9/23)
Field Goals	
Season	12, vs. Penn (12/9/23)
Career	12, vs. Penn (12/9/23)
3-Point Field	
Season	1, 3x, last at Florida (1/6/24)
Career	1, 3x, last at Florida (1/6/24)
3-Point Field	d Goals Attempted
Season	2, 3x, last MISS. ST. (1/18/24)
Career	2, 3x, last MISS. ST. (1/18/24)
Free Throws	5
Season	4, at Vanderbilt (2/6/24)
Career	4, at Vanderbilt (2/6/24)
Free Throws	Attempted
Season	6, at Florida (1/6/24)
Career	6, at Florida (1/6/24)
Assists	
Season	2, at Texas A&M (1/13/24)
Career	2, at Texas A&M (1/13/24)
Steals	
Season	2, 3x, last MISS. ST. (1/18/24)
Career	2, 3x, last MISS ST. (1/18/24)
Blocked Sho	vts
Season	3, vs. Penn (12/9/23)
Career	3, vs. Penn (12/9/23)
Minutes Pla	yed
Season	30, MISSOURI (1/9/24)
Career	30, MISSOURI (1/9/24)
MISCELLAN	EQUS 2023-24 CARFER*

MISCELLANEOUS	2023-24	CAREER*
Dunks	15	15
Double-Figure		
Scoring Games	6	6
Double-Figure		
Rebounding Games	1	1
Games With		
Double-Double	1	1
Games Led UK		
in Scoring	1	1
Games Led UK		
in Rebounding	5	5
Games Led UK		
in Assists	0	0
Games Led UK		
in Steals	3	3
Games Led UK		
in Blocks	3	3
Games With		
3+ Assists	0	0
Games With		
3+ Blocks	1	1
Games With		
3+ Steals	0	0
Games With		
3+ Three-Pointers	0	0

- Tallied 12 points at Vanderbilt, his most in an SEC game, while adding seven rebounds in 19 minutes of action
- Scored 11 points in win over Mississippi State
- Had two steals at Florida and finished the game strong with a big block late in the game followed by a 3-pointer on the ensuing possession to give UK the lead for good with 1:27 to play; named SEC Freshman of the Week for that performance
- Made his first career start and scored 12 points vs. UNC, including hitting the game-clinching free throws. He also snared an offensive board and had a putback layup to help UK retake the lead with under five minutes to play
- Incredible effort in his second collegiate game vs. Penn, scoring a team-high-tying 17 points with 11 rebounds, hitting a 3 with three blocks in 29 minutes
- Saw his first game action of the season vs. UNCW, playing 13 minutes and recording a dunk, two rebounds and a block
- Missed the first seven games with a foot injury
- Ranked as high as No. 2 overall by both Rivals and 247Sports in the 2023 class
- McDonald's All American and Jordan Brand Classic representative
- NJ.com First-Team All-State as a senior
- Logged 12.1 points and 9.4 rebounds per game as a senior

Opponent	Date	GS	Min	FG-A	Pct.	3FG-A	Det	FT-A	Pct.	Off-Def-Tot	DE	Ast	то	DIL	Stl	Dto
NEW MEXICO ST.	11/6	63		Iniury (f		SFG-A	PUL.	FI-A	Ριι.	UII-Del-TOL	PF	ASI	10	DIK	30	FLS
A&M-COMMERCE	11/10			Injury (f	,											
	11/10			, , ,	,											
vs. Kansas	/			Injury (f	,											
STONEHILL	11/17			Injury (f	,											
ST. JOSEPH'S	11/20			Injury (f	,											
MARSHALL	11/24			Injury (f												
MIAMI	11/28		DNP -	Injury (f	oot)											
UNC WILMINGTON	12/2		13	1-1	1.000	0-0	.000	1-2	.500	0-2-2	0	0	0	1	0	3
vs. Penn	12/9		29	7-12	.583	1-2	.500	2-4	.500	5-6-11	3	0	0	3	1	17
vs. North Carolina	12/16	*	21	4-6	.667	1-1	1.000	3-5	.600	3-0-3	4	0	2	0	2	12
at Louisville	12/21	*	21	1-2	.500	0-0	.000	0-0	.000	3-1-4	4	0	1	1	0	2
ILLINOIS STATE	12/29	*	15	1-4	.250	0-0	.000	0-0	.000	1-0-1	3	0	0	1	0	2
at Florida	1/6	*	25	3-7	.429	1-2	.500	3-6	.500	2-5-7	1	0	0	1	2	10
MISSOURI	1/9	*	30	5-9	.556	0-1	.000	0-0	.500	0-6-6	3	1	1	0	0	10
at Texas A&M	1/13	*	6	0-1	.000	0-1	.000	0-0	.000	1-0-1	4	2	0	0	0	0
MISSISSIPPI ST.	1/17	*	25	5-8	.625	0-2	.000	1-2	.500	2-4-6	3	0	1	2	2	11
GEORGIA	1/20	*	21	2-3	.667	0-0	.000	2-2	1.000	0-3-3	1	0	1	0	1	6
at South Carolina	1/23	*	22	2-3	.667	0-1	.000	0-0	.000	3-5-8	3	0	0	1	0	4
at Arkansas	1/27	*	12	0-1	.000	0-0	.000	0-0	.000	1-2-3	3	1	0	0	0	0
FLORIDA	1/31		9	1-2	.500	0-0	.000	0-0	.000	0-0-0	1	0	0	1	0	2
TENNESSEE	2/3		16	1-2	.500	0-0	.000	0-2	.000	3-3-6	3	0	0	0	0	2
at Vanderbilt	2/6		19	4-7	.571	0-1	.000	4-4	1.000	3-4-7	1	0	0	0	0	12
GONZAGA	2/10		11	1-2	.500	0-1	.000	1-2	.500	2-0-2	4	0	0	0	0	3
OLE MISS	2/13		13	2-2	1.000	0-0	.000	0-1	.000	1-1-2	0	0	0	2	0	4
at Auburn	2/17		3	0-0	.000	0-0	.000	0-0	.000	0-0-0	0	0	0	1	0	0

							Career Statistics												
Year	GP-GS	Min-Avg	FG-FGA	Pct	3FG-FGA	Pct	FT-FTA	Pct	Off-Def-Tot-Avg	PF-FO	Ast	то	Blk	Stl	Pts	Avg			
2023-24	18-10	310-17.2	40-72	.556	3-12	.250	17-30	.567	30-42-72-4.0	41-0	4	6	14	8	100	5.6			
Career	18-10	310-17.2	40-72	.556	3-12	.250	17-30	.567	30-42-72-4.0	41-0	4	6	14	8	100	5.6			



ADOU THIERO So. | Guard | 6-8 | 222 | Pittsburgh | Quaker Valley HS

202	3-24 Season/Career Highs
Points	
Season	16, vs. Kansas (11/14/23)
Career	16, vs. Kansas (11/14/23)
Rebounds	
Season	13, vs. Kansas (11/14/23)
Career	13, vs. Kansas (11/14/23)
Field Goal	S
Season	6, GONZAGA (2/10/24)
Career	6, GONZAGA (2/10/24)
Field Goal	s Attempted
Season	11, GONZAGA (2/10/24)
Career	11, GONZAGA (2/10/24)
3-Point Fi	eld Goals
Season	1, 5x, last GONZAGA (2/10/24)
Career	1, 8x, last GONZAGA (2/10/24)
3-Point Fi	eld Goals Attempted
Season	3, vs. Kansas (11/14/23)
Career	3, vs. Kansas (11/14/23)
Free Thro	ws
Season	7, TENNESSEE (2/3/24)
Career	7, TENNESSEE (2/3/24)
Free Thro	ws Attempted
Season	8, TENNESSEE (2/3/24)
Career	8, TENNESSEE (2/3/24)
Assists	
Season	3, 2x, last TENNESSEE (2/3/24)
Career	3, 2x, last TENNESSEE (2/3/24)
Steals	
Season	3, ST. JOE'S (11/20/23)
Career	3, ST. JOE'S (11/20/23)
Blocked S	hots
Season	4, vs. North Carolina (12/16/23)
Career	4, vs. North Carolina (12/16/23)
Minutes P	layed
Season	33, at Auburn (2/17/24)
Career	33, at Auburn (2/17/24)

MISCELLANEOUS	2023-24	CAREER*
Dunks	13	15
Double-Figure		
Scoring Games	3	3
Double-Figure		
Rebounding Games	1	1
Games With		
Double-Double	1	1
Games Led UK		
in Scoring	0	0
Games Led UK		
in Rebounding	6	6
Games Led UK		
in Assists	0	0
Games Led UK		
in Steals	0	4
Games Led UK		
in Blocks	4	7
Games With		
3+ Assists	2	2
Games With		
3+ Blocks	2	2
Games With		
3+ Steals	1	1
Games With		
3+ Three-Pointers	0	0

- Played a career-high 33 minutes in road win at Auburn, scoring 14 points and grabbung eight rebounds
- Scored 15 points, snarred five boards and had three blocks, while playing a career-high 32 minutes vs. Gonzaga
- Scored nine points, hitting a career-high seven free throws vs. Tennessee
- Returned to the court at Arkansas, making his ninth start of the season
- Scored seven points with four rebounds and a block at UofL
- Career-high three assists vs. Miami with nine points and a team-best six rebounds
- Set a new career high in steals and minutes vs. St. Joe's with three swipes and 31 minutes played
- Posted first career double-double with a career highs in points (16) and rebounds (13) in a career-high 31 minutes against No. 1 Kansas
- In his first collegiate start, generated five points and a career-high seven boards vs. New Mexico State
- Averaged 7.5 points, 5.8 rebounds and 1.3 blocks per game during the summer's GLOBL JAM
- Notched averages of 2.3 points and 1.9 rebounds per game in 20 appearances as a freshman last year
- Had season highs of seven points and five rebounds in 24 minutes in a critical road victory at Arkansas
- Averaged 23.3 points, 10.3 rebounds, 5.9 assists, 3.9 steals and 2.3 blocks per game and directed Quaker Valley to a 27-1 record and a 14-0 mark in league play as a senior in high school
- Finished his high school career with 1,624 career points which ranked as the third most in team history
- Father, Almamy, played for John Calipari at Memphis

Opponent	Date	GS	Min	FG-A	Pct.	3FG-A	Pct.	FT-A	Pct.	Off-Def-Tot	PF	Ast	то	Blk	Stl	Pts
NEW MEXICO ST.	11/6	*	20	1-3	.333	0-1	.000	3-5	.600	1-6-7	2	0	1	1	0	5
A&M-COMMERCE	11/10		DNP -	Injury (c	oncussi	on protoc	ol)									
vs. Kansas	11/14	*	31	5-10	.500	1-3	.333	5-6	.833	6-7-13	2	1	1	0	0	16
STONEHILL	11/17	*	27	2-4	.500	0-0	.000	2-2	1.000	1-4-5	0	0	0	1	0	6
ST. JOSEPH'S	11/20	*	31	3-6	.500	0-1	.000	1-4	.250	0-5-5	2	0	0	0	3	7
MARSHALL	11/24	*	23	3-6	.500	0-1	.000	0-0	.000	3-4-7	3	2	2	2	2	6
MIAMI	11/28	*	28	4-5	.800	0-0	.000	1-1	1.000	1-5-6	3	3	2	1	0	9
UNC WILMINGTON	12/2	*	25	2-4	.500	0-0	.000	3-3	1.000	1-5-6	3	0	0	1	0	7
vs. Penn	12/9	*	15	3-5	.600	0-0	.000	0-0	.000	2-0-2	1	0	1	0	2	6
vs. North Carolina	12/16		17	2-4	.500	1-2	.000	2-2	1.000	0-1-1	3	2	1	4	0	7
at Louisville	12/21		13	2-4	.500	1-2	.500	2-2	1.000	1-3-4	1	0	1	1	0	7
ILLINOIS STATE																
at Florida	1/6		DNP -	Injury (g	eneral s	oreness)										
MISSOURI	1/9		DNP -	Injury (g	eneral s	oreness)										
at Texas A&M	1/13		DNP -	Injury (g	eneral s	oreness)										
MISSISSIPPI ST.	1/17		DNP -	Injury (g	eneral s	oreness)										
GEORGIA	1/20		DNP -	Injury (g	eneral s	oreness)										
at South Carolina	1/23		DNP -	Injury (g	eneral s	oreness)										
at Arkansas	1/27	*	12	0-5	.000	0-0	.000	1-2	.500	3-3-6	3	0	0	1	0	1
FLORIDA	1/31	*	15	3-4	.750	1-1	1.000	0-1	.000	1-1-2	2	1	0	1	1	7
TENNESSEE	2/3		23	1-3	.333	0-1	.000	7-8	.875	2-4-6	3	3	0	0	0	9
at Vandebilt	2/6	*	18	2-5	.400	0-0	.000	0-0	.000	1-3-4	1	2	0	0	1	4
GONZAGA	2/10	*	32	6-11	.545	1-2	.500	2-2	1.000	4-1-5	2	2	1	3	1	15
OLE MISS	2/13		21	1-4	.250	0-0	.000	2-2	1.000	0-5-5	2	1	0	0	1	4
at Auburn	2/17	*	33	4-8	.500	0-0	.000	6-6	1.000	0-8-8	3	1	2	0	0	14

Career Statistics																
Year	GP-GS	Min-Avg	FG-FGA	Pct	3FG-FGA	Pct	FT-FTA	Pct	Off-Def-Tot-Avg	PF-FO	Ast	то	Blk	Stl	Pts	Avg
2022-23	20-0	190-9.5	10-29	.345	3-9	.333	2333	.697	16-21-37-1.9	26-0	8	13	6	9	46	2.3
2023-24	17-13	384-22.6	44-91	.484	5-14	.357	37-46	.804	27-65-92-5.4	36-0	18	12	16	11	130	7.6
Career	37-13	575-15.5	54-120	.450	8-23	.348	60-79	.759	43-86-129-3.5	62-0	26	25	22	20	176	4.8



Gr. | Forward | 6-9 | 231 | Pittsburgh | West Virginia University

2022	
	-24 Season/Career Highs*
Points	
Season	23, GEORGIA (1/20/24)
Career	37, at La Salle (12/15/20)
Rebounds	
Season	14, MISSOURI (1/9/24)
Career	19, at Fordham (2/22/20)
Field Goals	
Season	8, 3x, last GEORGIA (1/20/24)
Career	13, 3x, last at La Salle (12/15/20)
Field Goals	Attempted
Season	15, 2x, last MARSHALL (11/24/23)
Career	22, DAYTON (2/15/20)
3-Point Fie	ld Goals
Season	4, 2x, last at Louisville (12/21/23)
Career	6, vs. Rhode Island (3/7/20)
3-Point Fie	ld Goals Attempted
Season	10, ST. JOE'S (11/20/23)
Career	10, ST. JOE'S (11/20/23)
Free Throv	vs
Season	6, 3x, last GEORGIA (1/20/24)
Career	10, GEORGE MASON (12/30/20)
Free Throv	vs Attempted
Season	8, UNCW (12/2/23)
Career	14, at La Salle (12/16/20)
Assists	
Season	7, MIAMI (11/28/23)
Career	7, MIAMI (11/28/23)
Steals	
Season	3, A&M-COMMERCE (11/10/23)
Career	4, vs. Texas Tech (3/8/23)
Blocked Sh	
Season	4, ST. JOE'S (11/20/23)
Career	4, ST. JOE'S (11/20/23)
Minutes Pl	aved
Season	44, at Texas A&M (1/13/24)
Career	44, at Texas A&M (1/13/24)
MISCEL	LANEOUS 2023-24 CAREER

MISCELLANEOUS	2023-24	CAREE
Dunke	4	20

Dunks	4	38
Double-Figure		
Scoring Games	13	84
Double-Figure		
Rebounding Games	6	17
Games With		
Double-Double	4	15
Games Led Team		
in Scoring	2	36
Games Led Team		
in Rebounding	10	48
Games Led Team		
in Assists	3	16
Games Led Team		
in Steals	3	25
Games Led Team		
in Blocks	7	53
Games With		
3+ Assists	14	37
Games With		
3+ Blocks	2	8
Games With		
3+ Steals	1	6
Games With		
3+ Three-Pointers	3	12
*includes WVU/UT/UMa	ss statistic	5

- After missing two games with a back injury, he returned vs. Ole Miss but exited in second half with a left shoulder injury and missed the Auburn game
- Up to 68 assists this season, the most of his collegiate career
- Had fourth double-double of season in win at Arkansas
- Season-high 23 points in win vs. Georgia
- Scored 20 points and 14 rebounds vs. Missouri, UK's first 20-10 game of the season
- UK is 10-1 this season when he scores at least 12 points
- Incredible game vs. UofL with 18 points and team-best 12 rebounds for his first double-double at Kentucky, hitting four 3s in the effort
- Scored 14 points with a career-best seven assists vs. Miami
- Led UK in scoring against St. Joe's with 22 points, hitting a season-best four 3-pointers, including two in overtime to help UK seal the victory
- Notched 18 points, eight rebounds and a team-high three steals in the win over A&M-Commerce
- Graduate student who has amassed more than 1,300 career points and more than 550 career rebounds
- A-10 First-Team player as a sophomore where he averaged a team-best 18.8 points and 7.2 rebounds at UMass
- Was the A-10 Rookie of the Year as a freshman with the Minutemen averaging 17.7 points and 7.2 rebounds per game

Game-By-Game Statistics

Opponent	Date	GS	Min	FG-A	Pct.	3FG-A	Pct.	FT-A	Pct.	Off-Def-Tot	PF	Ast	то	Blk	Stl	Pts
NEW MEXICO ST.	11/6	*	35	3-8	.375	0-3	.000	3-4	.750	3-6-9	1	5	0	0	1	9
A&M-COMMERCE	11/10	*	32	8-11	.727	1-2	.500	1-1	1.000	2-6-8	0	1	0	1	3	18
vs. Kansas	11/14	*	39	2-4	.500	1-1	1.000	3-7	.429	2-4-6	4	3	0	2	2	8
STONEHILL	11/17	*	31	7-9	.778	1-1	1.000	0-0	.000	1-3-4	2	4	2	0	2	15
ST. JOSEPH'S	11/20	*	41	7-15	.467	4-10	.400	4-6	.667	3-3-6	2	4	0	4	1	22
MARSHALL	11/24	*	28	8-15	.533	1-4	.250	1-1	1.000	1-3-4	3	4	1	1	1	18
MIAMI	11/28	*	33	5-8	.625	1-4	.250	3-4	.750	1-4-5	4	7	3	2	1	14
UNC WILMINGTON	12/2	*	36	2-5	.400	1-2	.500	6-8	.750	0-6-6	4	3	2	1	0	11
vs. Penn	12/9	*	36	2-7	.286	0-2	.000	0-0	.000	0-9-9	2	4	3	1	0	4
vs. North Carolina	12/16	*	32	3-5	.600	1-3	.333	1-2	.500	2-3-5	2	2	2	0	0	8
at Louisville	12/21	*	30	7-13	.538	4-7	.571	0-0	.000	2-10-12	3	1	2	3	2	18
ILLINOIS STATE	12/29	*	29	2-4	.500	1-3	.333	3-4	.750	1-10-11	2	4	0	1	0	8
at Florida	1/6	*	35	5-12	.417	0-2	.000	2-3	.667	1-9-10	3	0	1	0	2	12
MISSOURI	1/9	*	40	6-11	.545	2-6	.333	6-6	1.000	2-12-14	2	3	2	2	0	20
at Texas A&M	1/13	*	44	3-13	.231	1-6	.167	1-2	.500	8-5-13	2	6	3	1	0	8
MISSISSIPPI ST.	1/17	*	28	5-5	1.000	1-1	1.000	4-4	1.000	1-2-3	2	3	1	1	0	15
GEORGIA	1/20	*	28	8-10	.800	1-2	.500	6-7	.857	1-4-5	3	4	1	1	0	23
at South Carolina	1/23	*	34	5-8	.625	1-1	1.000	2-2	1.000	2-3-5	3	2	2	2	0	13
at Arkansas	1/27	*	33	3-10	.300	3-6	.500	1-2	.500	1-10-11	3	2	1	1	2	10
FLORIDA	1/31	*	38	2-10	.200	0-5	.000	1-2	.500	2-7-9	3	3	1	1	1	5
TENNESSEE	2/3	*	24	0-3	.000	0-2	.000	0-1	.000	2-3-5	1	1	1	0	0	0
at Vanderbilt	2/6		DNP -	Injury (b	ack)											
GONZAGA	2/10		DNP -	Injury (b	ack)											
OLE MISS	2/13	*	21	2-5	.400	0-2	.000	1-1	1.000	1-5-6	3	2	2	0	0	5
at Auburn	2/17		DNP -	Injury (s	houlder)											

							Curee	Jul	.131113							
Year	GP-GS	Min-Avg	FG-FGA	Pct	3FG-FGA	Pct	FT-FTA	Pct	Off-Def-Tot-Avg	PF-FO	Ast	то	Blk	Stl	Pts	Avg
2019-20	31-31	955-30.8	206-428	.481	37-112	.330	99-136	.728	45-177-222-7.2	93-3	58	101	32	31	548	17.7
2020-21	13-12	419-32.2	83-160	.519	15-40	.375	63-82	.768	18-75-93-7.2	35-0	29	28	20	16	244	18.8
2021-22	24-17	447-18.6	77-161	.478	15-46	.326	40-50	.800	30-65-95-4.0	41-0	32	35	16	17	209	8.7
2022-23	34-32	1019-30.0	143-304	.470	36-99	.364	75-95	.789	45-142-187-5.5	91-2	61	73	21	28	397	11.7
2023-24	22-22	728-33.1	95-191	.497	25-75	.333	49-67	.731	39-127-166-7.5	54-0	68	30	25	18	264	12.0
TOTAL	124-11	4 3573-28.8	604-1244	.486	128-372	.344	326-430	.758	177-586-763-6.2	314-5	248	267	114	110	1662	13.4

Career Statistics



ANTONIO REEVES Sr. | Guard | 6-6 | 195 | Chicago | Illinois State University

2023-24 SEASON/CAREER HIGHS* Points 30, at Louisville (12/21/23) Season Career 37, at Arkansas (3/4/23) Rebounds 8, vs. Kansas (11/14/23) Season 10, UTSA (12/21/21) Career Field Goals 10, 2x, last ILLINOIS ST. (12/29/23) Season Career 13. VALPARAISO (2/9/22) Field Goals Attempted 25, vs. Kansas (11/14/23) Season 25. vs. Kansas (11/14/23) Career 3-Point Field Goals 6, at Vanderbilt (2/6/24) Season 6, 4x, last at Vanderbilt (2/6/24) Career 3-Point Field Goals Attempted 17, vs. Kansas (11/14/23) Season 17, vs. Kansas (11/14/23) Career Free Throws 9, MISSISSIPPI ST. (1/17/24) Season Career 11, at Arkansas (3/4/23) Free Throws Attempted 9, MISSISSIPPI ST. (1/17/24) Season 11, at Arkansas (3/4/23) Career Assists 4, 2x, last GEORGIA (1/20/24) Season 5, 2x, last vs. SOUTHERN ILLINOIS (2/5/22) Career Steals 2, 3x, last at Arkansas (1/27/24) Season Career 3, 5x, last LOYOLA CHICAGO (2/21/22) Blocked Shots Season 1, 5x, last at Vanderbilt (2/6/24) Career 3, 2x, last UNI (3/4/22) Minutes Played

46, at Eastern Michigan (11/12/21) MISCELLANEOUS 2023-24 CAPEED

38, MIAMI (11/24/23)

Season

Career

MISCELLANEOUS	2023-24	LAREER
Dunks	7	25
Double-Figure		
Scoring Games	24	110
Double-Figure		
Rebounding Games	0	1
Games With		
Double-Double	0	1
Games Led Team		
in Scoring	11	58
Games Led Team		
in Rebounding	3	9
Games Led Team		
in Assists	0	8
Games Led Team		
in Steals	1	23
Games Led Team		
in Blocks	2	9
Games With		
3+ Assists	6	24
Games With		
3+ Blocks	0	1
Games With		
3+ Steals	0	5
Games With		
3+ Three-Pointers	12	48
*includes Illinois State st	atistics	

- Wooden Award Late Season Watch List, Naismith Trophy Watch List
- Jerry West Award Top 10 for the nation's best shooting guard
- Team's leading scorer at 19.5 points per game
- Scored in double figures in every game but one this season
- Nearing 1,000 career points as a Wildcat. Needs just 24 more to become the 62nd player in program history to achieve the feat
- Team-high 22 points in road win at Auburn, including 13 in second half
- Led team in both scoring and rebounding for first time this season at home vs. Ole Miss, collecting 15 points and seven boards
- Second-straight 20-point effort, and 12th this season, at Vanderbilt with a game-high 24 points highlighted by six made 3-pointers
- Had 11th 20-point game of season vs. Tennessee at home
- Crossed the 2,000-point milestone in win over Georgia, scoring 21, his ninth game with at least 20 points this season
- Led team with 27 points, and a season-high nine made free throws in win over Mississippi State
- Scored 27 points against Illinois State, hitting four 3s with six rebounds
- Scored 30 points at UofL the most by a UK player vs. UofL in the Coach Cal Era earning MVP by the **Bluegrass Sports Commission**
- Had 23 points, hitting a season-high tying 5 3s against Marshall with four rebounds
- Scored a team-high 24 points while pulling down eight boards vs. Kansas
- Was the Co-Sixth Man of the Year in the SEC a season ago

Game-By-Game Statistics

Opponent	Date	GS	Min	FG-A	Pct.	3FG-A	Pct.	FT-A	Pct.	Off-Def-Tot	PF	Ast	то	Blk	Stl	Pts
NEW MEXICO ST.	11/6	*	35	4-10	.400	2-6	.333	1-2	.500	0-2-2	0	1	1	0	2	11
A&M-COMMERCE	11/10	*	29	8-14	.571	5-8	.625	0-0	.000	0-6-6	2	2	0	0	0	21
vs. Kansas	11/14	*	34	7-25	.280	3-17	.176	7-7	1.000	3-5-8	2	1	1	0	0	24
STONEHILL	11/17	*	27	6-10	.600	3-6	.500	0-0	.000	1-4-5	0	4	2	0	0	15
ST. JOSEPH'S	11/20	*	32	7-9	.778	3-3	1.000	3-4	.750	0-5-5	0	3	0	1	0	20
MARSHALL	11/24	*	30	8-13	.615	5-7	.714	2-2	1.000	2-2-4	1	1	2	0	0	23
MIAMI	11/28	*	38	7-12	.583	1-3	.333	3-4	.750	2-3-5	1	1	1	0	1	18
UNC WILMINGTON	12/2	*	27	5-9	.556	1-2	.500	3-4	.750	0-3-3	5	0	2	0	1	14
vs. Penn	12/9	*	26	7-13	.538	2-6	.333	0-1	.000	2-1-3	2	1	1	0	0	16
vs. North Carolina	12/16	*	23	2-9	.222	1-3	.333	4-4	1.000	1-3-4	1	1	1	1	1	9
at Louisville	12/21	*	30	10-16	.625	4-5	.800	6-7	.857	1-0-1	2	2	1	0	2	30
ILLINOIS STATE	12/29	*	34	10-15	.667	4-8	.500	3-3	1.000	1-5-6	1	2	0	0	0	27
at Florida	1/6	*	27	8-16	.500	2-7	.286	1-2	.500	1-1-2	2	0	2	1	0	19
MISSOURI	1/9	*	29	3-9	.333	0-5	.000	8-8	1.000	0-6-6	3	1	1	0	1	14
at Texas A&M	1/13	*	31	7-15	.467	5-10	.500	3-4	.750	0-6-6	3	1	2	1	0	22
MISSISSIPPI ST	1/17	*	30	8-12	.667	2-5	.400	9-9	1.000	0-4-4	0	3	2	0	0	27
GEORGIA	1/20	*	37	7-12	.583	2-4	.500	5-5	1.000	1-4-5	1	4	2	0	1	21
at South Carolina	1/24	*	30	6-18	.333	1-3	.333	2-2	1.000	0-4-4	2	0	1	1	0	15
at Arkansas`	1/27	*	37	9-20	.450	4-8	.500	2-3	.667	0-4-4	2	1	3	0	2	24
FLORIDA	1/31	*	37	7-15	.467	3-5	.600	2-2	1.000	0-4-4	4	3	3	0	1	19
TENNESSEE	2/3	*	35	8-18	.444	1-5	.200	4-4	1.000	1-1-2	2	3	1	0	1	21
at Vanderbilt	2/6	*	31	9-16	.563	6-9	.667	0-0	.000	1-5-6	1	2	0	1	1	24
GONZAGA	2/10	*	31	6-13	.462	1-2	.500	4-5	.800	1-0-1	1	1	0	1	1	17
OLE MISS	2/13	*	28	6-12	.500	1-5	.200	2-2	1.000	0-7-7	2	0	2	0	0	15
at Auburn	2/17	*	34	8-20	.400	3-6	.500	3-5	.600	1-4-5	4	1	0	0	0	22

Career Statistics Pct GP-GS Min-Avg FG-FGA 3FG-FGA Pct FT-FTA Off-Def-Tot-Avg PF-FO Blk Stl Year Pct Ast то Pts Avg 2019-20 31-3 693-22.4 81-211 .384 33-105 .314 27-41 .659 15-61-76-2.5 38-0 22 30 20 222 7.2 2020-21 25-24 751-30.0 110-259 33-108 .306 58-76 .763 19-63-82-3.3 12.4 .425 36-0 36 45 6 9 311 77 2021-22 33-33 1151-34.9 237-505 .469 76-195 .390 112-137 .818 19-98-117-3.5 59-2 60 15 36 662 20.1 168-404 72-92 2022-23 34-14 948-27.9 .416 80-201 .398 .783 13-59-72-2.1 70-1 37 50 6 14 488 14.4 2023-24 25-25 784-31.3 173-351 .493 65-148 .439 77-89 .865 19 89 108 4.3 44-1 39 31 15 488 19.5 148-99 4327-29.2 769-1730 .445 287-757 .379 346-435 .795 85-370-455-3.1 247-4 194 233 36 94 2171 14.7 Career



GRANT DARBYSHIRE So. | Guard | 6-3 | 190 | Cincinnati | Sycamore HS

202	3-24 SEASON/CAREER HIGHS
Points	
Season	-
Career	-
Rebounds	
Season	-
Career	-
Field Goal	S
Season	-
Career	-
Field Goal	s Attempted
Season	-
Career	-
3-Point Fie	eld Goals
Season	-
Career	-
3-Point Fie	eld Goals Attempted
Season	-
Career	-
Free Thro	ws
Season	-
Career	-
Free Thro	ws Attempted
Season	-
Career	-
Assists	
Season	-
Career	-
Steals	
Season	-
Career	-
Blocked S	hots
Season	-
Career	-
Minutes P	-
Season	1, 4x, last at Vanderbilt (2/6/23)
Career	1, 4x, last at Vanderbilt (2/6/23)
MISCELLA	
Dunks	0 0

0	0
0	0
0	0
0	0
0	0
0	0
0	0
0	0
0	0
0	0
0	0
0	0
0	0

- Saw first court time in SEC play at Vanderbilt
- Played in his first career game against Marshall
- Saw time in UK's double-digit win at Louisville and Illinois State
- Saw action in UK's exhibition win over Kentucky State
- Is UK's SAAC representative and also serves on the SEC Leadership Council
- Served as a captain for Sycamore as a senior and helped lead the team to the Greater Miami Conference championship
- Team amassed a 20-3 record, which was the best in school history
- Was a summa cum laude graduate and was also a National Merit Scholar Commended, a four-time All Conference Academic Team member and was a member of the National Honor Society, the Spanish National Honor Society

Opponent	Date G	S Min	FG-A	Pct.	3FG-A	Pct.	FT-A	Pct.	Off-Def-Tot	PF	Ast	то	Blk	Stl	Pts
NEW MEXICO ST.	11/6	DNF	- Coache	s' Decisio	on										
A&M-COMMERCE	11/10	DNF	- Coache	s' Decisio	on										
vs. Kansas	11/14	DNF	- Coache	s' Decisio	on										
STONEHILL	11/17	DNF	- Coache	s' Decisio	on										
ST. JOSEPH'S	11/20	DNF	- Coache	s' Decisio	on										
MARSHALL	11/24	1	0-0	.000	0-0	.000	0-0	.000	0-0-0	0	0	0	0	0	0
MIAMI	11/28	DNF	- Coache	s' Decisio	on										
UNC WILMINGTON	12/2	DNF	- Coache	s' Decisio	on										
vs. Penn	12/9	DNF	- Coache	s' Decisio	on										
vs. North Carolina	12/16	DNF	- Coache	s' Decisio	on										
at Louisville	12/21	1	0-0	.000	0-0	.000	0-0	.000	0-0-0	0	0	0	0	0	0
ILLINOIS STATE	12/29	1	0-0	.000	0-0	.000	0-0	.000	0-0-0	0	0	0	0	0	0
at Florida	1/6	DNF	- Coache	s' Decisio	on										
MISSOURI	1/9	DNF	- Coache	s' Decisio	on										
at Texas A&M	1/13	DNF	- Coache	s' Decisio	on										
MISSISSIPPI ST	1/17	DNF	- Coache	s' Decisio	on										
GEORGIA	1/20	DNF	- Coache	s' Decisio	on										
at South Carolina	1/23	DNF	- Coache	s' Decisio	on										
at Arkansas	1/27	DNF	- Coache	s' Decisio	on										
FLORIDA	1/31	DNF	- Coache	s' Decisio	on										
TENNESSEE	2/3	DNF	- Coache	s' Decisio	on										
at Vanderbilt	2/6	1	0-0	.000	0-0	.000	0-0	.000	0-0-0	0	0	0	0	0	0
GONZAGA	2/10	DNF	- Coache	s' Decisio	on										
OLE MISS	2/13	DNF	- Coache	s' Decisio	on										
at Auburn	2/17	DNF	- Coache	s' Decisio	on										

							Caree	r Stat	istics							
Year	GP-GS	Min-Avg	FG-FGA	Pct	3FG-FGA	Pct	FT-FTA	Pct	Off-Def-Tot-Avg	PF-FO	Ast	то	Blk	Stl	Pts	Avg
2023-24	4-0	3-0.7	0-0	.000	0-0	.000	0-0	.000	0-0-0-0.0	0-0	0	0	0	0	0	0.0
Career	4-0	3-0.7	0-0	.000	0-0	.000	0-0	.000	0-0-0-0.0	0-0	0	0	0	0	0	0.0



Gr. | Forward | 6-5 | 200 | Mt. Sterling, Ky. | George Rogers Clark HS

LOL	D L- DEASON/ CAREER HIGHS
Points	
Season	-
Career	3, S. CAROLINA ST. (11/17/22)
Rebound	S
Season	1, 2x, last at Vanderbilt (2/6/24)
Career	1, 4x, last at Vanderbilt (2/6/24))
Field Goa	ls
Season	-
Career	1, 4x, last S. CAROLINA ST. (11/17/22)
	Is Attempted
Season	-
Career	2, WESTERN KENTUCKY (12/22/21)
3-Point Fi	ield Goals
Season	-
Career	1, S. CAROLINA ST. (11/17/22)
3-Point Fi	ield Goals Attempted
Season	-
Career	1, 3x, last N. FLORIDA (11/23/22)
Free Thro	ws
Season	-
Career	-
Free Thro	ws Attempted
Season	-
Career	-
Assists	
Season	1, NEW MEXICO ST. (11/6/23)
Career	1, 2x, last NEW MEXICO ST. (11/6/23)
Steals	
Season	-
Career	1, SOUTH CAROLINA (3/6/21)
Blocked S	hots
Season	-
Career	1 TENNESSEE (1/15/22)

2022-24 Stacon/Capter Highe

```
Minutes Played
```

Season	1, 5x, last at Vanderbilt (2/6/24)
Career	3, HIGH POINT (12/31/21)

MISCELLANEOUS 2023-24 CAREER

Dunks	0	0
Double-Figure		
Scoring Games	0	0
Double-Figure		
Rebounding Games	0	0
Games With		
Double-Double	0	0
Games Led UK		
in Scoring	0	0
Games Led UK		
in Rebounding	0	0
Games Led UK		
in Assists	0	0
Games Led UK		
in Steals	0	0
Games Led UK		
in Blocks	0	1
Games With		
3+ Assists	0	0
Games With		
3+ Blocks	0	0
Games With		
3+ Steals	0	0
Games With		
3+ Three-Pointers	0	0

- Snared a rebound at Vanderbilt
- Saw action vs. Marshall, Illinois State and Louisville
- Had a rebound and an assist in the win over New Mexico State
- Graduate student with veteran presence on UK's young roster. Played 39 minutes in the Blue-White game, scoring five points
- Made his first career start last season on Senior Day against Vanderbilt
- Graduated with a degree in communication and is now pursuing a graduate degree in sport, fitness and recreation management
- Inducted into UK's Frank G. Ham Society of Character which honors student-athletes who have shown an extraordinary commitment to academic excellence, athletic participation, personal development, career preparation and serving as a role model



Opponent	Date	GS	Min	FG-A	Pct.	3FG-A	Pct.	FT-A	Pct.	Off-Def-Tot	PF	Ast	то	Blk	Stl	Pts
NEW MEXICO ST.	11/6		1	0-0	.000	0-0	.000	0-0	.000	0-1-1	0	1	0	0	0	0
A&M-COMMERCE	11/10		DNP	- Coaches	o' Decisio	on										
vs. Kansas	11/14		DNP	- Coaches	o' Decisio	on										
STONEHILL	11/17		DNP	- Coaches	' Decisio	on										
ST. JOSEPH'S	11/20		DNP	- Coaches	' Decisio	on										
MARSHALL	11/24		1	0-0	.000	0-0	.000	0-0	.000	0-0-0	0	0	0	0	0	0
MIAMI	11/28		DNP	- Coaches	Decisio	n										
UNC WILMINGTON	12/2		DNP	- Coaches	' Decisio	on										
vs. Penn	12/9		DNP	- Coaches	' Decisio	on										
vs. North Carolina	12/16		DNP	- Coaches	' Decisio	on										
at Louisville	12/21		1	0-0	.000	0-0	.000	0-0	.000	0-0-0	0	0	0	0	0	0
ILLINOIS STATE	12/29		1	0-0	.000	0-0	.000	0-0	.000	0-0-0	0	0	0	0	0	0
at Florida	1/6		DNP	- Coaches	' Decisio	on										
MISSOURI	1/9		DNP	- Coaches	' Decisio	on										
at Texas A&M	1/13		DNP	- Coaches	' Decisio	on										
MISSISSIPPI ST.	1/17		DNP	- Coaches	' Decisio	on										
GEORGIA	1/20		DNP	- Coaches	' Decisio	on										
at South Carolina	1/23		DNP	- Coaches	' Decisio	on										
at Arkansas	1/27		DNP	- Coaches	' Decisio	on										
FLORIDA	1/31		DNP	- Coaches	' Decisio	on										
TENNESSEE	2/3		DNP	- Coaches	' Decisio	on										
at Vanderbilt	2/6		1	0-0	.000	0-0	.000	0-0	.000	0-1-1	0	0	0	0	0	0
GONZAGA	2/10		DNP	- Coaches	' Decisio	on										
OLE MISS	2/13		DNP	- Coaches	' Decisio	on										
at Auburn	2/17		DNP	- Coaches	' Decisio	on										

							Caree	r Stat	istics								
Year	GP-GS	Min-Avg	FG-FGA	Pct	3FG-FGA	Pct	FT-FTA	Pct	Off-Def-Tot-Avg	PF-FO	Ast	то	Blk	Stl	Pts	Avg	
2019-20	4-0	3-0.8	0-0	.000	0-0	.000	0-0	.000	0-0-0-0.0	0-0	0	1	0	0	0	0.0	
2020-21	2-0	3-1.5	0-0	.000	0-0	.000	0-0	.000	0-0-0-0.0	0-0	0	2	0	1	0	0.0	
2021-22	9-0	13-1.4	3-4	.750	0-1	.000	0-0	.000	1-0-1-0.1	0-0	1	0	1	0	6	0.7	
2022-23	5-1	9-1.8	1-3	.333	1-3	.333	0-0	.000	0-1-1-0.2	0-0	0	0	0	0	3	0.6	
2023-24	5-0	4-0.8	0-0	.000	0-0	.000	0-0	.000	0-2-2-0.4	0-0	1	0	0	0	0	0.0	
TOTAL	25-1	31-1.2	4-7	.571	1-4	.250	0-0	.000	1-3-4-0.2	0-0	2	3	1	1	9	0.4	

Fr. | Guard | 6-3 | 187 | London, Ky. | North Laurel HS

2023	-24 Season/Career Highs
Points	
Season	25, 2x, last UNCW (12/2/23)
Career	25, 2x, last UNCW (12/2/23)
Rebounds	
Season	9, UNCW (12/2/23)
Career	9, UNCW (12/2/23)
Field Goals	
Season	10, FLORIDA (1/31/24)
Career	10, FLORIDA (1/31/24)
Field Goals	Attempted
Season	18, FLORIDA (1/31/24)
Career	18, FLORIDA (1/31/24)
3-Point Field	d Goals
Season	7, STONEHILL (11/17/23)
Career	7, STONEHILL (11/17/23)
3-Point Field	d Goals Attempted
Season	9, MIAMI (11/28/23)
Career	9, MIAMI (11/28/23)
Free Throws	5
Season	9, at Florida (1/6/24)
Career	9, at Florida (1/6/24)
Free Throws	Attempted
Season	11, at Florida (1/6/24)
Career	11, at Florida (1/6/24)
Assists	
Season	11, at Louisville (12/21/23)
Career	11, at Louisville (12/21/23)
Steals	
Season	5, 4x, last at Auburn (2/17/24)
Career	5, 4x, last at Auburn (2/17/24)
Blocked Sho	ts
Season	2, 7x, last GONZAGA (2/10/24)
Career	2, 7x, last GONZAGA (2/10/24)
Minutes Pla	yed
Season	45, FLORIDA (1/31/24)
Career	45, FLORIDA (1/31/24)
MISCELLAN	EOUS 2023-24 CAREER*
Dunka	

MISCELLANEOUS	2023-24	CAREER*
Dunks	4	4
Double-Figure		
Scoring Games	17	17
Double-Figure		
Rebounding Games	0	0
Games With		
Double-Double	0	0
Games Led UK		
in Scoring	5	5
Games Led UK		
in Rebounding	3	3
Games Led UK		
in Assists	11	11
Games Led UK		
in Steals	18	18
Games Led UK		
in Blocks	4	4
Games With		
3+ Assists	19	19
Games With		
3+ Blocks	0	0
Games With		
3+ Steals	11	11
Games With		
3+ Three-Pointers	9	9

- Had five steals for the third time in four games in road win at Auburn
- Led team with five steals and five assists vs. Ole Miss, the 13th time a UK player has had at least 13 points, five assists and five steals since 1996-97
- Tallied 21 points, all in the second half, vs. Gonzaga while also sharing team lead in rebounds (five), assists (three) and steals (2)
- Played all 45 minutes at home vs. Florida, leading the team with 24 points, while also tallying eight rebounds and six assists
- Team-high plus-21 in win vs. Mississippi State, while leading team with six assists
- Named SEC Freshman of the Week on Dec. 4 after games vs. Miami and UNC Wilmington and on Dec. 26 after UofL performance
- Eleven points vs. UofL with a career-best 11 assists in the game
- First-career start vs. UNCW, leading UK in points (25), rebounds (9), assists (6) and steals (2)
- Was the star for UK against No. 8 Miami, leading UK with 21 points, going 5-of-9 from 3 with five rebounds, four assists and three steals
- Went for a season-high 25 points, on 9-of-10 shooting and 7 for 8 from deep. Added seven assists to go along with three rebounds and three steals vs. Stonehill
- Mr. Kentucky Basketball in 2023 and finished high school career with 3,727 career points
- McDonald's All American and helped Team Ohio to win Junior International Championship in Italy and earned MVP honors after scoring 26 points in the title game
- Father, Jeff, was a two-time national champion and Most Outstanding Player of the '98 Final Four at Kentucky and mother, Stacey, was a 1,000-point scorer for the UK women's basketball team

Opponent	Date	GS	Min	FG-A	Pct.	3FG-A	Pct.	FT-A	Pct.	Off-Def-Tot	PF	Ast	то	Blk	Stl	Pts
NEW MEXICO ST.	11/6		21	4-6	.667	1-2	.500	3-3	1.000	0-5-5	1	2	0	2	2	12
A&M-COMMERCE	11/10		29	1-5	.200	1-3	.333	0-0	.000	0-3-3	1	1	1	2	3	3
vs. Kansas	11/14		16	4-5	.800	3-4	.750	2-2	1.000	0-0-0	3	1	2	0	4	13
STONEHILL	11/17		26	9-10	.900	7-8	.875	0-0	.000	0-3-3	2	7	1	2	3	25
ST. JOSEPH'S	11/20		25	0-1	.000	0-1	.000	0-0	.000	0-4-4	1	4	3	0	5	0
MARSHALL	11/24		26	4-6	.667	2-3	.667	2-2	1.000	0-7-7	1	6	1	0	2	12
MIAMI	11/28		30	8-13	.615	5-9	.556	0-0	.000	0-5-5	2	4	1	1	3	21
UNC WILMINGTON	12/2	*	39	9-17	.529	3-6	.500	4-4	1.000	1-8-9	0	6	3	0	2	25
vs. Penn	12/9		27	2-4	.500	1-3	.333	1-2	.500	1-4-5	1	3	0	1	3	6
vs. North Carolina	12/16		25	4-9	.444	1-3	.333	2-2	1.000	1-5-6	1	2	3	1	1	11
at Louisville	12/21		27	3-6	.500	2-3	.667	3-4	.750	0-4-4	1	11	2	0	2	11
ILLINOIS STATE	12/29		24	4-8	.500	2-5	.400	1-1	1.000	0-5-5	1	5	2	2	2	11
at Florida	1/6		24	2-4	.500	1-3	.333	9-11	.818	0-5-5	3	2	1	0	0	14
MISSOURI	1/9		23	1-4	.250	1-3	.333	0-0	.000	0-0-0	2	4	0	0	2	3
at Texas A&M	1/13		33	3-5	.600	3-5	.600	4-6	.667	2-4-6	4	3	2	1	3	13
MISSISSIPPI ST.	1/17		31	2-5	.400	2-5	.400	3-3	1.000	1-5-6	2	6	0	0	2	9
GEORGIA	1/20		25	4-5	.800	4-5	.800	0-1	.000	0-1-1	2	5	3	0	2	12
at South Carolina	1/23		14	1-4	.250	1-2	.500	0-0	.000	0-3-3	0	0	2	0	1	3
at Arkansas	1/27		35	5-12	.417	2-3	.667	2-3	.667	0-4-4	2	5	1	1	4	14
FLORIDA	1/31	*	45	10-18	.556	3-7	.429	1-2	.500	1-7-8	2	6	3	2	1	24
TENNESSEE	2/3	*	37	6-14	.429	4-7	.571	0-1	.000	1-4-5	5	6	3	2	0	16
at Vanderbilt	2/6	*	36	2-6	.333	2-5	.400	0-0	.000	0-5-5	3	3	4	1	5	6
GONZAGA	2/10	*	28	8-14	.571	0-3	.000	5-5	1.000	1-4-5	3	3	4	2	2	21
OLE MISS	2/13		32	5-10	.500	3-6	.500	0-0	.000	0-4-4	2	5	2	0	5	13
at Auburn	2/17		30	2-5	.400	0-1	.000	0-0	.000	1-4-5	1	3	1	0	5	4

	Career Statistics															
Year	GP-GS	Min-Avg	FG-FGA	Pct	3FG-FGA	Pct	FT-FTA	Pct	Off-Def-Tot-Avg	PF-FO	Ast	то	Blk	Stl	Pts	Avg
2023-24	25-5	710-28.4	103-196	.526	54-105	.514	42-52	.808	9-100-109-4.4	46-1	103	45	20	65	302	12.1
Career	25-5	710-28.4	103-196	.526	54-105	.514	42-52	.808	9-100-109-4.4	46-1	103	45	20	65	302	12.1



20 JOEY HART Fr. | Guard | 6-5 | 203 | Linton, Ind. | Linton-Stockton HS

202	3-24 Season/Career Highs
Points	
Season	3, MARSHALL (11/24/23)
Career	3, MARSHALL (11/24/23)
Rebounds	5
Season	-
Career	-
Field Goal	ls
Season	1, MARSHALL (11/24/23)
Career	1, MARSHALL (11/24/23)
Field Goal	ls Attempted
Season	2, MARSHALL (11/24/23)
Career	2, MARSHALL (11/24/23)
3-Point Fi	eld Goals
Season	1, MARSHALL (11/24/23)
Career	1, MARSHALL (11/24/23)
3-Point Fi	eld Goals Attempted
Season	1, MARSHALL (11/24/23)
Career	1, MARSHALL (11/24/23)
Free Thro	ws
Season	-
Career	-
Free Thro	ws Attempted
Season	-
Career	-
Assists	
Season	-
Career	-
Steals	
Season	-
Career	-
Blocked S	hots
Season	-
Career	-
Minutes P	layed
Season	3, MARSHALL (11/24/23)
Career	3, MARSHALL (11/24/23)

MISCELLANEOUS	2023-24	CAREER*
Dunks	0	0
Double-Figure		
Scoring Games	0	0
Double-Figure		
Rebounding Games	0	0
Games With		
Double-Double	0	0
Games Led UK		
in Scoring	0	0
Games Led UK		
in Rebounding	0	0
Games Led UK		
in Assists	0	0
Games Led UK		
in Steals	0	0
Games Led UK		
in Blocks	0	0
Games With		
3+ Assists	0	0
Games With		
3+ Blocks	0	0
Games With		
3+ Steals	0	0
Games With		
3+ Three-Pointers	0	0

- Played in back-to-back games vs. Tennessee and Vanderbilt
- Hit his first career 3 against Marshall in three minutes of action
- Made his collegiate debut against New Mexico State
- Saw action in both exhibition victories, playing seven total minutes
- Tallied six points and three assists in the Blue-White Game
- Won the Big Blue Madness dunk contest
- Averaged 23.6 points and shot better than 40% from 3-point range as a senior
- While playing on the Under Armour grassroots circuit prior to his senior season, the three-star prospect shot 45% from deep, averaging 19.8 points per contest



Opponent	Date	GS	Min	FG-A	Pct.	3FG-A	Pct.	FT-A	Pct.	Off-Def-Tot	PF	Ast	то	Blk	Stl	Pts
NEW MEXICO ST.	11/6		1	0-0	.000	0-0	.000	0-0	.000	0-0-0	0	0	0	0	0	0
A&M-COMMERCE	11/10		DNP -	Coaches	' Decisio	n										
vs. Kansas	11/14		DNP -	Coaches	' Decisio	n										
STONEHILL	11/17		1	0-0	.000	0-0	.000	0-0	.000	0-0-0	0	0	0	0	0	0
ST. JOSEPH'S	11/20		DNP -	Coaches	' Decisio	n										
MARSHALL	11/24		3	1-2	.500	1-1	1.000	0-0	.000	0-0-0	0	0	0	0	0	3
MIAMI	11/28		DNP -	Coaches	' Decisio	n										
UNC WILMINGTON	12/2		DNP -	Coaches	' Decisio	n										
vs. Penn	12/9		DNP -	Coaches	' Decisio	n										
vs. North Carolina	12/16		DNP -	Coaches	' Decisio	n										
at Louisville	12/21		1	0-0	.000	0-0	.000	0-0	.000	0-0-0	0	0	0	0	0	0
ILLINOIS STATE	12/29		1	0-0	.000	0-0	.000	0-0	.000	0-0-0	0	0	0	0	0	0
at Florida	1/6		DNP -	Coaches	' Decisio	n										
MISSOURI	1/9		DNP -	Coaches	' Decisio	n										
at Texas A&M	1/13		DNP -	Coaches	' Decisio	n										
MISSISSIPPI ST.	1/17		DNP -	Coaches	' Decisio	n										
GEORGIA	1/20		DNP -	Coaches	' Decisio	n										
at South Carolina	1/23		DNP -	Coaches	' Decisio	n										
at Arkansas	1/27		DNP -	Coaches	' Decisio	n										
FLORIDA	1/31		DNP -	Coaches	' Decisio	n										
TENNESSEE	2/3		1	0-0	.000	0-0	.000	0-0	.000	0-0-0	0	0	0	0	0	0
at Vanderbilt	2/6		2	0-0	.000	0-0	.000	0-0	.000	0-0-0	0	0	0	0	0	0
GONZAGA	2/10		DNP -	Coaches	' Decisio	n										
OLE MISS	2/13		DNP -	Coaches	' Decisio	n										
at Auburn	2/17		DNP =	= Coache	s' Decisio	on										

							Caree	r Stat	istics							
Year	GP-GS	Min-Avg	FG-FGA	Pct	3FG-FGA	Pct	FT-FTA	Pct	Off-Def-Tot-Avg	PF-FO	Ast	то	Blk	Stl	Pts	Avg
2023-24	7-0	10-1.4	1-2	.500	1-1	1.000	0-0	.000	0-0-0-0.0	0-0	0	1	0	0	3	0.4
Career	7-0	10-1.4	1-2	.500	1-1	1.000	0-0	.000	0-0-0-0.0	0-0	0	1	0	0	3	0.4

D.J. WAGNER Fr. | Guard | 6-4 | 192 | Camden, N.J. | Camden HS

2023-24 SEASON/CAREER HIGHS Points Season 28, MARSHALL (11/24/23) Career 28, MARSHALL (11/24/23) Rebounds 6, vs. North Carolina (12/16/23) Season Career 6, vs. North Carolina (12/16/23) Field Goals Season 10, MARSHALL (11/24/23) Career 10, MARSHALL (11/24/23) Field Goals Attempted 17. ST. JOE'S (11/20/23) Season 17, ST. JOE'S (11/20/23) Career **3-Point Field Goals** Season 3, STONEHILL (11/17/23) Career 3, STONEHILL (11/17/23) 3-Point Field Goals Attempted Season 8, STONEHILL (11/17/23) 8, STONEHILL (11/17/23) Career Free Throws Season 7, ST. JOE'S (11/20/23) Career 7, ST. JOE'S (11/20/23) Free Throws Attempted 8, ST. JOE'S (11/20/23) Season 8, ST. JOE'S (11/20/23) Career Assists 10. GEORGIA (1/20/24) Season 10, GEORGIA (1/20/24) Career Steals Season 3, 3x, last, at S. Carolina (1/13/24) 3, 3x, last, at S. Carolina (1/13/24) Career Blocked Shots Season 2, STONEHILL (11/17/23) 2, STONEHILL (11/17/23) Career **Minutes Played** 36, 2x, last at Florida (01/06/24) Season Career 36, 2x, last at Florida (01/06/24) MISCELLANEOUS 2023-24 CAREER*

Dunks	1	1
Double-Figure		
Scoring Games	10	10
Double-Figure		
Rebounding Games	0	0
Games With		
Double-Double	1	1
Games Led UK		
in Scoring	2	2
Games Led UK		
in Rebounding	2	2
Games Led UK		
in Assists	6	6
Games Led UK		
in Steals	3	3
Games Led UK		
in Blocks	1	1
Games With		
3+ Assists	15	15
Games With		
3+ Blocks	0	0
Games With		
3+ Steals	3	3
Games With		
3+ Three-Pointers	1	1

- Named SEC Freshman of the Week on Jan. 22 after registering his first career double-double, dishing out a career-high 10 assists while scoring 18 points vs. Georgia
- Key for Kentucky in win at Florida, playing a team-high 36 minutes with 14 points (12 in the second half) and three assists
- Earned second SEC Freshman of the Week accolade after a strong performance against No. 9 UNC with 14 points, adding a career-best six rebounds and team-high five assists, playing a game-high 35 minutes
- Named the SEC Freshman of the Week on Nov. 27 after averaging 25.0 points per game in wins over Marshall and Saint Joseph's
- Career game vs. Marshall with 28 points with a career-best 10 field goals, two 3s and a career-high-tying three steals
- Great game vs. St. Joe's with 22 points, five rebounds, six assists and a 3-pointer in 36 minutes of play
- Rated as high as No. 4 overall by both ESPN and 247Sports
- McDonald's All American Game and Jordan Brand Classic MVP
- Three-time Gatorade New Jersey Player of the Year
- Iverson Classic National HIgh School Player of the Year
- Stephen Jackson Community Leadership Award winner
- Father, Dajuan, played for John Calipari at Memphis and was later drafted by the Cleveland Cavaliers
- Brother, Kareem Watkins, is also on UK's roster

)																	
	Opponent	Date	GS	Min	FG-A	Pct.	3FG-A	Pct.	FT-A	Pct.	Off-Def-Tot	PF	Ast	то	Blk	Stl	Pts
	NEW MEXICO ST.	11/6	*	27	6-13	.462	1-5	.200	0-1	.000	0-2-2	1	4	1	0	3	13
	A&M-COMMERCE	11/10	*	32	5-13	.385	0-1	.000	1-1	1.000	0-0-0	0	3	1	0	1	11
	vs. Kansas	11/14	*	25	1-12	.083	0-3	.000	2-4	.500	0-2-2	2	1	0	0	1	4
	STONEHILL	11/17	*	26	3-9	.333	3-8	.375	0-0	.000	0-5-5	1	3	3	2	1	9
	ST. JOSEPH'S	11/20	*	36	7-17	.412	1-4	.250	7-8	.875	1-2-3	2	6	3	1	1	22
	MARSHALL	11/24	*	26	10-14	.714	2-5	.400	6-7	.857	0-1-1	3	5	1	1	3	28
	MIAMI	11/28	*	10	1-3	.333	0-2	.000	3-4	.750	0-0-0	0	1	0	1	0	5
	UNC WILMINGTON	12/2		DNP -	Injury (lo	ower ext	remity)										
	vs. Penn	12/9	*	30	4-9	.444	1-2	.500	0-0	.000	0-1-1	0	7	2	0	1	9
	vs. North Carolina	12/16	*	35	6-14	.429	2-4	.500	0-1	.000	2-4-6	2	5	2	0	1	14
	at Louisville	12/21	*	18	1-6	.167	0-2	.000	0-0	.000	0-1-1	2	1	1	0	0	2
	ILLINOIS STATE	12/29	*	29	6-10	.600	2-3	.667	0-0	.000	0-2-2	0	3	1	0	0	14
	at Florida	1/6	*	36	6-10	.600	1-2	.500	1-1	1.000	0-3-3	1	3	1	1	0	14
	MISSOURI	1/9	*	30	5-8	.625	1-2	.500	5-7	.714	0-1-1	0	3	3	0	0	16
	at Texas A&M	1/13	*	31	7-15	.467	1-5	.200	3-5	.600	0-2-2	3	4	2	0	1	18
	MISSISSIPPI ST.	1/17	*	26	3-8	.375	1-4	.250	0-0	.000	0-3-3	0	2	2	0	1	7
	GEORGIA	1/20	*	29	8-12	.667	2-3	.667	0-2	.000	0-1-1	4	10	2	0	1	18
	at South Carolina	1/23	*	30	2-10	.200	0-1	.000	0-0	.000	0-0-0	1	3	1	0	3	4
	at Arkansas	1/27	*	35	3-10	.300	0-2	.000	2-2	1.000	0-1-1	2	3	2	0	0	8
	FLORIDA	1/31		DNP -	Injury (a	nkle)											
	TENNESSEE	2/3		DNP -	Injury (a	nkle)											
	at Vanderbilt	2/6		DNP -	Injury (a	nkle)											
	GONZAGA	2/10		13	1-4	.250	0-2	.000	1-2	.500	0-0-0	1	1	0	0	1	3
	OLE MISS	2/13	*	18	1-4	.250	0-1	.000	2-2	1.000	0-0-0	0	4	2	0	0	4
	at Auburn	2/17	*	24	1-6	.167	0-3	.000	6-6	1.000	1-1-2	3	1	4	0	1	8

							Caree	r Stat	istics							
Year	GP-GS	Min-Avg	FG-FGA	Pct	3FG-FGA	Pct	FT-FTA	Pct	Off-Def-Tot-Avg	PF-FO	Ast	то	Blk	Stl	Pts	Avg
2023-24	21-20	567-27.0	87-207	.420	18-64	.281	39-53	.736	4-32-36-1.7	28-0	73	34	5	21	231	11.0
Career	21-20	567-27.0	87-207	.420	18-64	.281	39-53	.736	4-32-36-1.7	28-0	73	34	5	21	231	11.0



So. | Guard | 6-3 | 190 | Austin, Texas | Westlake HS

2023	-24 Season/Career Highs
Points	
Season	-
Career	_
Rebounds	
Season	-
	1, S. CAROLINA ST. (11/17/22)
Field Goals	1, 5. 6/((0)) (11/17/22)
Season	-
Career	-
Field Goals	Attempted
Season	-
Career	1, NORTH FLORIDA (11/23/22)
3-Point Fiel	
Season	-
Career	-
3-Point Fiel	d Goals Attempted
Season	-
Career	1, NORTH FLORIDA (11/23/22)
Free Throw	
Season	-
Career	-
Free Throw	s Attempted
Season	-
Career	-
Assists	
Season	-
Career	1, S. CAROLINA ST. (11/17/22)
Steals	
Season	-
Career	-
Blocked Sho	ots
Season	-
Career	-
Minutes Pla	yed
Season	1, 4x, last ILLINOIS ST. (12/29/23)
Career	2, 5x, last at Louisville (12/21/23)

	2023-24	CAREER*
Dunks	0	0
Double-Figure		
Scoring Games	0	0
Double-Figure		
Rebounding Games	0	0
Games With		
Double-Double	0	0
Games Led UK		
in Scoring	0	0
Games Led UK		
in Rebounding	0	0
Games Led UK		
in Assists	0	0
Games Led UK		
in Steals	0	0
Games Led UK		
in Blocks	0	0
Games With		
3+ Assists	0	0
Games With		
3+ Blocks	0	0
Games With		
3+ Steals	0	0
Games With		
	0	0

- Saw action vs. Marshall and Illinois State and at Louisville
- Played one minute of the win over New Mexico State
- Appeared in four games as a freshman
- Son of Darrin Horn, the current head men's basketball coach at Northern Kentucky University
- State semifinalist at Westlake as a senior and the team had a 38-2 record
- Averaged 9.3 points, 5.2 assists and 2.4 rebounds as a senior
- Graduated cum laude and was a recipient of a Kentucky Provost Academic Scholarship



Opponent	Date	GS	Min	FG-A	Pct.	3FG-A	Pct.	FT-A	Pct.	Off-Def-Tot	PF	Ast	то	Blk	Stl	Pts
NEW MEXICO ST.	11/6		1	0-0	.000	0-0	.000	0-0	.000	0-0-0	0	0	0	0	0	0
A&M-COMMERCE	11/10		DNP -	Coaches	s' Decisio	n										
vs. Kansas	11/14		DNP -	Coaches	s' Decisio	n										
STONEHILL	11/17		DNP -	Coaches	s' Decisio	n										
ST. JOSEPH'S	11/20		DNP -	Coaches	s' Decisio	n										
MARSHALL	11/24		1	0-0	.000	0-0	.000	0-0	.000	0-0-0	0	0	0	0	0	0
MIAMI	11/28		DNP -	Coaches	s' Decisio	n										
UNC WILMINGTON	12/2		DNP -	Coaches	s' Decisio	n										
vs. Penn	12/9		DNP -	Coaches	s' Decisio	n										
vs. North Carolina	12/16		DNP -	Coaches	s' Decisio	n										
at Louisville	12/21		1	0-0	.000	0-0	.000	0-0	.000	0-0-0	0	0	0	0	0	0
ILLINOIS STATE	12/29		1	0-0	.000	0-0	.000	0-0	.000	0-0-0	0	0	0	0	0	0
at Florida	1/6		DNP -	Coaches	s' Decisio	n										
 MISSOURI	1/9		DNP -	Coaches	' Decisio	n										
at Texas A&M	1/13		DNP -	Coaches	o' Decisio	n										
 MISSISSIPPI ST.	1/17		DNP -	Coaches	' Decisio	n										
GEORGIA	1/20		DNP -	Coaches	' Decisio	n										
 at South Carolina	1/23		DNP -	Coahces	' Decisio	n										
at Arkansas	1/27		DNP -	Coaches	' Decisio	n										
 FLORIDA	1/31		DNP -	Coaches	' Decisio	n										
TENNESSEE	2/3		DNP -	Coaches	' Decisio	n										
 at Vanderbilt	2/6		DNP -	Coaches	' Decisio	n										
GONZAGA	2/10		DNP -	Coaches	' Decisio	n										
OLE MISS	2/13		DNP -	Coaches	' Decisio	n										
at Auburn	2/17		DNP -	Coaches	' Decisio	n										

							Career Statistics										
Year	GP-GS	Min-Avg	FG-FGA	Pct	3FG-FGA	Pct	FT-FTA	Pct	Off-Def-Tot-Avg	PF-FO	Ast	то	Blk	Stl	Pts	Avg	
2022-23	4-0	8-2.0	0-1	.000	0-1	.000	0-0	.000	0-1-1-0.3	1-0	1	4	0	0	0	0.0	
2023-24	4-0	3-0.8	0-0	.000	0-0	.000	0-0	.000	0-0-0-0.0	0-0	0	0	0	0	0	0.0	
TOTAL	8-0	11-1.4	0-1	.000	0-1	.000	0-0	.000	0-1-1-0.2	1-0	1	4	0	0	0	0.0	

JORDAN BURKS Fr. | Forward | 6-8 | 202 | Decatur, Ala. | Overtime Elite

2023-24 SEASON/CAREER HIGHS Points 13, at Vanderbilt (2/6/24) Season Career 13, at Vanderbilt (2/6/24) Rebounds 5 3x last at Vanderbilt (2/6/24) Season Career 5, 3x, last at Vanderbilt (2/6/24) Field Goals Season 6, at Vanderbilt (2/6/24) 6, at Vanderbilt (2/6/24) Career **Field Goals Attempted** Season 6, at Vanderbilt (2/6/24) 6, at Vanderbilt (2/6/24) Career **3-Point Field Goals** 1, 2x, last 6, at Vanderbilt (2/6/24) Season Career 1, 2x, last 6, at Vanderbilt (2/6/24) 3-Point Field Goals Attempted 2. vs. Kansas (11/14/23) Season 2, vs. Kansas (11/14/23) Career Free Throws Season 2, GONZAGA, 2/10/24) Career 2, GONZAGA, 2/10/24) Free Throws Attempted 2, 2x, last GONZAGA, 2/10/24) Season 2. 2x. last GONZAGA. 2/10/24) Career Assists Season 2, vs. Kansas (11/14/23) Career 2, vs. Kansas (11/14/23) Steals 1. 2x. last MARSHALL (11/24/23) Season Career 1, 2x, last MARSHALL (11/24/23) **Blocked Shots** 2. ILLINOIS STATE (12/29/23) Season Career 2, ILLINOIS STATE (12/29/23 Minutes Played Season 16, STONEHILL (11/17/23) Career 16, STONEHILL (11/17/23)

MISCELLANEOUS	2023-24	CAREER*
Dunks	7	7
Double-Figure		
Scoring Games	1	1
Double-Figure		
Rebounding Games	0	0
Games With		
Double-Double	0	0
Games Led UK		
in Scoring	0	0
Games Led UK		
in Rebounding	0	0
Games Led UK		
in Assists	0	0
Games Led UK		
in Steals	0	0
Games Led UK		
in Blocks	0	0
Games With		
3+ Assists	0	0
Games With		
3+ Blocks	0	0
Games With		
3+ Steals	0	0
Games With		
3+ Three-Pointers	0	0

- Scored a career-high 13 points in win at Vanderbilt, going a perfect 6 of 6 from the field, inlcuding four dunks. Also added five rebounds
- Grabbed a rebound at home vs. Tennessee
- Snared an offensive board in two minutes of action at home vs. Florida
- Scored five points and added a pair of blocks in the win over Illinois State
- Logged five points and an assist in nine minutes vs. No. 10 Miami
- Had five boards, a block and a steal in 14 minutes vs. Marshall
- Pulled down four boards while handing out two assists as UK was plus-19 with him on the floor against No. 1 Kansas
- Chipped in with seven points, three rebounds and a steal in 12 minutes off the bench in the win over New Mexico State
- Averaged 5.0 points and 4.5 rebounds in 17.5 minutes per game in the two exhibitions
- Posted 20 points and added five rebounds in the Blue-White Game
- Notched averages of 4.3 points and 3.8 rebounds per game at the GLOBL JAM playing in an undersized backup center role
- An explosive scorer at Overtime Elite and led the league with 27.1 points per game in 2022-23. Also contributed 7.5 rebounds, 2.9 assists and 1.4 steals per game
- Scored 20 or more points in all but one game and had a season high of 42 against OTE competition

Opponent	Date	GS	Min	FG-A	Pct.	3FG-A	Pct.	FT-A	Pct.	Off-Def-Tot	PF	Ast	то	Blk	Stl	Pts
NEW MEXICO ST.	11/6		12	3-3	1.000	1-1	1.000	0-1	.000	3-0-3	1	0	0	0	1	7
A&M-COMMERCE	11/10		15	0-1	.000	0-0	.000	0-0	.000	2-3-5	4	0	0	0	0	0
vs. Kansas	11/14		10	0-2	.000	0-2	.000	0-0	.000	1-3-4	2	2	0	0	0	0
STONEHILL	11/17		16	1-1	1.000	0-0	.000	0-0	.000	0-4-4	2	0	1	0	0	2
ST. JOSEPH'S	11/20		6	0-0	.000	0-0	.000	0-1	.000	0-1-1	1	0	2	1	0	0
MARSHALL	11/24		14	1-4	.250	0-0	.000	0-0	.000	2-3-5	1	0	0	1	1	2
MIAMI	11/28		9	2-2	1.000	0-0	.000	1-1	1.000	0-0-0	1	1	0	0	0	5
UNC WILMINGTON	12/2		4	0-0	.000	0-0	.000	0-0	.000	0-0-0	0	0	0	0	0	0
vs. Penn	12/9		DNP -	Coaches	s' Decisio	n										
vs. North Carolina	12/16		DNP -	Coaches	s' Decisio	n										
at Louisville	12/21		3	0-0	.000	0-0	.000	0-0	.000	0-0-0	2	1	0	0	0	0
ILLINOIS STATE	12/29		11	2-2	1.000	0-0	.000	1-2	.500	0-1-1	2	0	0	2	0	5
at Florida	1/6		1	0-0	.000	0-0	.000	0-0	.000	0-0-0	1	0	0	0	0	0
MISSOURI	1/9		1	0-0	.000	0-0	.000	0-0	.000	0-0-0	0	0	0	0	0	0
at Texas A&M	1/13		1	0-1	.000	0-0	.000	1-2	.500	0-0-0	0	1	0	0	0	1
MISSISSIPPI ST.	1/17		DNP -	Coaches	s' Decisio	n										
GEORGIA	1/20		DNP -	Coaches	s' Decisio	n										
at South Carolina	1/23		DNP -	Coaches	s' Decisio	n										
at Arkansas	1/27		DNP -	Coaches	s' Decisio	n										
FLORIDA	1/31		2	0-0	.000	0-0	.000	0-0	.000	1-0-1	0	0	0	0	0	0
TENNESSEE	2/3		1	0-0	.000	0-0	.000	0-0	.000	0-1-1	1	0	0	0	0	0
at Vanderbilt	2/6		15	6-6	1.000	1-1	1.000	0-0	.000	0-5-5	1	0	1	0	0	13
GONZAGA	2/10		7	0-0	.000	0-0	.000	2-2	1.000	0-1-1	4	0	0	0	0	2
OLE MISS	2/13		DNP -	Coaches	s' Decisio	n										
at Auburn	2/17		4	0-0	.000	0-0	.000	0-0	.000	0-0-0	0	0	0	0	1	0

	Career Statistics															
Year	GP-GS	Min-Avg	FG-FGA	Pct	3FG-FGA	Pct	FT-FTA	Pct	Off-Def-Tot-Avg	PF-FO	Ast	то	Blk	Stl	Pts	Avg
2023-24	18-0	134-7.4	15-22	.682	2-4	.500	5-9	.556	9-22-31-1.7	23-0	5	4	4	3	37	2.1
Career	18-0	134-7.4	15-22	.682	2-4	.500	5-9	.556	9-22-31-1.7	23-0	5	4	4	3	37	2.1



Sr. | Guard | 5-8 | 175 | Camden, N.J. | Kingsway Regional HS

	-24 SEASO	N/CAREE	R HIGHS
Season	-		
Career	-		
Rebounds			
Season	-		1 (44 /20 /24)
Career	1, 3x, last CE	NTRAL MICH	1. (11/29/21)
Field Goals			
Season	-		
Career	-		
Field Goals	•		12 10 12 1
Season	1, 2x, last at		
Career	1, 4x, last at	vanderbilt	2/6/24)
3-Point Fiel	Goals		
Season	-		
Career	- d Coole Attem		
	d Goals Atten	•	2/6/24
Season	1, 2x, last at		
Career Free Throw	1, 3x, last at	vanuerbilt	2/0/24)
	5		
Season Career	-		
	-		
	s Attempted		
Season Career	-		
Assists	-		
Season	1, MARSHAL	1 /11/24/22	1
Career	1, 4x, last M		
Steals	1, 47, 1831 101	ANSHALL (1	1/24/23)
Season	_		
Career	1, 2x, last HI		12/21/21)
Blocked Sho			12/31/21/
Season	-		
Career	_		
Minutes Pla	ved		
Season	1, 5x, last at	Vanderhilt	2/6/21
Career	3, HIGH POIN		
	3, 11011101	11 (12/31/2	<u>-</u> /
MISCELL	ANEOUS	2023-24	
Dunks	ANLOUD	0	0
Double-Figu	ire	Ŭ	•
Scoring Gan		0	0
Double-Figu		-	
Rebounding		0	0
Games With		2	-
Double-Dou		0	0
Games Led		2	-
in Scoring		0	0
Games Led	UK	2	-
in Reboundi		0	0
Games Led	0	Ŭ	•
in Assists		0	0
Games Led	UK	Ŭ	•
in Steals		0	0
Games Led	UK	5	
in Blocks		0	0

0

0

0

0

0

0

0

0

Games With

Games With

Games With

3+ Three-Pointers

3+ Assists

3+ Blocks

3+ Steals Games With

- Played first SEC game of season at Vanderbilt, attempting a 3-pointer
- Played and had an assist vs. Marshall
- Saw action in the wins over New Mexico State and Illinois State and at Louisville
- Has appeared in 16 career games
- Appeared in all 26 games for Kingsway Regional during his senior season
- Averaged 8.7 points per game and notched 11 double-figure scoring efforts
- Stepfather, Dajuan, played for John Calipari at Memphis
- Brother, D.J., is also on UK's roster



	Opponent	Date	GS	Min	FG-A	Pct.	3FG-A	Pct.	FT-A	Pct.	Off-Def-Tot	PF	Ast	то	Blk	Stl	Pts
	NEW MEXICO ST.	11/6		1	0-0	.000	0-0	.000	0-0	.000	0-0-0	0	0	0	0	0	0
	A&M-COMMERCE	11/10		DNP -	Coaches	' Decisio	on										
4)	vs. Kansas	11/14		DNP -	Coaches	' Decisio	on										
	STONEHILL	11/17		DNP -	Coaches	' Decisio	on										
	ST. JOSEPH'S	11/20		DNP -	Coaches	' Decisio	on										
ER	MARSHALL	11/24		1	0-0	.000	0-0	.000	0-0	.000	0-0-0	0	1	0	0	0	0
	MIAMI	11/28		DNP -	Coaches	' Decisio	on										
	UNC WILMINGTON	12/2		DNP -	Coaches	' Decisio	on										
	vs. Penn	12/9		DNP -	Coaches	' Decisio	on										
	vs. North Carolina	12/16		DNP -	Coaches	' Decisio	on										
	at Louisville	12/21		1	0-1	.000	0-1	.000	0-0	.000	0-0-0	0	0	0	0	0	0
	ILLINOIS STATE	12/29		1	0-0	.000	0-0	.000	0-0	.000	0-0-0	0	0	0	0	0	0
	at Florida	1/6		DNP -	Coaches	' Decisio	on										
	MISSOURI	1/9		DNP -	Coaches	' Decisio	on										
	at Texas A&M	1/13		DNP -	Coaches	' Decisio	on										
	MISSISSIPPI ST.	1/17		DNP -	Coaches	' Decisio	on										
	GEORGIA	1/20		DNP -	Coaches	' Decisio	on										
	at South Carolina	1/23		DNP -	Coaches	' Decisio	on										
	at Arkansas	1/27		DNP -	Coahces	' Decisio	on										
	FLORIDA	1/31		DNP -	Coaches	' Decisio	on										
	TENNESSEE	2/3		DNP -	Coaches	' Decisio	on										
	at Vanderbilt	2/6		1	0-1	.000	0-1	.000	0-0	.000	0-0-0	0	0	0	0	0	0
	GONZAGA	2/10		DNP -	Coaches	' Decisio	on										
	OLE MISS	2/13		DNP -	Coaches	' Decisio	on										
	at Auburn	2/17		DNP -	Coaches	' Decisio	on										

	Career Statistics															
Year	GP-GS	Min-Avg	FG-FGA	Pct	3FG-FGA	Pct	FT-FTA	Pct	Off-Def-Tot-Avg	PF-FO	Ast	то	Blk	Stl	Pts	Avg
2020-21	1-0	2-2.0	0-0	.000	0-0	.000	0-0	.000	0-0-0-0.0	0-0	0	0	0	0	0	0.0
2021-22	9-0	13-1.4	0-1	.000	0-0	.000	0-0	.000	1-2-3-0.3	2-0	2	3	0	2	0	0.0
2022-23	4-0	8-2.0	0-1	.000	0-1	.000	0-0	.000	0-0-0-0.0	0-0	1	1	0	0	0	0.0
2023-24	5-0	4-0.8	0-2	.000	0-2	.000	0-0	.000	0-0-0-0.0	0-0	1	0	0	0	0	0.0
TOTAL	19-0	26-1.4	0-4	.000	0-3	.000	0-0	.000	1-2-3-0.2	2-0	4	4	0	2	0	0.0

UGONNA ONYENSO

So. | Forward | 7-0 | 247 | Owerri, Imo State, Nigeria | Putnam Science Acad.

2023	-24 SEAS		Нісня
Points			(III dillo
Season	13, FLORIDA	(1/31/24)	
Career	13, FLORIDA		
Rebounds			
Season	16, FLORIDA	(1/31/24)	
	16, FLORIDA		
Field Goals			
Season	4, FLORIDA	(1/31/24)	
Career	4, 2x, last FL		1/24)
Field Goals			-,- ,
Season	11, FLORIDA	(1/31/24)	
Career	11, FLORIDA		
3-Point Fiel			
Season	-		
Career	-		
	d Goals Atter	mpted	
Season	1, at Arkans	•	
	1, at Arkans		
Free Throw			
Season	5, FLORIDA	(1/31/24)	
Career	5, FLORIDA		
	s Attempted	(-/- , ,	
Season	6, FLORIDA	(1/31/24)	
	6, FLORIDA		
Assists		<u>, , , , , , , , , , , , , , , , , , , </u>	
Season	1, 3x, last at	Auburn (2/1	19/24)
Career	1, 5x, last at		
Steals	-, - ,		
Season	2, FLORIDA	(1/31/24)	
Career			
Blocked Sho		(=// ,	
Season	10, OLE MIS	S (2/13/24)	
Career	10, OLE MIS	• • • •	
Minutes Pla		- (, , , , , , , , , , , , , , , , , ,	
Season	36, at Aubu	rn (2/17/24)	
Career			
MISCELLAN	EOUS	2023-24	CAREER
Dunks		12	16
Double-Figu	ire		
Scoring Gan		1	1
Double-Figu			
Rebounding	g Games	3	5
Games With	۱		
Double-Dou	ıble	1	1
Games Led	UK		
in Scoring		0	0
Games Led	UK		
in Rebound	ing	5	6
Games Led	UK		
in Assists		0	0
Games Led	UK		
in Steals		1	1
Games Led	UK		
in Blocks		9	13
Games With	1		
3+ Assists		0	0
Games With	ı		
3+ Blocks		9	13
Games With			
Games with	n		
3+ Steals	1	0	0

Games With

3+ Three-Pointers

0

0

- Collected a team-high 11 rebounds at Auburn, while blocking two shots and tallying seven points on a perfect 3 of 3 from the field
- Recorded 10 blocks against Ole Miss, while adding eight points. The 10 blocks are a UK-player Rupp Arena record and ties Navy' David Robinson for any player in the venue. Only Nerlens Noel (12) in 2013 has more blocks in a single game for a UK player anywhere than Onyenso's outing
- Tied for team lead with six rebounds at home vs. Florida, also registering four blocks, his seventh game with at least three blocks this year
- Had monster game at home vs. Florida in first-career start, setting career highs in points (13), rebounds (16), steals (2), blocked shots (8) and minutes (33). Also posted first career double-double
- Has multiple blocks in 12 of 16 games played
- Played a career-high 31 minutes at Texas A&M with seven points, a career-high-tying 10 rebounds and a career-best five blocked shots
- Averaged 2.5 points and 2.6 rebounds in 16 appearances as a freshman a year ago
- Reclassified to the 2022 class and ranked as a top-25 prospect in the 2023 class by all of the major scouting services
- Joined Putnam in January and the squad was a perfect 20-0 with Onyenso on the roster, including winning a national championship
- In February of 2020, he became one of the youngest players ever to make the senior men's Nigerian National Team

Opponent	Date	GS	Min	FG-A	Pct.	3FG-A	Pct.	FT-A	Pct.	Off-Def-Tot	PF	Ast	то	Blk	Stl	Pts
NEW MEXICO ST.	11/6		DNP -	Injury (f	oot)											
A&M-COMMERCE	11/10		DNP -	Injury (f	oot)											
vs. Kansas	11/14		DNP -	Injury (f	oot)											
STONEHILL	11/17		DNP -	Injury (f	oot)											
ST. JOSEPH'S	11/20		DNP -	Injury (f	oot)											
MARSHALL	11/24		DNP -	Injury (f	oot)											
MIAMI	11/28		DNP -	Injury (f	oot)											
UNC WILMINGTON	12/2		DNP -	Injury (f	oot)											
vs. Penn	12/9		DNP -	Injury (f	oot)											
vs. North Carolina	12/16		10	0-0	.000	0-0	.000	1-2	.500	0-1-1	2	1	0	3	0	1
at Louisville	12/21		8	0-1	.000	0-0	.000	0-0	.000	0-2-2	0	0	0	2	0	0
ILLINOIS STATE	12/29		10	2-2	1.000	0-0	.000	0-2	.000	1-1-2	1	0	0	3	0	4
at Florida	1/6		15	2-6	.333	0-0	.000	2-3	.667	1-4-5	2	0	0	0	0	6
MISSOURI	1/9		9	0-1	.000	0-0	.000	0-0	.000	0-3-3	0	0	1	1	0	0
at Texas A&M	1/13		31	3-5	.600	0-0	.000	1-2	.500	3-7-10	3	0	0	5	0	7
MISSISSIPPI ST.	1/17		17	1-1	1.000	0-0	.000	1-2	.500	1-5-6	1	0	0	4	0	3
GEORGIA	1/20		15	2-2	1.000	0-0	.000	0-0	.000	0-5-5	1	0	0	2	1	4
at South Carolina	1/23		10	1-1	1.000	0-0	.000	0-0	.000	0-1-1	1	0	0	0	0	2
at Arkansas	1/27		25	3-4	.750	0-1	.000	0-0	.000	2-2-4	3	0	1	3	0	6
FLORIDA	1/31	*	33	4-11	.364	0-0	.000	5-6	.833	9-7-16	0	0	0	8	2	13
TENNESSEE	2/3	*	18	1-1	1.000	0-0	.000	0-0	.000	3-3-6	0	0	2	4	0	2
at Vanderbilt	2/6	*	15	1-4	.250	0-0	.000	0-0	.000	4-2-6	2	1	2	0	1	2
GONZAGA	2/10	*	19	0-0	.000	0-0	.000	3-4	.750	1-1-2	2	0	1	3	0	3
OLE MISS	2/13	*	24	3-3	1.000	0-0	.000	2-4	.500	0-3-3	4	0	2	10	0	8
at Auburn	2/17	*	36	3-3	1.000	0-0	.000	1-2	.500	4-7-11	3	1	0	2	0	7

	Career Statistics															
Year	GP-GS	Min-Avg	FG-FGA	Pct	3FG-FGA	Pct	FT-FTA	Pct	Off-Def-Tot-Avg	PF-FO	Ast	то	Blk	Stl	Pts	Avg
2022-23	16-0	111-6.9	18-34	.529	0-0	.000	4-7	.571	18-24-42-2.6	8-0	2	4	16	3	40	2.5
2023-24	16-6	296-18.5	26-45	.578	0-1	.000	16-27	.593	30-52-82-5.1	24-0	2	9	50	4	68	4.3
TOTAL	32-6	407-12.7	44-79	.557	0-1	.000	20-34	.588	48-76-124-3.9	32-0	5	13	66	7	108	3.4



ZVONIMIR IVIŠIĆ Fr. | Forward | 7-2 | 234 | Vodice, Croatia

2023	-24 Season/Career Highs
Points	
Season	13, GEORGIA (1/20/24)
Career	13, GEORGIA (1/20/24)
Rebounds	
Season	7, at Vanderbilt (2/6/24)
Career	7, at Vanderbilt (2/6/24)
Field Goals	
Season	5, 2x, last at Vanderbilt (2/6/24)
Career	5, 2x, last at Vanderbilt (2/6/24)
Field Goals	Attempted
Season	7, 2x, last at Vanderbilt (2/6/24)
Career	7, 2x, last at Vanderbilt (2/6/24)
3-Point Field	d Goals
Season	3, GEORGIA (1/20/24)
Career	3, GEORGIA (1/20/24)
3-Point Field	d Goals Attempted
Season	4, GEORGIA (1/20/24)
Career	4, GEORGIA (1/20/24)
Free Throws	5
Season	4, GONZAGA (2/11/24)
Career	4, GONZAGA (2/11/24)
Free Throws	s Attempted
Season	4, GONZAGA (2/11/24)
Career	4, GONZAGA (2/11/24)
Assists	
Season	2, 2x, last at Vanderbilt (2/6/24)
Career	2, 2x, last at Vanderbilt (2/6/24)
Steals	
Season	2, GEORGIA (1/20/24)
Career	2, GEORGIA (1/20/24)
Blocked Sho	ots
Season	3, GEORGIA (1/20/24)
Career	3, GEORGIA (1/20/24)
Minutes Pla	yed
Season	16, GEORGIA (1/20/24)
Career	16, GEORGIA (1/20/24)

MISCELLANEOUS	2023-24	CAREER*
Dunks	4	4
Double-Figure		
Scoring Games	2	2
Double-Figure		
Rebounding Games	0	0
Games With		
Double-Double	0	0
Games Led UK		
in Scoring	0	0
Games Led UK		
in Rebounding	2	2
Games Led UK		
in Assists	0	0
Games Led UK		
in Steals	1	1
Games Led UK		
in Blocks	3	3
Games With		
3+ Assists	0	0
Games With		
3+ Blocks	1	1
Games With		
3+ Steals	0	0
Games With		
3+ Three-Pointers	1	1

- Contributed seven points, with a career-high four free throws vs. Gonzaga
- Scored 11 points in 12 minutes, adding a team-high seven boards in road win at Vanderbilt
- Led the team in blocks in each of first two games played
- Made collegiate debut vs. Georgia scoring 13 points in 16 minutes while knocking down three triples. Led team in blocks (3) and tied for team lead with five rebounds and two steals. Was a team-best plus-14 in the win
- Signed with the Wildcats in August
- Averaged 11.4 points, 5.3 rebounds and 3.4 blocks per game in the FIBA U20 European Championship for his home country of Croatia
- In the past two seasons, he suited up for SC Derby in Montenegro
- Averaged 5.2 points, 3.5 rebounds and 1.1 blocks per game in the Adriatic League
 - During the playoffs, he produced his best outing with 22 points, 13 rebounds and three blocks against European League side Partizan

Opponent	Date	GS Mi	n FG-	A P	ct.	3FG-A	Pct.	FT-A	Pct.	Off-Def-Tot	PF	Ast	то	Blk	Stl	Pts
NEW MEXICO ST.	11/6	DN	Р													
A&M-COMMERCE	11/10	DN	Р													
vs. Kansas	11/14	DN	Р													
STONEHILL	11/17	DN	Р													
ST. JOSEPH'S	11/20	DN	Р													
MARSHALL	11/24	DN	Р													
MIAMI	11/28	DN	Р													
UNC WILMINGTON	12/2	DN	Р													
vs. Penn	12/9	DN	Р													
vs. North Carolina	12/16	DN	Р													
at Louisville	12/21	DN	Р													
ILLINOIS STATE	12/29	DN	Р													
at Florida	1/6	DN	Р													
MISSOURI	1/9	DN	Р													
at Texas A&M	1/13	DN	Р													
MISSISSIPPI ST	1/17	DN	Р													
GEORGIA	1/20	16	5-7		714	3-4	.750	0-0	.000	1-4-5	1	2	2	3	2	13
at South Carolina	1/23	10	1-3	.3	333	0-1	.000	1-2	.500	2-0-2	3	0	0	2	0	3
at Arkansas	1/27	3	0-0		000	0-0	.000	0-0	.000	0-2-2	0	0	0	0	0	0
FLORIDA	1/31	5	0-1	(000	0-0	.000	1-2	.500	0-2-2	0	0	0	0	0	1
TENNESSEE	2/3	DN	P - Coac	hes' D	ecisio	n										
at Vanderbilt	2/6	12	5-7		714	1-1	1.000	0-0	.000	6-1-7	5	2	3	1	0	11
GONZAGA	2/10	11	1-3	.:	333	1-1	1.000	4-4	1.000	1-2-3	0	0	1	1	0	7
OLE MISS	2/13	DN	P - Coad	hes' D	ecisio	n										
at Auburn	2/17	1	0-0		000	0-0	.000	0-0	.000	0-0-0	0	0	0	0	0	0

	Career Statistics															
Year	GP-GS	Min-Avg	FG-FGA	Pct	3FG-FGA	Pct	FT-FTA	Pct	Off-Def-Tot-Avg	PF-FO	Ast	то	Blk	Stl	Pts	Avg
2023-24	7-0	58-8.3	12-21	.571	5-7	.714	6-8	.750	10-11-21-3.0	9-1	4	7	7	2	35	5.0
Career	7-0	58-8.3	12-21	.571	5-7	.714	6-8	.750	10-11-21-3.0	9-1	4	7	7	2	35	5.0



GAME 1 #16/16 KENTUCKY 86, NEW MEXICO STATE 46

NC	744						lew	al Bas Mex 1/06/23 2023-	Rupp	St. a	at K a, Le	Centu exingtor	icky				Official	is: Pat A	krianns "Ir	nsue N	Game Du Attenda	me: 8:00 PN iration: 1:53 ince: 18,438 don Brandes	B
New I	Mexico St 46		Re	cord: 0-	1																		
				FG	3P	FT	Rel	boun	ds	Fou	ıls					Blo	cks		S	hooti	ng By Pe	eriod	
NO.	Name		Min	M-A	M-A	M-A	OR	DR T	тот	PF	FD	TP	AS	то	ST	BS	BA	+/-	1 st F	G%	10-31	32.3%	
1	Kaosi Ezeagu		F 19:06	2-3	0-0	0-0	0	3	3	2	2	4	0	2	0	0	0	-17	3	РТ%	4-13	30.8%	
25	Clarence "Mon	zy" Jacksor	20:15	3-10	0-3	0-0	3	3	6	3	1	6	2	3	1	0	1	-17		Т%	5-5	100%	
0	Jaylin Jackson	-Posev (G 31:35	4-8	2-4	0-0	0	8	8	1	2	10	6	7	0	0	1	-24	2 nd F		8-25	32.0%	
3	Christian Cook			3-12	2-7	2-2	0	4	4	2	1	10	õ	1	1	0	0	-40	-	PT%	1-10	10.0%	
13	Jaden Harris			1-6	0-3	0-0	1	1	2	1	2	2	1	1	0	1	õ	-29	-	Т%	0-0	0%	
2	Jordan Rawls		24:25	1-6	1-2	0-0	0	0	0	1	0	3	0	3	0	0	1	-27	GM F	G% PT%	18-56 5-23	32.1% 21.7%	
24	Jonathan Kany	anga	17:12	1-1	0-0	0-0	0	5	5	2	0	2	0	1	0	0	0	-22	-	P1% T%	5-23	21.7%	
21	Robert Carpen	ter	23:28	3-10	0-4	3-3	2	1	3	4	3	9	1	0	0	1	0	-24	· ·			ounds: 0. 0	
Tear	n						0	2	2			0		0						Jead	ball nebu	Junus: 0, 0	
Tota	ls			18-56	5-23	5-5	6	27	33	16	11	46	10	18	2	2	3	-40					
													T	echr	ical	Fou	ls::N	ONE					
Kentu	icky - 86		Re	cord: 1-	0																		
				FG	3P	FT	R	lebou	inds	F	ouls	3				Blo	ocks		S	hooti	ng By Pe	eriod	
NO.	Name		Min	M-A	M-A	M-A	0	RDR	тот	PF	FC	TP	AS	то	ST	BS	ва	+/-	1 st F	G%	12-31	38.7%	
4	Tre Mitchell		F 35:28	3-8	0-3	3-4	3	6	9	1	4	9	5	0	1	0	1	36	3	РТ%	4-13	30.8%	
1	Justin Edwards	s (3 27:32	5-11	2-5	0-0	1	4	5	3	0	12	1	3	2	0	1	24	F	Т%	9-12	75%	
з	Adou Thiero	0		1-3	0-1	3-5	1	6	7	2	3	5	0	1	0	1	0	7	2 nd F	G%	20-34	58.8%	
12	Antonio Reeve			4-10	2-6	1-2	0		2	0	1	11	1	1	2	0	0	38	31	PT%	5-16	31.3%	
21	D.J. Wagner	(6-13	1-5	0-1	0		2	1	3		4	1	3	0	0	22	F	Т%	4-7	57.1%	
0	Rob Dillingham		19:28	6-11	2-6	3-3	0		5	2	3		3	0	2	0	0	24	GM F		32-65	49.2%	
15	Reed Sheppard	9	20:57	4-6	1-2	3-3	0		5	1	1	12	2	0	2	2	0	17	-	PT%	9-29	31.0%	
23	Jordan Burks		12:12	3-3	1-1	0-1	3		3	1	1	7	0	0	1	0	0	20	_	Т%	13-19	68.4%	
14 20	Brennan Canad Joey Hart	Da	00:46	0-0	0-0	0-0	0		1	0	0	-	1	0	0	0	0	3		Dead	Ball Rebo	ounds: 1, 0	
20	Walker Horn		00:46	0-0	0-0	0-0	0		0	0	0		0	0	0	0	0	3					
22	Kareem Watkir	20	00:46	0-0	0-0	0-0	0		0	0	0	-	0	0	0	0	0	3					
Tear		15	00.40	0-0	0-0	0-0	3		4	0	0	0	0	0	U	U	0	3					
Tota				32-65	9-29	13-19			43	11	16		17	6	13	3	2	40					
1018	115			32=00	5-25	13*18	, 1	1 32	40		10	00						ONE					
														sonn	ical	Fou	1 5 IV	ONE					
-		NMS	UKY		Points	from	1	NM	SU	KΥ	P	eriod	l by F	Perio	d S	corir	na						
		4 (1 st 17:49)	40 (2 nd (0:07)	Turno	vers		6	2	24	F		15		nd	TO							
Best	Scoring Run	6(1 st 17:49)	17(2 nd 0):07)	Paint			20	4	46	1		00		-	40	1						
Lead	l Changes		2		Secon	d Cha	ance		T	13	1	NMS	29	11	7	46							
Time	es Tied	()		Fast B	reaks		7	2	25	Γ.	ику	37										
Time	e with Lead	03:01	36:4	1	Bench			14	. 3	36			3/	4	9	86							

GAME 2 #16/16 KENTUCKY 81, TEXAS A&M-COMMERCE 61

NC	AA.					Tex.	A&I	M-C	iketba omn Rupp -24 Me	Aren	a, Leo	t Ke	ntuc	:ky		015			-	Deside 5	Game Du Attenda	me: 7:00 P tration: 1: ince: 19,6
Tex. /	&M-Commerce -	- 61	Re	cord: 0-	3											Offic	als: J	ason B	aker,	Patrick Ev:	ans, Bhara	t Hamnan:
		**		FG	3P	FT	Re	ebou	nds	Fo	uls					Blo	cks			Shootin	ng By Pe	eriod
NO.	Name		Min	M-A	M-A	M-A	OR	DR	тот	PF	FD	TP	AS	то	ST	BS	BA	+/-	1 st	FG%	11-30	36.7%
24	Jerome Brewer	r, Jr. F	32:43	4-6	3-4	1-2	0	4	4	2	1	12	2	0	0	0	0	-12		3PT%	5-17	29.4%
2	Kalen Williams	G	33:31	8-14	1-4	2-2	1	3	4	2	2	19	4	4	0	0	2	-16		FT%	3-6	50%
3	Tommie Lewis	G	26:40	6-11	5-8	1-2	0	4	4	1	1	18	1	3	1	0	0	-13	2 ⁿ	d FG%	12-26	46.2%
10	Alonzo Dodd	G	24:16	2-5	0-0	1-5	2	5	7	1	4	5	2	2	0	0	0	-6		3PT%	5-10	50.0%
11	Khaliq Abdul-M	ateen G	19:31	0-3	0-3	0-0	0	2	2	2	0	0	0	0	0	0	0	-11		FT%	2-5	40%
0	Zondrick Garre	ŧtt	19:08	2-8	0-2	0-0	2	3	5	1	2	4	0	1	0	1	0	-9	GN	I FG%	23-56	41.19
1	James "Pop" W	Veathers	18:43	0-4	0-2	0-0	0	0	0	0	0	0	2	1	0	1	1	-17		3PT%	10-27	37.0%
30	Evan Phelps		17:51	1-5	1-4	0-0	1	2	3	0	0	3	1	2	0	0	0	-11		FT%	5-11	45.5%
23	KC Ugwuakazi		07:37	0-0	0-0	0-0	0	0	0	3	0	0	0	1	0	0	0	-5		Dead	Ball Rebo	ounds: 4,
Tear	n						2	2	4			0		0								
												_										
Tota	ls			23-56	10-27	5-11	8	25	33	12	10	61	12	14	1	2	3	-20				
Tota			Po			5-11	8	25	33	12	10	61			1 ical	-	3 Is::N					
	ls :cky - 81		Re	23-56 cord: 2-		5-11 FT		25 bou		12 Fo			Т	echn		Fou	-	ONE	_	Shootii	ng By Pe	eriod
Kentu			Re	cord: 2-	0			bou		Fo		61 TP			1 ical ST	Fou	ls::N		15	Shootin FG%	ng By Pe 14-32	
Kentu	cky - 81	F	Min	cord: 2-	0 3P	FT	Re	bou	nds	Fo	uls		Т	echn		Fou	ls::N	ONE	1 ^{s1}		5,	43.8%
Kentu NO.	cky - 81 Name Tre Mitchell		Min 31:45	FG M-A	0 3P M-A	FT M-A	Re	bou	nds TOT	Fo	uls	ТР	T	echn TO	ST	Fou Blo BS	IS::N ocks BA	ONE +/-	1 st	FG%	14-32	43.8% 33.3%
Kentu NO. 4	cky - 81 Name	ı G	Min 31:45 29:55	Cord: 2- FG M-A 8-11	0 3P M-A 1-2	FT M-A 1-1	Re OR 2	bou DR 6	nds TOT 8	Fo PF 0	uls FD 3	TP 18	T(AS 1	TO 0	ST 3	Fou Blo BS	IS::N DCKS BA 0	+/-	Ĺ	FG% 3PT%	14-32 4-12	43.8% 33.3% 100%
NO. 4 0	cky - 81 Name Tre Mitchell Rob Dillingham	i G s G	Min 31:45 29:55 33:19	FG M-A 8-11 4-13	0 3P M-A 1-2 1-6	FT M-A 1-1 3-4	Re OR 2	bour DR 6 4	nds TOT 8 5	Fo PF 0 2	uls FD 3 3	TP 18 12	To AS 1 4	TO 1	ST 3	Foul Blc BS 1 0	Is::N DCks BA 0 1	+/- 11 18	Ĺ	FG% 3PT% FT%	14-32 4-12 6-6	43.89 33.39 1009 51.49
NO. 4 0	cky - 81 Name Tre Mitchell Rob Dillingham Justin Edwards	i G s G	Min 31:45 29:55 33:19 29:16	FG M-A 8-11 4-13 6-10	0 3P M-A 1-2 1-6 0-3	FT M-A 1-1 3-4 4-4	Re 0R 2 1 3	bour DR 6 4 4	nds TOT 8 5 7	Fo PF 0 2 1	uls FD 3 3 2	TP 18 12 16	To AS 1 4 1	TO 1 0	ST 3 1 0	Blc BS 1 0 0	Is::N DCks BA 0 1 0	+/- 11 18 24	Ĺ	FG% 3PT% FT% FG%	14-32 4-12 6-6 18-35	43.89 33.39 1009 51.49 36.49
NO. 4 0 1 12	cky - 81 Name Tre Mitchell Rob Dillingham Justin Edwards Antonio Reeves	i G s G s G	Min 31:45 29:55 33:19 29:16	Cord: 2-1 FG M-A 8-11 4-13 6-10 8-14	0 3P M-A 1-2 1-6 0-3 5-8	FT M-A 1-1 3-4 4-4 0-0	Re 0R 2 1 3 0	bour DR 6 4 4 6	nds TOT 8 5 7 6	Fo PF 0 2 1 2	uls FD 3 2 0	TP 18 12 16 21	To AS 1 4 1 2	TO 0 1 0 0	ST 3 1 0 0	Bio BS 1 0 0	BA 0 1 0 0	+/- 11 18 24 9	2 ⁿ	FG% 3PT% FT% d FG% 3PT%	14-32 4-12 6-6 18-35 4-11	43.8% 33.3% 100% 51.4% 36.4% 75%
NO. 4 0 1 12 21	cky - 81 Name Tre Mitchell Rob Dillingham Justin Edwards Antonio Reeves D.J. Wagner	i G s G s G	Min 31:45 29:55 33:19 29:16 32:00	cord: 2- FG M-A 8-11 4-13 6-10 8-14 5-13	0 3P M-A 1-2 1-6 0-3 5-8 0-1	FT M-A 1-1 3-4 4-4 0-0 1-1	Re 0R 2 1 3 0 0	bour DR 6 4 4 6 0	nds ToT 8 5 7 6 0	Fo PF 0 2 1 2 0	uls FD 3 2 0 3	TP 18 12 16 21 11	To AS 1 4 1 2 3	TO 0 1 0 1	ST 3 1 0 1	Blc BS 1 0 0 0 0	0 0 0 0 1 0 0 1	+/- 11 18 24 9 10	2 ⁿ	^d FG% 3PT% FT% ^d FG% 3PT% FT%	14-32 4-12 6-6 18-35 4-11 3-4	43.89 33.39 1009 51.49 36.49 759 47.89
NO. 4 0 1 12 21 15	cky - 81 Name Tre Mitchell Rob Dillingham Justin Edwards Antonio Reeves D.J. Wagner Reed Sheppard Jordan Burks	i G s G s G	Min 31:45 29:55 33:19 29:16 32:00 28:49	Cord: 2- FG M-A 8-11 4-13 6-10 8-14 5-13 1-5	0 3P M-A 1-2 1-6 0-3 5-8 0-1 1-3	FT M-A 1-1 3-4 4-4 0-0 1-1 0-0	Re 0R 2 1 3 0 0 0	bour DR 6 4 4 6 0 3	nds ToT 8 5 7 6 0 3	Fo PF 0 2 1 2 0 1	uls FD 3 2 0 3 1	TP 18 12 16 21 11 3	To AS 1 4 1 2 3 1	TO 0 1 0 1 1 1	ST 3 1 0 1 3	Bio BS 1 0 0 0 2	0 0 0 0 1 0 0 1 0 0 1 0	+/- 11 18 24 9 10 23	2 ⁿ	FG% 3PT% FT% d FG% 3PT% FT% M FG%	14-32 4-12 6-6 18-35 4-11 3-4 32-67	43.8% 33.3% 100% 51.4% 36.4% 75% 47.8% 34.8%
NO. 4 0 1 12 21 15 23	cky - 81 Name Tre Mitchell Rob Dillingham Justin Edwards Antonio Reeves D.J. Wagner Reed Sheppard Jordan Burks n	i G s G s G	Min 31:45 29:55 33:19 29:16 32:00 28:49	Cord: 2- FG M-A 8-11 4-13 6-10 8-14 5-13 1-5	0 3P M-A 1-2 1-6 0-3 5-8 0-1 1-3	FT M-A 1-1 3-4 4-4 0-0 1-1 0-0	Re 0R 2 1 3 0 0 0 2	bour DR 6 4 4 6 0 3 3	nds TOT 8 5 7 6 0 3 5	Fo PF 0 2 1 2 0 1 4	uls FD 3 2 0 3 1	TP 18 12 16 21 11 3 0	To AS 1 4 1 2 3 1	TO 0 1 0 1 1 1 0	ST 3 1 0 1 3	Bio BS 1 0 0 0 2	0 0 0 0 1 0 0 1 0 0 1 0	+/- 11 18 24 9 10 23	2 ⁿ	FG% 3PT% FT% d FG% 3PT% FT% M FG% 3PT% FT%	14-32 4-12 6-6 18-35 4-11 3-4 32-67 8-23	43.89 33.39 1009 51.49 36.49 759 47.89 34.89 90.09
NO. 4 0 1 12 21 15 23 Tean	cky - 81 Name Tre Mitchell Rob Dillingham Justin Edwards Antonio Reeves D.J. Wagner Reed Sheppard Jordan Burks n	i G s G s G	Min 31:45 29:55 33:19 29:16 32:00 28:49	cord: 2- FG M-A 8-11 4-13 6-10 8-14 5-13 1-5 0-1	0 3P M-A 1-2 1-6 0-3 5-8 0-1 1-3 0-0	FT M-A 1-1 3-4 4-4 0-0 1-1 0-0 0-0	Re OR 2 1 3 0 0 2 1 1	bour DR 6 4 4 6 0 3 3 1	nds ToT 8 5 7 6 0 3 5 2	Fo PF 0 2 1 2 0 1 4	uls FD 3 2 0 3 1 0	TP 18 12 16 21 11 3 0 0	AS 1 4 1 2 3 1 0 12	TO 0 1 0 1 1 0 1 1 0 0 3	ST 3 1 0 0 1 3 0 8	Bio BS 1 0 0 0 2 0 3	0 0 0 0 1 0 0 1 0 0 0 0 0 0 0	+/- 11 18 24 9 10 23 5 20	2 ⁿ	FG% 3PT% FT% d FG% 3PT% FT% M FG% 3PT% FT%	14-32 4-12 6-6 18-35 4-11 3-4 32-67 8-23 9-10	43.89 33.39 1009 51.49 36.49 759 47.89 34.89 90.09
NO. 4 0 1 12 21 15 23 Tean	cky - 81 Name Tre Mitchell Rob Dillingham Justin Edwards Antonio Reeves D.J. Wagner Reed Sheppard Jordan Burks n	i G s G s G	Min 31:45 29:55 33:19 29:16 32:00 28:49	cord: 2- FG M-A 8-11 4-13 6-10 8-14 5-13 1-5 0-1 32-67	0 3P M-A 1-2 1-6 0-3 5-8 0-1 1-3 0-0 8-23	FT M-A 1-1 3-4 4-4 0-0 1-1 0-0 0-0 9-10	Re OR 2 1 3 0 0 0 2 1 9	boun DR 6 4 4 6 0 3 3 1 27	nds TOT 8 5 7 6 0 3 5 2 36	Fo PF 0 2 1 2 0 1 4 10	uls FD 3 2 0 3 1 0	TP 18 12 16 21 11 3 0 0	AS 1 4 1 2 3 1 0 12	TO 0 1 0 1 1 0 1 1 0 0 3	ST 3 1 0 0 1 3 0 8	Bio BS 1 0 0 0 2 0 3	DCKS BA 0 1 0 1 0 1 0 2	+/- 11 18 24 9 10 23 5 20	2 ⁿ	FG% 3PT% FT% d FG% 3PT% FT% M FG% 3PT% FT%	14-32 4-12 6-6 18-35 4-11 3-4 32-67 8-23 9-10	43.8% 33.3% 100% 51.4% 36.4% 75% 47.8% 34.8% 90.0%
NO. 4 0 1 12 21 15 23 Tean Tota	cky - 81 Name Tre Mitchell Rob Dillingham Justin Edwards Antonio Reeves D.J. Wagner D.J. Wagner Jordan Burks n Is	n G s G s G d t	Min 31:45 29:55 33:19 29:16 32:00 28:49 14:56	cord: 2- FG M-A 8-11 4-13 6-10 8-14 5-13 1-5 0-1 32-67 Y	0 3P M-A 1-2 1-6 0-3 5-8 0-1 1-3 0-0 8-23 Point	FT M-A 1-1 3-4 4-4 0-0 1-1 0-0 0-0 9-10 9-10	Re OR 2 1 3 0 0 0 2 1 9	bour DR 6 4 4 6 0 3 3 1 27	nds TOT 8 5 7 6 0 3 5 2 36	Fo PF 0 2 1 2 0 1 4 10 JKY	uls FD 3 3 2 0 3 1 0 1 2 0 3 1 1 0	TP 18 12 16 21 11 3 0 0 81	AS 1 4 1 2 3 1 0 12 Te d by	TO 0 1 0 1 0 1 1 0 0 3 echn	ST 3 1 0 1 3 0 1 3 0 8 ical	Blo BS 1 0 0 0 2 0 3 Foul Scorri	Dis::N Dis::N Dis::N Dis::N Dis::N	+/- 11 18 24 9 10 23 5 20	2 ⁿ	FG% 3PT% FT% d FG% 3PT% FT% M FG% 3PT% FT%	14-32 4-12 6-6 18-35 4-11 3-4 32-67 8-23 9-10	43.89 33.39 1009 51.49 36.49 759 47.89 34.89 90.09
Kentu NO. 4 0 1 12 21 15 23 Tean Tota Bigg	cky - 81 Name Tre Mitchell Rob Dillingham Justin Edwards Antonio Reeves D.J. Wagner D.J. Wagner Reed Shepparc Jordan Burks n Is est lead	n G s G s G d t TAM 13 (1 st 13:28)	Min 31:45 29:55 33:19 29:16 32:00 28:49 14:56 UK 22 (2 nd	cord: 2- FG M-A 8-11 4-13 6-10 8-14 5-13 1-5 0-1 32-67 Y 1:31)	0 3P M-A 1-2 1-6 0-3 5-8 0-1 1-3 0-0 8-23 Point Turno	FT M-A 1-1 3-4 4-4 0-0 1-1 0-0 0-0 9-10 9-10	Re OR 2 1 3 0 0 0 2 1 9	boun DR 6 4 4 6 0 3 1 27 TA	nds TOT 8 5 7 6 0 3 5 2 36 MM L	Fo PF 0 2 1 2 0 1 4 10 10 17	uls FD 3 3 2 0 3 1 0 1 2 0 3 1 1 0	TP 18 12 16 21 11 3 0 0 81	AS 1 4 1 2 3 1 0 12 Te	TO 0 1 0 1 0 1 1 0 0 3 echn	ST 3 1 0 1 3 0 1 3 0 8 8 ical	Bio BS 1 0 0 0 0 2 0 3 Foul	Dis::N Dis::N Dis::N Dis::N Dis::N	+/- 11 18 24 9 10 23 5 20	2 ⁿ	FG% 3PT% FT% d FG% 3PT% FT% M FG% 3PT% FT%	14-32 4-12 6-6 18-35 4-11 3-4 32-67 8-23 9-10	43.89 33.39 1009 51.49 36.49 759 47.89 34.89 90.09
Kentu NO. 4 0 1 12 21 15 23 Tean Tota Bigg	cky - 81 Name Tre Mitchell Rob Dilingham Justin Edwards Antonio Reevez D.J. Wagner Reed Sheppard Jordan Burks n Is est lead 1 Scoring Run	n G s G s G d t	Min 31:45 29:55 33:19 29:16 32:00 28:49 14:56	cord: 2- FG M-A 8-11 4-13 6-10 8-14 5-13 1-5 0-1 32-67 Y 1:31)	0 3P M-A 1-2 1-6 0-3 5-8 0-1 1-3 0-0 8-23 Point Turne Paint	FT M-A 1-1 3-4 4-4 0-0 1-1 0-0 0-0 9-10 9-10 s fror overs	Re OR 2 1 3 0 0 0 2 1 9 m	boun DR 6 4 4 6 0 3 1 27 TA 2 2	nds TOT 8 5 7 6 0 3 5 2 36 MM L 7 16	Fo PF 0 2 1 2 0 1 4 10 JKY 42	uls FD 3 2 0 3 1 0 12	TP 18 12 16 21 11 3 0 0 81	AS 1 4 1 2 3 1 0 12 To d by 15	TO 0 1 0 1 0 1 1 0 0 1 1 0 0 3 echn Peri st 2	ST 3 1 0 1 3 0 1 3 0 8 ical	Blo BS 1 0 0 0 2 0 3 Foul Scorri	BA 0 0 1 0 0 1 0 0 1 0 0 1 0 0 1 1 0 0 1 1 0 0 1 1 0 0 1 1 0 0 1 1 0 0 0 1 1 0 0 0 1 1 0 0 0 1	+/- 11 18 24 9 10 23 5 20	2 ⁿ	FG% 3PT% FT% d FG% 3PT% FT% M FG% 3PT% FT%	14-32 4-12 6-6 18-35 4-11 3-4 32-67 8-23 9-10	43.89 33.39 1009 51.49 36.49 759 47.89 34.89 90.09
NO. 4 0 12 21 15 23 Tean Tota Bigg Best Lead	cky - 81 Name Tre Mitchell Rob Dillingham Justin Edwards Antonio Reeves D.J. Wagner D.J. Wagner Reed Shepparc Jordan Burks n Is est lead	n G s G s G d t TAM 13 (1 st 13:28)	Min 31:45 29:55 33:19 29:16 32:00 28:49 14:56 UK 22 (2 nd 9(2 nd 1	cord: 2- FG M-A 8-11 4-13 6-10 8-14 5-13 1-5 0-1 32-67 Y 1:31)	0 3P M·A 1-2 1-6 0-3 5-8 0-1 1-3 0-0 8-23 Point Turno Paint Seco	FT M-A 1-1 3-4 4-4 0-0 1-1 0-0 0-0 9-10 9-10	Re OR 2 1 3 0 0 2 1 9 n anc	boun DR 6 4 4 6 0 3 1 27 TA 2 2	nds TOT 8 5 7 6 0 3 5 2 36 7 6 7 6 7 6 7 6 7 6 7 7 7 6 7 7 7 7 7 7 7 7 7 7 7 7 7	Fo PF 0 2 1 2 0 1 4 10 10 17	Uls FD 3 2 0 3 1 0 12	TP 18 12 16 21 11 3 0 0 81 Perio	AS 1 4 1 2 3 1 0 12 12 10 12 112 112 112 1	TO 0 1 0 0 1 1 0 0 3 echn st 2 0	ST 3 1 0 0 1 3 0 1 3 0 8 ical od \$ 2nd	Foul Bic	BA 0 0 0 0 0 0 0 0 0 1 0 0 0 1 0 0 1 0 0 1 0 0 1 0 0 1 0 0 1 0 0 1 0 1 0 0 1 0 0 1 0 0 1 0 0 1 0 0 1 0 0 1 0 0 1 0 0 1 0 0 1 0 0 1 0 0 1 0 1 0 0 1 0 0 1 0 0 1 0 0 1 0 0 1 0 0 1 0 0 0 1 0 0 0 1 0 0 0 1 0 0 0 1 0 0 0 0 0 0 0 0 0 0 0 0 0	+/- 11 18 24 9 10 23 5 20	2 ⁿ	FG% 3PT% FT% d FG% 3PT% FT% M FG% 3PT% FT%	14-32 4-12 6-6 18-35 4-11 3-4 32-67 8-23 9-10	43.8% 33.3% 100% 51.4% 36.4% 75% 47.8% 34.8% 90.0%

GAME 3 #1/1 KANSAS 89, #17/16 KENTUCKY 84

NC						0	K (entu 14/23	ketball ICKY United 24 Mer	at I	Can er, Cl	sas nicago					Offici	als: Te	rry O	glesby, Ror	Game Du Attenda	ne: 8:30 PM ration: 2:14 nce: 18,780 Keith Kimble
Kentu	icky - 84		Re	cord: 2-																		
				FG	3P	FT		ebou			uls	тр	AS	то	ST		cks	+/-			ng By Pe	
	Name		Min	M-A	M-A	M-A		DR								BS	BA		15	t FG%	15-42	35.7%
4	Tre Mitchell	F		2-4	1-1	3-7	2		6	4	6	8	3	0	2	2	0	-3		3PT%	9-23	39.1%
1	Justin Edward		29:00	0-6	0-3	1-2	1		4	2	1	1	2	2	0	1	1	4		FT%	9-11	81.8%
3	Adou Thiero	G		5-10	1-3	5-6	6	7	13	2	4	16	1	1	0	0	0	-26	2r	d FG%	10-34	29.4%
12	Antonio Reeve	es G	34:01	7-25	3-17	7-7	3	5	8	2	5	24	1	1	0	0	2	-14		3PT%	3-15	20.0%
21	D.J. Wagner	G	25:11	1-12	0-3	2-4	0	2	2	2	3	4	1	0	1	0	1	-23		FT%	13-19	68.4%
0	Rob Dillinghan	n	16:04	6-12	4-5	2-2	0	2	2	5	2	18	3	2	2	0	0	15	G	M FG%	25-76	32.9%
23	Jordan Burks		10:11	0-2	0-2	0-0	1	3	4	2	1	0	2	0	0	0	0	19		3PT%	12-38	31.6%
15	Reed Sheppar	ď	15:43	4-5	3-4	2-2	0	0	0	3	1	13	1	2	4	0	0	3		FT%	22-30	73.3%
Tear	n						2	1	3			0		0						Dead	Ball Rebo	unds: 6, 0
Tota	ls			25-76	12-38	22-30	15	5 27	42	22	23	84	14	8	9	3	4	-5				
							-						Te	chn	ical	Fou	ls::N	ONE				
Kansa	as - 89		Re	cord: 3-	0																	
				FG	3P	FT	Re	bou	nds	Fo	uls	ΤР	AS	то	ST	Blo	cks	+/-		Shooti	ng By Pe	riod
NO.	Name		Min	M-A	M-A	M-A	OR	DR	тот	PF	FD	11-	AB	10	5	BS	BA	+/*	15	t FG%	13-31	41.9%
24	KJ Adams, Jr	. F	27:26	8-11	0-1	0-3	1	3	4	5	2	16	3	0	2	1	1	4		3PT%	3-11	27.3%
1	Hunter Dickin:	son C	37:06	8-12	1-2	10-11	6	15	21	3	7	27	0	3	3	0	1	5		FT%	12-13	92.3%
3	Dajuan Harris	Jr. G	37:34	7-12	5-6	4-5	0	2	2	3	3	23	7	4	0	1	0	8	2 ^r	d FG%	15-28	53.6%
13	Elmarko Jack	son G	23:42	1-4	0-2	5-6	0	1	1	3	3	7	2	3	1	0	0	2		3PT%	3-7	42.9%
15	Kevin McCulla	ar Jr. G	36:36	3-11	0-3	6-9	0															65.2%
10	Johnny Furph						U	10	10	4	6	12	10	1	1	1	1	7		FT%	15-23	
		y	11:57	0-2	0-2	0-0	0	10 1	10	4 3	6 0	12 0	10 0	1	1 0	1 0	1	7	G	FT% MFG%	15-23 28-59	47.5%
25	Nicolas Timbe		11:57 13:37	0-2 0-4	0-2 0-2						-								G			
25 23	Nicolas Timbe Parker Braun					0-0	0	1	1	3	0	0	0	1	0	0	0	3	G	M FG%	28-59	47.5%
		rlake	13:37	0-4	0-2	0-0 0-0	0	1 2	1 2	3	0	0	0	1 0	0	0	0	3 -13	G	M FG% 3PT% FT%	28-59 6-18 27-36	47.5% 33.3%
23	Parker Braun Jamari McDo	rlake	13:37 08:17	0-4 1-3	0-2 0-0	0-0 0-0 0-0	0 0	1 2 2	1 2 2	3 2 0	0 0	0 0 2	0 0 0	1 0 1	0 0	0 0 1	0 0 0	3 -13 0	G	M FG% 3PT% FT%	28-59 6-18 27-36	47.5% 33.3% 75.0%
23 11	Parker Braun Jamari McDo n	rlake	13:37 08:17	0-4 1-3	0-2 0-0 0-0	0-0 0-0 0-0	0 0 0 0 0	1 2 2 1	1 2 2 1	3 2 0	0 0 0 1	0 0 2 2	0 0 0	1 0 1 0	0 0	0 0 1	0 0 0	3 -13 0	G	M FG% 3PT% FT%	28-59 6-18 27-36	47.5% 33.3% 75.0%
23 11 Tear	Parker Braun Jamari McDo n	rlake	13:37 08:17	0-4 1-3 0-0	0-2 0-0 0-0	0-0 0-0 0-0 2-2	0 0 0 0	1 2 2 1	1 2 2 1	3 2 0 0	0 0 0 1	0 0 2 2 0	0 0 0 0 22	1 0 1 0 1 14	0 0 0 0 7	0 0 1 0	0 0 0 0 3	3 -13 0 9	G	M FG% 3PT% FT%	28-59 6-18 27-36	47.5% 33.3% 75.0%
23 11 Tear	Parker Braun Jamari McDo n	rlake	13:37 08:17	0-4 1-3 0-0 28-59	0-2 0-0 0-0 6-18	0-0 0-0 2-2 27-36	0 0 0 0 1 8	1 2 2 1 0 37	1 2 2 1 1 45	3 2 0 0 23	0 0 1 22	0 0 2 2 0 89	0 0 0 22 Te	1 0 1 1 14 echn	0 0 0 7 ical	0 0 1 0 4 Fou	0 0 0 3	3 -13 0 9	G	M FG% 3PT% FT%	28-59 6-18 27-36	47.5% 33.3% 75.0%
23 11 Tear Tota	Parker Braun Jamari McDo n	vell UK	13:37 08:17 03:46	0-4 1-3 0-0 28-59	0-2 0-0 0-0 6-18	0-0 0-0 2-2 27-36	0 0 0 0 1 8	1 2 2 1 0 37	1 2 2 1 1 45	3 2 0 23	0 0 1 22	0 0 2 2 0 89	0 0 0 22 Te	1 0 1 14 echn	0 0 0 7 ical	0 0 1 0 4 Fou	0 0 0 3 Is::N	3 -13 0 9	G	M FG% 3PT% FT%	28-59 6-18 27-36	47.5% 33.3% 75.0%
23 11 Tear Tota Bigg	Parker Braun Jamari McDoo n Is	UK 14 (2 nd 16:21)	13:37 08:17 03:46 K 9 (1 st	0-4 1-3 0-0 28-59 U 17:20)	0-2 0-0 0-0 6-18	0-0 0-0 0-0 2-2 27-36 ts from overs	0 0 0 0 1 8	1 2 2 1 0 37	1 2 1 1 45 K k	3 2 0 0 23 23	0 0 1 22	0 0 2 2 0 89	0 0 0 22 Te	1 0 1 14 echn	0 0 0 7 ical	0 0 1 0 4 Fou	0 0 0 3 Is::N	3 -13 0 9	G	M FG% 3PT% FT%	28-59 6-18 27-36	47.5% 33.3% 75.0%
23 11 Tear Tota Bigg	Parker Braun Jamari McDor n Is est lead Scoring Run	vell UK	13:37 08:17 03:46 K 9(1 st 1	0-4 1-3 0-0 28-59 U 17:20)	0-2 0-0 0-0 6-18 Poin Turn Pain	0-0 0-0 0-0 2-2 27-36 ts from overs	0 0 0 1 8	1 2 1 0 37	1 2 1 1 45 K k 4	3 2 0 23	0 0 1 22	0 0 2 2 0 89	0 0 0 22 Te	1 0 1 14 echn Peri	0 0 0 7 ical	0 0 1 0 4 Fou	0 0 0 3 Is::N	3 -13 0 9	G	M FG% 3PT% FT%	28-59 6-18 27-36	47.5% 33.3% 75.0%
23 11 Tear Tota Bigg Best	Parker Braun Jamari McDor n Is est lead	UK 14 (2 nd 16:21) 8(1 st 13:04)	13:37 08:17 03:46 9 (1 st 9 (1 st 0	0-4 1-3 0-0 28-59 U 17:20)	0-2 0-0 0-0 6-18 Poin Turn Pain Seco	0-0 0-0 0-0 2-2 27-36 ts from overs t	0 0 0 1 8	1 2 1 0 37	1 2 1 1 45 K k 4 5	3 2 0 0 23 23 23	0 0 1 22	0 0 2 2 0 89	0 0 0 22 Te 1st	1 0 1 14 echn Peri 3	0 0 0 7 ical od \$	0 0 1 0 Fou 5cor	0 0 0 3 Is::N ing iT 4	3 -13 0 9	G	M FG% 3PT% FT%	28-59 6-18 27-36	47.5% 33.3% 75.0%

GAME 4 #17/16 KENTUCKY 101, STONEHILL 67

NC	ад						St 11/	I Bask oneh 17/23 F 2023-2	ill a lupp	at Ko Arena	enti	JCky ington	1				Off	licials:	Owen:	Shortt, Lut	Game Du	me: 7:00 F iration: 1: ince: 18,9
tone	ehill - 67		Re	cord: 1-															_			
				FG	3P	FT		boun		Fo		ΤР	AS	то	sт	Blo		+/-			ng By Pe	
2 NO.	Name	ski F	Min 34:27	M-A 6-13	M-A 3-9	M-A 0-0	OR 0	DR 1	от 3	PF 1	FD 0	15	1	0	0	BS 0	ВА 0	-25	1 st	FG%	14-28 7-18	50.0%
22	Max Zegarows Pano Pavlidis	ski F	14:37	2-3	0-1	2-2	2	2	3 4	0	1	6	2	0	1	1	0	-25		3PT% FT%	7-18 2-4	38.9% 50%
3			27:50	2-3 4-11	3-8	0-0	2	2	4	0	0	11	2	3	4	0	2	-11	nd		2-4	27.89
	Jackson Benig Tony Felder	jni G G	31:45	4-11	3-8	4-6	1	2	2	0	3	15	4	1	4	0	2	-19	2"0	FG%		
10		G		4-10 3-5		4-6 0-0	1	2	3	2	3	15				0	1	-29		3PT%	4-21	19.0%
11 5	Shane O'Dell Chas Stinson	G	15:15 12:37	3-5	1-1 0-1	2-4	0	2	2	2	1	4	1	1	0	0	0	-17		FT%	6-8	75%
	Louie Semona		12:37	0-2	0-1	0-0	0	2	2	0	2	4	0	2	0	0	0	-17	GM	IFG%	24-64	37.5%
15 21	Todd Brogna		18:22	1-6	0-2	0-0	3	2	2 4	1	0	2	2	2	0	2	2	-20		3PT%	11-39	28.29
20	Nathan McGill		09:59	0-1	0-3	0-0	0	0	4	0	1	2	2	0	0	2	2	-10		FT%	8-12	66.7%
33	Ethan Meuser		07:01	0-2	0-1	0-0	0	0	0	0	0	0	1	0	1	0	0	-10		Dead	Ball Rebo	ounds:3,
33	Austin Abrams		07:01	0-2	0-2	0-0	0	1	1	1	0	0	0	1	1	0	0	-0				
12	Thatcher Stone		02:09	0-2	0-0	0-0	0	0	0	2	0	0	0	1	0	0	0	-2				
			02:09	2-4		0-0	0	0	0	2	0	5	0		0	0	1	-2				
4	Se'yphon Triple Will Rywolt	eu	01:59	2-4 0-1	1-1			1		0	0	0	0	1	-	0		-3				
30	will Hywoit				0-1	0-0	0		1			2	0	0	1	0	0	-1				
	Marel Margaret																					
34	Neal Marquarc	it	01:59	1-1	0-0	0-0	1	0	1	0	0		0		0	0	0	0				
34 Tear	n	it	01:59				3	3	6			0		1								
34	n	it	01:59	1-1 24-64	0-0	8-12	3	3		8	8		14	1 14	9	3	6	-34				
34 Tear Tota	n Ils	it		24-64	11-39		3	3	6			0	14	1 14	9	3	6					
34 Tear Tota	n	it		24-64 cord: 3-	11-39	8-12	3 10	3	6 29	8	8	0	14	1 14	9	3 Fou	6 I s: :N	-34	_	Shaati	an Bu Di	and a d
34 Tear Tota	n Ils Icky - 101	<u>tt</u>	Re	24-64 cord: 3- FG	11-39 1 3P	8-12	3 10 Ret	3 19	6 29 Is	8 Fou	8	0	14	1 14	9	3 Fou Blo	6 Is::N	-34	4.51		ng By Pe	
34 Tear Tota Centu	n Ils Icky - 101 Name		Re	24-64 cord: 3- FG M-A	11-39 1 3P M-A	8-12 FT M-A	3 10 Ret or	3 19 DR TO	6 29 Is рт	8 Fou	8 IIS FD	0 67 TP	14 To	1 14 echn	9 ical ST	3 Fou Blo BS	6 Is::N ocks BA	-34 ONE +/-	1 st	FG%	22-33	66.7%
34 Tear Tota Kentu NO. 4	n Is Icky - 101 Name Tre Mitchell	F	Re Min 30:35	24-64 cord: 3- FG M-A 7-9	11-39 1 3P M-A 1-1	8-12 FT M-A 0-0	3 10 Ret 0R 1	3 19 Dound DR TO 3	6 29 Is ot 4	8 Fou PF	8 IIS FD 0	0 67 TP 15	14 To AS 4	1 14 echn TO 2	9 ical ST 2	3 Fou Blo BS 0	6 Is::N DCks BA 1	-34 ONE +/- 23	1 st	FG% 3PT%	22-33 10-16	66.7% 62.5%
34 Tear Tota Kentu NO. 4 1	n ucky - 101 Name Tre Mitchell Justin Edward	F s G	Re Min 30:35 22:43	24-64 cord: 3- FG M-A 7-9 4-8	11-39 1 3P M-A 1-1 0-3	8-12 FT M-A 0-0 1-2	3 10 Ret 0R 1 1	3 19 00UNC DR TC 3 4	6 29 Is or 4 5	8 Fou PF 1 2 1	8 FD 0 1	0 67 TP 15 9	14 To AS 4 1	1 14 echn TO 2 2	9 ical ST 2 0	3 Fou Blo BS 0 1	6 Is::N BA 1	-34 ONE +/- 23 4	Ċ	FG% 3PT% FT%	22-33 10-16 4-4	66.7% 62.5% 100%
34 Tear Tota Kentu NO. 4 1 3	n Ils Icky - 101 Name Tre Mitchell Justin Edward Adou Thiero	F s G G	Re Min 30:35 22:43 26:49	24-64 FG M-A 7-9 4-8 2-4	11-39 1 3P M-A 1-1 0-3 0-0	8-12 FT M-A 0-0 1-2 2-2	3 10 Ret 0R 1 1 1	3 19 000000 00 TO 3 4 4	6 29 1s 5 4 5	8 Fou PF 2 1 0	8 FD 0 1 3	0 67 15 9 6	14 To AS 4 1 0	1 14 echn 2 2 0	9 ical ST 2 0 0	3 Fou BS 0 1 1	6 Is::N BA 1 1	-34 ONE +/- 23 4 19	Ċ	FG% 3PT% FT% FG%	22-33 10-16 4-4 17-28	66.7% 62.5% 100% 60.7%
34 Tear Tota NO. 4 1 3 12	n Ils Icky - 101 Tre Mitchell Justin Edward Adou Thiero Antonio Reeve	F s G G s G	Re Min 30:35 22:43 26:49 27:02	24-64 FG M-A 7-9 4-8 2-4 6-10	11-39 3P M-A 1-1 0-3 0-0 3-6	8-12 FT M-A 0-0 1-2 2-2 0-0	3 10 Ret or 1 1 1 1 1	3 19 000000 00R T0 3 4 4 4 4	6 29 15 5 5 5	8 Fou PF 1 0 0	8 FD 0 1 3 0	0 67 15 9 6 15	14 To AS 4 1 0 4	1 14 echn 2 2 0 2	9 ical 2 0 0 0	3 Fou BS 0 1 1 0	6 Is::N BA 1 1 1 0	-34 ONE +/- 23 4 19 21	Ċ	FG% 3PT% FT% FG% 3PT%	22-33 10-16 4-4 17-28 7-16	66.7% 62.5% 100% 60.7% 43.8%
34 Tear Tota NO. 4 1 3 12 21	n Is Name Tre Mitchell Justin Edward Adou Thiero Antonio Reeve D.J. Wagner	F s G vs G	Re Min 30:35 22:43 26:49 27:02 25:52	24-64 FG M-A 7-9 4-8 2-4 6-10 3-9	11-39 3P M-A 1-1 0-3 0-0 3-6 3-8	8-12 FT M-A 0-0 1-2 2-2 0-0 0-0	3 10 Ret 0R 1 1 1 1 1 0	3 19 000000 0R TO 3 4 4 4 4 5	6 29 1s 5 5 5	8 Fou PF 2 1 0 0	8 FD 0 1 3 0 0	0 67 15 9 6 15 9	14 To AS 4 1 0 4 3	1 14 echn 2 2 0 2 3	9 ical 2 0 0 1	3 Fou BS 0 1 1 0 2	6 Is::N BA 1 1 1 0 0	-34 ONE +/- 23 4 19 21 14	2 nd	FG% 3PT% FT% FG% 3PT% FT%	22-33 10-16 4-4 17-28 7-16 2-4	66.7% 62.5% 100% 60.7% 43.8% 50%
34 Tear Tota NO. 4 1 3 12 21 0	n Is Is Name Tre Mitchell Justin Edward Adou Thiero Antonio Reeve Antonio Reeve D.J. Wagner Rob Dillingharr	F S G IS G S S G	Re 30:35 22:43 26:49 27:02 25:52 23:47	24-64 FG M-A 7-9 4-8 2-4 6-10 3-9 7-10	11-39 3P M-A 1-1 0-3 0-0 3-6 3-8 3-6	8-12 FT M-A 0-0 1-2 2-2 0-0 0-0 3-4	3 10 Ret 0R 1 1 1 1 0 0	3 19 00UNC DR TC 3 4 4 4 5 5 4	6 29 5 5 5 5 4	Fou PF 2 1 0 0 1 0	8 FD 0 1 3 0 0 3	0 67 15 9 6 15 9 20	14 To AS 4 1 0 4 3 7	1 14 echn 2 2 0 2 3 3	9 ical ST 2 0 0 0 1 2	3 Fou BS 0 1 1 0 2 0	6 Is::N BA 1 1 1 0 0 0	-34 ONE +/- 23 4 19 21 14 27	2 nd	FG% 3PT% FT% FG% 3PT% FT%	22-33 10-16 4-4 17-28 7-16 2-4 39-61	66.7% 62.5% 100% 60.7% 43.8% 50% 63.9%
34 Tear Tota NO. 4 1 3 12 21 0 15	n Ils Nater Tre Mitchell Justin Edward Adou Thiero Antonio Reeve D.J. Wagner Rob Dillingham Reed Sheppar	F S G IS G S S G	Re 30:35 22:43 26:49 27:02 25:52 23:47 26:05	24-64 FG M-A 7-9 4-8 2-4 6-10 3-9 7-10 9-10	11-39 M-A 1-1 0-3 0-0 3-6 3-8 3-6 7-8	8-12 FT M-A 0-0 1-2 2-2 0-0 0-0 3-4 0-0	3 10 0R 1 1 1 1 1 0 0 0	3 19 00UNC 0R TO 3 4 4 4 5 4 5 4 3 3	6 29 5 5 5 4 3	8 Fou PF 2 1 0 0 1 0 2	8 IIS FD 0 1 3 0 0 3 1	0 67 15 9 6 15 9 20 25	14 AS 4 1 0 4 3 7 7	1 14 echn 2 2 0 2 3 3 1	9 ical ST 2 0 0 0 1 2 3	3 Fou Blc BS 0 1 1 0 2 0 2	6 bocks BA 1 1 1 0 0 0 0	-34 ONE 23 4 19 21 14 27 42	2 nd	FG% 3PT% FT% FG% 3PT% FT% FG% 3PT%	22-33 10-16 4-4 17-28 7-16 2-4 39-61 17-32	66.7% 62.5% 100% 60.7% 43.8% 50% 63.9% 53.1%
34 Tear Tota NO. 4 1 3 12 21 0 15 23	n IIS Name Tre Mitchell Justin Edwardd Adou Thiero Antonio Reeve D.J. Wagner Rob Dillingham Reed Sheppar Jordan Burks	F S G IS G S S G	Re 30:35 22:43 26:49 27:02 25:52 23:47 26:05 15:50	24-64 FG M-A 7-9 4-8 2-4 6-10 3-9 7-10 9-10 1-1	11-39 M-A 1-1 0-3 0-0 3-6 3-8 3-6 7-8 0-0	8-12 FT M-A 0-0 1-2 2-2 0-0 0-0 3-4 0-0 0-0 0-0	3 10 0R 1 1 1 1 1 0 0 0 0	3 19 00000 00 Tr 3 4 4 4 5 4 4 5 4 4 3 3 4 4 4 4 4 4 4 4	6 29 15 5 5 5 5 5 4 3 4	Fou PF 2 1 0 0 1 0 2 2 2	8 FD 0 1 3 0 0 3 1 0	0 67 15 9 6 15 9 20 25 2 2	14 Te AS 4 1 0 4 3 7 7 0	1 14 echn 2 2 0 2 3 3 1 1 1	9 ical 2 0 0 0 1 2 3 0	3 Fou Blc BS 0 1 1 0 2 0 2 0 2 0	6 ls::N BA 1 1 1 0 0 0 0 0	-34 ONE 23 4 19 21 14 27 42 21	2 nd	FG% 3PT% FT% FG% 3PT% FT% FG% 3PT% FT%	22-33 10-16 4-4 17-28 7-16 2-4 39-61 17-32 6-8	66.7% 62.5% 100% 60.7% 43.8% 50% 63.9% 53.1% 75.0%
34 Tear Tota NO. 4 1 3 12 21 0 15 23 20	n Is Is Name Tre Mitchell Justin Edward Adou Thiero Antonio Reeve D.J. Wagner Rob Dillinghan Reed Sheppar Jordan Burks Jordan Burks Jordan Parks	F S G IS G S S G	Re 30:35 22:43 26:49 27:02 25:52 23:47 26:05	24-64 FG M-A 7-9 4-8 2-4 6-10 3-9 7-10 9-10	11-39 M-A 1-1 0-3 0-0 3-6 3-8 3-6 7-8	8-12 FT M-A 0-0 1-2 2-2 0-0 0-0 3-4 0-0	3 10 0R 1 1 1 1 1 0 0 0	3 19 000000 3 4 4 5 4 5 4 3 3 4 4 4 5 4 4 4 0	6 29 5 5 5 5 4 3 1 0	Fou PF 2 1 0 0 1 0 2 2 2	8 IIS FD 0 1 3 0 0 3 1	0 67 15 9 6 15 9 20 25 2 0	14 AS 4 1 0 4 3 7 7	1 14 echn 2 2 0 2 3 3 1 1 0	9 ical ST 2 0 0 0 1 2 3	3 Fou Blc BS 0 1 1 0 2 0 2	6 bocks BA 1 1 1 0 0 0 0	-34 ONE 23 4 19 21 14 27 42	2 nd	FG% 3PT% FT% FG% 3PT% FT% FG% 3PT% FT%	22-33 10-16 4-4 17-28 7-16 2-4 39-61 17-32 6-8	66.7% 62.5% 100% 60.7% 43.8% 50% 63.9% 53.1% 75.0%
34 Tear Tota NO. 4 1 3 12 21 0 15 23 20 Tear	n IIS Name Tre Mitchell Justin Edward Adou Thiero Antonio Reeve D.J. Wagner Rob Dillinghan Reed Sheppar Jordan Burks Joey Hart n	F S G IS G S G	Re 30:35 22:43 26:49 27:02 25:52 23:47 26:05 15:50	24-64 FG M-A 7-9 4-8 2-4 6-10 3-9 7-10 9-10 1-1 0-0	11-39 M-A 1-1 0-3 0-0 3-6 3-8 3-6 7-8 0-0 0-0 0-0	8-12 FT M-A 0-0 1-2 2-2 0-0 0-0 0-0 3-4 0-0 0-0 0-0 0-0	3 10 Ret 0R 1 1 1 1 1 0 0 0 0 0 0 1	3 19 000000 000 T 10 3 4 4 4 4 4 4 5 5 4 4 3 3 4 4 0 0 0	6 29 5 5 5 5 5 1 3 1 0	Fou PF 2 1 0 0 1 0 2 2 0	8 FD 0 1 3 0 0 3 1 0 0 0 3 1 0 0	0 67 15 9 6 15 9 20 25 2 0 0	14 Te 4 1 0 4 3 7 7 0 0	1 14 echn 2 2 0 2 3 3 1 1 0 0	9 ical 2 0 0 0 1 2 3 0 0 0	3 Fou BS 0 1 1 0 2 0 2 0 0 0	6 Is::N BA 1 1 1 1 0 0 0 0 0 0 0	-34 ONE +/- 23 4 19 21 14 27 42 21 -1	2 nd	FG% 3PT% FT% FG% 3PT% FT% FG% 3PT% FT%	22-33 10-16 4-4 17-28 7-16 2-4 39-61 17-32 6-8	66.7% 62.5% 100% 60.7% 43.8%
34 Tear Tota NO. 4 1 3 12 21 0 15 23 20	n IIS Name Tre Mitchell Justin Edward Adou Thiero Antonio Reeve D.J. Wagner Rob Dillinghan Reed Sheppar Jordan Burks Joey Hart n	F S G IS G S G	Re 30:35 22:43 26:49 27:02 25:52 23:47 26:05 15:50	24-64 FG M-A 7-9 4-8 2-4 6-10 3-9 7-10 9-10 1-1	11-39 M-A 1-1 0-3 0-0 3-6 3-8 3-6 7-8 0-0	8-12 FT M-A 0-0 1-2 2-2 0-0 0-0 0-0 3-4 0-0 0-0 0-0 0-0	3 10 Ret 0R 1 1 1 1 1 0 0 0 0 0 0 1	3 19 000000 000 T 10 3 4 4 4 4 4 4 5 5 4 4 3 3 4 4 0 0 0	6 29 5 5 5 5 4 3 1 0	Fou PF 2 1 0 0 1 0 2 2 0	8 FD 0 1 3 0 0 3 1 0 0 0 3 1 0 0	0 67 15 9 6 15 9 20 25 2 0	14 Te AS 4 1 0 4 3 7 7 0 0 0 26	1 14 echn 2 2 0 2 3 3 1 1 0 0 1 4	9 ical 2 0 0 1 2 3 0 0 1 2 3 0 0 8	3 Fou Blc BS 0 1 1 0 2 0 0 2 0 0 0 0	6 ls::N BA 1 1 1 0 0 0 0 0 0 0 3	-34 ONE +/- 23 4 19 21 14 27 42 21 -1 34	2 nd	FG% 3PT% FT% FG% 3PT% FT% FG% 3PT% FT%	22-33 10-16 4-4 17-28 7-16 2-4 39-61 17-32 6-8	66.7% 62.5% 100% 60.7% 43.8% 50% 63.9% 53.1% 75.0%
34 Tear Tota NO. 4 1 3 12 21 0 15 23 20 Tear	n IIS Name Tre Mitchell Justin Edward Adou Thiero Antonio Reeve D.J. Wagner Rob Dillinghan Reed Sheppar Jordan Burks Joey Hart n	s G G Is G I d	Re Min 30:35 22:43 26:49 27:02 25:52 23:47 26:05 15:50 01:17	24-64 FG M-A 7-9 4-8 2-4 6-10 3-9 7-10 9-10 1-1 0-0 39-61	11-39 M-A 1-1 0-3 0-0 3-6 3-8 3-6 7-8 0-0 0-0 0-0	8-12 FT M-A 0-0 1-2 2-2 0-0 0-0 0-0 3-4 0-0 0-0 0-0 0-0	3 10 Ret 0R 1 1 1 1 1 0 0 0 0 0 0 1	3 19 000000 000 T 10 3 4 4 4 4 4 4 5 5 4 4 3 3 4 4 0 0 0	6 29 5 5 5 5 5 1 3 1 0	Fou PF 2 1 0 0 1 0 2 2 0	8 FD 0 1 3 0 0 3 1 0 0 0 3 1 0 0	0 67 15 9 6 15 9 20 25 2 0 0	14 Te AS 4 1 0 4 3 7 7 0 0 0 26	1 14 echn 2 2 0 2 3 3 1 1 0 0 1 4	9 ical 2 0 0 1 2 3 0 0 1 2 3 0 0 8	3 Fou Blc BS 0 1 1 0 2 0 0 2 0 0 0 0	6 ls::N BA 1 1 1 0 0 0 0 0 0 0 3	-34 ONE +/- 23 4 19 21 14 27 42 21 -1	2 nd	FG% 3PT% FT% FG% 3PT% FT% FG% 3PT% FT%	22-33 10-16 4-4 17-28 7-16 2-4 39-61 17-32 6-8	66.7% 62.5% 100% 60.7% 43.8% 50% 63.9% 53.1% 75.0%
34 Tear Tota NO. 4 1 3 12 21 0 15 23 20 Tear Tota	n is vicky - 101 Name Tre Mitchell Jusin Edward Adou Thiero Antonio Reeve D.J. Wagner Rob Dillinghan Rob Dillinghan Rob Dillinghan Rob Dillinghan Nagner	s F G G S G G d d STO	Re 30:35 22:43 26:49 27:02 25:52 23:47 26:05 15:50 01:17	24-64 cord: 3- FG M-A 7-9 4-8 2-4 6-10 3-9 7-10 9-10 1-1 0-0 39-61	11-39 M-A 1-1 0-3 0-0 3-6 3-8 3-6 7-8 0-0 0-0 0-0	8-12 FT M-A 0-0 1-2 2-2 0-0 0-0 0-0 0-0 0-0 0-0 6-8	3 10 0R 1 1 1 1 1 1 0 0 0 0 0 0 1 5	3 19 000000 000 T 10 3 4 4 4 4 4 4 5 5 4 4 3 3 4 4 0 0 0	6 29 15 5 5 5 5 4 1 0 1 6	Fou PF 2 1 0 0 1 0 2 2 0	8 FD 0 1 3 0 0 3 1 0 0 0 8	0 67 15 9 6 15 9 20 25 2 0 0 101	14 Te 4 1 0 4 3 7 7 0 0 0 26 Te	1 14 echn 2 2 2 0 2 3 3 1 1 0 0 0 14 echn	9 ical 2 0 0 1 2 3 0 0 1 2 3 0 0 1 2 3 0 0 1 2 3 0 0 1 2 3 0 0 0 1 2 3 0 0 0 1 2 3 0 0 0 1 1 2 1 2 1 1 2 1 1 2 1 1 2 1 1 2 1 2 1 1 2 1 1 2 1 1 2 1 1 2 1 1 2 1 1 2 1 1 2 1 1 2 1 1 2 1 1 2 1 1 2 1 2 1 1 1 2 1 1 1 2 1 1 1 1 2 1 1 1 1 1 2 1 1 1 1 1 1 1 1 1 1 2 1	3 Fou Blc BS 0 1 1 0 2 0 0 2 0 0 0 0	6 ls::N BA 1 1 1 1 0 0 0 0 0 0 0 0 0 0 0 0 1 s::N	-34 ONE +/- 23 4 19 21 14 27 42 21 -1 34	2 nd	FG% 3PT% FT% FG% 3PT% FT% FG% 3PT% FT%	22-33 10-16 4-4 17-28 7-16 2-4 39-61 17-32 6-8	66.7% 62.5% 100% 60.7% 43.8% 50% 63.9% 53.1% 75.0%
34 Tear Tota NO. 4 1 3 12 21 0 15 23 20 Tear Tota Bigg	n Is koky - 101 Name Tre Michell Justin Edward Adou Thiero Antonio Reeve D.J. Wagner No Dillinghan Reed Shepgan Jordan Burks Joey Hart n Is	F s G bis G d d STO 6 (1 st 18:20) 2	Re Min 30:35 22:43 26:49 27:02 25:52 23:47 26:05 15:50 01:17 UKN VKN	24-64 cord: 3- FG M-A 7-9 4-8 2-4 6-10 3-9 7-10 9-10 1-1 0-0 39-61 (11-39 1 3P M-A 1-1 0-3 0-0 3-6 3-8 3-8 3-8 3-8 0-0 0-0 17-32 Points Turnov	8-12 FT M-A 0-0 1-2 2-2 0-0 0-0 0-0 0-0 0-0 6-8 from	3 10 0R 1 1 1 1 1 1 0 0 0 0 0 0 1 5	3 19 DDR TT 3 4 4 4 5 5 4 4 4 4 5 5 5 5 5 5 5 5 5 5 5 5 5	6 29 5 5 5 5 5 5 5 1 6 0 1 6 0	Fou PF 2 1 0 0 1 0 2 2 0 8 KY	8 FD 0 1 3 0 0 3 1 0 0 0 8	0 67 15 9 6 15 9 20 25 2 0 0 101	14 Te 4 1 0 4 3 7 7 0 0 0 26 Te	1 14 echn 2 2 0 2 3 3 1 1 0 0 14 echn Perio	9 ical 2 0 0 1 2 3 0 0 1 2 3 0 0 1 2 3 0 0 0 1 2 3 0 0 0 1 2 3 0 0 0 0 1 2 3 0 0 0 0 0 0 0 0 0 0 0 0 0 0 0 0 0 0	3 Fou Blc Bs 0 1 1 1 0 2 0 2 0 0 0 5 6 Fou	6 Is::N BA 1 1 1 0 0 0 0 0 0 0 0 0 0 0 0 0	-34 ONE +/- 23 4 19 21 14 27 42 21 -1 34	2 nd	FG% 3PT% FT% FG% 3PT% FT% FG% 3PT% FT%	22-33 10-16 4-4 17-28 7-16 2-4 39-61 17-32 6-8	66.7% 62.5% 100% 60.7% 43.8% 50% 63.9% 53.1% 75.0%
34 Tear Tota NO. 4 1 3 12 21 0 15 23 20 Tear Tota Bigg	n Is koky - 101 Name Tre Michell Justin Edward Adou Thiero Antonio Reeve D.J. Wagner No Dillinghan Reed Shepgan Jordan Burks Joey Hart n Is	s F G G S G G d d STO	Re Min 30:35 22:43 26:49 27:02 25:52 23:47 26:05 15:50 01:17 UKN VKN	24-64 cord: 3- FG M-A 7-9 4-8 2-4 6-10 3-9 7-10 9-10 1-1 0-0 39-61 (11-39 M-A 1-1 0-3 0-0 3-6 3-8 3-6 7-8 0-0 0-0 17-32 Points	8-12 FT M-A 0-0 1-2 2-2 0-0 0-0 0-0 0-0 0-0 6-8 from	3 10 0R 1 1 1 1 1 1 0 0 0 0 0 0 1 5	3 19 000000 000000 3 4 4 4 4 4 4 4 4 4 5 5 4 4 4 4 5 5 8 4 4 0 0 0 0 3 1 3 5 5 8 5 7 8 5 8 7 8 7 8 7 8 7 8 7 8 7 8	6 29 5 5 5 5 5 5 5 1 6 0 1 6 0	Fou PF 2 1 0 0 1 0 2 2 0 8	8 FD 0 1 3 0 0 3 1 0 0 3 8 8	0 67 15 9 6 15 9 20 25 2 0 0 101	14 AS 4 1 0 4 3 7 0 0 26 by F 1st	1 14 echn 2 2 0 2 2 0 2 2 3 3 1 1 0 0 14 echn 14 echn 2 2 2 0 2 2 3 3 1 1 1 0 0 14 14 14 14 14 14 14 14 14 14 14 14 14	9 ical 2 0 0 0 1 2 3 0 0 1 2 3 0 0 0 8 ical 6 4 5 7 0 0 0 0 1 2 3 0 0 0 0 0 0 0 0 0 0 0 0 0 0 0 0 0 0	3 Fou Blc BS 0 1 1 1 0 2 0 0 0 0 0 6 Fou Fou	6 Is::N BA 1 1 1 0 0 0 0 0 0 0 0 0 0 0 0 0	-34 ONE +/- 23 4 19 21 14 27 42 21 -1 34	2 nd	FG% 3PT% FT% FG% 3PT% FT% FG% 3PT% FT%	22-33 10-16 4-4 17-28 7-16 2-4 39-61 17-32 6-8	66.7% 62.5% 100% 60.7% 43.8% 50% 63.9% 53.1% 75.0%
34 Tear Tota NO. 4 1 3 12 21 0 15 23 20 Tear Tota Bigg Best	n Is koky - 101 Name Tre Michell Justin Edward Adou Thiero Antonio Reeve D.J. Wagner No Dillinghan Reed Shepgan Jordan Burks Joey Hart n Is	F s G bis G d d STO 6 (1 st 18:20) 2	Re Min 30:35 22:43 26:49 27:02 25:52 23:47 26:05 15:50 01:17 UKN VKN	24-64 cord: 3- FG M-A 7-9 4-8 2-4 6-10 3-9 7-10 9-10 1-1 0-0 39-61 ():56) ():55)	11-39 1 3P M-A 1-1 0-3 0-0 3-6 3-8 3-8 3-8 3-8 0-0 0-0 17-32 Points Turnov	8-12 FT M-A 0-0 1-2 2-2 0-0 0-0 0-0 0-0 0-0 0-0 0	3 10 Ret 0R 1 1 1 1 1 0 0 0 0 0 1 5	3 19 DDR TT 3 4 4 4 5 5 4 4 4 4 5 5 5 5 5 5 5 5 5 5 5 5 5	6 29 15 5 5 5 5 5 5 5 5 5 5 5 5 5 5 5 5 5 5	Fou PF 2 1 0 0 1 0 2 2 0 8 KY	8 FD 0 1 3 0 0 3 1 0 0 3 8 8	0 67 15 9 6 15 9 20 25 2 0 0 101	14 Te 4 1 0 4 3 7 7 0 0 0 26 Te by F	1 14 echn 2 2 0 2 3 3 1 1 0 0 14 echn 2 2 3 3 1 1 1 0 0 14	9 ical 2 0 0 0 1 2 3 0 0 1 2 3 0 0 0 8 ical 6 4 5 7 0 0 0 0 1 2 3 0 0 0 0 0 0 0 0 0 0 0 0 0 0 0 0 0 0	3 Fou Blc Bs 0 1 1 0 2 0 2 0 0 2 0 0 5 0 Fou	6 Is::N BA 1 1 1 0 0 0 0 0 0 0 0 0 0 0 0 0	-34 ONE +/- 23 4 19 21 14 27 42 21 -1 34	2 nd	FG% 3PT% FT% FG% 3PT% FT% FG% 3PT% FT%	22-33 10-16 4-4 17-28 7-16 2-4 39-61 17-32 6-8	66.7% 62.5% 100% 60.7% 43.8% 50% 63.9% 53.1% 75.0%

GAME 5 #16/16 KENTUCKY 96, SAINT JOSEPH'S 88 (OT)

N	TAA.					-	int 11/3	Jos 20/23	ketball eph': Rupp A 24 Men'	s at	Ker Lexin	ntuo			011	icials:	Terry	Oglest	ay, G	larrick Shar	Game Du Attenda	me: 7:00 PN iration: 2:1/ ince: 18,68/ m Covingtor
Sain	Joseph's - 88		Re	cord: 3-															_			
				FG	3P	FT		bou		Fou		тр	AS	то	ST	Blo		+/-			ng By Pe	
-	. Name		Min	M-A	M-A	M-A		DR	-	PF	FD		-			BS	BA		15	t FG%	14-36	38.9%
13	Rasheer Fleming	F		3-8	0-2	0-2	4	5	9	3	1	6	0	3	0	1	0	-12		3PT%	6-17	35.3%
23	Anthony Finkley	F		1-6	1-5	0-0	1	1	2	1	0	3	0	0	0	0	1	12		FT%	4-4	100%
2	Erik Reynolds II	G		9-17	6-12	4-4	0	3	3	0	~ .	28	5	2	1	0	1	-9	2r	nd FG%	15-31	48.4%
3	Cameron Brown	G		6-10	5-8	0-0	2	2	4	4	0	17	0	1	0	0	1	2		3PT%	8-17	47.1%
11	Xzayvier Brown	G		6-12	3-5	2-2	0	6	6	3		17	6	0	3	0	2	-5		FT%	1-4	25%
5	Lynn Greer III		33:52	3-11	0-1	2-2	1	4	5	3		8	4	4	1	0	3	-17	:C	TFG%	3-8	37.5%
22	Christ Essandoko		31:41	4-7	0-1	1-2	4	5	9	4	1	9	2	1	0	1	0	-7		3PT%	1-3	33.3%
0	Kacper Klaczek		14:55	0-4	0-3	0-0	0	1	1	3	0	0	2	2	0	1	0	0		FT%	4-4	100%
32	Charles Coleman		02:03	0-0	0-0	0-0	0	0	0	0	0	0	1	1	0	0	0	-4	G	M FG%	32-75	42.7%
Tea	m						2	1	3			0		0						3PT%	15-37	40.5%
Tota	als			32-75	15-37	9-12	14	28	42	21	10	88	20	14	5	3	8	-8		FT%	9-12	75.0%
			_			0 12	14	20	42	21	10	00			-		-	ONE		Dead	Ball Rebo	ounds: 1, 0
Kent	ucky - 96		Re	cord: 4-		FT			unds		uls		Te	echni	ical	Foul	s::N	ONE				ounds: 1, 0
	ucky - 96 . Name		Re	cord: 4-	1		R	ebou	~	Fo		TP		chni	-	Foul	-	-	15		Ball Rebo ng By Pe 14-29	
		F	Min	cord: 4-	-1 3P	FT	R	ebou	unds	Fo	uls		Te	echni	ical	Foul	s::N	ONE	1 ⁴	Shooti	ng By Pe	eriod
NO	Name	F	Min 41:24	cord: 4- FG M-A	-1 3P M-A	FT M-A	R	ebou DR 3	unds TOT	Fo	uls FD	ТР	Te AS	TO	st	Foul Blo BS	S::N	ONE +/-	15	Shooti	ng By Pe 14-29	eriod 48.3%
NO 4	Name Tre Mitchell		Min 41:24 28:07	cord: 4- FG M-A 7-15	-1 ЗР м-а 4-10	FT M-A 4-6	Ri OF	ebou DR 3	unds TOT 6	Fo PF 2	uls FD 5	TP 22	Te AS 4	TO 0	ST	Blc BS 4	s::N cks BA 2	ONE +/- 5	Ĺ	Shooti If FG% 3PT%	ng By Pe 14-29 7-13	eriod 48.3% 53.8%
NO 4	Name Tre Mitchell Justin Edwards	G	Min 41:24 28:07 30:40	cord: 4- FG M-A 7-15 4-6	1 3P M-A 4-10 2-3	FT M-A 4-6 2-2	R or 3	ebou DR 3 2	Inds TOT 6 3	Fo PF 2	FD 5 2	TP 22 12	Te AS 4 1	TO 0 0	ST	Foul BIC BS 4	s::N bcks BA 2 0	+/- 5 -5	Ĺ	Shooti ^{It} FG% 3PT% FT%	ng By Pe 14-29 7-13 6-7	48.3% 53.8% 85.7%
NO 4 1 3	Name Tre Mitchell Justin Edwards Adou Thiero	G	Min 41:24 28:07 30:40 31:52	Cord: 4- FG M-A 7-15 4-6 3-6	1 3P M-A 4-10 2-3 0-1	FT M-A 4-6 2-2 1-4	R oF 3 1 0	ebou DR 3 2 5	unds TOT 6 3 5	Fc PF 2 1 2	FD 5 2 4	TP 22 12 7	AS 4 1 0	TO 0 0 0	ST 1 3	Foul BIC BS 4 1 0	s::N ocks BA 2 0 0	+/- 5 -5 6	Ĺ	Shooti If FG% 3PT% FT% Md FG%	ng By Pe 14-29 7-13 6-7 15-29	eriod 48.3% 53.8% 85.7% 51.7%
NO 4 1 3 12	Name Tre Mitchell Justin Edwards Adou Thiero Antonio Reeves	G G G	Min 41:24 28:07 30:40 31:52	Cord: 4- FG M-A 7-15 4-6 3-6 7-9	1 3P M-A 4-10 2-3 0-1 3-3	FT M-A 4-6 2-2 1-4 3-4	R oF 3 1 0 0	ebou 3 2 5 5	Inds TOT 6 3 5 5	Fc PF 2 1 2 0	UIS FD 5 2 4 2	TP 22 12 7 20	AS 4 1 0 3	TO 0 0 0 0	ST 1 3 0	Foul BS 4 1 0	s::N BA 2 0 0 0	+/- 5 -5 6 4	2 ^r	Shooti FG% 3PT% FT% nd FG% 3PT%	ng By Pe 14-29 7-13 6-7 15-29 3-9	eriod 48.3% 53.8% 85.7% 51.7% 33.3%
NO 4 1 3 12 21	Name Tre Mitchell Justin Edwards Adou Thiero Antonio Reeves D.J. Wagner	G G G	Min 41:24 28:07 30:40 31:52 35:45	cord: 4- FG M-A 7-15 4-6 3-6 7-9 7-17	1 M-A 4-10 2-3 0-1 3-3 1-4	FT M-A 4-6 2-2 1-4 3-4 7-8	R) 0F 3 1 0 0 1	ebou 3 2 5 5 2	Inds TOT 6 3 5 5 5 3	Fo PF 2 1 2 0 2	FD 5 2 4 2 4	TP 22 12 7 20 22	AS 4 1 0 3 6	Chni Chni 0 0 0 0 3	ST 1 3 0 1	Foul BS 4 1 0 1	s::N BA 2 0 0 0 1	+/- 5 -5 6 4 7	2 ^r	Shooti FG% 3PT% FT% ^{1d} FG% 3PT% FT%	ng By Pe 14-29 7-13 6-7 15-29 3-9 3-8	48.3% 53.8% 85.7% 51.7% 33.3% 37.5%
NO 4 1 3 12 21 0	Name Tre Mitchell Justin Edwards Adou Thiero Antonio Reeves D.J. Wagner Rob Dillingham	G G G	Min 41:24 28:07 30:40 31:52 35:45 25:32	FG M-A 7-15 4-6 3-6 7-9 7-17 5-10	1 3P M-A 4-10 2-3 0-1 3-3 1-4 2-3	FT M-A 4-6 2-2 1-4 3-4 7-8 1-2	R of 3 1 0 0 1 0	ebou 3 2 5 5 2 5	Jnds TOT 6 3 5 5 5 3 5	Fo PF 2 1 2 0 2 1	FD 5 2 4 2 4 3	TP 22 12 7 20 22 13	AS 4 1 0 3 6 6	TO 0 0 0 0 3 1	ST 1 3 0 1	Bio BS 4 1 0 1 1 0	s::N BA 2 0 0 0 1 0	+/- 5 -5 6 4 7 4	2 ^r	Shooti FG% 3PT% FT% d ^d FG% 3PT% FT% TFG%	ng By Pe 14-29 7-13 6-7 15-29 3-9 3-8 4-6	eriod 48.3% 53.8% 85.7% 51.7% 33.3% 37.5% 66.7%
NO 4 1 3 12 21 0 15	Name Tre Mitchell Justin Edwards Adou Thiero Antonio Reeves D.J. Wagner Rob Dillingham Reed Sheppard Jordan Burks	G G G	Min 41:24 28:07 30:40 31:52 35:45 25:32 25:32 25:11	cord: 4- FG M-A 7-15 4-6 3-6 7-9 7-17 5-10 0-1	1 3P M-A 4-10 2-3 0-1 3-3 1-4 2-3 0-1	FT M-A 4-6 2-2 1-4 3-4 7-8 1-2 0-0	Ri OF 3 1 0 1 0 0 0	ebou 3 2 5 5 2 5 4	Inds TOT 6 3 5 5 3 5 4	Fc PF 2 1 2 0 2 1 1	FD 5 2 4 2 4 3 0	TP 22 12 7 20 22 13 0	AS 4 1 0 3 6 6 4	TO 0 0 0 3 1 3	ST 1 1 3 0 1 1 5	Bio BS 4 1 0 1 1 0 0	s::N BA 2 0 0 0 1 0 0	+/- 5 -5 6 4 7 4 16	2 ^r :C	Shooti # FG% 3PT% FT% df FG% 3PT% FT% 0T FG% 3PT%	ng By Pe 14-29 7-13 6-7 15-29 3-9 3-8 4-6 2-3	eriod 48.3% 53.8% 85.7% 51.7% 33.3% 37.5% 66.7% 66.7%
NO 4 1 3 12 21 0 15 23	Name Tre Mitchell Justin Edwards Adou Thiero Antonio Reeves D.J. Wagner Rob Dillingham Reed Sheppard Jordan Burks m	G G G	Min 41:24 28:07 30:40 31:52 35:45 25:32 25:32 25:11	cord: 4- FG M-A 7-15 4-6 3-6 7-9 7-17 5-10 0-1	1 3P M-A 4-10 2-3 0-1 3-3 1-4 2-3 0-1	FT M-A 4-6 2-2 1-4 3-4 7-8 1-2 0-0	Ri OF 3 1 0 1 0 0 1 0 1 0 1 0 1 0 1 0 1	ebou 3 2 5 5 2 5 4	Inds TOT 6 3 5 5 3 5 4 1	Fc PF 2 1 2 0 2 1 1	FD 5 2 4 2 4 3 0 1	TP 22 12 7 20 22 13 0 0	AS 4 1 0 3 6 6 4	TO 0 0 0 0 3 1 3 2	ST 1 1 3 0 1 1 5	Bio BS 4 1 0 1 1 0 0	s::N BA 2 0 0 0 1 0 0	+/- 5 -5 6 4 7 4 16	2 ^r :C	Shooti ¹⁴ FG% 3PT% FT% ^{1d} FG% 3PT% FT% 3PT% FT% FT%	ng By Pe 14-29 7-13 6-7 15-29 3-9 3-8 4-6 2-3 9-12	eriod 48.3% 53.8% 85.7% 51.7% 33.3% 37.5% 66.7% 66.7% 66.7% 75%
NO 4 1 3 12 21 0 15 23 Tea	Name Tre Mitchell Justin Edwards Adou Thiero Antonio Reeves D.J. Wagner Rob Dillingham Reed Sheppard Jordan Burks m	G G G	Min 41:24 28:07 30:40 31:52 35:45 25:32 25:32 25:11	FG M-A 7-15 4-6 3-6 7-9 7-17 5-10 0-1 0-0	1 3P M-A 4-10 2-3 0-1 3-3 1-4 2-3 0-1 0-0	FT M-A 4-6 2-2 1-4 3-4 7-8 1-2 0-0 0-1	Ri OF 3 1 0 1 0 1 0 1 0 1 0 1 0 1 0 1 1	ebou 3 DR 3 2 5 5 2 5 4 1 4	Jnds TOT 6 3 5 5 3 5 4 1 5	Fo PF 2 1 2 0 2 1 1 1 1	FD 5 2 4 2 4 3 0 1	TP 22 12 7 20 22 13 0 0 0	AS 4 1 0 3 6 6 4 0 24	TO 0 0 0 0 3 1 3 2 0 9	ST 1 1 1 3 0 1 1 5 0 12	Bic Bic Bic Bic Bic Bic Bic Bic Bic Bic Bic Bic Bic Bic Bic Bic Bic Bic Bic Bic Bic Bic Bic Constant Constant Constant Constant Constant Constant Constant Constant Constant Constant Constant Constant Constant Constant Constant Constant Constant Constant Constant Constant Constant Constant Constant Constant Constant Constant Constant Constant Constant Constant Constant Constant Constant Constant Constant Constant Constant Constant Constant Constant Constant Constant Constant Constant Constant Constant Constant Constant Constant Constant Constant Constant Constant Constant Constant Constant Constant Constant Constant Constant Constant Constant Constant Constant Constant Constant Constant Constant Constant Constant Constant Constant Constant Constant Constant Constant Constant Constant Constant Constant Constant Constant Constant Constant Constant Constant Constant Constant Constant Constant Constant Constant Constant Constant Constant Constant Constant Constant Constant Constant Constant Constant Constant Constant Constant Constant Constant Constant Constant Constant Constant Constant Constant Constant Constant Constant Constant Constant Constant Constant Constant Constant Constant Constant Constant Constant Constant Constant Constant Constant Constant Constant Constant Constant Constant Constant Constant Constant Constant Constant Constant Constant Constant Constant Constant Constant Constant Constant Constant Constant Constant Constant Constant Constant Constant Constant Constant 	s::N bcks BA 2 0 0 0 0 1 0 0 0 0 3	+/- 5 -5 6 4 7 4 16 3 8	2 ^r :C	Shooti ¹⁴ FG% 3PT% FT% ^{1d} FG% 3PT% FT% 3PT% FT% M FG%	ng By Pe 14-29 7-13 6-7 15-29 3-9 3-8 4-6 2-3 9-12 33-64	riod 48.3% 53.8% 85.7% 51.7% 33.3% 37.5% 66.7% 66.7% 75% 51.6%
NO 4 1 3 12 21 0 15 23 Tea	Name Tre Mitchell Justin Edwards Adou Thiero Antonio Reeves D.J. Wagner Rob Dillingham Reed Sheppard Jordan Burks m als	G G G	Min 41:24 28:07 30:40 31:52 35:45 25:32 25:32 25:11	FG M-A 7-15 4-6 3-6 7-9 7-17 5-10 0-1 0-0	1 3P M-A 4-10 2-3 0-1 3-3 1-4 2-3 0-1 0-0	FT M-A 4-6 2-2 1-4 3-4 7-8 1-2 0-0 0-1	Ri OF 3 1 0 1 0 1 0 1 0 1 0 1 0 1 0 1 1	ebou 3 DR 3 2 5 5 2 5 4 1 4	Jnds TOT 6 3 5 5 3 5 4 1 5	Fo PF 2 1 2 0 2 1 1 1 1	FD 5 2 4 2 4 3 0 1	TP 22 12 7 20 22 13 0 0 0	AS 4 1 0 3 6 6 4 0 24	TO 0 0 0 0 3 1 3 2 0 9	ST 1 1 1 3 0 1 1 5 0 12	Bic Bic Bic Bic Bic Bic Bic Bic Bic Bic Bic Bic Bic Bic Bic Bic Bic Bic Bic Bic Bic Bic Bic Constant Constant Constant Constant Constant Constant Constant Constant Constant Constant Constant Constant Constant Constant Constant Constant Constant Constant Constant Constant Constant Constant Constant Constant Constant Constant Constant Constant Constant Constant Constant Constant Constant Constant Constant Constant Constant Constant Constant Constant Constant Constant Constant Constant Constant Constant Constant Constant Constant Constant Constant Constant Constant Constant Constant Constant Constant Constant Constant Constant Constant Constant Constant Constant Constant Constant Constant Constant Constant Constant Constant Constant Constant Constant Constant Constant Constant Constant Constant Constant Constant Constant Constant Constant Constant Constant Constant Constant Constant Constant Constant Constant Constant Constant Constant Constant Constant Constant Constant Constant Constant Constant Constant Constant Constant Constant Constant Constant Constant Constant Constant Constant Constant Constant Constant Constant Constant Constant Constant Constant Constant Constant Constant Constant Constant Constant Constant Constant Constant Constant Constant Constant Constant Constant Constant Constant Constant Constant Constant Constant Constant Constant Constant Constant Constant Constant Constant Constant Constant Constant Constant Constant Constant Constant Constant Constant Constant 	s::N bcks BA 2 0 0 0 0 1 0 0 0 0 3	+/- 5 -5 6 4 7 4 16 3	2 ^r :C	Shooti # FG% 3PT% FT% 3PT% FT% 3PT% FT% M FG% 3PT% FT%	ng By Pe 14-29 7-13 6-7 15-29 3-9 3-8 4-6 2-3 9-12 33-64 12-25 18-27	riod 48.3% 53.8% 85.7% 51.7% 33.3% 37.5% 66.7% 66.7% 55% 51.6% 48.0%
NO 4 1 3 12 21 0 15 23 Tea	Name Tre Mitchell Justin Edwards Adou Thiero Antonio Reeves D.J. Wagner Rob Dillingham Reed Sheppard Jordan Burks m als	G G G	Min 41:24 28:07 30:40 31:52 35:45 25:32 25:32 25:11	cord: 4- FG M-A 7-15 4-6 3-6 7-9 7-17 5-10 0-1 0-0 33-64	-1 3P M-A 4-10 2-3 0-1 3-3 1-4 2-3 0-1 0-0 12-25	FT M-A 4-6 2-2 1-4 3-4 7-8 1-2 0-0 0-1 18-27	Ri OF 3 1 0 1 0 1 0 1 0 1 0 1 0 1 0 1 1	ebou 3 2 5 5 2 5 4 1 4 31	unds Tot 6 3 5 5 3 5 4 1 5 37	Fo PF 2 1 2 0 2 1 1 1 1 1 1 0	FD 5 2 4 2 4 3 0 1 21	TP 22 12 7 20 22 13 0 0 0 96	AS 4 1 0 3 6 6 4 0 24 Te	TO 0 0 0 3 1 3 2 0 9 echni	ST 1 1 3 0 1 1 5 0 1 2 12 ical	Bic BS 4 1 0 1 0 1 8 Foul	s::N bocks BA 2 0 0 0 0 1 0 0 0 0 1 0 0 0 3 s::N	+/- 5 -5 6 4 7 4 16 3 8	2 ^r :C	Shooti # FG% 3PT% FT% 3PT% FT% 3PT% FT% M FG% 3PT% FT%	ng By Pe 14-29 7-13 6-7 15-29 3-9 3-8 4-6 2-3 9-12 33-64 12-25 18-27	eriod 48.3% 53.8% 85.7% 51.7% 33.3% 66.7% 66.7% 51.6% 48.0% 66.7%
NO 4 1 21 21 15 23 Tea Tota	Name Tre Mitchell Justin Edwards Adou Thiero Antonio Reeves D.J. Wagner Rob Dillingham Reed Sheppard Jordan Burks m ils	G G G	Min 41:24 28:07 30:40 31:52 35:45 25:32 25:31 06:29 UKY	cord: 4- FG M-A 7-15 4-6 3-6 7-9 7-17 5-10 0-1 0-0 33-64	1 3P M-A 4-10 2-3 0-1 3-3 1-4 2-3 0-1 0-0	FT M-A 4-6 2-2 1-4 3-4 7-8 1-2 0-0 0-1 18-27 from	Ri OF 3 1 0 1 0 1 0 1 0 1 0 1 0 1 0 1 1	ebou 3 DR 3 2 5 5 2 5 4 1 4	unds Tot 6 3 5 5 3 5 4 1 5 37	Fo PF 2 1 2 1 1 1 1 1 10	FD 5 2 4 2 4 3 0 1 21	TP 22 12 7 20 22 13 0 0 96	Te AS 4 1 0 3 6 6 4 0 24 7 e by F	TO 0 0 0 0 3 1 3 2 0 9 9 echni	ST 1 1 3 0 1 1 5 0 12 12 12 12 12 12	Bic Bic Bic Bic Bic Bic Bic Bic Bic Bic Bic Bic Bic Bic Bic Bic Bic Bic Bic Bic Bic Bic Bic Constant Constant Constant Constant Constant Constant Constant Constant Constant Constant Constant Constant Constant Constant Constant Constant Constant Constant Constant Constant Constant Constant Constant Constant Constant Constant Constant Constant Constant Constant Constant Constant Constant Constant Constant Constant Constant Constant Constant Constant Constant Constant Constant Constant Constant Constant Constant Constant Constant Constant Constant Constant Constant Constant Constant Constant Constant Constant Constant Constant Constant Constant Constant Constant Constant Constant Constant Constant Constant Constant Constant Constant Constant Constant Constant Constant Constant Constant Constant Constant Constant Constant Constant Constant Constant Constant Constant Constant Constant Constant Constant Constant Constant Constant Constant Constant Constant Constant Constant Constant Constant Constant Constant Constant Constant Constant Constant Constant Constant Constant Constant Constant Constant Constant Constant Constant Constant Constant Constant Constant Constant Constant Constant Constant Constant Constant Constant Constant Constant Constant Constant Constant Constant Constant Constant Constant Constant Constant Constant Constant Constant Constant Constant Constant Constant Constant Constant Constant Constant Constant Constant Constant Constant Constant Constant Constant Constant 	s::N bcks BA 2 0 0 0 0 1 0 0 0 1 0 0 0 3 s::N 9	+/- 5 -5 6 4 7 4 16 3 8	2 ^r :C	Shooti # FG% 3PT% FT% 3PT% FT% 3PT% FT% M FG% 3PT% FT%	ng By Pe 14-29 7-13 6-7 15-29 3-9 3-8 4-6 2-3 9-12 33-64 12-25 18-27	eriod 48.3% 53.8% 85.7% 51.7% 33.3% 66.7% 66.7% 51.6% 48.0% 66.7%

										-	
								Tech	nical	Fouls	:NONE
	SJU	UKY	Points from	SIII	UKY	Perio	al h.	Deri			1
Biggest lead	5 (1 st 18:18)	9 (2 nd 17:27)	Turnovers	6	11	Perio			OT1		
Best Scoring Run	6(1 st 0:41)	8(1 st 3:55)	Paint	34	36	1					
Lead Changes		3	Second Chance	16	9	SJU	38	39	11	88	
Times Tied		8	Fast Breaks	11	28	UKY	41	36	19	96	
Time with Lead	07:23	33:05	Bench	17	13	UKI	41	30	19	50	

GAME 6 #16/16 KENTUCKY 118, MARSHALL 82

NCAA	
Marshall 80	Deeee

Official Basketball Box Score - Final Marshall at Kentucky 11/24/23 Rupp Arena, Lexington 2023-24 Men's Basketbal

Game Time: 7:01 PM Game Duration: 1:54

Officials: Tony Greene, Vladimir Voyard-Tadal, Matt Jarman

Marsh	nall - 82		Re	cord: 2																	
				FG	3P	FT	Re	bou	nds	Fo	uls	тр	AS	то	ST	Blo	cks	+/-		ng By Pe	eriod
NO.	Name		Min	M-A	M-A	M-A	OR	DR	тот	PF	FD		-	10	- · ·	BS	BA		1 st FG%	15-37	40.5
4	Jacob Conner	F	30:26	3-9	2-6	5-6	1	3	4	0	3	13	2	6	2	0	0	-26	3PT%	6-16	37.5
25	Obinna Anochili-	-Killen F	37:22	10-20	2-4	0-2	3	3	6	3	2	22	1	2	1	2	1	-31	FT%	5-7	71.4
41	Nate Martin	F	33:28	6-9	0-0	2-2	5	5	10	2	2	14	3	0	1	1	2	-26	2nd FG%	14-32	43.8
0	Kevon Voyles	G		4-6	2-3	0-1	0	2	2	2	1	10	3	2	0	0	0	-13	3PT%	3-10	30.0
11	Kamdyn Curfma			3-10	3-10	0-0	0	1	1	0	0	9	2	2	1	0	0	-28	FT%	10-16	62.5
5	Cameron Crawf		07:27	0-4	0-1	0-0	2	0	2	0	0	0	2	2	0	0	1	-12	GM FG%	29-69	42.0
21	Goran Miladinov	/ic	16:54	2-6	0-1	1-4	2	4	6	2	2	5	1	0	1	1	2	-16	3PT%	9-26	34.6
14	Ryan Nutter		25:32	1-3	0-1	7-8	0	2	2	4	6	9	4	2	0	0	0	-21	FT%	15-23	65.2
2	Wyatt Fricks		04:51	0-2	0-0	0-0	0	0	0	0	0	0	0	0	0	1	0	-7	Dead	Ball Rebo	ounds:
Tear	n						4	1	5			0		0							
Tota	ls			29-69	9-26	15-23	17	21	38	13	16	82	18	16	6	5	6	-36			
													Te	chn	ical	Foul	s::N	ONE			
Kentu	cky - 118		Re	cord: 5	4																
				FG	3P	FT	Re	ebou	nds	Fo	uls	тр		-	07	Blo	ocks	,	Shooti	ng By Pe	eriod
NO.	Name		Min	M-A	M-A	M-A	OR	DR	тот	PF	FD	IP	AS	то	SI	BS	ва	+/-	1 st FG%	26-40	65.0
4	Tre Mitchell	F	27:44	8-15	1-4	1-1	1	3	4	3	1	18	4	1	1	1	0	28	3PT%	8-11	72.7
1	Justin Edwards	G	20:53	3-6	3-4	1-2	0	2	2	2	2	10	0	0	1	1	1	13	FT%	9-10	91
з	Adou Thiero	G	23:21	3-6	0-1	0-0	3	4	7	3	0	6	2	2	2	2	1	27	2nd FG%	19-34	55.9
12	Antonio Reeves	G	30:16	8-13	5-7	2-2	2	2	4	1	1	23	1	2	0	0	1	19	3PT%	8-16	50.0
21	D.J. Wagner	G	25:49	10-14	2-5	6-7	0	1	1	3	4	28	5	1	3	1	1	25	FT%	3-5	6
0	Rob Dillingham		24:27	7-8	2-2	0-1	1	4	5	2	2	16	8	2	1	0	0	30	GM FG%	45-74	60.8
15	Reed Sheppard		26:16	4-6	2-3	2-2	0	7	7	1	1	12	6	1	2	0	0	26	3PT%	16-27	59.3
23	Jordan Burks		14:23	1-4	0-0	0-0	2	3	5	1	2	2	0	0	1	1	1	11	FT%	12-15	80.0
20	Joey Hart		03:23	1-2	1-1	0-0	0	0	0	0	0	з	0	0	0	0	0	1	Dead	Ball Rebo	ounds:
13	Grant Darbyshin	е	00:52	0-0	0-0	0-0	0	0	0	0	0	0	0	0	0	0	0	0			
14	Brennan Canada	а	00:52	0-0	0-0	0-0	0	0	0	0	0	0	0	0	0	0	0	0			
22	Walker Horn		00:52	0-0	0-0	0-0	0	0	0	0	0	0	0	0	0	0	0	0			
25	Kareem Watkins	5	00:52	0-0	0-0	0-0	0	0	0	0	0	0	1	0	0	0	0	0			
Tear	n						1	1	2			0		0							
Tota	ls			45-74	16-27	12-15	10	27	37	16	13	118	27	9	11	6	5	36			
													Te	chn	ical	Foul	s::N	ONE			
	_	MAR	UKY	/																	
	est lead 2	(1 st 18:34)			Points	s from		MAF	R UI	٢Y	Pe	riod	by P	erio	d So	orin	q				

MAR 41 41 82

ику 69 49 118

GAME 7 #12/12 KENTUCKY 95, #8/8 MIAMI 73

NC	ад					c	Mia 11/	I Bask ami (28/23 2023-2	FL) a	at K Arena	ent	ingtor	y				Offici	als: Pa	it Adam	s, K.B. Bu	Game Du Attenda	me: 7:31 PM ration: 2:05 ince: 20,119 Byron Jarrett
Miami	i (FL) - 73		Re	cord: 5	4																	
				FG	3P	FT		bour		Fo		ΤР	AS	то	ST	Blo		+/-			ng By Pe	eriod
NO.	Name		Min	M-A	M-A	M-A	OR	DR	тот	PF	FD		2		5	BS	BA		1 st	FG%	14-31	45.2%
15	Norchad Omier			6-10	1-1	7-7	з	3	6	5	7	20	0	3	0	0	0	-5	11	3PT%	4-11	36.4%
0	Matthew Cleve			2-3	1-1	0-2	0	0	0	1	1	5	0	2	1	1	0	-20		FT%	5-8	62.5%
4	Bensley Josep			2-5	0-2	0-0	0	1	1	3	0	4	1	2	2	0	1	-27	2 nd	FG%	12-28	42.9%
5	Wooga Poplar	G	30:32	7-13	0-2	5-8	2	6	8	2	6	19	1	1	2	0	0	-37	11	3PT%	1-8	12.5%
24	Nijel Pack	G	25:32	1-6	0-3	0-0	0	1	1	0	1	2	3	3	0	0	2	-25	11	FT%	11-13	84.6%
1	Michael Nwoko)	18:26	3-6	0-1	2-2	3	3	6	2	2	8	0	2	0	0	0	-12	GN	IFG%	26-59	44.1%
7	Kyshawn Geor	ge	22:41	2-7	1-5	0-0	0	2	2	1	0	5	2	1	0	0	0	9	11	3PT%	5-19	26.3%
23	AJ Casey		10:54	0-3	0-0	0-0	2	2	4	1	0	0	0	1	0	0	1	-13	11	FT%	16-21	76.2%
3	Christian Wats	on	15:57	3-5	2-3	2-2	0	3	3	0	1	10	1	0	0	0	1	7		Dead	Ball Rebo	unds: 3, 0
13	Jakai Robinsor	1	04:41	0-0	0-0	0-0	0	0	0	0	0	0	0	0	0	0	0	7				
10	Paul Djobet		04:32	0-1	0-1	0-0	0	1	1	0	0	0	0	0	0	0	0	6	i i			
Tean	n						2	1	3			0		0					i i			
Tota	ls			26-59	5-19	16-21	12	23	35	15	18	73	8	15	5	1	5	-22	i i			
-												_	Т	chn	ical	Fou	le…N	ONF	1			
Contu	cky - 95		Po	cord: 6-	4													0.12				
territe	ony oo			FG	3P	FT	Re	bour	shr	Fo	uls					Blo	rks			Shooti	ng By Pe	ariod
NO.	Name		Min	M-A	M-A	M-A		DR		PF	FD	TP	AS	то	ST	BS	BA	+/-	1st	FG%	17-32	53.1%
4	Tre Mitchell	F	33:30	5-8	1-4	3-4	1	4	5	4	3	14	7	3	1	2	0	21	i Ľ	3PT%	2-10	20.0%
1	Justin Edwards			5-7	0-1	1-3	2	1	3	3	3	11	0	0	2	0	0	19	11	FT%	6-9	66.7%
3	Adou Thiero			4-5	0-0	1-1	1	5	6	3	2	9	3	2	0	1	1	18	on	FG%	20-30	66.7%
	Antonio Reeve			7-12	1-3	3-4	2	3	5	1	4	18	1	1	1	0	0	21	2	3PT%	7-11	63.6%
21	D.J. Wagner			1-3	0-2	3-4	0	õ	0	0	2	5	1	0	0	1	0	-12	11	FT%	6-8	75%
0	Rob Dillingham	- C	22:18	5-12	2-2	0-0	0	5	5	4	0	12	9	0	2	0	0	5		IFG%	37-62	59.7%
15	Reed Sheppard	4	30:26	8-13	5-9	0-0	0	5	5	2	0	21	4	1	3	1	0	35	Giv	3PT%	9-21	42.9%
	Jordan Burks	,	09:15	2-2	0-0	1-1	0	0	0	1	1	5	1	0	0	0	0	3	11	FT%	12-17	70.6%
Tean			00.10		00		0	0	0			0		1	•	Ŭ		0				unds: 1.0
				37-62	9-21	12-17	6	23	29	18	15	95	26	8	9	5	1	22	i i	Deau	Dairnebu	101105. 1, 0
Tota				07-02	3.71	12-17	0	20	25	10	15	55					' Iouih	ONF	1			
Tota	-													sciiii	icai	FOU	15	ONE				
Tota	-																					
		UM	UKY		Point	s from		UM	UK	Y	Do	riod	by F	Oorio	4 5/	orir	na l					
	est lead		UKY 9 (2 nd 4		Point: Turno			UM 9	UK 10		Pe	riod	by F									
Bigg		6 (1 st 7:49) 2	9 (2 nd 4	:49)	Turno			-	10	6	Pe	riod	by F 1st			TO1						
Bigg Best	Scoring Run 1	6 (1 st 7:49) 2	9 (2 nd 4 0(2 nd 19	:49)	Turno Paint		nce	9		6 8		riod JM			nd							
Bigg Best Lead		5 (1 st 7:49) 2 3(1 st 7:49) 1	9 (2 nd 4 0(2 nd 19	i:49) 9:43)	Turno Paint Secor	vers	nce	9 32	10	6 8)	U		1st	2r	nd 6	TOT						

Game Time: 4:00 PM Game Duration: 2:12 Attendance: 19.990 UNCW at Kentucky NCAA 02/23 Rupp Arena, Lexing 2023-24 Men's Basketbal Officials: , Brian Dorsey UNCW - 80 Record: 6-2 Fouls TP ng By Period 16-37 43. 8-20 40. 1-2 5 FG M-A Rebounds Fouls OR DR TOT PF FD Shoo 3P M-A FT M-A Blocks AS TO ST Min M-A F 13:56 0-1 G 25:44 5-8 G 22:29 5-10 FG% 3PT% FT% 43.2% 40.0% 50% NO. Name BS BA per pr 21 Khamari McGriff 1 Donovan Newby 0-0 3-6 0-2 1-4 1-1 3-9 1-5 1-1 0-1 0-0 0-0 2-2 3-4 0-0 0-0 0-0 0-1 8-13 0-0 0-0 1 0 1 0 1 1 FT% 1-2 50% 2nd FG% 12-28 42.9% 3PT% 3-11 27.3% FT% 12-18 66.7% GM FG% 28-65 43.1% 3PT% 11-31 35.5% FT% 13-20 65.0% 2 Shykeim Phillips 3 Maleeck Harden-Hayes G 20:47 1-4 G 12:47 1-2 Maleeck Harden-Hayes Noah Ross KJ Jenkins Nolan Hodge Tazarien White Z Shemar Rathan-Mayes Nick Farrar Zi Eric Van Der Heijden Team 12:47 1-2 22:30 4-13 15:58 1-6 30:28 9-16 10:39 1-3 04:25 0-0 Dead Ball Rebounds: 4 20:17 1-2 1-2 0-0 02 2 Totals 28-65 11-31 13-20 9 31 40 21 19 80 8 12 6 0 4 7 Technical Fouls::NON Record: 6-2 FG Kentucky - 73 3P FT Rebounds Fouls Shooting By Period FT Rebounds Fouls TP AS TO ST Blocks BS BA +/-NO. Name 4 Tre Mitchell 1 Justin Edwards 3 Adou Thiero 12 Antonio Reeves 15 De Lollo st FG% 10-26 3PT% 2-8 FT% 11-13 nd FG% 14-33 38.5% 25.0% 84.6% 42.4% Min M-A M-A Min u.A. u.A. F 36:07 2.5 1:2 6-8 G 31:38 4:14 0.5 3:4 G 25:12 2:4 0.0 3:3 G 27:12 5-9 1:2 3:4 G 39:10 9:17 3:6 4:4 24:09 1:9 0:2 0:0 0:0:01 0:00 0:0 0:0 1:2 OR DR TOT PF FD 0 6 6 4 9 4 2 6 3 2 1 5 6 3 2 1 5 6 3 3 1 8 9 0 2 1 3 4 4 1 0 0 0 0 0 0 2 2 0 1 11 3 2 0 11 2 2 2 7 0 0 2 14 0 2 1 25 6 3 2 2 3 4 1 0 0 0 0 3 0 0 0 0 0 0 0 1 0 0 33.3% 75% 40.7% 29.4% 80.0% 3PT% 3-9 FT% 9-12 15 Reed Sheppard 0 Rob Dillingham 23 Jordan Burks 0 GM FG% 3PT% FT% 9-12 24-59 5-17 20-25 0 0 0 0 2 Aaron Bradshaw 0 Totals 24-59 5-17 20-25 8 31 39 19 21 73 14 13 6 4 0 -7 Technical UNC uky

GAME 8

UNC WILMINGTON 80, #12/12 KENTUCKY 73

Official Basketball Box Score - Final

Biggest lead		- (and)	Points from	UNC	uky	Period	by Pe	eriod S	coring
Biggest lead	14 (15 2:55)	6 (2 nd 12:51)	Turnovers	10	10		1st	2nd	TOT
Best Scoring Run	8(1st 15:01)	9(2nd 17:52)	Paint	28	36				
Lead Changes		4	Second Chance	14	5	UNC	41	39	80
Times Tied		2	Fast Breaks	12	12	ukv	33	40	73
Time with Lead	34:30	04:27	Bench	46	5	uky	33	40	13

GAME 9 #16/17 KENTUCKY 81, PENN 66

NC	ZAA,								Pe 23 W	asketba nn at ells Fan 23-24 M	Ke go Ce	ntu nter ,	Philad					Offi	cials: J	oe Lindsay, Rot	Attend	ance: 9,00
Penn	- 66			Rec	ord: 6-																	
					FG	3P	FT		bou DR		Fou		ΤР	AS	то	ST	Blo		+/-		ng By P	
	. Name		0	Min	M-A	M-A	M-A					FD	40		-			BA	0	1 st FG%	13-33	39.4%
13	Nick Spinoso		C G	34:02	4-5 8-14	0-0	2-5	0	9	9	1	8	10	5	5	1	4	0	-6	3PT% FT%	2-12 1-2	16.7% 50%
0	Clark Slajche		G	40:00	8-14 6-17	1-4 3-9	0-0	1	2	2	0	1	17	4	6	1	0	2	-15			
4	Tyler Perkins Sam Brown		G	34:04	6-1/ 4-11	~ ~	0-0	2	-			~	15 12					1	-8	2 nd FG%	13-24	54.2%
11			G	36:18 28:08	4-11 2-5	4-9 1-4	0-0 2-2	1	5 4	6	3	0	12	5	1	0	0	1	-16	3PT%	7-16	43.8%
40	George Smith	1	G							4		-			-	-				FT%	4-7	57.1%
10	Ed Holland III			06:31	0-1	0-0	1-2	0	2	2	0	1	1	0	0	0	0	1	-5	GM FG%	26-57	45.6%
25	Augustus Ge		_	05:58	0-0	0-0	0-0	0	1	1	2	1	0	0	2	0	0	0	-9	3PT%	9-28	32.1%
15	Andrew Lacz			11:07	2-3	0-1	0-0	1	0	1	1	0	4	0	0	2	0	0	-3	FT%	5-9	55.6%
5	Cam Thrower	r		03:53	0-1	0-1	0-0	0	0	0	1	0	0	0	0	0	0	0	-3	Dead	Ball Reb	ounds: 2, 0
Tear	m							0	2	2			0		0							
					26-57	9-28	5-9	5	26	31	15	13	66	18	15	8	4	5	-15			
	ucky - 81			Rec	ord: 7-2	0	5-5			01	10	10		т	echr	ical	Fou	ls::N	-			
Centu	ucky - 81				FG	3P	FT	R		unds	Fo	ouls	ТР	1			Blo	ls::N	ONE		ng By Pe	
Kentu NO.	ucky - 81 . Name			Min	FG M-A	3P M-A	FT M-A	R	DR	unds	Fc	ouls		AS	то	ST	Blo	IS::N ocks BA	ONE +/-	1 st FG%	17-36	47.2%
NO. 4	ucky - 81 . Name Tre Mitchell		F	Min 35:40	FG M-A 2-7	3P M-A 0-2	FT M-A 0-0	R OR 0	9	unds tot 9	Fc PF 2	ouls FD 4	4	AS 4	то 3	ST	Blo BS	IS::N	ONE +/- 16	1 st FG% 3PT%	17-36 4-9	47.2% 44.4%
Kentu NO. 4	ucky - 81 . Name Tre Mitchell Justin Edward		G	Min 35:40 14:21	FG M-A 2-7 3-5	3P M-A 0-2 0-0	FT M-A 0-0 0-0	В оя 0	9 DR	unds TOT 9 3	Fc PF 2 4	FD 4 0	4	AS 4 0	TO 3 0	ST 0	Blo BS 1	Is::N BA 0 0	+/- 16 -2	1 st FG% 3PT% FT%	17-36 4-9 1-2	47.2% 44.4% 50%
Kentu NO. 4 1 3	ucky - 81 . Name Tre Mitchell Justin Edward Adou Thiero		G	Min 35:40 14:21 14:38	eord: 7-2 FG M-A 2-7 3-5 3-5	3P M-A 0-2 0-0 0-0	FT M-A 0-0 0-0	R 08 0 1 2	9 2 0	unds 1 TOT 9 3 2	Fc PF 2 4 1	0 FD 4 0 0	4 6 6	AS 4 0 0	TO 3 0 1	ST 0 2	Blo BS 1 0 0	Is::N BA 0 0 0	+/- 16 -2 -3	1 st FG% 3PT% FT% 2 nd FG%	17-36 4-9 1-2 17-33	47.2% 44.4% 50% 51.5%
NO. 4 1 3 12	. Name Tre Mitchell Justin Edward Adou Thiero Antonio Reev	es	GGG	Min 35:40 14:21 14:38 26:11	FG M-A 2-7 3-5 3-5 7-13	3P M-A 0-2 0-0 0-0 2-6	FT M-A 0-0 0-0 0-0	R 0F 0 1 2 2	9 2 0	unds 1 TOT 9 3 2 3	Fc PF 2 4 1 2	0 FD 4 0 0 3	4 6 6 16	AS 4 0 1	TO 3 0 1	0 0 2 0	Blo BS 1 0 0 0	Is::N BA 0 0 0 0	+/- 16 -2 -3 11	1 st FG% 3PT% FT% 2 nd FG% 3PT%	17-36 4-9 1-2 17-33 4-11	47.2% 44.4% 50% 51.5% 36.4%
Kentu 4 1 3 12 21	Name Tre Mitchell Justin Edward Adou Thiero Antonio Reev D.J. Wagner	es	G	Min 35:40 14:21 14:38 26:11 30:15	FG M-A 2-7 3-5 3-5 7-13 4-9	3P M-A 0-2 0-0 0-0 2-6 1-2	FT M-A 0-0 0-0 0-0 0-1 0-0	R 0F 0 1 2 2 0	9 2 0 1	unds 1 TOT 9 3 2 3 1	Fc PF 2 4 1 2 0	0 UIS FD 4 0 3 1	4 6 6 16 9	AS 4 0 0 1 7	TO 3 0 1 1 2	0 0 2 0 1	Blo BS 1 0 0 0 0	Is::N BA 0 0 0 0 1	+/- 16 -2 -3 11 11	1 st FG% 3PT% FT% 2 nd FG% 3PT% FT%	17-36 4-9 1-2 17-33 4-11 4-8	47.2% 44.4% 50% 51.5% 36.4% 50%
Kentu 4 1 3 12 21 0	ucky - 81 . Name Tre Mitchell Justin Edwarr Adou Thiero Antonio Reev D.J. Wagner Rob Dillingha	res m	GGG	Min 35:40 14:21 14:38 26:11 30:15 22:23	eord: 7-2 FG M-A 2-7 3-5 3-5 7-13 4-9 6-14	3P M-A 0-2 0-0 0-0 2-6 1-2 3-5	FT M-A 0-0 0-0 0-0 0-1 0-0 2-3	R 0F 0 1 2 2 0 0 0	9 2 0 1 1 3	unds 1 TOT 9 3 2 3 1 3	Fc PF 2 4 1 2 0 0	FD 4 0 3 1 2	4 6 16 9 17	AS 4 0 1 7 1	TO 3 0 1 1 2 3	ST 0 2 0 1 2	Blc BS 1 0 0 0 0 0	0 0 0 0 0 0 1 1	+/- 16 -2 -3 11 11 9	1 st FG% 3PT% FT% 2 nd FG% 3PT% FT% GM FG%	17-36 4-9 1-2 17-33 4-11 4-8 34-69	47.2% 44.4% 50% 51.5% 36.4% 50% 49.3%
Kentu 4 1 3 12 21 0 15	ucky - 81 Tre Mitchell Justin Edward Adou Thiero Antonio Reev D.J. Wagner Rob Dillinghan Reed Sheppa	res m urd	GGG	Min 35:40 14:21 14:38 26:11 30:15 22:23 27:25	FG M-A 2-7 3-5 3-5 7-13 4-9 6-14 2-4	3P M-A 0-2 0-0 2-6 1-2 3-5 1-3	FT M-A 0-0 0-0 0-1 0-0 2-3 1-2	R 0 1 2 2 0 0 1	9 2 0 1 1 3 4	unds 1 TOT 9 3 2 3 1 3 5	Fc PF 2 4 1 2 0 0	0 0 1 1 2 2	4 6 16 9 17 6	AS 4 0 1 7 1 3	TO 3 0 1 1 2 3 0	ST 0 2 0 1 2 3	Blo BS 1 0 0 0 0 0 1	0 0 0 0 0 0 1 1 0	+/- 16 -2 -3 11 11 9 16	1 st FG% 3PT% FT% 2 nd FG% 3PT% FT% GM FG% 3PT%	17-36 4-9 1-2 17-33 4-11 4-8 34-69 8-20	47.2% 44.4% 50% 51.5% 36.4% 50% 49.3% 40.0%
Kentu 4 1 3 12 21 0 15 2	Name Tre Mitchell Justin Edward Adou Thiero Antonio Reev D.J. Wagner Rob Dillingha Reed Sheppa Aaron Bradsh	res m urd	GGG	Min 35:40 14:21 14:38 26:11 30:15 22:23	eord: 7-2 FG M-A 2-7 3-5 3-5 7-13 4-9 6-14	3P M-A 0-2 0-0 0-0 2-6 1-2 3-5	FT M-A 0-0 0-0 0-0 0-1 0-0 2-3	R/ 0F 0 1 2 2 0 0 0 1 5	9 2 0 1 1 3 4 6	unds 1 TOT 9 3 2 3 1 3 5 11	Fc PF 2 4 1 2 0 0	FD 4 0 3 1 2	4 6 16 9 17 6 17	AS 4 0 1 7 1	TO 3 0 1 1 2 3 0 0	ST 0 2 0 1 2	Blc BS 1 0 0 0 0 0	0 0 0 0 0 0 1 1	+/- 16 -2 -3 11 11 9	1 st FG% 3PT% FT% 2 nd FG% 3PT% FT% GM FG% 3PT% FT%	17-36 4-9 1-2 17-33 4-11 4-8 34-69 8-20 5-10	47.2% 44.4% 50% 51.5% 36.4% 50% 49.3% 40.0% 50.0%
Kentu 4 1 21 0 15 2 Tear	Jucky - 81 Tre Mitchell Justin Edward Adou Thiero Antonio Reev D.J. Wagner Rob Dillingha Reed Sheppa Aaron Bradsh m	res m urd	GGG	Min 35:40 14:21 14:38 26:11 30:15 22:23 27:25	FG M-A 2-7 3-5 3-5 7-13 4-9 6-14 2-4 7-12	3P M-A 0-2 0-0 0-0 2-6 1-2 3-5 1-3 1-3 1-2	FT M-A 0-0 0-0 0-0 0-1 0-0 2-3 1-2 2-4	R 0 1 2 2 0 0 1 5 2	9 2 0 1 1 3 4 6 2	unds 1 тот 9 3 2 3 1 3 5 11 4	Fc PF 2 4 1 2 0 0 1 3	FD 4 0 3 1 2 2 3	4 6 16 9 17 6 17 0	AS 4 0 1 7 1 3 0	TO 3 0 1 1 2 3 0 0 0 0	ST 0 2 0 1 2 3 1	Blo BS 1 0 0 0 0 1 3	Is::N BA 0 0 0 0 1 1 0 2	+/- 16 -2 -3 11 11 9 16 17	1 st FG% 3PT% FT% 2 nd FG% 3PT% FT% GM FG% 3PT% FT%	17-36 4-9 1-2 17-33 4-11 4-8 34-69 8-20 5-10	47.2% 44.4% 50% 51.5% 36.4% 50% 49.3% 40.0% 50.0%
Kentu 4 1 3 12 21 0 15 2	Jucky - 81 Tre Mitchell Justin Edward Adou Thiero Antonio Reev D.J. Wagner Rob Dillingha Reed Sheppa Aaron Bradsh m	res m urd	GGG	Min 35:40 14:21 14:38 26:11 30:15 22:23 27:25	FG M-A 2-7 3-5 3-5 7-13 4-9 6-14 2-4 7-12	3P M-A 0-2 0-0 2-6 1-2 3-5 1-3	FT M-A 0-0 0-0 0-0 0-1 0-0 2-3 1-2 2-4	R 0 1 2 2 0 0 1 5 2	9 2 0 1 1 3 4 6 2	unds 1 тот 9 3 2 3 1 3 5 11 4	Fc PF 2 4 1 2 0 0 1 3	0 0 1 1 2 2	4 6 16 9 17 6 17 0	AS 4 0 1 7 1 3 0 16	TO 3 0 1 1 2 3 0 0 0 10	ST 0 2 0 1 2 3 1 9	Bld BS 1 0 0 0 0 0 1 3 5	Is::N ocks BA 0 0 0 0 1 1 0 2 4	+/- 16 -2 -3 11 11 9 16 17 15	1 st FG% 3PT% FT% 2 nd FG% 3PT% FT% 3PT% FT%	17-36 4-9 1-2 17-33 4-11 4-8 34-69 8-20 5-10	47.2% 44.4% 50% 51.5% 36.4% 50% 49.3% 40.0% 50.0%
Kentu 4 1 21 0 15 2 Tear	Jucky - 81 Tre Mitchell Justin Edward Adou Thiero Antonio Reev D.J. Wagner Rob Dillingha Reed Sheppa Aaron Bradsh m	res m rrd naw	GGG	Min 35:40 14:21 14:38 26:11 30:15 22:23 27:25 29:07	Cord: 7-6 FG M-A 2-7 3-5 3-5 7-13 4-9 6-14 2-4 7-12 34-69	3P M-A 0-2 0-0 0-0 2-6 1-2 3-5 1-3 1-3 1-2	FT M-A 0-0 0-0 0-0 0-1 0-0 2-3 1-2 2-4	R 0 1 2 2 0 0 1 5 2	9 2 0 1 1 3 4 6 2	unds 1 тот 9 3 2 3 1 3 5 11 4	Fc PF 2 4 1 2 0 0 1 3	FD 4 0 3 1 2 2 3	4 6 16 9 17 6 17 0	AS 4 0 1 7 1 3 0 16	TO 3 0 1 1 2 3 0 0 0 10	ST 0 2 0 1 2 3 1 9	Bld BS 1 0 0 0 0 0 1 3 5	Is::N BA 0 0 0 0 1 1 0 2	+/- 16 -2 -3 11 11 9 16 17 15	1 st FG% 3PT% FT% 2 nd FG% 3PT% FT% 3PT% FT%	17-36 4-9 1-2 17-33 4-11 4-8 34-69 8-20 5-10	47.2% 44.4% 50% 51.5% 36.4% 50% 49.3% 40.0% 50.0%
NO. 4 1 21 0 15 2 Tear Tota	Jucky - 81 Tre Mitchell Justin Edwara Adou Thiero Antonio Reev D.J. Wagner Rob Dillingha Reed Sheppa Aaron Bradsh m als	res m urd naw PENN	GGGG	Min 35:40 14:21 14:38 26:11 30:15 22:23 27:25 29:07 KEN	Cord: 7-2 FG M-A 2-7 3-5 3-5 3-5 7-13 4-9 6-14 2-4 7-12 34-69	3P M-A 0-2 0-0 0-0 2-6 1-2 3-5 1-3 1-3 1-2	FT M-A 0-0 0-0 0-0 0-1 0-0 2-3 1-2 2-4 5-10	R 0 1 2 2 0 0 1 5 2 13	DR 9 2 0 1 1 3 4 6 2 8 28	unds 1 ToT 9 3 2 3 1 3 5 11 4 4 41	Fc PF 2 4 1 2 0 0 1 3	FD 4 0 3 1 2 3 15	4 6 16 9 17 6 17 0 81	AS 4 0 1 7 1 3 0 16	TO 3 0 1 1 2 3 0 0 0 10 echr	ST 0 2 0 1 2 3 1 9 9	Bld BS 1 0 0 0 0 1 3 5 Fou	Is::N BA 0 0 0 0 0 1 1 0 2 4 Is::N	+/- 16 -2 -3 11 11 9 16 17 15	1 st FG% 3PT% FT% 2 nd FG% 3PT% FT% 3PT% FT%	17-36 4-9 1-2 17-33 4-11 4-8 34-69 8-20 5-10	47.2% 44.4% 50% 51.5% 36.4% 50% 49.3% 40.0% 50.0%
Kentu 4 1 3 12 21 0 15 2 Tear Tota Bigg	Jucky - 81 Tre Mitchell Justin Edwars Adou Thiero Antonio Reev D.J. Wagner Rob Dillinghal Reed Sheppa Aaron Bradsh m als gest lead	PENN 0 (1 st 20:00)	G G G G	Min 35:40 14:21 14:38 26:11 30:15 22:23 27:25 29:07 KEN 7 (2 nd C	eord: 7-2 FG M-A 2-7 3-5 3-5 7-13 4-9 6-14 2-4 7-12 34-69	3P M-A 0-2 0-0 0-0 2-6 1-2 3-5 1-3 1-2 8-20 Points Furnor	FT M-A 0-0 0-0 0-0 0-1 0-0 2-3 1-2 2-4 5-10	R 0 1 2 2 0 0 1 5 2 13	DR 9 2 0 1 1 3 4 6 2 8 28 9 28 9 28	unds 1 ToT 9 3 2 3 1 3 5 11 4 4 5 5	Fc PF 2 4 1 2 0 0 1 3 13 13 KEN 22	FD 4 0 3 1 2 3 15	4 6 16 9 17 6 17 0 81	AS 4 0 1 7 1 3 0 16 T od by	TO 3 0 1 1 2 3 0 0 0 10 Peri	ST 0 2 0 1 2 3 1 9 9	Bld BS 1 0 0 0 0 1 3 5 Fou	IS::N BA 0 0 0 0 0 1 1 0 2 4 IS::N ing	+/- 16 -2 -3 11 11 9 16 17 15	1 st FG% 3PT% FT% 2 nd FG% 3PT% FT% 3PT% FT%	17-36 4-9 1-2 17-33 4-11 4-8 34-69 8-20 5-10	47.2% 44.4% 50% 51.5% 36.4% 50% 49.3% 40.0% 50.0%
Kentu NO. 4 1 3 12 21 0 15 2 Tear Tota Bigg	Jucky - 81 . Name Tre Mitchell Justin Edwart Adou Thiero Antonio Reev D.J. Wagner Rob Dillingha Reed Sheppa Atob Dillingha Read Sheppa Atob Thiero Bas Bas Bas Bas Bas Bas Bas Bas	res m urd naw PENN	G G G G 1	Min 35:40 14:21 14:38 26:11 30:15 22:23 27:25 29:07 KEN	Cord: 7-2 FG M-A 2-7 3-5 3-5 7-13 4-9 6-14 2-4 7-12 34-69 34-69	2 3P M-A 0-2 0-0 0-0 2-6 1-2 3-5 1-3 1-2 8-20 Points Furno Paint	FT M-A 0-0 0-0 0-0 0-1 0-0 2-3 1-2 2-4 5-10 5-10	R 0F 0 1 2 2 0 0 1 5 2 1 3	PR P P P P P P P P P P P P P	unds Tot 9 3 2 3 1 3 5 11 4 4 5 332	Fc PF 2 4 1 2 4 1 2 0 0 1 3 3 13 13 22 42	PUIS FD 4 0 3 1 2 2 3 15	4 6 16 9 17 6 17 0 81	AS 4 0 1 7 1 3 0 16 T 0 0 0	TO 3 0 1 1 2 3 0 0 0 10 echr Peri 1st	ST 0 2 0 1 2 3 1 2 3 1 9 9 iical	Bld BS 1 0 0 0 0 0 0 1 3 5 Fou	Is::N BA 0 0 0 0 0 1 1 1 0 2 4 Is::N	+/- 16 -2 -3 11 11 9 16 17 15	1 st FG% 3PT% FT% 2 nd FG% 3PT% FT% 3PT% FT%	17-36 4-9 1-2 17-33 4-11 4-8 34-69 8-20 5-10	47.2% 44.4% 50% 51.5% 36.4% 50% 49.3% 40.0% 50.0%
Kentu NO. 4 1 3 12 21 0 15 2 Tear Tota Bigg Best Lead	ucky - 81 . Name Tre Mitchell Justin Edward Adou Thiero Antonio Reev D.J. Wagner Rob Dillingha Reed Sheppa Aaron Bradsh m als gest lead I Scoring Run d Changes	PENN 0 (1 st 20:00)	G G G G 1 1	Min 35:40 14:21 14:38 26:11 30:15 22:23 27:25 29:07 KEN 7 (2 nd C	xord: 7-2 FG MA 2-7 3-5 3-5 7-13 4-9 6-14 2-4 7-12 34-69	2 3P M-A 0-2 0-0 0-0 2-6 1-2 3-5 1-3 1-2 8-20 Points Furno Paint Secon	FT M-A 0-0 0-0 0-0 0-1 0-0 2-3 1-2 2-4 5-10 5-10 erron vers d Ch	R 0F 0 1 2 2 0 0 1 5 2 2 1 3 1 3	PR P P P P P P P P P P P P P	unds Tot 9 3 2 3 1 3 5 11 4 4 41 5 32 6	Fc PF 2 4 1 2 4 1 2 0 0 1 3 13 13 8 22 42 16	PUIS FD 4 0 3 1 2 2 3 15	4 6 16 9 17 6 17 0 81	AS 4 0 1 7 1 3 0 16 T 0 0 0	TO 3 0 1 1 2 3 0 0 0 10 Peri	ST 0 2 0 1 2 3 1 9 9	Blo BS 1 0 0 0 0 1 3 5 Fou	Is::N BA 0 0 0 0 0 1 1 1 0 2 4 Is::N	+/- 16 -2 -3 11 11 9 16 17 15	1 st FG% 3PT% FT% 2 nd FG% 3PT% FT% 3PT% FT%	17-36 4-9 1-2 17-33 4-11 4-8 34-69 8-20 5-10	47.2% 44.4% 50% 51.5% 36.4% 50% 49.3% 40.0% 50.0%
NO. 4 1 3 12 21 0 15 2 Tear Tota Bigg Best Leac Time	Jucky - 81 . Name Tre Mitchell Justin Edwart Adou Thiero Antonio Reev D.J. Wagner Rob Dillingha Reed Sheppa Atob Dillingha Read Sheppa Atob Thiero Bas Bas Bas Bas Bas Bas Bas Bas	PENN 0 (1 st 20:00)	G G G G 1	Min 35:40 14:21 14:38 26:11 30:15 22:23 27:25 29:07 KEN 7 (2 nd C	cord: 7-2 FG M-A 2-7 3-5 3-5 3-5 3-5 3-5 7-13 4-9 6-14 2-4 7-12 34-69 1 34-69 1 1 1 1 1 1 1 1 1 1 1 1 1	2 3P M-A 0-2 0-0 0-0 2-6 1-2 3-5 1-3 1-2 8-20 Points Furno Paint	FT M-A 0-0 0-0 0-0 0-0 0-0 0-1 0-0 2-3 1-2 2-4 5-10 5-10 5-10 c fron vers d Ch	R 0F 0 1 2 2 0 0 1 5 2 2 1 3 1 3	PR P P P P P P P P P P P P P	unds Tot 9 3 2 3 1 3 5 11 4 4 5 332	Fc PF 2 4 1 2 0 0 1 3 13 13 22 42	PUIS FD 4 0 3 1 2 2 3 15	4 6 16 9 17 6 17 0 81	AS 4 0 1 7 1 3 0 16 T T od by	TO 3 0 1 1 2 3 0 0 0 10 echr Peri 1st	ST 0 2 0 1 2 3 1 2 3 1 9 9 iical	Bld BS 1 0 0 0 0 0 0 1 3 5 Fou	IS::N BA 0 0 0 0 0 1 1 0 2 4 IS::N 6	+/- 16 -2 -3 11 11 9 16 17 15	1 st FG% 3PT% FT% 2 nd FG% 3PT% FT% 3PT% FT%	17-36 4-9 1-2 17-33 4-11 4-8 34-69 8-20 5-10	47.2% 44.4% 50% 51.5% 36.4% 50% 49.3% 40.0%

GAME 10 #14/15 Kentucky 87, #9/9 North Carolina 83

	744						orth	h Ca	sketbal arolin State Fa	na a	t Ke	entu	icky							Game Ti Game Du Attenda	
	Carolina - 83		De	cord: 7-	•				-24 Me							o	fficials	s: Kelly	Pleifer, Courtne	y Green, P	atrick E
orun	Caronna - 65		ne	FG	3P	FT	Be	bou	Inds	Fo	uls					Blo	ocks		Shooti	ng By Pe	ariod
NO.	Name		Min	M-A	M-A	M-A			тот		FD	ΤР	AS	то	ST	BS	BA	+/-	1 st FG%	13-31	41.9
5	Armando Bacot	F	31:10	3-4	0-0	3-4	2	4	6	4	5	9	0	6	1	1	0	-2	3PT%	4-13	30.
55	Harrison Ingram	F	33:36	4-10	0-3	2-4	1	3	4	2	3	10	3	1	3	2	2	-15	FT%	8-11	72.
2	Elliot Cadeau	G	18:03	1-2	0-0	1-2	0	1	1	4	1	3	3	2	0	0	0	-14	2nd FG%	14-26	53.
3	Cormac Ryan	G	33:14	8-12	4-7	0-0	0	4	4	1	0	20	0	2	1	0	0	-2		4-11	36.4
4	RJ Davis	G	37:34	8-18	3-9	8-9	2	5	7	3	4	27	4	5	0	0	4	-4	FT%	13-16	81.
8	Paxson Wojcik		02:13	1-1	0-0	0-0	0	0	0	2	1	2	0	0	0	0	0	-4	GM FG%	27-57	47.
24	Jae'Lyn Withers		18:54	1-4	0-2	2-2	0	3	3	2	1	4	2	1	2	2	0	13	3PT%	8-24	33.
13	Jalen Washington		07:46	0-2	0-1	2-2	0	1	1	3	2	2	0	0	0	0	1	-5	FT%	21-27	77.
7	Seth Trimble		15:40	1-4	1-2	3-4	0	3	3	0	2	6	0	0	0	0	2	10	Dead	Ball Rebo	ounds:
1	Zayden High		01:51	0-0	0-0	0-0	0	1	1	1	0	0	0	0	0	0	0	3			
							0				U	U	0	0	0	U	0	3			
Tear	n					00	1	1	2	-	0	0	0	0	U	0	0	0			
				27-57	8-24			1 26			19		12		7	5	9	-4			
Tear Tota			-	27-57	8-24		1	1	2			0	12	0 17	7	5		-4			
Tota			Re	27-57 cord: 8-			1	1	2			0	12	0 17	7	5	9	-4			
Tota	ls		Re				1	1 26	2		19	0 83	12 Te	0 17 echn	7 ical	5 Fou	9	-4 IONE	Shooti	ng By Pe	eriod
Tota (entu	ls		Re	cord: 8-	-2	21-27	1 6 Re	1 26	2 32	22 Fo	19	0	12 Te	0 17 echn	7	5 Fou	9 I ls: :N	-4	Shooti 1 st FG%	ng By P e 14-40	
Tota (entu	ls Icky - 87	F		cord: 8-	2 3P	21-27 FT	1 6 Re	1 26	2 32	22 Fo	19 ouls	0 83	12 Te	0 17 echn	7 ical	5 Fou Blo	9 Ils::N	-4 IONE			35.
Tota Centu	ls ıcky - 87 Name	F	Min	cord: 8- FG M-A	2 3P M-A	21-27 FT M-A	1 6 Re OR	1 26 bou	2 32 Inds TOT	22 Fo	19 ouls FD	0 83 TP	12 Te	0 17 echn	7 nical	5 Fou Blo BS	9 Ils::N DCks BA	-4 IONE +/-	1 st FG%	14-40	35. 28.
Kentu NO. 2 4 1	Is Indexy - 87 Name Aaron Bradshaw Tre Mitchell Justin Edwards	F	Min 20:38 32:32 12:34	FG M-A 4-6 3-5 3-9	2 3P M-A 1-1	21-27 FT M-A 3-5	1 6 0R 3 2 4	1 26 bou DR 0 3 2	2 32 Inds TOT 3	22 Fo PF 4	19 19 FD 3 5 1	0 83 TP 12	12 Te AS 0	0 17 echn TO 2	7 ical ST 2 0 0	5 Fou Blo BS 0	9 Ils::N DCks BA 0	-4 IONE +/- 9	1 st FG% 3PT%	14-40 4-14	35. 28. 8
Kentu NO. 2 4 1	Is icky - 87 Name Aaron Bradshaw Tre Mitchell	F	Min 20:38 32:32 12:34	Cord: 8- FG M-A 4-6 3-5	2 3P M-A 1-1 1-3	21-27 FT M-A 3-5 1-2	1 6 0R 3 2	1 26 bou DR 0 3	2 32 Inds TOT 3 5	22 Fo PF 4 2	19 19 FD 3 5	0 83 TP 12 8	12 Te AS 0 2	0 17 echn TO 2 2	7 ical ST 2 0	5 Fou BIC BS 0	9 Ils::N DCks BA 0 0	-4 ONE +/- 9 7	1 st FG% 3PT% FT%	14-40 4-14 8-10	35. 28. 8 50.
Kentu NO. 2 4 1	Is Name Aaron Bradshaw Tre Mitchell Justin Edwards Antonio Reeves D.J. Wagner	F	Min 20:38 32:32 12:34 22:54 34:51	Cord: 8- FG M-A 4-6 3-5 3-9 2-9 6-14	2 3P M-A 1-1 1-3 0-1 1-3 2-4	21-27 FT M-A 3-5 1-2 2-2	1 6 0R 3 2 4 1 2	1 26 DR 0 3 2 3 4	2 32 inds tot 3 5 6	22 Fo PF 4 2 0 1 2	19 19 5 1 3 1 3	0 83 TP 12 8 8 9 14	12 Te AS 0 2 1	0 17 echn 2 2 1 1 2	7 ical ST 2 0 1	5 Fou Blc BS 0 0 0 1 0	9 9 9 9 9 9 9 9 9 9 9 9 9 9	-4 ONE +/- 9 7 3 1 -7	1 st FG% 3PT% FT% 2 nd FG%	14-40 4-14 8-10 16-32	35.0 28.0 80 50.0 44.0
Tota Kentu 2 4 1 12	Is Name Aaron Bradshaw Tre Mitchell Justin Edwards Antonio Reeves D.J. Wagner Rob Dillingham	F G G	Min 20:38 32:32 12:34 22:54 34:51 24:47	Cord: 8- FG M-A 4-6 3-5 3-9 2-9	2 3P M-A 1-1 1-3 0-1 1-3	21-27 FT M-A 3-5 1-2 2-2 4-4	1 6 0R 3 2 4 1	1 26 DR 0 3 2 3 4 3	2 32 Inds TOT 3 5 6 4	22 Fo PF 4 2 0 1	19 19 5 3 5 1 3	0 83 12 8 9 14 17	12 Te AS 0 2 1 1	0 17 echn 2 2 1 1 2 1 2	7 iical ST 2 0 0 1 1 1	5 Fou Blc BS 0 0 0 1	9 Ils::N Dcks BA 0 0 1 1	-4 IONE +/- 9 7 3 1	1 st FG% 3PT% FT% 2 nd FG% 3PT%	14-40 4-14 8-10 16-32 4-9	35.0 28.0 80 50.0 44.4 68.0
NO. 2 4 12 21	Is Name Aaron Bradshaw Tre Mitchell Justin Edwards Antonio Reeves D.J. Wagner	F G G	Min 20:38 32:32 12:34 22:54 34:51	Cord: 8- FG M-A 4-6 3-5 3-9 2-9 6-14	2 3P M-A 1-1 1-3 0-1 1-3 2-4	21-27 FT M-A 3-5 1-2 2-2 4-4 0-1	1 6 0R 3 2 4 1 2	1 26 DR 0 3 2 3 4	2 32 Inds TOT 3 5 6 4 6	22 Fo PF 4 2 0 1 2	19 19 5 1 3 1 3	0 83 TP 12 8 8 9 14	12 Te AS 0 2 1 1 5	0 17 echn 2 2 1 1 2	7 ical ST 2 0 1	5 Fou Blc BS 0 0 0 1 0	9 9 9 9 9 9 9 9 9 9 9 9 9 9	-4 ONE +/- 9 7 3 1 -7	1 st FG% 3PT% FT% 2 nd FG% 3PT% FT%	14-40 4-14 8-10 16-32 4-9 11-16	35.0 28.0 80 50.0 44 68.0 41.1
NO. 2 4 1 12 21 0	Is Name Aaron Bradshaw Tre Mitchell Justin Edwards Antonio Reeves D.J. Wagner Rob Dillingham	F G G	Min 20:38 32:32 12:34 22:54 34:51 24:47 24:53 17:04	FG M-A 4-6 3-5 3-9 2-9 6-14 6-16	2 3P M-A 1-1 1-3 0-1 1-3 2-4 1-6 1-3 1-2	21-27 FT M-A 3-5 1-2 2-2 4-4 0-1 4-6 2-2 2-2 2-2	1 6 0R 3 2 4 1 2 0	1 26 DR 0 3 2 3 4 3	2 32 1005 107 3 5 6 4 6 4 6 3	22 Fo PF 4 2 0 1 2 4	19 19 3 5 1 3 1 6	0 83 12 8 9 14 17	12 Te AS 0 2 1 1 5 1	0 17 echn 2 2 1 1 2 1 2	7 iical ST 2 0 0 1 1 1	5 Fou Blc BS 0 0 0 0 1 0 0 1 4	9 IIS::N DCKS BA 0 1 1 2 1	-4 ONE +/- 9 7 3 1 -7 7 7	1 st FG% 3PT% FT% 2 nd FG% 3PT% FT% GM FG%	14-40 4-14 8-10 16-32 4-9 11-16 30-72	35.0 28.0 50.0 44 68.0 41.7 34.0
NO. 2 4 1 22 21 0 15	Is Name Aaron Bradshaw Tre Mitchell Justin Edwards Antonio Reeves D.J. Wagner Rob Dillingham Reed Sheppard	F G G	Min 20:38 32:32 12:34 22:54 34:51 24:47 24:53	Cord: 8- FG M-A 4-6 3-5 3-9 2-9 6-14 6-16 4-9	2 3P M-A 1-1 1-3 0-1 1-3 2-4 1-6 1-3	21-27 FT M-A 3-5 1-2 2-2 4-4 0-1 4-6 2-2	1 6 0R 3 2 4 1 2 0 1	1 26 DR 0 3 2 3 4 3 5	2 32 inds tot 3 5 6 4 6 3 6	22 Fo PF 4 2 0 1 2 4 1	19 19 3 5 1 3 1 6 1	0 83 TP 12 8 8 9 14 17 11	12 Te AS 0 2 1 1 5 1 2	0 17 echn 2 2 1 1 2 1 3	7 iical ST 2 0 1 1 1 2	5 Fou Blc BS 0 0 0 0 1 0 0 1	9 IIS::N DCks BA 0 0 1 1 2 1 0	-4 ONE +/- 9 7 3 1 -7 7 8	1 st FG% 3PT% FT% 2 nd FG% 3PT% FT% GM FG% 3PT% FT%	14-40 4-14 8-10 16-32 4-9 11-16 30-72 8-23	35.0 28.0 50.0 44 68.0 41.7 34.0 73.7
NO. 2 4 1 221 0 15 3	Is teky - 87 Name Aaron Bradshaw Tre Mitchell Justin Edwards Antonio Reeves D.J. Wagner Rob Dillingham Reed Sheppard Adou Thiero Ugona Oryenso	F G G	Min 20:38 32:32 12:34 22:54 34:51 24:47 24:53 17:04	FG M-A 4-6 3-5 3-9 2-9 6-14 6-16 4-9 2-4	2 3P M-A 1-1 1-3 0-1 1-3 2-4 1-6 1-3 1-2	21-27 FT M-A 3-5 1-2 2-2 4-4 0-1 4-6 2-2 2-2 2-2	1 6 0R 3 2 4 1 2 0 1 0	1 26 bbou 0 3 2 3 4 3 5 1	2 32 Inds TOT 3 5 6 4 6 3 6 1	22 Fo PF 4 2 0 1 2 4 1 3	19 19 3 5 1 3 1 6 1 1 1	0 83 TP 12 8 8 9 14 17 11 7	12 Te AS 0 2 1 1 5 1 2 2	0 17 echn 2 2 2 1 1 2 1 3 1	7 iical ST 2 0 0 1 1 1 2 0	5 Fou Blc BS 0 0 0 0 1 0 0 1 4	9 IIS::N DCks BA 0 0 1 1 2 1 0 0 0	-4 ONE +/- 9 7 3 1 -7 7 8 5	1 st FG% 3PT% FT% 2 nd FG% 3PT% FT% GM FG% 3PT% FT%	14-40 4-14 8-10 16-32 4-9 11-16 30-72 8-23 19-26	35.0 28.0 50.0 44 68.0 41.7 34.0 73.7

ky - 87		Re	cord: 8-	2																	
			FG	3P	FT	Re	bou	nds	Fo	uls	-	AS	-		Blo	ocks	,		Shootin	ng By Pe	riod
lame		Min	M-A	M-A	M-A	OR	DR	тот	PF	FD	IP	AS	10	SI	BS	BA	+/-	1 st	FG%	14-40	35.0%
Aaron Bradshaw	F	20:38	4-6	1-1	3-5	3	0	3	4	3	12	0	2	2	0	0	9		3PT%	4-14	28.6%
Tre Mitchell	F	32:32	3-5	1-3	1-2	2	3	5	2	5	8	2	2	0	0	0	7		FT%	8-10	80%
lustin Edwards	G	12:34	3-9	0-1	2-2	4	2	6	0	1	8	1	1	0	0	1	3	2 nd	FG%	16-32	50.0%
Antonio Reeves	G	22:54	2-9	1-3	4-4	1	3	4	1	3	9	1	1	1	1	1	1		3PT%	4-9	44.4%
D.J. Wagner	G	34:51	6-14	2-4	0-1	2	4	6	2	1	14	5	2	1	0	2	-7		FT%	11-16	68.8%
Rob Dillingham		24:47	6-16	1-6	4-6	0	3	3	4	6	17	1	1	1	0	1	7	GM	FG%	30-72	41.7%
Reed Sheppard		24:53	4-9	1-3	2-2	1	5	6	1	1	11	2	з	2	1	0	8		3PT%	8-23	34.8%
Adou Thiero		17:04	2-4	1-2	2-2	0	1	1	3	1	7	2	1	0	4	0	5		FT%	19-26	73.1%
Jgonna Onyenso		09:46	0-0	0-0	1-2	0	1	1	2	1	1	1	0	0	3	0	-13		Dead	Ball Rebo	unds: 5, 3
						5	2	7			0		1								
3			30-72	8-23	19-26	18	24	42	20	22	87	15	14	7	9	5	4				
											Тес	hnic	al Fo	uls	Coa	ch 1 ^s	^{it} 4:04				

	UNC	KEN	Delinte (KEN				
Biggest lead	4 (ond 5 4 5)	12 (2 nd 15:23)				Period	by Pe	eriod S	Scoring
			Turnovers	13	19		1st	2nd	TOT
Best Scoring Run	10(2nd 19:39)	8(2nd 15:23)	Paint	32	34				
Lead Changes		2	Second Chance	6	15	UNC	38	45	83
Times Tied		3	Fast Breaks	15	10	KEN	40	47	87
Time with Lead	00:16	37:13	Bench	14	36	NEN	40	47	0/

GAME 11 #9/9 KENTUCKY 95, LOUISVILLE 76

NC	ZAA.						Ke	ntuo 23 KF	ketbal C ky a C Yun 24 Mer	nt Lo	ter, Lo	ville	•				01	ficials	: Ron Groover, L	Game Du Attenda	ne: 6:01 PM ration: 2:10 nce: 17,293
Kentu	ucky - 95		Re	cord: 9-						_									-		
				FG	3P	FT			unds		uls	ΤР	AS	то	sт		ocks	+/-		ng By Pe	
NO.	Name		Min	M-A	M-A	M-A	OF	DR	TOT	PF	FD		~0	10	51	BS	BA		1 st FG%	19-35	54.3%
2	Aaron Bradshaw	F	20:56	1-2	0-0	0-0	3	1	4	4	2	2	0	1	0	1	0	5	3PT%	8-15	53.3%
4	Tre Mitchell	F	30:02	7-13	4-7	0-0	2	10	12	3	2	18	1	2	2	3	0	8	FT%	7-9	77.8%
1	Justin Edwards	G	23:48	6-10	1-3	0-0	3	4	7	4	1	13	1	2	2	0	0	14	2nd FG%	16-33	48.5%
12	Antonio Reeves	G	30:19	10-16	4-5	6-7	1	0	1	2	4	30	2	1	2	0	1	19	3PT%	4-10	40.0%
21	D.J. Wagner	G	18:24	1-6	0-2	0-0	0	1	1	2	0	2	1	1	0	0	0	-4	FT%	6-7	85.7%
0	Rob Dillingham		21:23	5-9	0-2	2-3	1	1	2	2	1	12	2	1	1	1	0	10	GM FG%	35-68	51.5%
15	Reed Sheppard		26:57	3-6	2-3	3-4	0	4	4	1	2	11	11	2	2	0	0	27	3PT%	12-25	48.0%
3	Adou Thiero		13:25	2-4	1-2	2-2	1	3	4	1	1	7	0	1	0	1	0	22	FT%	13-16	81.3%
33	Ugonna Onyenso		07:38	0-1	0-0	0-0	0	2	2	0	0	0	0	0	0	2	1	11	Dead	Ball Rebo	unds: 1,0
23	Jordan Burks		03:04	0-0	0-0	0-0	0	0	0	2	0	0	1	0	0	0	0	-5			
14	Brennan Canada		00:52	0-0	0-0	0-0	0	0	0	0	0	0	0	0	0	0	0	-3			
20	Joey Hart		00:52	0-0	0-0	0-0	0	0	0	0	0	0	0	1	0	0	0	-3			
22	Walker Horn		00:52	0-0	0-0	0-0	0	0	0	0	0	0	0	0	0	0	0	-2			
25	Kareem Watkins		00:52	0-1	0-1	0-0	0	0	0	0	0	0	0	0	0	0	0	-3			
13	Grant Darbyshire		00:36	0-0	0-0	0-0	0	0	0	0	0	0	0	0	0	0	0	-1			
Tear	m						0	0	0			0		1							
Tota	als			35-68	12-25	13-16	5 11	26	37	21	13	95	19	13	9	8	2	19			
							_	-		_	T	h					ls 2 nd	0.00			
			_		_						rec	nnie	сагг	ouis	Eav	ward	IS Z	6.20			
Louis	sville - 76																				
				cord: 5-			D-	h		E.e.		_		-	_	DIa	alea		Cheati	ne Du De	and
NO	Nomo			FG	3P	FT		bou		Fou		ТΡ	AS	то	ST		cks	+/-		ng By Pe	
-	Name	-	Min	FG M-A	3P M-A	M-A	OR	DR	тот	PF	FD				-	BS	BA		1 st FG%	12-26	46.2%
0	Mike James	F	Min 33:42	FG M-A 2-11	3P M-A 1-4	M-A 7-8	OR 1	DR 5	тот 6	PF 4	FD 4	12	2	1	2	BS 0	BA 3	-21	1 st FG% 3PT%	12-26 2-8	46.2% 25.0%
0 5	Mike James Brandon Huntley-H	Hatfield F	Min 33:42 33:39	FG M-A 2-11 8-8	3P M-A 1-4 0-0	M-A 7-8 0-0	OR 1 3	DR 5 8	тот 6 11	PF 4 1	FD 4 0	12 16	2 0	1 2	2	BS 0 0	ва 3 0	-21 -17	1 st FG% 3PT% FT%	12-26 2-8 7-13	46.2% 25.0% 53.8%
0 5 4	Mike James Brandon Huntley-H Ty-Laur Johnson	Hatfield F G	Min 33:42 33:39 21:46	FG M-A 2-11 8-8 0-6	3P M-A 1-4 0-0 0-2	M-A 7-8 0-0 2-2	оя 1 3 0	DR 5 8 0	тот 6 11 0	PF 4 1 4	FD 4 0 3	12 16 2	2 0 4	1 2 4	2 1 1	BS 0 0	BA 3 0 4	-21 -17 -18	1 st FG% 3PT% FT% 2 nd FG%	12-26 2-8 7-13 13-33	46.2% 25.0% 53.8% 39.4%
0 5 4 22	Mike James Brandon Huntley-H Ty-Laur Johnson Tre White	Hatfield F G G	Min 33:42 33:39 21:46 25:48	FG M-A 2-11 8-8 0-6 4-8	3P M-A 1-4 0-0 0-2 1-2	M-A 7-8 0-0 2-2 2-3	OR 1 3 0 1	DR 5 8 0 1	тот 6 11 0 2	PF 4 1 4 3	FD 4 0 3 2	12 16 2 11	2 0 4 2	1 2 4 2	2 1 1 0	BS 0 0 1	BA 3 0 4 0	-21 -17 -18 -7	1 st FG% 3PT% FT% 2 nd FG% 3PT%	12-26 2-8 7-13 13-33 2-9	46.2% 25.0% 53.8% 39.4% 22.2%
0 5 4 22 55	Mike James Brandon Huntley-H Ty-Laur Johnson Tre White Skyy Clark	Hatfield F G	Min 33:42 33:39 21:46 25:48 35:38	FG M-A 2-11 8-8 0-6 4-8 6-11	3P M-A 1-4 0-0 0-2 1-2 2-5	M-A 7-8 0-0 2-2 2-3 6-11	оя 1 3 0 1 1	DR 5 8 0 1 0	TOT 6 11 0 2 1	PF 4 1 4 3 2	FD 4 0 3 2 5	12 16 2 11 20	2 0 4 2 5	1 2 4 2 3	2 1 1 0 1	BS 0 0 0 1 0	BA 3 0 4 0 0	-21 -17 -18 -7 -15	1 st FG% 3PT% FT% 2 nd FG% 3PT% FT%	12-26 2-8 7-13 13-33 2-9 15-18	46.2% 25.0% 53.8% 39.4% 22.2% 83.3%
0 5 4 22 55 1	Mike James Brandon Huntley-ł Ty-Laur Johnson Tre White Skyy Clark Curtis Williams	Hatfield F G G	Min 33:42 33:39 21:46 25:48 35:38 21:36	FG M-A 2-11 8-8 0-6 4-8 6-11 2-8	3P M-A 1-4 0-0 0-2 1-2 2-5 0-3	M-A 7-8 0-0 2-2 2-3 6-11 1-2	OR 1 3 0 1 1 0	DR 5 8 0 1 0 2	TOT 6 11 0 2 1 2	PF 4 1 4 3 2 0	FD 4 0 3 2 5 1	12 16 2 11 20 5	2 0 4 2 5 0	1 2 4 2 3 0	2 1 1 0 1 0	BS 0 0 0 1 0 0	BA 3 0 4 0 0 0 0	-21 -17 -18 -7 -15 -24	1 st FG% 3PT% FT% 2 nd FG% 3PT% FT% GM FG%	12-26 2-8 7-13 13-33 2-9 15-18 25-59	46.2% 25.0% 53.8% 39.4% 22.2% 83.3% 42.4%
0 5 4 22 55 1 10	Mike James Brandon Huntley-H Ty-Laur Johnson Tre White Skyy Clark Curtis Williams Kaleb Glenn	Hatfield F G G G	Min 33:42 33:39 21:46 25:48 35:38 21:36 11:31	FG M-A 2-11 8-8 0-6 4-8 6-11 2-8 0-2	3P M-A 1-4 0-0 0-2 1-2 2-5 0-3 0-0	м-А 7-8 0-0 2-2 2-3 6-11 1-2 0-0	OR 1 3 0 1 1 0 0 0	DR 5 8 0 1 0 2 4	TOT 6 11 0 2 1 2 4	PF 4 1 4 3 2 0 0 0	FD 4 0 3 2 5 1 1 0 1 0 1 1 1 1 1 1 1 1 1 1 1 1 1 1	12 16 2 11 20 5 0	2 0 4 2 5 0 0	1 2 4 2 3 0 0	2 1 1 0 1 0 0	BS 0 0 0 1 0 0 0	BA 3 0 4 0 0 0 0 0	-21 -17 -18 -7 -15 -24 2	1 st FG% 3PT% FT% 2 nd FG% 3PT% FT% GM FG% 3PT%	12-26 2-8 7-13 13-33 2-9 15-18 25-59 4-17	46.2% 25.0% 53.8% 39.4% 22.2% 83.3% 42.4% 23.5%
0 5 4 22 55 1 10 34	Mike James Brandon Huntley-ł Ty-Laur Johnson Tre White Skyy Clark Curtis Williams Kaleb Glenn Emmanuel Okorat	Hatfield F G G G	Min 33:42 33:39 21:46 25:48 35:38 21:36 11:31 06:21	FG M-A 2-11 8-8 0-6 4-8 6-11 2-8 0-2 2-3	3P M-A 1-4 0-0 0-2 1-2 2-5 0-3 0-0 0-0 0-0	M-A 7-8 0-0 2-2 2-3 6-11 1-2 0-0 1-2	OR 1 3 0 1 1 0 0 0 1	DR 5 8 0 1 0 2 4 2	TOT 6 11 0 2 1 2 4 3	PF 4 1 4 3 2 0 0 0 0	FD 4 0 3 2 5 1 0 2	12 16 2 11 20 5 0 5	2 0 4 2 5 0 0 0	1 2 4 2 3 0 0 0 0	2 1 1 0 1 0 0 0	BS 0 0 1 0 0 0 0 0 1	BA 3 0 4 0 0 0 0 0 1	-21 -17 -18 -7 -15 -24 2 -2	1 st FG% 3PT% FT% 2 nd FG% 3PT% FT% GM FG% 3PT% FT%	12-26 2-8 7-13 13-33 2-9 15-18 25-59 4-17 22-31	46.2% 25.0% 53.8% 39.4% 22.2% 83.3% 42.4% 23.5% 71.0%
0 5 4 22 55 1 10 34 13	Mike James Brandon Huntley-ł Ty-Laur Johnson Tre White Skyy Clark Curtis Williams Kaleb Glenn Emmanuel Okorat Danilo Jovanovich	Hatfield F G G G	Min 33:42 33:39 21:46 25:48 35:38 21:36 11:31 06:21 05:35	FG M-A 2-11 8-8 0-6 4-8 6-11 2-8 0-2 2-3 1-1	3P M-A 1-4 0-0 0-2 1-2 2-5 0-3 0-0 0-0 0-0 0-0	M-A 7-8 0-0 2-2 2-3 6-11 1-2 0-0 1-2 1-1	OR 1 3 0 1 1 0 0 1 0 1 0	DR 5 8 0 1 0 2 4 2 1	TOT 6 11 0 2 1 2 4 3 1	PF 4 1 4 3 2 0 0 0 0 0	FD 4 0 3 2 5 1 0 2 2 2	12 16 2 11 20 5 0 5 3	2 0 4 2 5 0 0 0 0 0	1 2 4 2 3 0 0 0 0 0 0	2 1 1 0 1 0 0 0 0 0	BS 0 0 1 0 0 0 0 1 0 1 0	BA 3 0 4 0 0 0 0 0 1 0	-21 -17 -18 -7 -15 -24 2 -2 2 2	1 st FG% 3PT% FT% 2 nd FG% 3PT% FT% GM FG% 3PT% FT%	12-26 2-8 7-13 13-33 2-9 15-18 25-59 4-17 22-31	46.2% 25.0% 53.8% 39.4% 22.2% 83.3% 42.4% 23.5%
0 5 4 22 55 1 10 34 13 15	Mike James Brandon Huntley-H Ty-Laur Johnson Tre White Skyy Clark Curtis Williams Kaleb Glenn Emmanuel Okorat Danilo Jovanovich Hercy Miller	Hatfield F G G G	Min 33:42 33:39 21:46 25:48 35:38 21:36 11:31 06:21 05:35 01:46	FG M-A 2-11 8-8 0-6 4-8 6-11 2-8 0-2 2-3 1-1 0-1	3P M-A 1-4 0-0 0-2 1-2 2-5 0-3 0-0 0-0 0-0 0-0 0-1	M-A 7-8 0-0 2-2 2-3 6-11 1-2 0-0 1-2 1-1 2-2	OR 1 3 0 1 1 0 0 1 0 0 1 0 0	DR 5 8 0 1 0 2 4 2 1 0	тот 6 11 0 2 1 2 4 3 1 0	PF 4 1 4 3 2 0 0 0 0 0 0	FD 4 0 3 2 5 1 0 2 2 1 1 0 2 1 1 0 1 0 1 0 1 0 1 0 1	12 16 2 11 20 5 0 5 3 2	2 0 4 2 5 0 0 0 0 0 1	1 2 4 2 3 0 0 0 0 0 1	2 1 1 0 1 0 0 0 0 1	BS 0 0 1 0 0 0 1 0 1 0 0	BA 3 0 4 0 0 0 0 0 0 1 0 0	-21 -17 -18 -7 -15 -24 2 -2 2 2 1	1 st FG% 3PT% FT% 2 nd FG% 3PT% FT% GM FG% 3PT% FT%	12-26 2-8 7-13 13-33 2-9 15-18 25-59 4-17 22-31	46.2% 25.0% 53.8% 39.4% 22.2% 83.3% 42.4% 23.5% 71.0%
0 5 4 22 55 1 10 34 13 15 23	Mike James Brandon Huntley-H Ty-Laur Johnson Tre White Skyy Clark Curtis Williams Kaleb Glenn Emmanuel Okorat Danilo Jovanovich Hercy Miller Alexander Payne	Hatfield F G G G	Min 33:42 33:39 21:46 25:48 35:38 21:36 11:31 06:21 05:35 01:46 01:46	FG M-A 2-11 8-8 0-6 4-8 6-11 2-8 0-2 2-3 1-1 0-1 0-0	3P M-A 1-4 0-0 0-2 1-2 2-5 0-3 0-0 0-0 0-0 0-1 0-0 0-1 0-0	M-A 7-8 0-0 2-2 2-3 6-11 1-2 0-0 1-2 1-1 2-2 0-0	OR 1 3 0 1 1 0 0 1 0 0 0 0 0	DR 5 8 0 1 0 2 4 2 1 0 0	тот 6 11 0 2 1 2 4 3 1 0 0 0	PF 4 1 4 3 2 0 0 0 0 0 0 0 0	FD 4 0 3 2 5 1 0 2 2 1 0 2 1 0 0 1 0 0 1 0 0 1 0 0 1 0 0 1 0 0 1 0 0 1 0	12 16 2 11 20 5 0 5 3 2 0	2 0 4 2 5 0 0 0 0 0 1 0	1 2 4 2 3 0 0 0 0 0 0 1 0	2 1 1 0 1 0 0 0 0 1 0	BS 0 0 1 0 0 0 1 0 0 0 0 0 0	BA 3 0 4 0 0 0 0 0 1 0 0 0 0 0	-21 -17 -18 -7 -15 -24 2 -2 2 2 1 1	1 st FG% 3PT% FT% 2 nd FG% 3PT% FT% GM FG% 3PT% FT%	12-26 2-8 7-13 13-33 2-9 15-18 25-59 4-17 22-31	46.2% 25.0% 53.8% 39.4% 22.2% 83.3% 42.4% 23.5% 71.0%
0 5 4 22 55 1 10 34 13 15 23 33	Mike James Brandon Huntley-1 Ty-Laur Johnson Tre White Skyy Clark Curtis Williams Kaleb Glenn Emmanuel Okorat Danilo Jovanovich Hercy Miller Alexander Payne Aidan McCool	Hatfield F G G G	Min 33:42 33:39 21:46 25:48 35:38 21:36 11:31 06:21 05:35 01:46	FG M-A 2-11 8-8 0-6 4-8 6-11 2-8 0-2 2-3 1-1 0-1	3P M-A 1-4 0-0 0-2 1-2 2-5 0-3 0-0 0-0 0-0 0-0 0-1	M-A 7-8 0-0 2-2 2-3 6-11 1-2 0-0 1-2 1-1 2-2	08 1 3 0 1 1 1 0 0 1 0 0 0 0 0 0 0 0 0 0 0 0 0	DR 5 8 0 1 0 2 4 2 1 0 0 0 0 0	тот 6 11 0 2 1 2 4 3 1 0 0 0 0	PF 4 1 4 3 2 0 0 0 0 0 0	FD 4 0 3 2 5 1 0 2 2 1 1 0 2 1 1 0 1 0 1 0 1 0 1 0 1	12 16 2 11 20 5 0 5 3 2 0 0 0	2 0 4 2 5 0 0 0 0 0 1	1 2 4 2 3 0 0 0 0 0 0 1 0 0 0	2 1 1 0 1 0 0 0 0 1	BS 0 0 1 0 0 0 1 0 1 0 0	BA 3 0 4 0 0 0 0 0 0 1 0 0	-21 -17 -18 -7 -15 -24 2 -2 2 2 1	1 st FG% 3PT% FT% 2 nd FG% 3PT% FT% GM FG% 3PT% FT%	12-26 2-8 7-13 13-33 2-9 15-18 25-59 4-17 22-31	46.2% 25.0% 53.8% 39.4% 22.2% 83.3% 42.4% 23.5% 71.0%
0 5 4 22 55 1 10 34 13 15 23 33 Tear	Mike James Brandon Huntley-I Ty-Laur Johnson Tre White Skyy Clark Curtis Williams Kaleb Glenn Emmanuel Okorat Danilo Jovanovich Hercy Miller Alexander Payne Aidan McCool m	Hatfield F G G G	Min 33:42 33:39 21:46 25:48 35:38 21:36 11:31 06:21 05:35 01:46 01:46	FG M-A 2-11 8-8 0-6 4-8 6-11 2-8 0-2 2-3 1-1 0-1 0-1 0-0 0-0	3P M-A 1-4 0-0 0-2 1-2 2-5 0-3 0-0 0-0 0-0 0-0 0-1 0-0 0-0 0-0	M-A 7-8 0-0 2-2 2-3 6-11 1-2 0-0 1-2 1-1 2-2 0-0 0-0 0-0	0R 1 3 0 1 1 1 0 0 0 0 0 0 0 0 0 5	DR 5 8 0 1 0 2 4 2 4 2 1 0 0 0 0 0 0	TOT 6 11 0 2 1 2 4 3 1 0 0 0 0 5	PF 4 1 4 3 2 0 0 0 0 0 0 0 0 0 0 0 0 0 0 0 0 0 0	FD 4 0 3 2 5 1 0 2 2 1 0 2 2 1 0 0 0 0 0 0 0 0	12 16 2 11 20 5 0 5 3 2 0 0 0 0 0	2 0 4 2 5 0 0 0 0 0 0 1 0 0	1 2 4 2 3 0 0 0 0 0 0 0 0 1 0 0 0 0 0 0 0 0 0 0	2 1 1 0 1 0 0 0 0 0 1 0 0 0 1 0 0 0	BS 0 0 1 0 0 0 0 0 0 0 0 0 0 0 0	BA 3 0 4 0 0 0 0 1 0 0 0 0 0 0 0 0 0 0 0 0 0	-21 -17 -18 -7 -15 -24 2 -2 2 1 1 3	1 st FG% 3PT% FT% 2 nd FG% 3PT% FT% GM FG% 3PT% FT%	12-26 2-8 7-13 13-33 2-9 15-18 25-59 4-17 22-31	46.2% 25.0% 53.8% 39.4% 22.2% 83.3% 42.4% 23.5% 71.0%
0 5 4 22 55 1 10 34 13 15 23 33	Mike James Brandon Huntley-I Ty-Laur Johnson Tre White Skyy Clark Curtis Williams Kaleb Glenn Emmanuel Okorat Danilo Jovanovich Hercy Miller Alexander Payne Aidan McCool m	Hatfield F G G G	Min 33:42 33:39 21:46 25:48 35:38 21:36 11:31 06:21 05:35 01:46 01:46	FG M-A 2-11 8-8 0-6 4-8 6-11 2-8 0-2 2-3 1-1 0-1 0-0	3P M-A 1-4 0-0 0-2 1-2 2-5 0-3 0-0 0-0 0-0 0-1 0-0 0-1 0-0	M-A 7-8 0-0 2-2 2-3 6-11 1-2 0-0 1-2 1-1 2-2 0-0	08 1 3 0 1 1 1 0 0 1 0 0 0 0 0 0 0 0 0 0 0 0 0	DR 5 8 0 1 0 2 4 2 1 0 0 0 0 0	тот 6 11 0 2 1 2 4 3 1 0 0 0 0	PF 4 1 4 3 2 0 0 0 0 0 0 0 0	FD 4 0 3 2 5 1 0 2 2 1 0 2 2 1 0 0 0 0 0 0 0 0	12 16 2 11 20 5 0 5 3 2 0 0 0	2 0 4 2 5 0 0 0 0 0 1 0	1 2 4 2 3 0 0 0 0 0 0 1 0 0 0	2 1 1 0 1 0 0 0 0 1 0	BS 0 0 1 0 0 0 1 0 0 0 0 0 0	BA 3 0 4 0 0 0 0 0 1 0 0 0 0 0	-21 -17 -18 -7 -15 -24 2 -2 2 2 1 1	1 st FG% 3PT% FT% 2 nd FG% 3PT% FT% GM FG% 3PT% FT%	12-26 2-8 7-13 13-33 2-9 15-18 25-59 4-17 22-31	46.2% 25.0% 53.8% 39.4% 22.2% 83.3% 42.4% 23.5% 71.0%
0 5 4 22 55 1 10 34 13 15 23 33 Tear	Mike James Brandon Huntley-I Ty-Laur Johnson Tre White Skyy Clark Curtis Williams Kaleb Glenn Emmanuel Okorat Danilo Jovanovich Hercy Miller Alexander Payne Aidan McCool m	Hatfield F G G G	Min 33:42 33:39 21:46 25:48 35:38 21:36 11:31 06:21 05:35 01:46 01:46	FG M-A 2-11 8-8 0-6 4-8 6-11 2-8 0-2 2-3 1-1 0-1 0-1 0-0 0-0	3P M-A 1-4 0-0 0-2 1-2 2-5 0-3 0-0 0-0 0-0 0-0 0-1 0-0 0-0 0-0	M-A 7-8 0-0 2-2 2-3 6-11 1-2 0-0 1-2 1-1 2-2 0-0 0-0 0-0	0R 1 3 0 1 1 1 0 0 0 0 0 0 0 0 0 5	DR 5 8 0 1 0 2 4 2 4 2 1 0 0 0 0 0 0	TOT 6 11 0 2 1 2 4 3 1 0 0 0 0 5	PF 4 1 4 3 2 0 0 0 0 0 0 0 1 4 1 4 1 4 4 4 4 4 4 4 4	FD 4 0 3 2 2 5 1 0 2 2 1 0 0 0 0 0 0 0 0 0 0 0 0 0 0 0	12 16 2 11 20 5 0 5 3 2 0 5 3 2 0 0 0 0 76	2 0 4 2 5 0 0 0 0 0 1 0 0 1 1 0 0	1 2 4 2 3 0 0 0 0 0 0 0 1 0 0 0 1 0 0 0 1 3	2 1 1 0 1 0 0 0 0 0 1 0 0 0 0 0 0 0 0 0	BS 0 0 1 0 0 0 0 0 0 0 0 0 0 0 0 0 2	BA 3 0 4 0 0 0 0 1 0 0 0 0 0 0 0 0 0 0 0 0 0	-21 -17 -18 -7 -15 -24 2 -2 2 1 1 3 -19	1 st FG% 3PT% FT% 2 nd FG% 3PT% FT% GM FG% 3PT% FT%	12-26 2-8 7-13 13-33 2-9 15-18 25-59 4-17 22-31	46.2% 25.0% 53.8% 39.4% 22.2% 83.3% 42.4% 23.5% 71.0%
0 5 4 22 55 1 10 34 13 15 23 33 Tear	Mike James Brandon Huntley-I Ty-Laur Johnson Tre White Skyy Clark Curtis Williams Kaleb Glenn Emmanuel Okorat Danilo Jovanovich Hercy Miller Alexander Payne Aidan McCool m	Hatfield G G G tfor h	Min 33:42 33:39 21:46 25:48 35:38 21:36 11:31 06:21 05:35 01:46 01:46 00:52	FG M-A 2-11 8-8 0-6 4-8 6-11 2-8 0-2 2-3 1-1 0-1 0-0 0-0 25-59	3P M-A 1-4 0-0 0-2 2-5 0-3 0-0 0-0 0-0 0-1 0-0 0-0 0-0 4-17	M-A 7-8 0-0 2-2 2-3 6-11 1-2 0-0 1-2 1-1 2-2 0-0 0-0 0-0 22-31	OR 1 3 0 1 1 0 1 0 1 0 1 0 0 0 0 0 0 0 11 0 0 0 0 0 11 0 0 0 0 0 0 0 12	DR 5 8 0 1 0 2 4 2 1 0 0 0 0 23	TOT 6 11 0 2 1 2 4 3 1 0 0 0 0 5 35	PF 4 1 4 3 2 0 0 0 0 0 0 1 1 4	FD 4 0 3 2 2 5 1 0 2 2 1 0 0 0 0 0 0 0 0 0 0 0 0 0 0 0	12 16 2 11 20 5 0 5 3 2 0 5 3 2 0 0 0 0 76	2 0 4 2 5 0 0 0 0 0 1 0 0 1 1 0 0	1 2 4 2 3 0 0 0 0 0 0 0 1 0 0 0 1 0 0 0 1 3	2 1 1 0 1 0 0 0 0 0 1 0 0 0 0 0 0 0 0 0	BS 0 0 1 0 0 0 0 0 0 0 0 0 0 0 0 0 2	BA 3 0 4 0 0 0 0 0 0 0 0 0 0 0 0 0	-21 -17 -18 -7 -15 -24 2 -2 2 1 1 3 -19	1 st FG% 3PT% FT% 2 nd FG% 3PT% FT% GM FG% 3PT% FT%	12-26 2-8 7-13 13-33 2-9 15-18 25-59 4-17 22-31	46.2% 25.0% 53.8% 39.4% 22.2% 83.3% 42.4% 23.5% 71.0%
0 5 4 22 55 1 10 34 13 15 23 33 Tear Tota	Mike James Brandon Huntigy-H Ty-Laur Johnson Tre White Skyy Clark Curtis Williams Kaleb Glenn Emmanuel Okoral Danilo Jovanovich Hercy Miller Alexander Payne Aldan McCool m	Hatfield F G G G tfor h	Min 33:42 33:39 21:46 25:48 35:38 21:36 11:31 06:21 05:35 01:46 01:46 00:52	FG M-A 2-11 8-8 0-6 4-8 6-11 2-8 0-2 2-3 1-1 0-1 0-0 0-0 25-59	3P M-A 1-4 0-0 0-2 1-2 2-5 0-3 0-0 0-0 0-0 0-0 0-0 0-0 0-0	M-A 7-8 0-0 2-2 2-3 6-11 1-2 0-0 1-2 1-1 2-2 0-0 0-0 22-31 22-31	OR 1 3 0 1 1 0 1 0 1 0 1 0 0 0 0 0 0 0 11 0 0 0 0 0 11 0 0 0 0 0 0 0 11 0 0 0 0 0 0 12	DR 5 8 0 1 0 2 4 2 4 2 1 0 0 0 0 2 3	TOT 6 11 0 2 1 2 4 3 1 0 0 0 5 35	PF 4 1 4 3 2 0 0 0 0 0 0 1 1 4 OU	FD 4 0 3 2 5 1 0 2 1 0 2 1 0 0 0 2 2 1 0 0 0 0 1 0 0 0 0 0 0 0 0 0 0 0 0 0	12 16 2 11 20 5 0 5 3 2 0 5 3 2 0 0 76	2 0 4 2 5 0 0 0 0 0 1 0 0 1 1 0 0	1 2 4 2 3 0 0 0 0 0 1 0 0 0 1 3 0 0 0 1 3 0 0 0 0	2 1 1 0 1 0 0 0 0 0 1 0 0 0 1 0 0 0 1 0 0 0 1 0 0 0 1 0	BS 0 0 0 1 0 0 0 0 0 0 0 0 0 0 2 nson	BA 3 0 4 0 0 0 0 0 0 0 0 0 0 0 0 0	-21 -17 -18 -7 -15 -24 2 -2 2 1 1 3 -19	1 st FG% 3PT% FT% 2 nd FG% 3PT% FT% GM FG% 3PT% FT%	12-26 2-8 7-13 13-33 2-9 15-18 25-59 4-17 22-31	46.2% 25.0% 53.8% 39.4% 22.2% 83.3% 42.4% 23.5% 71.0%
0 5 4 22 55 1 10 34 13 15 23 33 Tear Tota	Mike James Brandon Huntigv-H Ty-Laur Johnson Tre White Skyy Clark Curtis Williams Kaleb Glenn Emmanuel Okorat Danilo Jovanovich Emmanuel Okorat Danilo Jovanovich Hercy Miller Alexander Payne Aidan McCool m gest lead 26 (Hatfield F G G G tfor h KEN (2 nd 17:36)	Min 33:42 33:39 21:46 25:48 35:38 21:36 11:31 06:21 05:35 01:46 01:46 00:52 LC	FG M-A 2-11 8-8 0-6 4-8 6-11 2-8 0-2 2-3 1-1 0-1 0-0 0-0 25-59 0U 17:48)	3P M-A 1-4 0-0 0-2 1-2 2-5 0-3 0-0 0-0 0-0 0-0 0-0 0-0 0-0	M-A 7-8 0-0 2-2 2-3 6-11 1-2 0-0 1-2 1-1 2-2 1-1 2-2 0-0 1-2 0-0 2-2 3 6-11 1-2 0-0 1-2 0-0 2-2 2-3 5 from overs	OR 1 3 0 1 1 0 1 0 1 0 1 0 0 0 0 0 0 0 11 0 0 0 0 0 11 0 0 0 0 0 0 0 11 0 0 0 0 0 0 12	DR 5 8 0 1 0 2 4 2 4 2 1 0 0 0 0 0 23 KE	TOT 6 11 0 2 1 2 4 3 1 0 0 0 5 35 EN L 9	PF 4 1 4 3 2 0 0 0 0 0 0 1 1 4 1 1 3	FD 4 0 3 2 5 1 0 2 1 0 2 1 0 0 0 2 2 1 0 0 0 0 1 0 0 0 0 0 0 0 0 0 0 0 0 0	12 16 2 11 20 5 0 5 3 2 0 5 3 2 0 0 76	2 0 4 2 5 0 0 0 0 1 0 0 1 0 0 1 1 0 0 1 1 4 al Fc	1 2 4 2 3 0 0 0 0 0 0 1 0 0 0 1 3 0 0 1 3 Dulls:	2 1 1 0 1 0 0 0 0 0 1 0 0 1 0 0 0 1 0 0 0 1 0 0 0 1 0	BS 0 0 0 1 0 0 0 0 0 0 0 0 0 0 2 nson	BA 3 0 4 0 0 0 0 0 1 0 0 0 0 0 1 2 nd 1 2 nd	-21 -17 -18 -7 -15 -24 2 -2 2 1 1 3 -19	1 st FG% 3PT% FT% 2 nd FG% 3PT% FT% GM FG% 3PT% FT%	12-26 2-8 7-13 13-33 2-9 15-18 25-59 4-17 22-31	46.2% 25.0% 53.8% 39.4% 22.2% 83.3% 42.4% 23.5% 71.0%
0 5 4 22 55 1 1 0 34 13 15 23 33 Tear Tota Bigg Bess	Nike James Brandon Huntiey-H Ty-Laur Johnson Tre White Skyy Clark Curits Williams Kaleb Glenn Emmanuel Okorat Markov Janio Jovanovich Hercy Miller Alexander Payne Aldan McCool m als pest lead 26 (t Scoring Run 12()	Hatfield F G G G tfor h	Min 33:42 33:39 21:46 25:48 35:38 21:36 11:31 06:21 05:35 01:46 01:46 00:52	FG M-A 2-11 8-8 0-6 4-8 6-11 2-8 0-2 2-3 1-1 0-1 0-0 0-0 25-59 0U 17:48)	3P M-A 1-4 0-0 0-2 1-2 2-5 0-3 0-0 0-0 0-0 0-0 0-0 0-0 0-0	7-8 0-0 2-2 2-3 6-11 1-2 0-0 1-2 1-1 2-2 0-0 0-0 0-0 22-31 ts from overs t	OR 1 3 0 1 1 0 1 0 0 0 0 0 5 12 n	DR 5 8 0 1 0 2 4 2 1 0 0 0 0 0 23 KE 1 4 4	TOT 6 11 2 1 2 4 3 1 0 0 0 5 35 8 N L 9 9 0	PF 4 1 4 3 2 0 0 0 0 0 0 0 1 1 4 1 2 0 0 0 0 0 0 0 0 0 0 0 0 0 0 0 0 0 0	FD 4 0 3 2 5 1 1 0 2 2 1 0 0 0 0 0 0 0 0 0 0 0 0 0 0	12 16 2 11 20 5 0 5 3 2 0 0 0 76 76	2 0 4 2 5 0 0 0 0 1 0 0 1 0 0 1 1 0 0 1 1 4 1 5 1 5 1 5 1 5 1 5 1 5 1 7 1 1 5 1 7 1 1 7 1 1 7 1 1 7 1 1 7 1 1 7 1 1 7 1 1 7 1 1 7 1 1 7 1 1 7 1 1 7 1 1 7 1 1 7 1 1 7 1 1 7 1 1 7 1 1 7 1	1 2 4 2 3 0 0 0 0 1 0 0 1 0 0 1 3 0 0 1 3 0 0 0 1 0 0 0 1 0 0 0 0 0 0 0 0 0 0 0 0 0	2 1 1 0 0 0 0 0 0 1 0 0 0 1 0 0 0 1 0 0 0 0 1 0 0 0 0 0 1 0	BS 0 0 0 1 0 0 1 0 0 1 0	BA 3 0 4 0 0 0 0 0 0 0 0 0 0 0 0 0	-21 -17 -18 -7 -15 -24 2 -2 2 1 1 3 -19	1 st FG% 3PT% FT% 2 nd FG% 3PT% FT% GM FG% 3PT% FT%	12-26 2-8 7-13 13-33 2-9 15-18 25-59 4-17 22-31	46.2% 25.0% 53.8% 39.4% 22.2% 83.3% 42.4% 23.5% 71.0%
0 5 4 22 55 1 10 34 13 15 23 33 Teal Tota Bigg Bess Lead	Mike James Brandon Huntigy-H Ty-Laur Johnson Tre White Skyy Clark Curtis Williams Kaleb Glenn Emmanuel Okoral Danilo Jovanovich Hercy Miller Alexander Payne Aldan McCool m John Scoring Run 12 4 Changes	Hatfield F G G G tfor h <u>KEN</u> (2 nd 17:36) (2 nd 18:34) 7	Min 33:42 33:39 21:46 25:48 35:38 21:36 01:41 00:52 01:46 00:52 01:46 00:52	FG M-A 2-11 8-8 0-6 4-8 6-11 2-8 0-2 2-3 1-1 0-1 0-0 0-0 25-59 0U 17:48)	3P M-A 1-4 0-0 0-2 1-2 2-5 0-3 0-0 0-0 0-0 0-0 0-0 0-0 0-0	7-8 0-0 2-2 2-3 6-11 1-2 0-0 1-2 1-1 2-2 0-0 0-0 22-31 ts from overs t	0R 1 3 0 1 1 0 1 0 0 0 0 0 0 5 12 n anc	DR 5 8 0 1 0 2 4 2 1 0 0 0 23 KE 1 4 1 4 1 1 1 1 1 1 1 1 1 1 1 1 1	TOT 6 11 2 1 2 4 3 1 0 0 0 5 35 EN L 9 9 0	PF 4 1 4 3 2 0 0 0 0 0 0 0 1 1 4 1 2 6 1 0 1 1 1 1 1 1 1 1 1 1 1 1 1 1 1 1 1	FD 4 0 3 2 5 1 1 0 2 2 1 0 0 0 0 0 0 0 0 0 0 0 0 0 0	12 16 2 11 20 5 0 5 3 2 0 5 3 2 0 0 76	2 0 4 2 5 0 0 0 0 0 1 0 0 1 1 0 0 1 1 4 al Fc	1 2 4 2 3 0 0 0 0 1 0 0 1 0 0 1 3 0 0 1 3 0 0 0 1 0 0 0 1 0 0 0 0 0 0 0 0 0 0 0 0 0	2 1 1 0 0 0 0 0 0 1 0 0 0 1 0 0 0 1 0 0 0 1 0 0 0 1 0 0 0 0 1 0	BS 0 0 0 1 0 0 0 0 0 0 0 0 0 0 0 0 0 0 0	BA 3 0 4 0 0 0 0 0 0 0 0 0 0 0 0 0	-21 -17 -18 -7 -15 -24 2 -2 2 1 1 3 -19	1 st FG% 3PT% FT% 2 nd FG% 3PT% FT% GM FG% 3PT% FT%	12-26 2-8 7-13 13-33 2-9 15-18 25-59 4-17 22-31	46.2% 25.0% 53.8% 39.4% 22.2% 83.3% 42.4% 23.5% 71.0%
0 5 4 22 55 1 10 34 13 15 23 33 Teal Tota Bigg Bess Lead	Nike James Brandon Huntiey-H Ty-Laur Johnson Tre White Skyy Clark Curits Williams Kaleb Glenn Emmanuel Okorat Markov Janio Jovanovich Hercy Miller Alexander Payne Aldan McCool m als pest lead 26 (t Scoring Run 12()	Hatfield F G G G tfor h (2 nd 17:36) (2 nd 18:34)	Min 33:42 33:39 21:46 25:48 35:38 21:36 01:31 06:21 01:46 00:52 5 (1 st 7(2 nd	FG MA 2-111 8-8 0-6 4-8 6-11 2-8 0-2 2-3 1-1 0-1 0-0 0-0 25-59 20 17:48) 14:57)	3P M-A 1-4 0-0 0-2 1-2 2-5 0-3 0-0 0-0 0-0 0-0 0-0 0-0 0-0	7-8 0-0 2-2 2-3 6-11 1-2 0-0 1-2 1-1 2-2 0-0 0-0 0-0 22-31 ts from overs t	0R 1 3 0 1 1 0 1 0 0 0 0 0 0 5 12 n anc	DR 5 8 0 1 0 2 4 2 1 0 0 2 3 8 6 7 8 0 0 0 2 3 8 8 7 8 8 0 1 0 2 4 2 2 1 0 0 0 2 3 8 8 8 8 8 9 8 9 9 8 9 9 9 9 9 9 9 9 9	TOT 6 11 0 2 1 2 4 3 1 0 0 5 35 EN L 9 0 5 1 1 1 2 4 3 5 5 1 1 1 1 2 4 3 5 5 1 1 1 1 1 2 1 1 2 4 3 5 1 1 1 1 2 4 3 5 5 1 1 1 1 1 2 4 3 5 5 1 1 1 1 1 1 2 1 1 2 4 3 5 5 5 1 1 1 1 1 1 1 1 1 1 1 1 1	PF 4 1 4 3 2 0 0 0 0 0 0 0 0 0 0 0 0 0	FD 4 0 3 2 5 5 1 0 2 1 0 2 1 0 0 0	12 16 2 11 20 5 0 5 3 2 0 0 0 0 76 erriod	2 0 4 2 5 0 0 0 0 1 0 0 1 1 1 1 1 5 3 5 3 5 5 5 5 5 5 5 5 5 5 6 7 7 7 7 7 7 7 7 7 7 7 7 7	1 2 4 2 3 0 0 0 0 0 0 0 1 0 0 0 1 3 0 0 0 0 0 0 0 0 0 0 0 0 0	2 1 1 0 0 0 0 1 0 0 0 1 0 0 0 1 0 0 0 1 0 0 0 1 0 0 0 1 0 0 0 0 1 0 0 0 0 1 0 0 0 0 1 0 0 0 0 1 4 0 0 0 0	BS 0 0 0 1 0 0 1 0 0 1 0	BA 3 0 4 0 0 0 0 0 0 0 0 0 0 0 0 0	-21 -17 -18 -7 -15 -24 2 -2 2 1 1 3 -19	1 st FG% 3PT% FT% 2 nd FG% 3PT% FT% GM FG% 3PT% FT%	12-26 2-8 7-13 13-33 2-9 15-18 25-59 4-17 22-31	46.2% 25.0% 53.8% 39.4% 22.2% 83.3% 42.4% 23.5% 71.0%
0 5 4 22 55 1 10 34 13 15 23 33 Tear Tota Bigg Bess Leac Time	Mike James Brandon Huntigy-H Ty-Laur Johnson Tre White Skyy Clark Curtis Williams Kaleb Glenn Emmanuel Okoral Danilo Jovanovich Hercy Miller Alexander Payne Aldan McCool m John Scoring Run 12 4 Changes	Hatfield F G G G tfor h <u>KEN</u> (2 nd 17:36) (2 nd 18:34) 7	Min 33:42 33:39 21:46 25:48 35:38 21:36 01:41 00:52 01:46 00:52 01:46 00:52	FG MA 2-111 8-8 0-6 4-8 6-11 2-8 0-2 2-3 1-1 0-1 0-0 0-0 25-59 20 17:48) 14:57)	3P M-A 1-4 0-0 0-2 1-2 2-5 0-3 0-0 0-0 0-0 0-0 0-0 0-0 0-0	7-8 7-8 0-0 2-2 2-3 6-11 1-2 0-0 1-2 1-1 2-2 0-0 0-0 22-31 22-31 ts from overs ts from the base of the base	0R 1 3 0 1 1 0 1 0 0 0 0 0 0 5 12 n anc	DR 5 8 0 1 0 2 4 2 1 0 0 0 23 KE 1 4 1 4 1 1 1 1 1 1 1 1 1 1 1 1 1	TOT 6 11 0 2 1 2 4 3 1 0 0 5 35 EN L 9 0 5 1 1 1 2 4 3 5 5 1 1 1 1 2 4 3 5 5 1 1 1 1 1 2 1 1 2 4 3 5 1 1 1 1 2 4 3 5 5 1 1 1 1 1 2 4 3 5 5 1 1 1 1 1 1 2 1 1 2 4 3 5 5 5 1 1 1 1 1 1 1 1 1 1 1 1 1	PF 4 1 4 3 2 0 0 0 0 0 0 0 1 1 4 1 2 6 1 0 1 1 1 1 1 1 1 1 1 1 1 1 1 1 1 1 1	FD 4 0 3 2 5 5 1 0 2 1 0 2 1 0 0 0	12 16 2 11 20 5 0 5 3 2 0 0 0 76 76	2 0 4 2 5 0 0 0 0 1 0 0 1 0 0 1 1 0 0 1 1 4 1 5 1 5 1 5 1 5 1 5 1 5 1 7 1 1 5 1 7 1 1 7 1 1 7 1 1 7 1 1 7 1 1 7 1 1 7 1 1 7 1 1 7 1 1 7 1 1 7 1 1 7 1 1 7 1 1 7 1 1 7 1 1 7 1 1 7 1 1 7 1	1 2 4 2 3 0 0 0 0 0 0 0 1 0 0 0 1 3 0 0 0 0 0 0 0 0 0 0 0 0 0	2 1 1 0 0 0 0 0 0 1 0 0 0 1 0 0 0 1 0 0 0 0 1 0 0 0 0 0 1 0	BS 0 0 0 1 0 0 1 0	BA 3 0 4 0 0 0 0 0 0 0 0 0 0 0 0 0	-21 -17 -18 -7 -15 -24 2 -2 2 1 1 3 -19	1 st FG% 3PT% FT% 2 nd FG% 3PT% FT% GM FG% 3PT% FT%	12-26 2-8 7-13 13-33 2-9 15-18 25-59 4-17 22-31	46.2% 25.0% 53.8% 39.4% 22.2% 83.3% 42.4% 23.5% 71.0%

GAME 12 #8/10 KENTUCKY 96. ILLINOIS STATE 70

NC	AA.					c	111in 12/3	Basketba ois St. 29/23 Rupp 2023-24 M	at K	entu a, Lexi	icky									ince: 20,6
llinoi	is St 70		Re	cord: 8-	5											Offi	cials: J	oe Lindsay, Tor	ny Greene,	Hunter A
				FG	3P	FT		bounds	Fo		ΤР	AS	то	ST	Blo		+/-		ing By Pe	
	Name		Min	M-A	M-A	M-A	-	DR TOT		FD					BS	BA		1 st FG%	12-35	34.3
4	Myles Foster	F		8-11	1-1	3-5		10 15	2	4	20	2	3	0	0	2	-11	3PT%	3-14	21.4
22	Kendall Lewis	F		2-9	0-1	4-5	6	1 7	3	5	8	0	2	0	1	3	-13	FT%	3-7	42.9
1	Malachi Poindext			5-16	3-10	0-0	1	4 5	1	0	13	1	1	0	1	1	-15	2 nd FG%	14-44	31.8
з	Dalton Banks	G		4-10	2-5	1-4	2	1 3	2	4	11	7	2	2	0	0	-24	3PT%	5-21	23.8
10	Darius Burford	G	31:25	5-15	1-4	2-2	2	3 5	2	1	13	2	0	1	0	0	-12	FT%	7-11	63.6
5	Jordan Davis		16:47	1-8	0-6	0-0	1	1 2	1	0	2	0	0	0	0	1	-23	GM FG%	26-79	32.9
12	Brandon Lieb		05:25	0-2	0-2	0-2	2	0 2	1	1	0	1	0	0	0	0	-14	3PT%	8-35	22.9
0	Luke Kasubke		06:38	0-1	0-1	0-0	1	0 1	4	0	0	0	0	0	0	0	-11	FT%	10-18	55.6
11	Johnny Kinziger		11:51	1-3	1-3	0-0	0	0 0	1	1	з	0	0	0	0	0	-6	Dead	Ball Rebo	ounds: 4
2	Ty Pence		10:24	0-4	0-2	0-0	0	0 0	1	0	0	0	0	0	0	2	-1			
4			00:45	0-0	0-0	0-0	0	0 0	0	0	0	0	0	0	0	0	0			
2 14	Nik Stadelman																			
14	Nik Stadelman Ryan Schmitt		00:45	0-0	0-0	0-0	0	0 0	0	0	0	0	0	0	0	0	0			
14	Ryan Schmitt						~			0	0	0	0	0	0	0				
14 50 Tear	Ryan Schmitt n			0-0	0-0		0	0 0				0		0	0	0 9				
14 50	Ryan Schmitt n			0-0	0-0	0-0	0 4	0 0	0		0	13	0	3		9	0			
14 50 Tear Tota	Ryan Schmitt n		00:45	0-0	0-0 8-35	0-0	0 4	0 0	0		0	13	0	3	2	9	0			
14 50 Tear Tota	Ryan Schmitt n Is		00:45	0-0	0-0 8-35	0-0	0 4 24	0 0	0		0 70	13 Te	0 8 echn	3 ical	2 Foul	9	0 -26 ONE	Shooti	ing By Pe	eriod
14 50 Tear Tota	Ryan Schmitt n Is		00:45	0-0 26-79 cord: 10	0-0 8-35	0-0	0 4 24	0 0 1 5 21 45	0 18 s Fe	16	0	13	0 8 echn	3	2 Foul	9 s::N	0	Shooti 1 st FG%	ing By Pe 19-32	eriod 59.4
14 50 Tear Tota	Ryan Schmitt n Ils Icky - 96	F	00:45 Re Min	0-0 26-79 cord: 10 FG	0-0 8-35 -2 3P	0-0 10-18	0 4 24	0 0 1 5 21 45	0 18 5 Fr 7 PF 3	16 Duls FD	0 70	13 Te	0 8 echn	3 ical	2 Foul Blo	9 s::N	0 -26 ONE			59.4
14 50 Tear Tota Kentu	Ryan Schmitt n Ils Icky - 96 Name	F	00:45 Re Min	0-0 26-79 cord: 10 FG M-A	0-0 8-35 -2 3P M-A	0-0 10-18 FT M-A	0 4 24 Ве оя	0 0 1 5 21 45 ebound	0 18 5 Fe 7 PF 3	16 Duls FD	0 70 TP	13 Te	0 8 echn	3 ical ST	2 Foul Blo BS	9 s::N ocks BA	0 -26 ONE +/-	1 st FG%	19-32	59.4 38.5
14 50 Tear Tota Kentu NO. 2	Ryan Schmitt n Ils Icky - 96 Name Aaron Bradshaw		00:45 Re Min 14:32	0-0 26-79 cord: 10 FG M-A 1-4	0-0 8-35 -2 3P M-A 0-0	0-0 10-18 FT M-A 0-0	0 4 24 0R 0R	0 0 1 5 21 45 ebound DR TO 0 1	0 18 5 Fr 7 PF 3	16 Duls FD	0 70 TP 2	13 Te AS 0	0 8 chn TO 0	3 ical ST 0	2 Foul Blo BS 1	9 s::N cks BA 1	0 -26 ONE +/- 2	1 st FG% 3PT%	19-32 5-13	59.4 38.5 50
14 50 Tear Tota Kentu NO. 2 4 1	Ryan Schmitt m Ils Icky - 96 Name Aaron Bradshaw Tre Mitchell	F	00:45 Re Min 14:32 29:22	0-0 26-79 cord: 10 FG M-A 1-4 2-4	0-0 8-35 -2 3P M-A 0-0 1-3	0-0 10-18 FT M-A 0-0 3-4	0 4 24 0R 0R 1 1	0 0 1 5 21 45 ebound DR TO 0 1 10 1	0 18 5 Fr 7 PF 3 1 2	16 5	0 70 TP 2 8	13 Te AS 0 4	0 8 echn TO 0 0	3 ical ST 0 0	2 Foul Blo BS 1	9 s::N BA 1 0	0 -26 ONE +/- 2 30	1 st FG% 3PT% FT%	19-32 5-13 2-4	59.4 38.5 50 54.8
14 50 Tear Tota Kentu NO. 2 4 1 12	Ryan Schmitt m Ils Icky - 96 Name Aaron Bradshaw Tre Mitchell Justin Edwards	F	00:45 Re 14:32 29:22 21:15 34:19	0-0 26-79 cord: 10 FG M-A 1-4 2-4 4-8	0-0 8-35 3P M-A 0-0 1-3 1-4	0-0 10-18 FT M-A 0-0 3-4 0-0	0 4 24 0 8 0 7 1 1 1	0 0 1 5 21 45 21 45 21 0 1 5 21 45 21 0 1 5 21 0 21 0 21 0 1 5 21 0 21 0	0 18 5 Fe 7 PF 3 1 2 2	16 FD 1 5 1	0 70 TP 2 8 9	13 Te AS 0 4 2	0 8 echn 0 0 1	3 ical ST 0 2	2 Foul BS 1 1 0	9 s::N BA 1 0 0	0 -26 ONE +/- 2 30 0	1 st FG% 3PT% FT% 2 nd FG%	19-32 5-13 2-4 17-31	59.4 38.5 50 54.8 50.0
14 50 Tear Tota Kentu NO. 2 4 1 12	Ryan Schmitt n IIS Incky - 96 Name Aaron Bradshaw Tre Mitchell Justin Edwards Antonio Reeves	F G G	00:45 Re 14:32 29:22 21:15 34:19	0-0 26-79 FG M-A 1-4 2-4 4-8 10-15	0-0 8-35 -2 3P M-A 0-0 1-3 1-4 4-8	0-0 10-18 FT M-A 0-0 3-4 0-0 3-3	0 4 24 0 8 0 7 1 1 1 1	0 0 1 5 21 45 21 5 21 5	0 18 5 Fi 3 1 2 2 1	16 FD 1 5 1 2 1	0 70 TP 2 8 9 27	13 Te AS 0 4 2 2	0 8 echn 0 0 1 0	3 ical 0 0 2 0	2 Foul BS 1 1 0 0	9 s::N BA 1 0 0 0	0 -26 ONE +/- 2 30 0 20	1 st FG% 3PT% FT% 2 nd FG% 3PT%	19-32 5-13 2-4 17-31 6-12	59.4 38.5 50 54.8 50.0 84.6
14 50 Tear Tota Kentu NO. 2 4 1 12 21	Ryan Schmitt n Is Name Aaron Bradshaw Tre Mitchell Justin Edwards Antonio Reeves D.J. Wagner Rob Dillingham	F G G	00:45 Re Min 14:32 29:22 21:15 34:19 29:12	0-0 26-79 FG M-A 1-4 2-4 4-8 10-15 6-10	0-0 8-35 -2 3P M-A 0-0 1-3 1-4 4-8 2-3	0-0 10-18 FT M-A 0-0 3-4 0-0 3-3 0-0	0 4 24 0R 0 1 1 1 1 1 0	0 0 1 5 21 45 21 45 20 1 0 1 10 1 3 4 5 6 2 2	0 18 5 Fe 3 1 2 2 1 0	16 FD 1 5 1 2 1	0 70 TP 2 8 9 27 14	13 Te AS 0 4 2 2 3	0 8 echn 0 0 1 0 1 1 1	3 ical 0 0 2 0 0	2 Foul BS 1 1 0 0	9 s::N BA 1 0 0 0 1	0 -26 ONE +/- 2 30 0 20 13	1 st FG% 3PT% FT% 2 nd FG% 3PT% FT%	19-32 5-13 2-4 17-31 6-12 11-13	59.4 38.5 50 54.8 50.0 84.6 57.1
14 50 Tear Tota Kentu 2 4 1 12 21 0	Ryan Schmitt n Is Isky - 96 Name Aaron Bradshaw Tre Mitchell Justin Edwards Antonio Reeves J.J. Wagner	F G G	00:45 Re 14:32 29:22 21:15 34:19 29:12 22:12	0-0 26-79 FG M-A 1-4 2-4 4-8 10-15 6-10 5-10	0-0 8-35 -2 3P M-A 0-0 1-3 1-4 4-8 2-3 1-2	0-0 10-18 FT M-A 0-0 3-4 0-0 3-3 0-0 5-5	0 4 24 Рас он 0 1 1 1 1 1 1 0 0 0	0 0 1 5 21 45 21 45 20 1 0 1 10 1 3 4 5 6 2 2 3 3	0 18 5 7 7 9 7 9 7 9 7 9 7 9 7 9 7 9 7 9 7 9	16 FD 1 5 1 2 1 4	0 70 70 2 8 9 27 14 16	13 Te AS 0 4 2 2 3 7	0 8 echn 0 0 1 0 1	3 ical 0 0 2 0 0 3	2 Foul BS 1 1 0 0 0 0	9 s::N BA 1 0 0 1 0	0 -26 ONE +/- 2 30 0 20 13 27	1 st FG% 3PT% FT% 2 nd FG% 3PT% FT% GM FG%	19-32 5-13 2-4 17-31 6-12 11-13 36-63	59.4 38.5 50 54.8 50.0 84.6 57.1 44.0
14 50 Tear Tota NO. 2 4 1 12 21 0 15 33	Ryan Schmitt n Is Name Aaron Bradshaw Tre Mitchell Justin Edwards Antonio Reeves D.J. Wagner Rob Dillingham Reed Sheppard	F G G	00:45 Re Min 14:32 29:22 21:15 34:19 29:12 22:12 22:12 24:29	0-0 26-79 FG M-A 1-4 2-4 4-8 10-15 6-10 5-10 4-8	0-0 8-35 -2 3P M-A 0-0 1-3 1-4 4-8 2-3 1-2 2-5	0-0 10-18 FT M-A 0-0 3-4 0-0 3-3 0-0 5-5 1-1	0 4 24 0R 0R 1 1 1 1 1 0 0 0 0	0 0 1 5 21 45 21 45 20 1 0 1 10 1 3 4 5 6 2 2 3 3 5 5	0 18 18 5 Fi 7 PF 3 3 1 2 2 2 1 0 4 1	16 Duls FD 1 5 1 2 1 4 1 1	0 70 70 2 8 9 27 14 16 11	13 Te AS 0 4 2 2 3 7 5	0 8 echn 0 0 1 0 1 1 2	3 ical 0 0 2 0 0 3 2	2 Foul BS 1 1 0 0 0 0 2	9 s::N BA 1 0 0 1 0 0 1 0	0 -26 ONE +/- 2 30 0 20 13 27 25	1 st FG% 3PT% FT% 2 nd FG% 3PT% FT% GM FG% 3PT% FT%	19-32 5-13 2-4 17-31 6-12 11-13 36-63 11-25 13-17	59.4 38.5 50 54.8 50.0 84.6 57.1 44.0 76.5
14 50 Tear Tota NO. 2 4 1 2 2 1 2 1 0 15 33 23	Ryan Schmitt n Is Keky - 96 Name Aaron Bradshaw Tre Mitchell Justin Edwards Antonio Reeves D.J. Wagner Rob Dillingham Reed Sheppard Ugonna Ornyensco	F G G	00:45 Re Min 14:32 29:22 21:15 34:19 29:12 22:12 24:29 09:56	0-0 26-79 FG M-A 1-4 2-4 4-8 10-15 6-10 5-10 4-8 2-2	0-0 8-35 3P M-A 0-0 1-3 1-4 4-8 2-3 1-2 2-5 0-0	0-0 10-18 FT M-A 0-0 3-4 0-0 3-3 0-0 5-5 1-1 0-2	0 4 24 0 R 0 0 R 1 1 1 1 1 1 1 1 0 0 0 0 1	0 0 1 5 21 45 21 45 20 1 10 1 3 4 5 6 2 2 3 3 5 5 1 2	0 18 18 5 Fr 7 PF 3 3 1 2 2 2 1 0 4 4 1 1	16 Duls FD 1 5 1 2 1 4 1 1	0 70 70 2 8 9 27 14 16 11 4	13 Te AS 0 4 2 2 3 7 5 0	0 8 echn 0 1 1 2 0	3 ical 0 0 2 0 0 3 2 0	2 Foul Blo BS 1 1 1 0 0 0 0 2 3	9 s::N BA 1 0 0 0 1 0 0 0 0	0 -26 ONE +/- 2 30 0 20 13 27 25 4	1 st FG% 3PT% FT% 2 nd FG% 3PT% FT% GM FG% 3PT% FT%	19-32 5-13 2-4 17-31 6-12 11-13 36-63 11-25	59.4 38.5 50 54.8 50.0 84.6 57.1 44.0 76.5
14 50 Tear Tota 8 (entu 2 4 1 2 2 1 0 15 33 23 13	Ryan Schmitt n IIS IN Arono Bradshaw Tre Mitchell Justin Edwards Antonio Reeves D.J. Wagner Rob Dillingham Reed Sheppard	F G G G	00:45 Min 14:32 29:22 21:15 34:19 29:12 22:12 24:29 09:56 10:58	0-0 26-79 Cord: 10 FG M-A 1-4 2-4 4-8 10-15 6-10 5-10 4-8 2-2 2-2	0-0 8-35 3P M-A 0-0 1-3 1-4 4-8 2-3 1-2 2-5 0-0 0-0 0-0	0-0 10-18 FT M-A 0-0 3-4 0-0 3-3 0-0 5-5 1-1 0-2 1-2	0 4 24 0 7 8 0 7 7 7 7 7 7 7 7 7 7 7 7 7 7 7 7	0 0 1 5 21 45 DR TO 0 1 10 1 3 4 5 6 2 2 3 3 5 5 1 2 1 1	0 18 18 18 3 1 2 2 2 1 0 4 1 1 2 2 1 0 4 1 1 2	16 FD 1 5 1 2 1 4 1 1 2 0	0 70 70 2 8 9 27 14 16 11 4 5	13 Te AS 0 4 2 2 3 7 5 0 0 0	0 8 echn 0 0 1 1 0 1 1 2 0 0	3 ical 0 0 2 0 0 3 2 0 0 0	2 Foul Blo BS 1 1 1 0 0 0 0 2 3 2	9 ss::N backs BA 1 0 0 1 0 0 0 0 0 0 0 0	0 -26 ONE +/- 2 30 0 20 13 27 25 4 9	1 st FG% 3PT% FT% 2 nd FG% 3PT% FT% GM FG% 3PT% FT%	19-32 5-13 2-4 17-31 6-12 11-13 36-63 11-25 13-17	59.4 38.5 50.0 54.8 50.0 84.6 57.1 44.0 76.5
14 50 Tear Tota NO. 2 4 1 12 21 0 15 33 23 13 14	Ryan Schmitt n is keky - 96 Name Aaron Bradshaw Tre Mitcheil Justin Edwards Antonio Reeves D.J. Wagner Rob Dilingham Reed Sheppard Bob Zhingham Reed Sheppard Brohan Daryshire Grant Daryshire Brennan Canada	F G G G	00:45 Min 14:32 29:22 21:15 34:19 29:12 22:12 24:29 09:56 10:58 00:45	0-0 26-79 Cord: 10 FG M-A 1-4 2-4 4-8 10-15 6-10 5-10 4-8 2-2 2-2 0-0	0-0 8-35 3P M-A 0-0 1-3 1-4 4-8 2-3 1-2 2-5 0-0 0-0 0-0 0-0	0-0 10-18 FT M-A 0-0 3-4 0-0 3-3 0-0 5-5 1-1 0-2 1-2 0-0	0 4 24 0 п 1 1 1 1 1 1 1 1 0 0 0 0 1 0 0 0	0 0 1 5 21 45 21 45 21 45 21 45 0 1 10 1 3 4 5 6 2 2 3 3 5 5 1 2 1 1 0 0	0 18 18 5 7 7 9 7 9 7 9 7 9 7 9 7 9 7 9 7 9 7 9	16 Duls FD 1 5 1 2 1 4 1 2 1 4 1 2 0 0	0 70 70 2 8 9 27 14 16 11 4 5 0	13 Te AS 0 4 2 2 3 7 5 0 0 0 0 0	0 8 echn 0 0 1 1 1 2 0 0 0 0 0	3 ical 0 0 2 0 0 3 2 0 0 0 0 0 0 0	2 Foul Blo BS 1 1 1 0 0 0 0 0 2 3 2 0	9 s::N BA 1 0 0 0 1 0 0 0 0 0 0 0 0	0 -26 ONE +/- 2 30 0 20 13 27 25 4 9 0	1 st FG% 3PT% FT% 2 nd FG% 3PT% FT% GM FG% 3PT% FT%	19-32 5-13 2-4 17-31 6-12 11-13 36-63 11-25 13-17	59.4 38.5 50 54.8 50.0 84.6 57.1 44.0 76.5
14 50 Tear Tota 2 4 1 22 4 1 21 0 15 33 23 13 14 20	Ryan Schmitt n Is Is Name Aaron Bradshaw Tre Mitchell Justin Edwards Antonio Reeves D.J. Wagner Rob Dilingham Reed Sheppard Ugonna Oryenso Jordan Burks Grant Darbyshire Brennan Canada Joey Hart	F G G G	Min 14:32 29:22 21:15 34:19 29:12 24:29 09:56 00:45 00:45	0-0 26-79 cord: 10 FG M-A 1-4 2-4 4-8 10-15 6-10 5-10 4-8 2-2 2-2 0-0 0-0 0-0 0-0	0-0 8-35 -2 3P M-A 0-0 1-3 1-4 4-8 2-3 1-2 2-5 0-0 0-0 0-0 0-0 0-0 0-0 0-0 0	0-0 10-18 FT M-A 0-0 3-3 0-0 3-3 0-0 5-5 1-1 0-2 1-2 0-0 0-0 0-0 0-0 0-0 0-0	0 4 24 0 7 1 1 1 1 1 1 1 1 1 1 1 1 0 0 0 0 0 0	0 0 1 5 21 45 21 45 21 45 21 45 2 2 3 3 5 5 1 2 1 1 0 0 0 0 0 0 0 0 0 0 0 0 0 0	0 18 5 7 7 7 7 7 7 7 7 7 7 7 7 7	16 5 5 1 5 1 2 1 4 1 4 1 1 2 0 0 0 0	0 70 70 2 8 9 27 14 16 11 4 5 0 0 0 0	13 Te AS 0 4 2 2 3 7 5 0 0 0 0 0 0 0 0 0 0	0 8 echn 0 0 1 1 0 1 1 1 2 0 0 0 0 0 0 0 0 0 0	3 ical 0 0 2 0 0 3 2 0 0 0 0 0 0 0 0 0 0 0	2 Foul BIC BS 1 1 1 0 0 0 0 2 3 2 0 0 0 0 0 0 0	9 s::N BA 1 0 0 0 1 0 0 0 0 0 0 0 0 0 0 0 0 0 0	0 -26 ONE 2 30 0 20 13 27 25 4 9 0 0 0 0 0	1 st FG% 3PT% FT% 2 nd FG% 3PT% FT% GM FG% 3PT% FT%	19-32 5-13 2-4 17-31 6-12 11-13 36-63 11-25 13-17	59.4 38.5 50 54.8 50.0 84.6 57.1 44.0 76.5
14 50 Tear Tota 2 4 1 22 4 1 21 0 15 33 23 13 14 20 22	Ryan Schmitt n is keky - 96 Name Aaron Bradshaw Tre Mitchell Justin Edwards Antonio Reeves D.J. Wagner Rob Dillingham Reed Sheppard Bob Dillingham Reed Sheppard Ugonna Onyenso Jordan Burks Grant Darbyshire Brennan Canada Joey Hart Walker Hom	F G G G	Re Min 14:32 29:22 21:15 34:19 29:12 22:12 24:29 09:56 10:58 00:45 00:45 00:45	0-0 26-79 FG M-A 1-4 2-4 4-8 10-15 6-10 5-10 4-8 2-2 2-2 0-0 0-0 0-0 0-0 0-0 0-0	0-0 8-35 3P M-A 0-0 1-3 1-4 4-8 2-3 1-2 2-5 0-0 0-0 0-0 0-0 0-0 0-0 0-0 0	0-0 10-18 FT M-A 0-0 3-4 0-0 3-3 0-0 5-5 1-1 0-2 1-2 1-2 1-2 0-0 0-0 0-0 0-0 0-0 0-0 0-0 0	0 4 24 0 Я 6 0 Я 6 0 7 0 0 0 0 0 0 0 0 0 0 0 0 0 0 0 0 0	0 0 1 5 21 45 21 45 21 45 21 45 21 45 2 2 3 3 5 5 1 2 1 1 0 0 0 0 0 0 0 0 0 0 0 0 0 0	0 18 18 5 Fe 7 PF 3 2 2 1 0 4 1 1 2 0 0 0 0 0 0 0 0 0	16 Duls FD 1 5 1 2 1 4 1 2 0 0 0 0 0 0	0 70 70 2 8 9 27 14 16 11 4 5 0 0 0 0 0 0 0	13 Te AS 0 4 2 2 3 7 5 0 0 0 0 0 0 0 0 0 0 0 0	0 8 echn 0 0 1 1 0 1 1 2 0 0 0 0 0 0 0 0 0 0 0 0	3 ical 0 0 2 0 0 3 2 0 0 0 3 2 0 0 0 0 0 0 0 0	2 Foul BIC BS 1 1 1 0 0 0 0 0 2 3 2 0 0 0 0 0 0 0 0 0 0 0 0	9 9 9 8 8 8 1 0 0 0 0 0 0 0 0 0 0 0 0 0 0 0 0	0 -26 ONE +/- 2 30 0 20 13 27 25 4 9 0 0 0 0 0 0 0	1 st FG% 3PT% FT% 2 nd FG% 3PT% FT% GM FG% 3PT% FT%	19-32 5-13 2-4 17-31 6-12 11-13 36-63 11-25 13-17	59.4 38.5 50 54.8 50.0 84.6 57.1 44.0 76.5
14 50 Tear Tota NO. 2 4 1 22 4 1 12 21 0 15 33 23 13 14 20 22 25	Ryan Schmitt n Is Is Name Aaron Bradshaw Tre Mitcheil Jusin Edwards Antonio Reeves D.J. Wagner Rob Dilingham Reed Sheppard Ugonna Gryensc Jordan Burks Grant Darbyshir Brennan Cashida Joey Hart Walker Hom Kareem Watkins	F G G G	Min 14:32 29:22 21:15 34:19 29:12 24:29 09:56 00:45 00:45	0-0 26-79 cord: 10 FG M-A 1-4 2-4 4-8 10-15 6-10 5-10 4-8 2-2 2-2 0-0 0-0 0-0 0-0	0-0 8-35 -2 3P M-A 0-0 1-3 1-4 4-8 2-3 1-2 2-5 0-0 0-0 0-0 0-0 0-0 0-0 0-0 0	0-0 10-18 FT M-A 0-0 3-3 0-0 3-3 0-0 5-5 1-1 0-2 1-2 0-0 0-0 0-0 0-0 0-0 0-0	0 4 24 0 п 1 1 1 1 1 1 1 1 1 1 1 1 0 0 0 0 0 0	0 0 1 5 21 45 21 45 21 45 21 45 21 45 21 45 2 2 3 3 5 5 1 2 1 1 0 0 0 0 0 0 0 0 0 0 0 0 0 0	0 18 5 7 7 7 7 7 7 7 7 7 7 7 7 7	16 5 5 1 5 1 2 1 4 1 4 1 1 2 0 0 0 0	0 70 70 2 8 9 27 14 16 11 4 5 0 0 0 0 0 0 0 0 0	13 Te AS 0 4 2 2 3 7 5 0 0 0 0 0 0 0 0 0 0	0 8 echn 0 0 1 1 0 1 1 1 2 0 0 0 0 0 0 0 0 0 0 0	3 ical 0 0 2 0 0 3 2 0 0 0 0 0 0 0 0 0 0 0	2 Foul BIC BS 1 1 1 0 0 0 0 2 3 2 0 0 0 0 0 0 0	9 s::N BA 1 0 0 0 1 0 0 0 0 0 0 0 0 0 0 0 0 0 0	0 -26 ONE 2 30 0 20 13 27 25 4 9 0 0 0 0 0	1 st FG% 3PT% FT% 2 nd FG% 3PT% FT% GM FG% 3PT% FT%	19-32 5-13 2-4 17-31 6-12 11-13 36-63 11-25 13-17	59.4 38.5 50 54.8 50.0 84.6 57.1 44.0 76.5
14 50 Tear Tota 2 4 1 22 4 1 21 0 15 33 23 13 14 20 22	Ryan Schmitt n is Recky - 96 Name Aaron Bradshaw Tre Mitchell Justin Edwards Antonio Reeves D.J. Wagner Rob Dillingham Reed Sheppard Bob Dillingham Reed Sheppard Ugonna Onyenso Jordan Burks Grant Darbyshire Brennan Canada Joey Hart Walker Horn Kareem Watkins n	F G G G	Re Min 14:32 29:22 21:15 34:19 29:12 22:12 24:29 09:56 10:58 00:45 00:45 00:45	0-0 26-79 FG M-A 1-4 2-4 4-8 10-15 6-10 5-10 4-8 2-2 2-2 0-0 0-0 0-0 0-0 0-0 0-0	0-0 8-35 3P M-A 0-0 1-3 1-4 4-8 2-3 1-2 2-5 0-0 0-0 0-0 0-0 0-0 0-0 0-0 0	0-0 10-18 FT M-A 0-0 3-4 0-0 3-3 0-0 5-5 1-1 0-2 1-2 0-0 0-0 0-0 0-0 0-0 0-0 0-0 0	0 4 24 0 7 1 1 1 1 1 1 1 1 1 1 1 1 1 1 1 1 0	0 0 1 5 21 45 21 45 21 45 21 45 21 45 2 2 3 3 5 5 1 2 1 1 0 0 0 0 0 0 0 0 0 0 0 0 0 0	0 18 F(T) F(T) 18 3 1 2 2 1 1 0 4 1 1 2 0 0 0 0 0 0 0 0 0 0 0 0 0	16 Duls FD 1 5 1 2 1 4 1 2 0 0 0 0 0 0	0 70 70 2 8 9 27 14 16 11 4 5 0 0 0 0 0 0 0	13 Te AS 0 4 2 2 3 7 5 0 0 0 0 0 0 0 0 0 0 0 0	0 8 echn 0 0 1 1 0 1 1 2 0 0 0 0 0 0 0 0 0 0 0 0	3 ical 0 0 2 0 0 3 2 0 0 0 3 2 0 0 0 0 0 0 0 0	2 Foul BIC BS 1 1 1 0 0 0 0 0 2 3 2 0 0 0 0 0 0 0 0 0 0 0 0	9 9 9 8 8 8 1 0 0 0 0 0 0 0 0 0 0 0 0 0 0 0 0	0 -26 ONE +/- 2 30 0 20 13 27 25 4 9 0 0 0 0 0 0 0	1 st FG% 3PT% FT% 2 nd FG% 3PT% FT% GM FG% 3PT% FT%	19-32 5-13 2-4 17-31 6-12 11-13 36-63 11-25 13-17	59.4 38.5 50 54.8 50.0 84.6 57.1 44.0 76.5

	ISU	UKY	Points from	1011	UKY				
Biggest lead	4 (1 st 15:48)	28 (2 nd 10:38)	Turnovers	130	15	Period			Scoring
Best Scoring Run	. ,	,	Paint	36	44		1st	2nd	TOT
-	6(15:48)	9(15, 12:12)				ISU	30	40	70
Lead Changes		5	Second Chance	15	14				
Times Tied		2	Fast Breaks	6	27	UKY	45	51	96
Time with Lead	04:36	33:52	Bench	5	36	UKI	43	51	50

GAME 14 #6/6 KENTUCKY 90, MISSOURI 70

NCAA					c	Mi 01/	SSO 09/24	ketbal uri a Rupp 24 Me	t Ke Arena,	ntu Lexir	cky ngton								Game D	ime: 7:00 PM uration: 2:18 ance: 20,086
Missouri - 77		Be	cord: 8	7 (0 0)												Offic	ials: J	be Lindsay, Byr	on Jarrett,	Jeb Hartness
wissouri - 77		ne	FG	3P	FT	Re	bou	nds	Fou	Is					Blo	cks		Shoo	ing By P	eriod
NO. Name		Min	M-A	M-A	M-A	OR	DR	тот	PF	FD	TP	AS	то	ST	BS	BA	+/-	1 st FG%	17-31	54.8%
23 Aidan Shaw	F	15:44	1-3	0-1	0-0	1	1	2	1	0	2	0	0	0	2	1	-17	3PT%	6-13	46.2%
35 Noah Carter	F	29:52	6-12	3-7	5-7	0	3	3	2	5	20	0	1	2	0	1	-4	FT%	2-6	33.3%
2 Tamar Bates	G	28:33	6-12	2-6	4-4	2	1	3	3	3	18	3	4	0	1	0	-8	2nd FG%	9-30	30.0%
10 Nick Honor	G	34:09	2-10	2-8	2-2	0	0	0	3	3	8	2	2	1	0	0	-18	3PT%	2-15	13.3%
55 Sean East II	G	32:20	7-12	1-2	4-5	0	4	4	3	3	19	4	1	2	0	0	-7	FT%	15-16	93.8%
4 Curt Lewis		06:10	0-4	0-3	0-0	0	2	2	2	0	0	0	0	0	0	1	-6	GM FG%	26-61	42.6%
13 Jesus Carrale	ero Martin	18:58	2-4	0-0	0-0	0	2	2	4	0	4	4	1	0	1	0	-9	3PT%	8-28	28.6%
75 Connor Vanov	ver	13:48	2-4	0-1	0-0	1	3	4	1	1	4	1	0	1	2	0	-8	FT%	17-22	77.3%
45 Mabor Majak		08:01	0-0	0-0	0-2	0	1	1	1	1	0	0	1	0	0	0	4	Dea	d Ball Reb	ounds: 1, 0
5 John Tonje		11:47	0-0	0-0	2-2	0	2	2	2	1	2	0	1	0	0	0	8			
12 Jackson Fran	icois	00:41	0-0	0-0	0-0	0	0	0	0	0	0	0	0	0	0	0	0			
Team						2	2	4			0		0							
Totals			26-61	8-28	17-22	6	21	27	22	17	77	14	11	6	6	3	-13			
																	_			
												Te	chn	ical	Foul	s::N	ONE			
Kentucky - 90		Re	cord: 1	2-2 (2-0))							Те	chn	ical	Foul	s::N	ONE			
Kentucky - 90		Re	cord: 1	2-2 (2-0 3P)) FT	Re	bou	nds	Fou	IIS	-				Foul			Shoo	ting By P	eriod
Kentucky - 90 NO. Name		Re Min					bou DR		Fou		ТР	Te AS	chn TO	ical ST			0NE +/-	Shoo 1 st FG%	ting By P 15-32	eriod 46.9%
	aw F		FG	3P	FT				PF		TP				Blo	cks			15-32	
NO. Name	aw F	Min	FG M-A	3P M-A	FT M-A	OR 0	DR	тот	PF	FD 1		AS	то	ST	Blo	cks BA	+/-	1 st FG%	15-32	46.9%
NO. Name 2 Aaron Bradsh	F	Min 30:05	FG M-A 5-9	3P M-A 0-1	FT M-A 0-0	OR 0	DR 6	тот 6	PF 3	FD 1	10	AS 1	TO	ST	Blo BS 0	CKS BA	+/- 9	1 st FG% 3PT%	15-32 5-15	46.9% 33.3%
NO. Name 2 Aaron Bradsh 4 Tre Mitchell	F ds G	Min 30:05 39:38	FG M-A 5-9 6-11	3P M-A 0-1 2-6	FT M-A 0-0 6-6	0R 0 2	DR 6 12	тот 6 14	РF 3 2	FD 1 4 2	10 20	AS 1 3	TO 1 2	ST 0 0	Blo BS 0 2	Cks BA 0 0	+/- 9 13	1 st FG% 3PT% FT%	15-32 5-15 12-13 13-24	46.9% 33.3% 92.3%
NO. Name 2 Aaron Bradsh 4 Tre Mitchell 1 Justin Edward	F ds G	Min 30:05 39:38 20:12	FG M-A 5-9 6-11 2-7	3P M-A 0-1 2-6 0-3	FT M-A 0-0 6-6 0-1	0R 0 2 1	DR 6 12 1	тот 6 14 2	PF 3 2 3	FD 1 4 2 6	10 20 4	AS 1 3 0	TO 1 2 1	ST 0 1	Blo BS 0 2 0	cks BA 0 0	+/- 9 13 4	1 st FG% 3PT% FT% 2 nd FG%	15-32 5-15 12-13 13-24	46.9% 33.3% 92.3% 54.2%
NO. Name 2 Aaron Bradsh 4 Tre Mitchell 1 Justin Edward 12 Antonio Reev	F ds G es G G	Min 30:05 39:38 20:12 29:18	FG M-A 5-9 6-11 2-7 3-9	3P M-A 0-1 2-6 0-3 0-5	FT M-A 0-0 6-6 0-1 8-8	0R 0 2 1 0	DR 6 12 1 6	тот 6 14 2 6	PF 3 2 3 3	FD 1 4 2 6 3	10 20 4 14	AS 1 3 0 1	TO 1 2 1 1	ST 0 1	Blo BS 0 2 0 0	0 0 0 1 0	+/- 9 13 4 9	1 st FG% 3PT% FT% 2 nd FG% 3PT%	15-32 5-15 12-13 13-24 2-8	46.9% 33.3% 92.3% 54.2% 25.0%
NO. Name 2 Aaron Bradsh 4 Tre Mitchell 1 Justin Edward 12 Antonio Reev 21 D.J. Wagner	F ds G es G m	Min 30:05 39:38 20:12 29:18 29:56	FG M-A 5-9 6-11 2-7 3-9 5-8	3P M-A 0-1 2-6 0-3 0-5 1-2	FT M-A 0-0 6-6 0-1 8-8 5-7	0R 0 2 1 0 0	DR 6 12 1 6 1	тот 6 14 2 6 1	PF 3 2 3 3 0 4	FD 1 4 2 6 3	10 20 4 14 16	AS 1 3 0 1 3	TO 1 2 1 1 3	ST 0 1 1 0	Blo BS 0 2 0 0 0	Cks BA 0 0 1 0 2	+/- 9 13 4 9 9	1 st FG% 3PT% FT% 2 nd FG% 3PT% FT%	15-32 5-15 12-13 13-24 2-8 15-19 28-56	46.9% 33.3% 92.3% 54.2% 25.0% 78.9%
NO. Name 2 Aaron Bradsh 4 Tre Mitchell 1 Justin Edward 12 Antonio Reeve 21 D.J. Wagner 0 Rob Dillinghar	F ds G es G m rd	Min 30:05 39:38 20:12 29:18 29:56 18:55	FG M-A 5-9 6-11 2-7 3-9 5-8 6-7	3P M-A 0-1 2-6 0-3 0-5 1-2 3-3	FT M-A 0-0 6-6 0-1 8-8 5-7 8-10	0R 0 2 1 0 0 0 0	DR 6 12 1 6 1 2	TOT 6 14 2 6 1 2	PF 3 2 3 3 0 4	FD 1 4 2 6 3 5	10 20 4 14 16 23	AS 1 3 0 1 3 2	TO 1 2 1 1 3 3	ST 0 1 1 0 2	Blo BS 0 2 0 0 0 0 0	Cks BA 0 0 1 0 2 0	+/- 9 13 4 9 9 9	1 st FG% 3PT% FT% 2 nd FG% 3PT% FT% GM FG%	15-32 5-15 12-13 13-24 2-8 15-19 28-56	46.9% 33.3% 92.3% 54.2% 25.0% 78.9% 50.0%
NO. Name 2 Aaron Bradsh 4 Tre Mitchell 1 Justin Edward 12 Antonio Reev 21 D.J. Wagner 0 Rob Dillinghar 15 Reed Sheppa	F ds G es G m rd	Min 30:05 39:38 20:12 29:18 29:56 18:55 23:04	FG M-A 5-9 6-11 2-7 3-9 5-8 6-7 1-4	3P M-A 0-1 2-6 0-3 0-5 1-2 3-3 1-3	FT M-A 0-0 6-6 0-1 8-8 5-7 8-10 0-0	0R 0 2 1 0 0 0 0 0	DR 6 12 1 6 1 2 0	TOT 6 14 2 6 1 2 0	PF 3 2 3 3 0 4 2	FD 1 4 2 6 3 5 1	10 20 4 14 16 23 3	AS 1 3 0 1 3 2 4	TO 1 2 1 1 3 3 0	ST 0 1 1 2 2	Blo BS 0 2 0 0 0 0 0 0 0	0 0 0 1 0 2 0 2	+/- 9 13 4 9 9 9 5	1 st FG% 3PT% FT% 2 nd FG% 3PT% FT% GM FG% 3PT% FT%	15-32 5-15 12-13 13-24 2-8 15-19 28-56 7-23 27-32	46.9% 33.3% 92.3% 54.2% 25.0% 78.9% 50.0% 30.4%
NO. Name 2 Aaron Bradsh 4 Tre Mitchell 1 Justin Edward 12 Antonio Reew 21 D.J. Wagner 0 Rob Dillinghar 15 Reed Sheppa 33 Ugonna Onye	F ds G es G m rd	Min 30:05 39:38 20:12 29:18 29:56 18:55 23:04 08:30	FG M-A 5-9 6-11 2-7 3-9 5-8 6-7 1-4 0-1	3P M-A 0-1 2-6 0-3 0-5 1-2 3-3 1-3 0-0	FT M-A 0-0 6-6 0-1 8-8 5-7 8-10 0-0 0-0	0R 02 1 0 0 0 0 0 1	DR 6 12 1 6 1 2 0 2	TOT 6 14 2 6 1 2 0 3	PF 3 2 3 3 0 4 2 0	FD 1 4 2 6 3 5 1 0	10 20 4 14 16 23 3 0	AS 1 3 0 1 3 2 4 0	TO 1 2 1 3 3 0 1	ST 0 1 1 2 2 0	Blo BS 0 2 0 0 0 0 0 0 0 1	Cks BA 0 0 1 0 2 0 2 1	+/- 9 13 4 9 9 9 5 7	1 st FG% 3PT% FT% 2 nd FG% 3PT% FT% GM FG% 3PT% FT%	15-32 5-15 12-13 13-24 2-8 15-19 28-56 7-23 27-32	46.9% 33.3% 92.3% 54.2% 25.0% 78.9% 50.0% 30.4% 84.4%
NO. Name 2 Aaron Bradsh 4 Tre Mitchell 1 Justin Edward 12 Antonio Reew 21 D.J. Wagner 0 Rob Dillinghar 15 Reed Sheppa 33 Ugonna Onye 23 Jordan Burks	F ds G es G m rd	Min 30:05 39:38 20:12 29:18 29:56 18:55 23:04 08:30	FG M-A 5-9 6-11 2-7 3-9 5-8 6-7 1-4 0-1	3P M-A 0-1 2-6 0-3 0-5 1-2 3-3 1-3 0-0 0-0	FT M-A 0-0 6-6 0-1 8-8 5-7 8-10 0-0 0-0	0R 0 2 1 0 0 0 0 0 1 0	DR 6 12 1 6 1 2 0 2 0	TOT 6 14 2 6 1 2 0 3 0 3 0	PF 3 2 3 3 0 4 2 0 0 0	FD 1 4 2 6 3 5 1 0 0 0	10 20 4 14 16 23 3 0 0	AS 1 3 0 1 3 2 4 0	TO 1 2 1 1 3 3 0 1 0	ST 0 1 1 2 2 0	Blo BS 0 2 0 0 0 0 0 0 0 1	Cks BA 0 0 1 0 2 0 2 1	+/- 9 13 4 9 9 9 5 7	1 st FG% 3PT% FT% 2 nd FG% 3PT% FT% GM FG% 3PT% FT%	15-32 5-15 12-13 13-24 2-8 15-19 28-56 7-23 27-32	46.9% 33.3% 92.3% 54.2% 25.0% 78.9% 50.0% 30.4% 84.4%
NO. Name 2 Aaron Bradsh 4 Tre Mitchell 1 Justin Edward 12 Antonio Reew 21 D.J. Wagner 0 Rob Dillinghar 15 Reed Sheppa 33 Ugonna Onye 23 Jordan Burks Team	F ds G es G m rd	Min 30:05 39:38 20:12 29:18 29:56 18:55 23:04 08:30	FG M-A 5-9 6-11 2-7 3-9 5-8 6-7 1-4 0-1 0-0	3P M-A 0-1 2-6 0-3 0-5 1-2 3-3 1-3 0-0 0-0	FT M-A 0-0 6-6 0-1 8-8 5-7 8-10 0-0 0-0 0-0 0-0	OR 0 2 1 0 0 0 0 1 0 1 0 5	DR 6 12 1 6 1 2 0 2 0 3	TOT 6 14 2 6 1 2 0 3 0 8	PF 3 2 3 3 0 4 2 0 0 0	FD 1 4 2 6 3 5 1 0 0 0	10 20 4 14 16 23 3 0 0 0	AS 1 3 0 1 3 2 4 0 0 1 1 4 1 1 1 1 3 2 4 1 0 1 1 1 3 2 4 1 0 1 1 1 1 1 1 1 1 1 1 1 1 1	TO 1 2 1 1 3 3 0 1 0 1 1 3 1 1 1 1 1 1 1 1 1 1 1 1 1	ST 0 0 1 1 0 2 2 0 0 0 0	Blo BS 0 2 0 0 0 0 0 0 0 1 0 0 3	Cks BA 0 0 1 0 2 0 2 1 0 2 1 0 6	+/- 9 13 4 9 9 9 5 7 0	1 st FG% 3PT% FT% 2 nd FG% 3PT% FT% GM FG% 3PT% FT%	15-32 5-15 12-13 13-24 2-8 15-19 28-56 7-23 27-32	46.9% 33.3% 92.3% 54.2% 25.0% 78.9% 50.0% 30.4% 84.4%
NO. Name 2 Aaron Bradsh 4 Tre Mitchell 1 Justin Edward 12 Antonio Reew 21 D.J. Wagner 0 Rob Dillinghar 15 Reed Sheppa 33 Ugonna Onye 23 Jordan Burks Team	F ds G es G m rd inso	Min 30:05 39:38 20:12 29:18 29:56 18:55 23:04 08:30 00:22	FG M-A 5-9 6-11 2-7 3-9 5-8 6-7 1-4 0-1 0-0 28-56	3P M-A 0-1 2-6 0-3 0-5 1-2 3-3 1-3 0-0 0-0	FT M-A 0-0 6-6 0-1 8-8 5-7 8-10 0-0 0-0 0-0 0-0	OR 0 2 1 0 0 0 0 1 0 1 0 5	DR 6 12 1 6 1 2 0 2 0 3	TOT 6 14 2 6 1 2 0 3 0 8	PF 3 2 3 3 0 4 2 0 0 0	FD 1 4 2 6 3 5 1 0 0 0	10 20 4 14 16 23 3 0 0 0	AS 1 3 0 1 3 2 4 0 0 1 1 4 1 1 1 1 3 2 4 1 0 1 1 1 3 2 4 1 0 1 1 1 1 1 1 1 1 1 1 1 1 1	TO 1 2 1 1 3 3 0 1 0 1 1 3 1 1 1 1 1 1 1 1 1 1 1 1 1	ST 0 0 1 1 0 2 2 0 0 0 0	Blo BS 0 2 0 0 0 0 0 0 0 1 0	Cks BA 0 0 1 0 2 0 2 1 0 2 1 0 6	+/- 9 13 4 9 9 9 5 7 0	1 st FG% 3PT% FT% 2 nd FG% 3PT% FT% GM FG% 3PT% FT%	15-32 5-15 12-13 13-24 2-8 15-19 28-56 7-23 27-32	46.9% 33.3% 92.3% 54.2% 25.0% 78.9% 50.0% 30.4% 84.4%
NO. Name 2 Aaron Bradsh 4 Tre Mächell 1 Justin Edward 12 Antonio Reev. 21 D.J. Wagner 0 Rob Dillingha 15 Reed Sheppa 33 Ugonna Onye 23 Jordan Burks Team Totals	F ds G es G m rd mso MIZ	Min 30:05 39:38 20:12 29:18 29:56 18:55 23:04 08:30 00:22	FG M-A 5-9 6-11 2-7 3-9 5-8 6-7 1-4 0-1 0-0 28-56	3P M-A 0-1 2-6 0-3 0-5 1-2 3-3 1-3 0-0 0-0 0-0 7-23	FT M-A 0-0 6-6 0-1 8-8 5-7 8-10 0-0 0-0 0-0 0-0	OR 0 2 1 0 0 0 0 1 0 1 0 5	DR 6 12 1 6 1 2 0 2 0 3	TOT 6 14 2 6 1 2 0 3 0 8 42	PF 3 2 3 3 0 4 2 0 0 0 17	FD 1 4 2 6 3 5 1 0 0 222	10 20 4 14 16 23 3 0 0 0 90	AS 1 3 0 1 3 2 4 0 0 14 Te	TO 1 2 1 1 3 0 1 0 1 1 3 chn	ST 0 0 1 1 2 2 0 0 0 0 6 ical	Blo BS 0 2 0 0 0 0 0 0 0 1 0 0 3	CKS BA 0 0 1 0 2 0 2 1 0 2 1 0 5 ::N	+/- 9 13 4 9 9 9 5 7 0	1 st FG% 3PT% FT% 2 nd FG% 3PT% FT% GM FG% 3PT% FT%	15-32 5-15 12-13 13-24 2-8 15-19 28-56 7-23 27-32	46.9% 33.3% 92.3% 54.2% 25.0% 78.9% 50.0% 30.4% 84.4%
NO. Name 2 Aaron Bradsh 4 Tre Mitchell 1 Justin Edwarr 12 Antonio Reev 21 D.J. Wagner 0 Rob Dillingha 15 Reed Sheppa 23 Jordan Burks Team Totals	F Is G es G m rd mso <u>MIZ</u> 2 (1 st 18:31)	Min 30:05 39:38 20:12 29:18 29:56 18:55 23:04 08:30 00:22	FG M-A 5-9 6-11 2-7 3-9 5-8 6-7 1-4 0-1 0-0 28-56	3P M-A 0-1 2-6 0-3 0-5 1-2 3-3 1-3 0-0 0-0 0-0 7-23	FT M-A 0-0 6-6 0-1 8-8 5-7 8-10 0-0 0-0 0-0 0-0 27-32 s from	OR 0 2 1 0 0 0 0 1 0 1 0 5	DR 6 12 1 6 1 2 0 2 0 3 3 33	TOT 6 14 2 6 1 2 0 3 0 3 0 8 42	PF 3 2 3 3 0 4 2 0 0 0 17	FD 1 4 2 6 3 5 1 0 0 222	10 20 4 14 16 23 3 0 0 0 90	AS 1 3 0 1 3 2 4 0 0 14 Te	TO 1 2 1 1 3 0 1 0 1 1 3 chn	ST 0 0 1 1 0 2 2 0 0 0 6 ical	Blo BS 0 2 0 0 0 0 0 0 0 0 1 0 0 5 Foul	CKS BA 0 0 1 0 2 0 2 1 0 2 1 0 6 5:::N	+/- 9 13 4 9 9 9 9 5 7 0	1 st FG% 3PT% FT% 2 nd FG% 3PT% FT% GM FG% 3PT% FT%	15-32 5-15 12-13 13-24 2-8 15-19 28-56 7-23 27-32	46.9% 33.3% 92.3% 54.2% 25.0% 78.9% 50.0% 30.4% 84.4%
NO. Name 2 Aaron Bradsh 4 Tre Mächell 1 Justin Edward 12 Antonio Reev. 21 D.J. Wagner 0 Rob Dillingha 15 Reed Sheppa 33 Ugonna Onye 23 Jordan Burks Team Totals	F Is G es G m rd mso <u>MIZ</u> 2 (1 st 18:31)	Min 30:05 39:38 20:12 29:18 29:56 18:55 23:04 08:30 00:22	FG M-A 5-9 6-11 2-7 3-9 5-8 6-7 1-4 0-1 0-0 28-56 ():51)	3P M-A 0-1 2-6 0-3 0-5 1-2 3-3 1-3 0-0 0-0 0-0 7-23 Point	FT M-A 0-0 6-6 0-1 8-8 5-7 8-10 0-0 0-0 0-0 0-0 27-32 s from	OR 0 2 1 0 0 0 0 1 0 1 0 5	DR 6 12 1 6 1 2 0 2 0 3 3 3 3 3 3 3	TOT 6 14 2 6 1 2 0 3 0 3 0 8 42	PF 3 2 3 3 0 4 2 0 0 17 (Y 6	FD 1 4 2 6 3 5 1 0 0 22 Per	10 20 4 14 16 23 3 0 0 0 90 90	AS 1 3 0 1 3 2 4 0 0 1 1 4 0 0 1 1 5 E by P 1st	TO 1 2 1 1 3 0 1 1 3 0 1 1 3 chn erio 2n 2n	ST 0 1 1 2 2 0 0 0 6 ical d Sc d	Blo BS 0 2 0 0 0 0 0 0 0 1 0 0 3 Foul	CKS BA 0 0 1 0 2 0 2 1 0 2 1 0 6 5:::N	+/- 9 13 4 9 9 9 9 5 7 0	1 st FG% 3PT% FT% 2 nd FG% 3PT% FT% GM FG% 3PT% FT%	15-32 5-15 12-13 13-24 2-8 15-19 28-56 7-23 27-32	46.9% 33.3% 92.3% 54.2% 25.0% 78.9% 50.0% 30.4% 84.4%
NO. Name 2 Aaron Bradsh 4 Tre Mitchell 1 Justin Edwarr 12 Antonio Reev 21 D.J. Wagner 0 Rob Dillingha 15 Reed Sheppa 23 Jordan Burks Team Totals	F Is G es G m rd mso <u>MIZ</u> 2 (1 st 18:31)	Min 30:05 39:38 20:12 29:18 29:56 18:55 23:04 08:30 00:22 UKY 5 (2 nd (FG M-A 5-9 6-11 2-7 3-9 5-8 6-7 1-4 0-1 0-0 28-56 ():51) ::00)	3P M-A 0-1 2-6 0-3 0-5 1-2 3-3 1-3 0-0 0-0 0-0 7-23 Point Turno Paint	FT M-A 0-0 6-6 0-1 8-8 5-7 8-10 0-0 0-0 0-0 0-0 27-32 s from	OR 0 2 1 0 0 0 0 0 0 1 0 0 5 9	DR 6 12 1 6 1 2 0 2 0 3 3 3 3 3 3 3 4	TOT 6 14 2 6 1 2 0 3 0 8 42 42	PF 3 2 3 3 0 4 2 0 0 0 17 (Y 6 8	FD 1 4 2 6 3 5 1 0 0 222	10 20 4 14 16 23 3 0 0 0 90 90	AS 1 3 0 1 3 2 4 0 0 1 1 4 0 0 1 1 5 2 4 0 0 1 5 4 0 0 0 1 5 4 5 5 5 5 5 5 5 5 5 5 5 5 5	TO 1 2 1 1 3 0 1 0 1 1 3 chn erio	ST 0 1 1 2 2 0 0 0 6 ical d Sc d	Blo BS 0 2 0 0 0 0 0 0 0 0 1 0 0 3 Foul	CKS BA 0 0 1 0 2 0 2 1 0 2 1 0 6 5:::N	+/- 9 13 4 9 9 9 9 5 7 0	1 st FG% 3PT% FT% 2 nd FG% 3PT% FT% GM FG% 3PT% FT%	15-32 5-15 12-13 13-24 2-8 15-19 28-56 7-23 27-32	46.9% 33.3% 92.3% 54.2% 25.0% 78.9% 50.0% 30.4% 84.4%
NO. Name 2 Aaron Bradsh 4 Tre Mitchell 1 Justin Edward 12 Antonio Reev 21 D.J. Wagner 0 Rob Dillinghar 15 Reed Shoppaa 3 Ugonna Onye 23 Jordan Burks Team Totals Biggest lead Best Scoring Run	F Is G es G m rd mso MIZ 2 (1 st 18:31) 10(1 st 7:05)	Min 30:05 39:38 20:12 29:18 29:56 18:55 23:04 08:30 00:22 UKY 5 (2 nd (FG M-A 5-9 6-11 2-7 3-9 5-8 6-7 1-4 0-1 0-0 28-56 ():51) ::00)	3P M-A 0-1 2-6 0-3 0-5 1-2 3-3 1-3 0-0 0-0 0-0 7-23 Point Turno Paint Secon	FT M-A 0-0 6-6 0-1 8-8 5-7 8-10 0-0 0-0 0-0 0-0 0-0 27-32 s from	OR 0 2 1 0 0 0 0 0 0 1 0 0 5 9	DR 6 12 1 6 1 2 0 2 0 2 0 3 3 3 3 3 3 3 3 3 3 3 3 3	TOT 6 14 2 6 1 2 0 3 0 8 42 42 42	PF 3 2 3 3 0 4 2 0 0 17 17	FD 1 4 2 6 3 5 1 0 0 22 Per	10 20 4 14 16 23 3 0 0 0 90 iod	AS 1 3 0 1 3 2 4 0 0 1 1 4 0 0 1 1 5 E by P 1st	TO 1 2 1 1 3 0 1 1 3 0 1 1 3 chn erio 2n 2n	ST 0 1 1 0 2 2 0 0 0 6 6 ical d Sc d 5	Blo BS 0 2 0 0 0 0 0 0 0 1 0 0 3 Foul	CKS BA 0 0 1 0 2 0 2 1 0 2 1 0 6 5:::N	+/- 9 13 4 9 9 9 5 7 0	1 st FG% 3PT% FT% 2 nd FG% 3PT% FT% GM FG% 3PT% FT%	15-32 5-15 12-13 13-24 2-8 15-19 28-56 7-23 27-32	46.9% 33.3% 92.3% 54.2% 25.0% 78.9% 50.0% 30.4% 84.4%

GAME 13 #6/6 Kentucky 87, Florida 85

					с	Officia	al Bask	etbal	Bo>	Sco	re - F	inal								e: 12:30 PM
						ĸ	entu	icky	at	Floi	rida									ration: 2:16 ance: 10.106
NC	'AA			01/06/3	24 Exacte							Cente	r, Gair	nesville	э				Attende	1100.100
	e						2023-2	4 Mer	rs Bi	isketi	lisc			Offi	cials:	Terry	Oolesh	y, Olandis Poole	Vladimir V	/ovard-Tadal
Kentu	ucky - 87	R	ecord: 1	1-2 (1-0))											,		,,		
			FG	3P	FT	Re	bour	nds	Fo	uls	тр	AS	то	ST	Blo	cks		Shooti	ng By Pe	eriod
NO.	Name	Min	M-A	M-A	M-A	OR	DR	тот	PF	FD	IP	AS	10	SI	BS	ва	+/-	1 st FG%	15-32	46.9%
2	Aaron Bradshaw	F 25:0	5 3-7	1-2	3-6	2	5	7	1	3	10	0	0	2	1	1	-1	3PT%	1-10	10.0%
4	Tre Mitchell	F 34:5	5-12	0-2	2-3	1	9	10	3	5	12	0	1	2	0	0	2	FT%	6-8	75%
1	Justin Edwards	G 18:2	3-6	0-0	0-0	0	2	2	3	2	6	0	0	1	0	0	11	2 nd FG%	16-36	44.4%
12	Antonio Reeves	G 27:06	8-16	2-7	1-2	1	1	2	2	2	19	0	2	0	1	1	17	3PT%	4-10	40.0%
21	D.J. Wagner	G 36:02	6-10	1-2	1-1	0	3	3	1	2	14	3	1	1	0	0	1	FT%	14-20	70%
0	Rob Dillingham	17:38	2-7	0-4	2-2	0	1	1	1	1	6	1	4	0	0	0	-21	GM FG%	31-68	45.6%
15	Reed Sheppard	24:27	2-4	1-3	9-11	0	5	5	3	6	14	2	1	0	0	0	5	3PT%	5-20	25.0%
33	Ugonna Onyenso	14:57	2-6	0-0	2-3	1	4	5	2	2	6	0	0	0	0	1	4	FT%	20-28	71.4%
23	Jordan Burks	01:2	0-0	0-0	0-0	0	0	0	1	0	0	0	0	0	0	0	-8	Dead	Ball Rebo	ounds: 5, 1
Tear	n					3	2	5			0		0							
Tota	lls		31-68	5-20	20-28	8	32	40	17	23	87	6	9	6	2	3	2			
												Te	echn	ical	Fou	ls::N	ONE			
Florid	ia - 95																			
			ecord: 1	0-4 (0-1)															
	18 - 05	н	FG	0-4 (0-1 3P) FT	Re	bour	ıds	Fo	uls	70	•••	70	07	Blo	cks	,	Shooti	ng By Pe	eriod
	Name	Min			<i>.</i>		bour DR		Fo PF		TP	AS	то	ST	Blo BS	CKS BA	+/-	Shooti 1 st FG%	ng By Pe 17-38	eriod 44.7%
	Name Tyrese Samuel	Min F 27:3	FG M-A	3P	FT				PF 1		ТР 3	AS 2	1	ST	BS 0		+/-			
NO.	Name Tyrese Samuel Micah Handlogten	Min F 27:3 C 16:4	FG M-A 1-6 3-4	3P M-A 0-1 0-0	FT M-A 1-3 0-2	OR 1 6	DR 6 6	тот 7 12	PF 1 3	FD 2 1	3	2	1 3	2 0	вs 0 2	ва 0 0	-11 -3	1 st FG%	17-38	44.7%
NO. 4	Name Tyrese Samuel	Min F 27:3 C 16:4	FG M-A 1-6 3-4	3P M-A 0-1	FT M-A 1-3	OR 1	DR 6	тот 7	PF 1	FD 2	3	2	1	2	BS 0	ва 0	-11	1 st FG% 3PT%	17-38 8-20	44.7% 40.0%
NO. 4 3	Name Tyrese Samuel Micah Handlogten	Min F 27:3 C 16:40 G 34:10	FG M-A 1-6 3-4 9-15	3P M-A 0-1 0-0	FT M-A 1-3 0-2	OR 1 6	DR 6 6	тот 7 12	PF 1 3 2 2	FD 2 1 3 4	3 6 23 23	2	1 3	2 0	вs 0 2	ва 0 0	-11 -3	1 st FG% 3PT% FT%	17-38 8-20 3-8	44.7% 40.0% 37.5%
NO. 4 3 0	Name Tyrese Samuel Micah Handlogten Zyon Pullin	Min F 27:3 C 16:40 G 34:10 G 34:10	FG M-A 1-6 3-4 9-15 7-17	3P M-A 0-1 0-0 2-4	FT M-A 1-3 0-2 3-4	оя 1 6 0	DR 6 6 3	тот 7 12 3	PF 1 3 2 2 0	FD 2 1 3	3 6 23	2 0 3	1 3 1	2 0 1	BS 0 2 0	BA 0 0	-11 -3 5	1 st FG% 3PT% FT% 2 nd FG%	17-38 8-20 3-8 12-30	44.7% 40.0% 37.5% 40.0%
NO. 4 3 0 1	Name Tyrese Samuel Micah Handlogten Zyon Pullin Walter Clayton Jr. Will Richard Riley Kugel	Min F 27:3 C 16:40 G 34:10 G 34:10 G 22:10 22:49	FG M-A 1-6 3-4 9-15 7-17 6 0-8 5-10	3P M-A 0-1 0-0 2-4 3-11 0-7 2-4	FT M-A 1-3 0-2 3-4 6-7 2-2 3-6	OR 1 6 0 0 0 2	DR 6 6 3 4 1 2	7 12 3 4 1 4	PF 1 3 2 2 0 5	FD 2 1 3 4 2 3	3 6 23 23 2 15	2 0 3 3 0 0	1 3 1 0 1 3	2 0 1 1 1 2	BS 0 2 0 0 1 0	BA 0 0 0	-11 -3 5 -4 -13 11	1 st FG% 3PT% FT% 2 nd FG% 3PT%	17-38 8-20 3-8 12-30 1-11	44.7% 40.0% 37.5% 40.0% 9.1%
NO. 4 3 0 1 5	Name Tyrese Samuel Micah Handlogten Zyon Pullin Walter Clayton Jr. () Will Richard	Min F 27:3 C 16:40 G 34:10 G 34:10 G 22:10	FG M-A 1-6 3-4 9-15 7-17 6 0-8 5-10	3P M-A 0-1 0-0 2-4 3-11 0-7	FT M-A 1-3 0-2 3-4 6-7 2-2	OR 1 6 0 0 0	DR 6 3 4 1	7 12 3 4 1	PF 1 3 2 2 0	FD 2 1 3 4 2	3 6 23 23 2	2 0 3 3 0	1 3 1 0 1	2 0 1 1	BS 0 2 0 0 1	BA 0 0 0 1	-11 -3 5 -4 -13	1 st FG% 3PT% FT% 2 nd FG% 3PT% FT%	17-38 8-20 3-8 12-30 1-11 15-21	44.7% 40.0% 37.5% 40.0% 9.1% 71.4%
NO. 4 3 0 1 5 2	Name Tyrese Samuel Micah Handlogten Zyon Pullin Walter Clayton Jr. Will Richard Riley Kugel	Min F 27:3 C 16:40 G 34:10 G 34:10 G 22:10 22:49	FG M-A 1-6 3-4 9-15 7-17 0-8 5-10 5-10 3-6	3P M-A 0-1 0-0 2-4 3-11 0-7 2-4	FT M-A 1-3 0-2 3-4 6-7 2-2 3-6	OR 1 6 0 0 0 2	DR 6 6 3 4 1 2	7 12 3 4 1 4	PF 1 3 2 2 0 5 4 4	FD 2 1 3 4 2 3	3 6 23 23 2 15 10 0	2 0 3 3 0 0	1 3 1 0 1 3	2 0 1 1 1 2 0 1	BS 0 2 0 0 1 0 0 0 0 0	BA 0 0 0 1 0 0	-11 -3 5 -4 -13 11	1 st FG% 3PT% FT% 2 nd FG% 3PT% FT% GM FG%	17-38 8-20 3-8 12-30 1-11 15-21 29-68	44.7% 40.0% 37.5% 40.0% 9.1% 71.4% 42.6%
NO. 4 3 0 1 5 2 21	Name Tyrese Samuel Micah Handlogten Zyon Pullin Walter Clayton Jr. Will Richard Riley Kugel Alex Condon	Min F 27:3 C 16:40 G 34:10 G 34:10 G 22:10 22:45 22:3	FG M-A 1-6 9-15 6 7-17 6 0-8 5-10 6 5-10 6 3-6 0-1	3P M-A 0-1 0-0 2-4 3-11 0-7 2-4 1-2	FT M-A 1-3 0-2 3-4 6-7 2-2 3-6 3-5	OR 1 6 0 0 2 0 1 0	DR 6 6 3 4 1 2 4 3 1	7 12 3 4 1 4 4 4 4 4 1	PF 1 3 2 2 0 5 4	FD 2 1 3 4 2 3 2	3 6 23 23 2 15 10 0 3	2 0 3 3 0 0 2	1 3 1 0 1 3 1 0 1 1	2 0 1 1 1 2 0	BS 0 2 0 0 1 0 0	BA 0 0 1 0 0 1 0 1	-11 -3 5 -4 -13 11 5	1 st FG% 3PT% FT% 2 nd FG% 3PT% FT% GM FG% 3PT% FT%	17-38 8-20 3-8 12-30 1-11 15-21 29-68 9-31 18-29	44.7% 40.0% 37.5% 40.0% 9.1% 71.4% 42.6% 29.0%
NO. 4 3 0 1 5 2 21 10	Name Tyrese Samuel Micah Handlogten Zyon Pulin Walter Clayton Jr. Will Richard Riley Kugel Alex Condon Thomas Haugh Denzel Aberdeen	Min F 27:3 C 16:40 G 34:10 G 34:10 C 22:40 22:40 22:40 22:40 22:40 22:40 22:40 22:40 22:40	FG M-A 1-6 9-15 6 7-17 6 0-8 5-10 6 5-10 6 3-6 0-1	3P M-A 0-1 0-0 2-4 3-11 0-7 2-4 1-2 0-1	FT M-A 1-3 0-2 3-4 6-7 2-2 3-6 3-5 0-0	OR 1 6 0 0 2 0 1	DR 6 3 4 1 2 4 3	7 12 3 4 1 4 4 4 4 4	PF 1 3 2 2 0 5 4 4	FD 2 1 3 4 2 3 2 0	3 6 23 23 2 15 10 0	2 0 3 0 0 2 0	1 3 1 0 1 3 1 0	2 0 1 1 1 2 0 1	BS 0 2 0 0 1 0 0 0 0 0	BA 0 0 0 1 0 0 1 0 1 0	-11 -3 5 -4 -13 11 5 1	1 st FG% 3PT% FT% 2 nd FG% 3PT% FT% GM FG% 3PT% FT%	17-38 8-20 3-8 12-30 1-11 15-21 29-68 9-31 18-29	44.7% 40.0% 37.5% 40.0% 9.1% 71.4% 42.6% 29.0% 62.1%
NO. 4 3 0 1 5 2 21 10 11	Name Tyrese Samuel Micah Handlogten Zyon Pullin Walter Clayton Jr. Will Richard Will Richard Riley Kugel Alex Condon Thomas Haugh Denzel Aberdeen T	Min F 27:3 C 16:40 G 34:10 G 34:10 C 22:40 22:40 22:40 22:40 22:40 22:40 22:40 22:40 22:40	FG M-A 1-6 9-15 6 7-17 6 0-8 5-10 6 5-10 6 3-6 0-1	3P M-A 0-1 0-0 2-4 3-11 0-7 2-4 1-2 0-1 1-1	FT M-A 1-3 0-2 3-4 6-7 2-2 3-6 3-5 0-0	OR 1 6 0 0 2 0 1 0	DR 6 6 3 4 1 2 4 3 1 2	7 12 3 4 1 4 4 4 4 4 1	PF 1 3 2 2 0 5 4 4 2	FD 2 1 3 4 2 3 2 0	3 6 23 23 2 15 10 0 3	2 0 3 0 0 2 0	1 3 1 0 1 3 1 0 1 1	2 0 1 1 1 2 0 1	BS 0 2 0 0 1 0 0 0 0 0	BA 0 0 0 1 0 0 1 0 1 0	-11 -3 5 -4 -13 11 5 1	1 st FG% 3PT% FT% 2 nd FG% 3PT% FT% GM FG% 3PT% FT%	17-38 8-20 3-8 12-30 1-11 15-21 29-68 9-31 18-29	44.7% 40.0% 37.5% 40.0% 9.1% 71.4% 42.6% 29.0% 62.1%
NO. 4 3 0 1 5 2 21 10 11 Tear	Name Tyrese Samuel Micah Handlogten Zyon Pullin Walter Clayton Jr. Will Richard Will Richard Riley Kugel Alex Condon Thomas Haugh Denzel Aberdeen T	Min F 27:3 C 16:40 G 34:10 G 34:10 C 22:40 22:40 22:40 22:40 22:40 22:40 22:40 22:40 22:40	FG M-A 1-6 9-15 7-17 0-8 5-10 3-6 0-1 8 1-1	3P M-A 0-1 0-0 2-4 3-11 0-7 2-4 1-2 0-1 1-1	FT M-A 1-3 0-2 3-4 6-7 2-2 3-6 3-5 0-0 0-0	OR 1 6 0 0 2 0 1 0 1 0 1	DR 6 6 3 4 1 2 4 3 1 2	TOT 7 12 3 4 1 4 4 4 4 4 4 1 3	PF 1 3 2 2 0 5 4 4 2	FD 2 1 3 4 2 3 2 0 0 0	3 6 23 23 2 15 10 0 3 0	2 0 3 0 0 2 0 1 11	1 3 1 0 1 3 1 0 1 0 1 1 0 1 1	2 0 1 1 2 0 1 0 1 0 8	BS 0 2 0 0 1 0 0 0 0 0 3	BA 0 0 1 0 0 1 0 0 1 0 0 2	-11 -3 5 -4 -13 11 5 1 -1	1 st FG% 3PT% FT% 2 nd FG% 3PT% FT% GM FG% 3PT% FT%	17-38 8-20 3-8 12-30 1-11 15-21 29-68 9-31 18-29	44.7% 40.0% 37.5% 40.0% 9.1% 71.4% 42.6% 29.0% 62.1%
NO. 4 3 0 1 5 2 21 10 11 Tear	Name Tyrese Samuel Micah Handlogten Zyon Pullin Walter Clayton Jr. Will Richard Will Richard Riley Kugel Alex Condon Thomas Haugh Denzel Aberdeen T	Min F 27:3 C 16:40 G 34:10 G 34:10 C 22:40 22:40 22:40 22:40 22:40 22:40 22:40 22:40 22:40	FG M-A 9-15 7-17 0-8 5-10 3-6 0-1 1-1 29-68	3P M-A 0-1 0-0 2-4 3-11 0-7 2-4 1-2 0-1 1-1 9-31	FT M-A 1-3 0-2 3-4 6-7 2-2 3-6 3-5 0-0 0-0 18-29	OR 1 6 0 0 2 0 1 0 1 0 1	DR 6 6 3 4 1 2 4 3 1 2 32	ror 7 12 3 4 1 4 4 4 4 1 3 43	PF 1 3 2 2 0 5 4 4 2 23	FD 2 1 3 4 2 3 2 0 0 0 117	3 6 23 23 2 15 10 0 3 0 85	2 0 3 0 0 2 0 1 11	1 3 1 0 1 3 1 0 1 0 1 1 0 11 echn	2 0 1 1 1 2 0 1 0 1 0 8 8	BS 0 2 0 0 1 0 0 0 0 0 0 0 0 0 5 Foul	BA 0 0 0 1 0 0 1 0 0 1 0 0 2 Is:: N	-11 -3 5 -4 -13 11 5 1 -1 -2	1 st FG% 3PT% FT% 2 nd FG% 3PT% FT% GM FG% 3PT% FT%	17-38 8-20 3-8 12-30 1-11 15-21 29-68 9-31 18-29	44.7% 40.0% 37.5% 40.0% 9.1% 71.4% 42.6% 29.0% 62.1%
NO. 4 3 0 1 5 2 21 10 11 Tear Tota	Name Tyrese Samuel Tyrese Samuel Micah Handlogten Zyon Pulin Glayton Jr. Walter Clayton Jr. Riley Kugel Atex Condon Thomas Haugh Denzel Aberdeen T Is UK	Min F 27:3 C 16:4 3 34:10 3 34:10 3 22:10 22:43 22:33 12:44 06:44	FG M-A 1-6 3-4 9-15 7-17 0-8 5-10 3-6 0-1 1-1 29-68	3P M-A 0-1 0-0 2-4 3-11 0-7 2-4 1-2 0-1 1-1 9-31 Points	FT м.А 1-3 0-2 3-4 6-7 2-2 3-6 3-5 0-0 0-0 18-29 s from	OR 1 6 0 0 2 0 1 0 1 0 1	DR 6 3 4 1 2 4 3 1 2 32 UK	7 12 3 4 1 4 4 4 4 1 3 43	PF 1 3 2 2 0 5 4 4 2 23	FD 2 1 3 4 2 3 2 0 0 0 117	3 6 23 23 2 15 10 0 3 0 85	2 0 3 0 0 2 0 1 11 11 To	1 3 1 0 1 3 1 0 1 0 1 1 0 11 echn	2 0 1 1 1 2 0 1 0 1 0 8 iical	BS 0 2 0 0 1 0 0 0 0 0 0 0 0 0 0 5 Foul	BA 0 0 0 1 0 0 1 0 0 1 0 0 2 Is:: N	-11 -3 5 -4 -13 11 5 1 -1 -2	1 st FG% 3PT% FT% 2 nd FG% 3PT% FT% GM FG% 3PT% FT%	17-38 8-20 3-8 12-30 1-11 15-21 29-68 9-31 18-29	44.7% 40.0% 37.5% 40.0% 9.1% 71.4% 42.6% 29.0% 62.1%
NO. 4 3 0 1 5 2 21 10 11 Tear Tota	Name Tyrese Samuel Tyrese Samuel Micah Handlogten Zyon Pulin Walter Clayton Jr. Will Richard Rikey Kugel Alex Condon Thomas Haugh Denzel Aberdeen n test test test tead 5 (2 nd 0.35)	Min F 27:3 C 16:44 G 34:10 G 34:10 C 22:49 22:33 12:44 06:44 UI 11 (1 st	FG M-A 1-6 3-4 9-15 7-17 0-8 5-10 3-6 5-10 3-6 0-1 1-1 29-68	3P M-A 0-1 0-0 2-4 3-11 0-7 2-4 1-2 0-1 1-1 9-31 Points Turno	FT м.А 1-3 0-2 3-4 6-7 2-2 3-6 3-5 0-0 0-0 18-29 s from	OR 1 6 0 0 2 0 1 0 1 0 1	DR 6 6 3 4 1 2 4 3 1 2 32 32 UK 15	7 12 3 4 1 4 4 4 4 4 3 43	PF 1 3 2 2 0 5 4 4 2 23	FD 2 1 3 4 2 3 2 0 0 0 117	3 6 23 23 2 15 10 0 3 0 85	2 0 3 0 0 2 0 1 11	1 3 1 0 1 3 1 0 1 0 1 1 0 11 echn	2 0 1 1 1 2 0 1 0 1 0 8 iical	BS 0 2 0 0 1 0 0 0 0 0 0 0 0 0 5 Foul	BA 0 0 0 1 0 0 1 0 0 1 0 0 2 Is:: N	-11 -3 5 -4 -13 11 5 1 -1 -2	1 st FG% 3PT% FT% 2 nd FG% 3PT% FT% GM FG% 3PT% FT%	17-38 8-20 3-8 12-30 1-11 15-21 29-68 9-31 18-29	44.7% 40.0% 37.5% 40.0% 9.1% 71.4% 42.6% 29.0% 62.1%
NO. 4 3 0 1 5 2 21 10 11 Tear Tota Bigg	Name Tyrese Samuel Micah Handlogten Zyon Pulin Walter Clayton Jr. Will Richard Riby Kugel Alex Condon Thomas Haugh Denzel Aberdeen m is UK ts Coring Run 1,22 rd 0.35) 1 Scoring Run	Min F 27:3 C 16:40 G 34:10 C 22:43 22:3 12:44 06:44 UI 11 (1 st 9(2 nd 1	FG M-A 9-15 7-17 0-8 5-10 3-6 0-1 3-6 0-1 1-1 229-68	3P M-A 0-1 0-0 2-4 3-11 0-7 2-4 1-2 0-1 1-1 9-31 Points Turno Paint	FT M-A 1-3 0-2 3-4 6-7 2-2 3-6 3-5 0-0 0-0 18-29 s from vers	OR 1 6 0 0 2 0 1 0 1 11 11	DR 6 6 3 4 1 2 4 3 1 2 32 32 UK 15 40	7 12 3 4 1 4 4 4 4 1 3 43	PF 1 3 2 2 0 5 4 4 2 23	FD 2 1 3 4 2 3 2 0 0 0 117	3 6 23 23 2 15 10 0 3 0 85	2 0 3 0 0 2 0 1 11 11 To	1 3 1 0 1 3 1 0 1 0 1 1 0 11 echn	2 0 1 1 1 2 0 1 0 1 0 1 0 8 8 ical	BS 0 2 0 0 1 0 0 0 0 0 0 0 0 0 0 5 Foul	BA 0 0 0 1 0 0 1 0 0 1 0 0 2 Is:: N	-11 -3 5 -4 -13 11 5 1 -1 -2	1 st FG% 3PT% FT% 2 nd FG% 3PT% FT% GM FG% 3PT% FT%	17-38 8-20 3-8 12-30 1-11 15-21 29-68 9-31 18-29	44.7% 40.0% 37.5% 40.0% 9.1% 71.4% 42.6% 29.0% 62.1%
NO. 4 3 0 1 5 2 21 10 11 Tear Tota Bigg Bess Lead	Name Tyrese Samuel Tyrese Samuel Micah Handlogten Zyon Pulin Walter Clayton Jr. Will Richard Riley Kugel Alex Condon Thomas Haugh Denzel Aberdeen n S Socring Run 7(2 rd 15:22) G Changes	Min F 27:3 C 16:40 G 34:10 C 22:43 22:3 12:44 06:44 UI 11 (1 st 9(2 nd 1	FG M-A 1-6 3-4 9-15 7-17 0-8 5-10 5-10 5-10 3-6 0-1 1-1 29-68	3P M-A 0-1 0-0 2-4 3-11 0-7 2-4 1-2 0-1 1-1 9-31 Points Turno Paint	FT M-A 1-3 0-2 3-4 6-7 2-2 3-6 3-5 0-0 0-0 18-29 18-29 s from vers	OR 1 6 0 0 2 0 1 0 1 11 11	DR 6 6 3 4 1 2 4 3 1 2 32 32 UK 15	TOT 7 12 3 4 1 4 4 4 4 4 4 4 4 4 4 4 4 4	PF 1 3 2 2 0 5 4 4 2 23	FD 2 1 3 4 2 3 2 0 0 17 Per	3 6 23 2 15 10 0 3 0 85	2 0 3 3 0 2 0 1 11 11 T t by P 1 st 37	1 3 1 0 1 3 1 0 1 0 1 1 0 1 1 0 1 1 0 1 1 0 1 1 0 1 1 0 0 1 1 0 0 1 50	2 0 1 1 1 2 0 1 0 1 0 1 0 8 8 iical	BS 0 2 0 0 1 0 0 0 0 0 0 0 0 0 0 0 0 0 0 0	BA 0 0 0 1 0 0 1 0 0 1 0 0 2 Is:: N	-11 -3 5 -4 -13 11 5 1 -1 -2	1 st FG% 3PT% FT% 2 nd FG% 3PT% FT% GM FG% 3PT% FT%	17-38 8-20 3-8 12-30 1-11 15-21 29-68 9-31 18-29	44.7% 40.0% 37.5% 40.0% 9.1% 71.4% 42.6% 29.0% 62.1%
NO. 4 3 0 1 5 2 21 10 11 Tean Tota Bigg Bess Leac Time	Name Tyrese Samuel Tyrese Samuel Micah Handlogten Zyon Pulin Walter Clayton Jr. Will Richard Riley Kugel Alex Condon Thomas Haugh Denzel Aberdeen n S Socring Run 7(2 rd 15:22) G Changes	Min F 27:3 C 16:4 3 34:16 3 34:16 22:48 22:3 12:48 06:44 06:44 11 (1 st 9(2 nd 1	FG M-A 1-6 3-4 9-15 7-17 0-8 5-10 5-10 5-10 5-10 2-11 2:11)	3P M-A 0-1 0-0 2-4 3-11 0-7 2-4 1-2 0-1 1-1 9-31 9-31 9-31 Points Turno Paint Secon	FT M-A 1-3 0-2 3-4 6-7 2-2 3-6 3-5 0-0 0-0 18-29 18-29 18-29 sfrom vers reaks	OR 1 6 0 0 2 0 1 0 1 11 11	DR 6 6 3 4 1 2 4 3 1 2 32 32 32 UK 13	TOT 7 12 3 4 1 4 4 4 4 4 1 3 4 4 3 4 5 6 6 6 16 16 16 16 16 16 16 1	PF 1 3 2 2 0 5 4 4 2 23	FD 2 1 3 4 2 3 2 0 0 0 117	3 6 23 2 15 10 0 3 0 85	2 0 3 0 0 2 0 1 11 11 Tr	1 3 1 0 1 3 1 0 1 1 0 1 1 0 1 1 0 1 1 0 1 1 0 1 1 0 1 2nc 2nc	2 0 1 1 1 2 0 1 0 1 0 1 0 8 8 iical	BS 0 2 0 0 1 0 0 0 0 0 0 0 0 0 0 0 0 0 0 0	BA 0 0 0 1 0 0 1 0 0 1 0 0 2 Is:: N	-11 -3 5 -4 -13 11 5 1 -1 -2	1 st FG% 3PT% FT% 2 nd FG% 3PT% FT% GM FG% 3PT% FT%	17-38 8-20 3-8 12-30 1-11 15-21 29-68 9-31 18-29	44.7% 40.0% 37.5% 40.0% 9.1% 71.4% 42.6% 29.0% 62.1%

GAME 15 Texas A&M 97, #6/6 Kentucky 92 ot

NC	ZAA.					k	(en	tuc Reed	ketball ky at Arena, 24 Mer	Te: Brya	xas	A&	М				01	ficials:	Pat A	dams. K.B.	Game Du Attend	me: 1:00 PM aration: 2:40 dance: 9,540
Kenti	ucky - 92		Be	cord: 1	2-3 (2-1)																	
	,			FG	3P	FT	Be	boi	unds	Fo	uls					Blo	ocks			Shooti	ng By P	eriod
NO.	Name		Min	M-A	M-A	M-A			тот	PF		тр	AS	то	ST	BS	BA	+/-	15		17-33	51.5%
2	Aaron Bradshaw	F	06:20	0-1	0-1	0-0	1	0	1	4	0	0	2	0	0	0	0	-1	Ľ.	3PT%	8-17	47.1%
4	Tre Mitchell	F	44:10	3-13	1-6	1-2	8	5	13	2	3	8	6	3	0	1	2	-5		FT%	3-5	60%
1	Justin Edwards	G	22:11	3-6	2-2	0-0	2	2	4	0	0	8	1	0	1	1	1	-1	2 ⁿ	d FG%	15-35	42.9%
12	Antonio Reeves	G	31:25	7-15	5-10	3-4	0	6	6	3	3	22	1	2	0	1	0	-6	-	3PT%	7-19	36.8%
21	D.J. Wagner	G	31:29	7-15	1-5	3-5	0	2	2	3	4	18	4	2	1	0	1	-5		FT%	7-11	63.6%
33	Ugonna Onyenso		31:13	3-5	0-0	1-2	3	7	10	2	3	7	0	0	0	5	1	-4	.0	TEG%	0-8	0.0%
0	Rob Dillingham		24:03	6-15	3-10	0-0	0	0	0	3	1	15	4	2	1	0	2	-10		3PT%	0-3	0.0%
15	Reed Sheppard		32:44	3-5	3-5	4-6	2	4	6	4	4	13	3	2	3	1	0	4		FT%	3-5	60%
23	Jordan Burks		01:25	0-1	0-0	1-2	0	0	0	0	1	1	1	0	0	0	0	3	GI	M FG%	32-76	42.1%
Tear		-					1	3	4	Ť	-	0		0	-	÷		-	ũ.	3PT%	15-39	38.5%
Tota		-		32-76	15-39	13-21	17	29	46	21	10	92	22	11	6	9	7	-5		ET%	13-21	61.9%
1018	13	_		52-70	13-33	10-21		20	40	21	13	32								Dead	Rall Reb	ounds: 4, 0
													Ie	cnn	Ical	Fou	ISCIN	IONE		Deud	Dunnicon	101103.4,0
Texas	s A&M - 97	_	Re		0-6 (1-2)		-						_		_	1		_				
				FG	3P	FT	1		unds		ouls		AS	то	ST		ocks	+/-			ng By P	
	Name		Min	M-A	M-A	M-A			тот		FD				-	BS	BA		1 ^s		17-36	47.2%
10	Wildens Leveque	F	25:21	1-5	0-0	2-2	5	2	7	3	1	4	0	0	0	3	0	7		3PT%	6-18	33.3%
15	Henry Coleman III	F	21:33	2-3	0-0	0-0	0	2	2	1	0	4	0	2	0	0	0	-7		FT%	6-9	66.7%
2		G	09:39	1-5	1-4	1-2	1	1	2	1	1	4	0	2	0	1	0	0	2 ⁿ	d FG%	15-39	38.5%
4		G	39:35	7-24	6-13	11-12	2	4	6	4	7	31	5	1	2	0	2	6		3PT%	6-12	50.0%
23	.,	G	39:23	11-22	3-6	3-9	5	4	9	2	9	28	4	2	0	0	3	8		FT%	7-13	53.8%
0	Jace Carter		22:33	4-9	1-4	0-2	1	4	5	1	1	9	0	1	0	1	2	-3	:0	TFG%	1-7	14.3%
11	Andersson Garcia		29:10	2-4	0-0	1-2	4	4	8	2	1	5	1	0	5	0	0	7		3PT%	0-2	0.0%
13	Solomon Washington		25:17	3-5	1-2	0-0	4	5	9	3	0	7	0	1	2	2	2	10		FT%	6-8	75%
35	Manny Obaseki		10:40	2-4	0-2	1-1	0	1	1	2	1	5	1	0	0	0	0	-3	GI	M FG%	33-82	40.2%
5	Eli Lawrence		01:50	0-1	0-1	0-0	0	0	0	0	0	0	0	0	0	0	0	0		3PT%	12-32	37.5%
Tear	n						3	2	5			0		0						FT%	19-30	63.3%
Tota	lls			33-82	12-32	19-30	25	29	54	19	21	97	11	9	9	7	9	5		Dead	Ball Reb	ounds: 6, 2
													Te	chn	ical	Fou	ls::N	IONE				
	KENT	1	TAM								_											
Dia				5.00	Points			KE		١M٨	J	Perio	d by	Per	iod	Sco	ring	1				
	. (=	-			Turnov	/ers		12		14	_1[1s	t 2n	d O	T1	тот					
	t Scoring Run 7(1 st 15:29)		B(1 st 16	5:46)	Paint			32		38	41	KEN	T 45	5 44	1	3	92					
		8			Secone Fast B		ice	20		21	┥┟		1	1		-		l				
	es lied e with Lead 11:59	11	27:3	0	Bench		_	36		8 26	٩ŀ	ТАМ	U 46	6 43	3	8	97					
1 mil	e with Lead 11:59	1	21:3	io I	Dench			30		20								J				

GAME 16 #8/10 KENTUCKY 90, RV/NR MISSISSIPPI ST. 77

	ssippi St 77			Rer	cord: 12	5 (1.3	`																	Lee Ca
	sappi da 11				FG	3P	FT	Re	bou	ehr	Foi	ıls					Blo	cks		_		Shootir	na By Pe	ariod
NO.	Name			Min	M-A	M-A	M-A		DR		PF		TP	AS	то	ST	BS	BA	+/-	+/-	1 ⁵	t FG%	11-31	35.5
0	D.J. Jeffries		F 2	23:35	2-6	1-2	0-0	0	1	1	2	0	5	0	2	1	0	2	-13	-13	ı Ľ	3PT%	5-14	35.
1	Tolu Smith III		F 2	27:33	11-15	0-0	4-8	3	5	8	1	6	26	3	3	1	0	1	-11	-11		FT%	2-4	5
4	Cameron Matth	news	F 3	30:38	3-8	0-0	2-2	6	2	8	4	1	8	6	1	1	1	2	-3	-3	2"	d FG%	20-38	52.0
3	Shakeel Moore) (3 2	23:14	2-6	1-3	0-0	0	2	2	2	1	5	5	1	2	0	0	-5	-5	Ē	3PT%	4-13	30.1
10	Dashawn Davis	s (3 2	20:25	2-4	1-2	0-0	0	1	1	3	0	5	1	0	2	0	1	-2	-2		FT%	4-6	66.
13	Josh Hubbard		1	18:43	1-11	1-9	0-0	0	1	1	1	0	3	3	1	0	0	1	-18	-18	G	M FG%	31-69	44.5
5	Shawn Jones,	Jr.	2	23:07	2-5	2-4	0-0	0	2	2	3	0	6	3	0	1	0	0	-4	-4		3PT%	9-27	33.3
15	Jimmy Bell Jr.		1	12:27	3-3	0-0	0-0	0	1	1	0	1	6	0	1	0	0	0	-2	-2		FT%	6-10	60.0
22	Jaquan Scott		C	02:40	0-1	0-0	0-0	0	0	0	1	0	0	0	0	1	0	0	-6	-6		Dead	Ball Rebo	ounds:
11	Trev Fort			17.00								0	10											
			11	17:38	5-10	3-7	0-0	1	4	5	1	0	13	1	0	0	0	0	-1	-1				
Tear			1	17:38	5-10	3-7	0-0	1 4	4	5 4	1	0	13	1	0	0	0	0	-1	-1				
	n		1	17:38	5-10 31-69	3-7 9-27	0-0 6-10	4		-	1	9		22	0	9	1	0 7 Is: :N	-13	-13				
Tear Tota	n		1		31-69	9-27	6-10	4	0 19	4	18	9	0	22	0	9	1 Fou	7 Is::N	-13	-13	_			
Tear Tota Kentu	n Is Icky - 90			Rec	31-69 cord: 13 FG	9-27 -3 (3-1 3P	6-10) FT	4 14	0 19 eboi	4 33 inds	18 Fo	9 uls	0	22	0 9 echn	9	1 Fou Blo	7 Is::N	-13	-1: ON			ng By Pe	
Tear Tota Kentu NO.	n Is Icky - 90 Name			Rec	31-69 cord: 13 FG M-A	9-27 -3 (3-1 3P M-A	6-10) FT M-A	4 14 0F	0 19 eboi	4 33 nds TOT	18 Fo	9 uls FD	0 77 TP	22 T	0 9 echn	9 iical ST	1 Fou Blo	7 Is::N DCks BA	-13 ONE +/-	-1: ON		t FG%	17-33	51.
Tear Tota Kentu NO. 2	n Is Icky - 90 Name Aaron Bradshav		F 2	Rec Min 25:29	31-69 cord: 13 FG M-A 5-8	9-27 -3 (3-1 3P M-A 0-2	6-10) FT M-A 1-2	4 14 0F 2	0 19 ebou	4 33 nds TOT 6	18 F0 PF 3	9 uls FD 2	0 77 TP 11	22 T AS 0	0 9 echn TO 1	9 ical ST 2	1 Fou Blo BS 2	7 Is::N DCks BA 0	-13 ONE +/- 10	-1: ON +/		FG% 3PT%	17-33 5-14	51. 35.
Tear Tota Kentu NO. 2 4	n Is Icky - 90 Name Aaron Bradshav Tre Mitchell		F 2	Rec Min 25:29 27:55	31-69 FG M-A 5-8 5-5	9-27 -3 (3-1 3P M-A 0-2 1-1	6-10 FT M-A 1-2 4-4	4 14 0F 2 1	0 19 ebou 8 DR 4 2	4 33 nds TOT 6 3	18 PF 3 2	9 9 FD 2 4	0 77 TP 11 15	22 T AS 0 3	0 9 echn 1 1	9 ical ST 2 0	1 Fou BIO BS 2 1	7 Is::N BA 0 0	-13 ONE +/- 10 6	-10 ON +/	1 ^s	FG% 3PT% FT%	17-33 5-14 8-10	51.5 35.3
Tear Tota Kentu NO. 2 4 1	n Is Icky - 90 Name Aaron Bradshav Tre Mitchell Justin Edwards	s (F 2 F 2 G 1	Rec Min 25:29 27:55 16:14	31-69 FG M-A 5-8 5-5 1-3	9-27 -3 (3-1 3P M-A 0-2 1-1 0-1	6-10 FT M-A 1-2 4-4 0-0	4 14 0F 2 1 1	0 19 ebou a DR 4 2 1	4 33 nds TOT 6 3 2	18 PF 3 2 0	9 9 FD 2 4 1	0 77 TP 11 15 2	22 T AS 0 3 2	0 9 echn 1 1 2	9 ical ST 2 0 0	1 Fou BS 2 1 0	7 Is::N Dcks BA 0 0 0	-13 ONE +/- 10 6 -4	-1: ON +/ 1(6 -4	1 ^s	FG% 3PT% FT%	17-33 5-14 8-10 13-21	51.5 35.7 81 61.5
Tear Tota Kentu NO. 2 4 1 12	n Is Name Aaron Bradshar Tre Mitchell Justin Edwards Antonio Reeves	s (F 2 F 2 G 1 G 3	Rec Min 25:29 27:55 16:14 30:06	31-69 FG M-A 5-8 5-5 1-3 8-12	9-27 -3 (3-1 3P M-A 0-2 1-1 0-1 2-5	6-10 FT M-A 1-2 4-4 0-0 9-9	4 14 0F 2 1 1 0	0 19 ebou 3 DR 4 2 1 4	4 33 mds TOT 6 3 2 4	18 PF 3 2 0 0	9 9 FD 2 4 1 5	0 77 11 15 2 27	22 T AS 0 3 2 3	0 9 echn 1 1 2 2	9 ical 2 0 0 0	1 Fou BS 2 1 0 0	7 Is::N DCks BA 0 0 0 0	-13 ONE +/- 10 6 -4 5	-10 ON +// 10 6 -4	1 ^s	FG% 3PT% FT% FG% 3PT%	17-33 5-14 8-10 13-21 2-9	51.5 35. 8 61.5 22.5
Tear Tota NO. 2 4 1 12 21	n Is Name Aaron Bradshar Tre Mitchell Justin Edwards Antonio Reeves D.J. Wagner	s (s (F 2 F 2 G 1 G 3 G 2	Rec Min 25:29 27:55 16:14 30:06 25:55	31-69 FG M-A 5-8 5-5 1-3 8-12 3-8	9-27 -3 (3-1 3P M-A 0-2 1-1 0-1 2-5 1-4	6-10 FT M-A 1-2 4-4 0-0 9-9 0-0	4 14 0F 2 1 1 0 0	0 19 eboo 3 DR 4 2 1 4 3	4 33 nds TOT 6 3 2 4 3	18 PF 3 2 0 0 0	9 FD 2 4 1 5 0	0 77 11 15 2 27 7	22 T AS 0 3 2 3 2	0 9 echn 1 1 2 2 2	9 ical 2 0 0 1	1 Fou BS 2 1 0 0 0	7 Is::N BA 0 0 0 0 0 0	-13 ONE +/- 10 6 -4 5 4	-1: ON +/ 10 6 -4 5 4	1 ^s 2 ⁿ	H FG% 3PT% FT% G FG% 3PT% FT%	17-33 5-14 8-10 13-21 2-9 15-17	51.3 35.3 81 61.9 22.3 88.3
Tear Tota Kentu 2 4 1 2 1 2 2 1 2 1 0	n is Name Aaron Bradshar Tre Mitchell Justin Edwards Antonio Reeves D.J. Wagner Rob Dillingham	s (s (F 2 F 2 G 1 G 3 G 2 Z	Rec Min 25:29 27:55 16:14 30:06 25:55 26:50	31-69 FG M-A 5-8 5-5 1-3 8-12 3-8 5-12	9-27 3P M-A 0-2 1-1 0-1 2-5 1-4 1-5	6-10 FT M-A 1-2 4-4 0-0 9-9 0-0 5-7	4 14 0F 2 1 1 0 0 0	0 19 eboo 3 DR 4 2 1 4 3 4 3	4 33 nds TOT 6 3 2 4 3 4 3	18 PF 3 2 0 0 1	9 9 2 4 1 5 0 3	0 77 11 15 2 27 7 16	22 T AS 0 3 2 3 2 4	0 9 echn 1 1 2 2 2 2	9 iical 2 0 0 0 1 0	1 Fou Blo BS 2 1 0 0 0 0 0	7 Is::N BA 0 0 0 0 0 0	-13 ONE +/- 10 6 -4 5 4 18	-10 ON +/ 10 6 -4 5 4 18	1 ^s 2 ⁿ	et FG% 3PT% FT% dd FG% 3PT% FT% M FG%	17-33 5-14 8-10 13-21 2-9 15-17 30-54	51.1 35.1 81 61.1 22.1 88.1 55.0
Tear Tota Kentu 2 4 1 2 2 1 2 1 2 1 0 15	n Is Name Aaron Bradshar Tre Mitchell Justin Edwards Antonio Reeves D.J. Wagner Rob Dillingham Rob Dillingham	s (s ((F 2 F 2 G 1 G 3 G 2 Z 2 3	Rec Min 25:29 27:55 16:14 30:06 25:55 26:50 30:18	31-69 FG M-A 5-8 5-5 1-3 8-12 3-8 5-12 2-5	9-27 3P M-A 0-2 1-1 0-1 2-5 1-4 1-5 2-5	6-10 FT M-A 1-2 4-4 0-0 9-9 0-0 5-7 3-3	4 14 0FF 2 1 1 0 0 0 0 0 0	0 19 eboo 3 DR 4 2 1 4 3 4 3 4 2	4 33 mds ToT 6 3 2 4 3 4 3 4 2	18 PF 3 2 0 0 0 1 2	9 FD 2 4 1 5 0 3 2	0 77 11 15 2 7 16 9	22 T AS 0 3 2 3 2 4 6	0 9 echn 1 1 2 2 2 2 0	9 st 2 0 0 1 2 2	1 Fou Blo BS 2 1 0 0 0 0 0 0 0	7 Is::N BA 0 0 0 0 0 0 0 1 0	-13 ONE +/- 10 6 -4 5 4 18 21	-1: ON 1(6 -4 5 4 18 21	1 ^s 2 ⁿ	t FG% 3PT% FT% d FG% 3PT% FT% M FG% 3PT%	17-33 5-14 8-10 13-21 2-9 15-17 30-54 7-23	51.3 35.3 81 61.5 88.3 55.0 30.4
Tear Tota Kentu 2 4 1 12 21 0	n Is Name Aaron Bradshar Tre Mitchell Justin Edwards Antonio Reeves D.J. Wagner Rob Dilingham Reed Sheppard Ugonna Onyen:	s (s ((F 2 F 2 G 1 G 3 G 2 Z 2 3	Rec Min 25:29 27:55 16:14 30:06 25:55 26:50	31-69 FG M-A 5-8 5-5 1-3 8-12 3-8 5-12	9-27 3P M-A 0-2 1-1 0-1 2-5 1-4 1-5	6-10 FT M-A 1-2 4-4 0-0 9-9 0-0 5-7	4 14 0F 2 1 1 0 0 0	0 19 eboo 3 DR 4 2 1 4 3 4 3	4 33 nds TOT 6 3 2 4 3 4 3	18 PF 3 2 0 0 1	9 9 2 4 1 5 0 3	0 77 11 15 2 27 7 16	22 T AS 0 3 2 3 2 4	0 9 echn 1 1 2 2 2 2	9 iical 2 0 0 0 1 0	1 Fou Blo BS 2 1 0 0 0 0	7 Is::N BA 0 0 0 0 0 0	-13 ONE +/- 10 6 -4 5 4 18	-1: ON 1(6 -4 5 4 18 21	1 ^s 2 ⁿ	** FG% 3PT% FT% *** FG% 3PT% FT% 3PT% FT%	17-33 5-14 8-10 13-21 2-9 15-17 30-54	51.1 35.1 81 61.1 22.1 88.1 55.1 30.4 85.1

Biggest lead		-		MSU	UKY	Period	by Pe	eriod S	coring
biggest lead	3 (1 st 19:02)	20 (1 st 1:04)	Turnovers	14	12		1st	2nd	TOT
Best Scoring Run	10(2 nd 17:17)	13(1st 14:32)	Paint	44	38				
Lead Changes	2	2	Second Chance	21	14	MSU	29	48	77
Times Tied	1	I	Fast Breaks	9	13	ику	47	43	90
Time with Lead	01:06	37:36	Bench	28	28	UKY	4/	43	90

GAME 18 South Carolina 79, #6/6 Kentucky 62

NC						Ge 01/	I Bask eorg 20/24 2023-2	ia at Rupp	t Ke	entu a, Lex	icky ington				Of	ficials	: Steve	en And	erson, Ov	Game Du Attenda	ne: 6:00 PM ration: 2:12 nce: 20,283 Rob Rourke
Geor	gia - 96	He	cord: 13	3-5 (3-2 3P) FT	Re	bour	nds	Fo	uls					Blo	cks			Shooti	ng By Pe	riod
NO.	Name	Min	M-A	M-A	M-A	OR	DR	тот	PF	FD	TP	AS	то	ST	BS	BA	+/-	1 st	FG%	11-29	37.9%
10	RJ Sunahara F	09:11	2-3	0-1	0-0	0	1	1	2	0	4	0	1	0	0	0	3	1	ЗРТ%	3-11	27.3%
54	Russel Tchewa C	28:48	2-3	0-0	0-2	2	7	9	1	4	4	1	2	2	1	0	0		FT%	10-14	71.4%
1	Jabri Abdur-Rahim G	33:05	8-16	7-14	11-13	1	0	1	2	5	34	2	0	1	0	2	1	2 ^{ne}	FG%	20-33	60.6%
3	Noah Thomasson G		2-10	0-4	3-3	1	2	3	0	2	7	1	1	1	0	0	1	-	3PT%	4-13	30.8%
4	Silas Demary Jr. G		6-11	0-2	10-11	0	2	2	2	7	22	4	2	2	1	1	-9		FT%	17-21	81%
15	RJ Melendez	19:35	6-8	0-1	0-0	0	3	3	2	1	12	0	1	1	0	0	-18	G	IEG%	31-62	50.0%
11	Justin Hill	21:02	3-7	0-1	2-4	0	4	4	2	2	8	6	5	1	0	2	-1	Gin	3PT%	7-24	29.2%
0	Blue Cain	15:34	1-2	0-1	0-0	0	1	1	1	0	2	1	0	0	1	0	-13		ET%	27-35	77.1%
23	Jalen Del oach	06:15	1-2	0-0	0-0	0	1	1	1	0	2	1	0	0	0	1	-12	_			unds: 5. 0
5	Frank Anselem-Ibe	04:57	0-0	0-0	1-2	0	1	1	4	1	1	0	0	0	0	0	3		Dead	ball neoc	iunus: 5, 0
Tea		01.07	00	00		2	1	3			0	Ů	0	v			0				
Tota			31-62	7-24	27-35	6	23	29	17	22	96	16	12	8	3	6	-9				
														cai	i oui	s::N					
Kenti	icky - 105	Re	cord: 14		<u></u>	Re	bou	nds	Fo	uls	_	1							Shooti	na By Pe	ariod
	icky - 105 Name	Re	FG M-A	4-3 (4-1 3P M-A) FT M-A		bou DR	nds тот	Fo	uls FD	ТР	AS	то			ICKS BA	+/-	1 st		ng By Pe 20-31	eriod 64.5%
		Min	FG	3P	FT						TP	1			Blo	cks		1 st			
NO.	Name	Min 20:40	FG M-A	3P M-A	FT M-A	OR	DR	тот	PF	FD		AS	то	ST	Blo	CKS BA	+/-	1 st	FG%	20-31	64.5%
NO. 2	Name Aaron Bradshaw F	Min 20:40 27:44	FG M-A 2-3	3P M-A 0-0	FT M-A 2-2	0R 0	DR 3	тот 3	PF 1	FD 1	6	AS 0	TO	ST	Blo BS 0	BA 0	+/-	Ĺ	FG% 3PT%	20-31 7-12	64.5% 58.3%
NO. 2 4	Name Aaron Bradshaw F Tre Mitchell F	Min 20:40 27:44 12:38	FG M-A 2-3 8-10	3P M-A 0-0 1-2	FT M-A 2-2 6-7	0R 0	DR 3 4	тот 3 5	PF 1 3	FD 1 5	6 23	AS 0 4	TO 1	ST 1	Blc BS 0 1	BA 0 0	+/- -1 6	Ĺ	FG% 3PT% FT%	20-31 7-12 7-8	64.5% 58.3% 87.5%
NO. 2 4 1	Name Aaron Bradshaw F Tre Mitchell F Justin Edwards G	Min 20:40 27:44 12:38 36:50	FG M-A 2-3 8-10 2-6	3P M-A 0-0 1-2 2-4	FT M-A 2-2 6-7 0-0	0R 0 1 0	DR 3 4 3	тот 3 5 3	PF 1 3 5	FD 1 5 1	6 23 6	AS 0 4 0	TO 1 1 0	ST 1 0 0	Blc BS 0 1 0	0 0 0	+/- -1 6 1	Ĺ	FG% 3PT% FT% FG%	20-31 7-12 7-8 19-32	64.5% 58.3% 87.5% 59.4%
NO. 2 4 1	Name Aaron Bradshaw F Tre Mitchell F Justin Edwards G Antonio Reeves G	Min 20:40 27:44 12:38 36:50	FG M-A 2-3 8-10 2-6 7-12	3P M-A 0-0 1-2 2-4 2-4	FT M-A 2-2 6-7 0-0 5-5	0R 0 1 0 1	DR 3 4 3 4	тот 3 5 3 5	PF 1 3 5 1	FD 1 5 1 4	6 23 6 21	AS 0 4 0 4	TO 1 1 0 2	ST 1 0 1	Blc BS 0 1 0 0	0 0 0 0 1	+/- -1 6 1 12	2 ^{ne}	FG% 3PT% FT% FG% 3PT%	20-31 7-12 7-8 19-32 7-13	64.5% 58.3% 87.5% 59.4% 53.8%
NO. 2 4 1 12 21	Name Aaron Bradshaw F Tre Mitchell F Justin Edwards G Antonio Reeves G D.J. Wagner G	Min 20:40 27:44 12:38 36:50 29:00	FG M-A 2-3 8-10 2-6 7-12 8-12	3P M-A 0-0 1-2 2-4 2-4 2-3	FT M-A 2-2 6-7 0-0 5-5 0-2	0R 0 1 0 1 0	DR 3 4 3 4 1	тот 3 5 3 5 1	PF 1 3 5 1 4	FD 1 5 1 4	6 23 6 21 18	AS 0 4 0 4 10	1 1 0 2 2	ST 1 0 1 1	Blc BS 0 1 0 0 0	скз ва 0 0 0 1 0	+/- -1 6 1 12 3	2 ^{ne}	FG% 3PT% FT% FG% 3PT% FT%	20-31 7-12 7-8 19-32 7-13 6-9	64.5% 58.3% 87.5% 59.4% 53.8% 66.7%
NO. 2 4 1 12 21 0	Name Aaron Bradshaw F Tre Mitchell F Justin Edwards G Antonio Reeves G D.J. Wagner G Rob Dilingham	Min 20:40 27:44 12:38 36:50 29:00 16:55	FG M-A 2-3 8-10 2-6 7-12 8-12 1-6	3P M-A 0-0 1-2 2-4 2-4 2-3 0-3	FT M-A 2-2 6-7 0-0 5-5 0-2 0-0	0 0 1 0 1 0 0 0	DR 3 4 3 4 1 1	тот 3 5 3 5 1 1	PF 1 3 5 1 4 4	FD 1 5 1 4 1 1	6 23 6 21 18 2	AS 0 4 0 4 10 2	TO 1 1 0 2 2 3	ST 1 0 1 1 1	Blc BS 0 1 0 0 0 0 0	0 0 0 1 0	+/- -1 6 1 12 3 2	2 ^{ne}	FG% 3PT% FT% G% 3PT% FT% FG%	20-31 7-12 7-8 19-32 7-13 6-9 39-63	64.5% 58.3% 87.5% 59.4% 53.8% 66.7% 61.9%
NO. 2 4 1 12 21 0 15 44	Name Aaron Bradshaw F Tre Mitchell F Justin Edwards G Antonio Reeves G D.J. Wagner G Rob Dillingham Reed Sheppard	Min 20:40 27:44 12:38 36:50 29:00 16:55 25:04	FG M-A 2-3 8-10 2-6 7-12 8-12 1-6 4-5	3P M-A 0-0 1-2 2-4 2-4 2-4 2-3 0-3 4-5	FT M-A 2-2 6-7 0-0 5-5 0-2 0-0 0-1	0R 0 1 0 1 0 0 0 0	DR 3 4 3 4 1 1 1	TOT 3 5 3 5 1 1 1	PF 1 3 5 1 4 4 2	FD 1 5 1 4 1 1 1 1	6 23 6 21 18 2 12	AS 0 4 0 4 10 2 5	TO 1 1 2 2 3 3	ST 1 0 1 1 1 2	Blc BS 0 1 0 0 0 0 0 0	0 0 0 1 0 1 1 1	+/- -1 6 1 12 3 2 9	2 ^{ne}	FG% 3PT% FT% 3PT% FT% IFG% 3PT% FT%	20-31 7-12 7-8 19-32 7-13 6-9 39-63 14-25 13-17	64.5% 58.3% 87.5% 59.4% 53.8% 66.7% 61.9% 56.0%
NO. 2 4 1 12 21 0 15 44	Name Aaron Bradshaw F Tre Mitchell F Justin Edwards G Antonio Reeves G D.J. Wagner G Rob Dillingham Reed Sheppard Zvonimir Ivisic Ugonna Onyenso	Min 20:40 27:44 12:38 36:50 29:00 16:55 25:04 16:10	FG M-A 2-3 8-10 2-6 7-12 8-12 8-12 1-6 4-5 5-7	3P M-A 0-0 1-2 2-4 2-4 2-4 2-3 0-3 4-5 3-4	FT M-A 2-2 6-7 0-0 5-5 0-2 0-0 0-1 0-0	0R 0 1 0 1 0 0 0 0 1	DR 3 4 3 4 1 1 1 4	TOT 3 5 3 5 1 1 1 5	PF 1 3 5 1 4 4 2 1	FD 1 5 1 4 1 1 3	6 23 6 21 18 2 12 13	AS 0 4 0 4 10 2 5 2	TO 1 1 2 2 3 3 2	ST 1 0 1 1 1 2 2	Bic BS 0 1 0 0 0 0 0 0 0 3	0 0 0 1 0 1 1 0	+/- -1 6 1 12 3 2 9 14	2 ^{ne}	FG% 3PT% FT% 3PT% FT% IFG% 3PT% FT%	20-31 7-12 7-8 19-32 7-13 6-9 39-63 14-25 13-17	64.5% 58.3% 87.5% 59.4% 53.8% 66.7% 61.9% 56.0% 76.5%
NO. 2 4 1 12 21 0 15 44 33	Name Aaron Bradshaw F Tre Mitchell F Justin Edwards G Antonio Reeves G D.J. Wagner G Rob Dillingham Reed Sheppard Zvonimir Ivisic Ugonna Onyenso n	Min 20:40 27:44 12:38 36:50 29:00 16:55 25:04 16:10	FG M-A 2-3 8-10 2-6 7-12 8-12 1-6 4-5 5-7 2-2	3P M-A 0-0 1-2 2-4 2-4 2-4 2-3 0-3 4-5 3-4	FT M-A 2-2 6-7 0-0 5-5 0-2 0-0 0-1 0-0 0-0	0R 0 1 0 1 0 0 0 1 0 0	DR 3 4 3 4 1 1 1 4 5	TOT 3 5 3 5 1 1 1 5 5 5 5	PF 1 3 5 1 4 4 2 1	FD 1 5 1 4 1 1 3	6 23 6 21 18 2 12 12 13 4	AS 0 4 0 4 10 2 5 2	TO 1 1 2 2 3 3 2 0	ST 1 0 1 1 1 2 2	Bic BS 0 1 0 0 0 0 0 0 0 3	0 0 0 1 0 1 1 0	+/- -1 6 1 12 3 2 9 14	2 ^{ne}	FG% 3PT% FT% 3PT% FT% IFG% 3PT% FT%	20-31 7-12 7-8 19-32 7-13 6-9 39-63 14-25 13-17	64.5% 58.3% 87.5% 59.4% 53.8% 66.7% 61.9% 56.0% 76.5%
NO. 2 4 12 21 0 15 44 33 Teal	Name Aaron Bradshaw F Tre Mitchell F Justin Edwards G Antonio Reeves G D.J. Wagner G Rob Dillingham Reed Sheppard Zvonimir Ivisic Ugonna Onyenso n	Min 20:40 27:44 12:38 36:50 29:00 16:55 25:04 16:10	FG M-A 2-3 8-10 2-6 7-12 8-12 1-6 4-5 5-7 2-2	3P M-A 0-0 1-2 2-4 2-4 2-3 0-3 4-5 3-4 0-0	FT M-A 2-2 6-7 0-0 5-5 0-2 0-0 0-1 0-0 0-0	0R 0 1 0 1 0 0 0 0 1 0 0 1 1 0	DR 3 4 3 4 1 1 1 4 5 1 27	TOT 3 5 3 5 1 1 1 5 2 31	PF 1 3 5 1 4 4 2 1 1 2 3	FD 1 5 1 4 1 1 1 3 0 17	6 23 6 21 18 2 12 13 4 0 105	AS 0 4 0 4 10 2 5 2 0	TO 1 1 2 2 3 3 2 0 0 14	ST 1 0 1 1 1 2 2 1 9	Blc BS 0 1 0 0 0 0 0 0 0 3 2 2	Cks BA 0 0 0 1 1 0 1 1 0 0 3	+/- -1 6 1 12 3 2 9 14 -1 9	2 ^{ne}	FG% 3PT% FT% 3PT% FT% IFG% 3PT% FT%	20-31 7-12 7-8 19-32 7-13 6-9 39-63 14-25 13-17	64.5% 58.3% 87.5% 59.4% 53.8% 66.7% 61.9% 56.0% 76.5%
NO. 2 4 12 21 0 15 44 33 Teal	Name Aaron Bradshaw F Tre Mitchell F Justin Edwards G Antonio Reeves G D.J. Wagner G Rob Dillingham Reed Sheppard Zvonimir Ivisic Ugonna Onyenso n	Min 20:40 27:44 12:38 36:50 29:00 16:55 25:04 16:10	FG M-A 2-3 8-10 2-6 7-12 8-12 1-6 4-5 5-7 2-2 39-63	3P M-A 0-0 1-2 2-4 2-4 2-3 0-3 4-5 3-4 0-0 14-25	FT M-A 2-2 6-7 0-0 5-5 0-2 0-0 0-1 0-0 0-0 13-17	0R 0 1 0 1 0 0 0 1 0 0 1 0 1 4	DR 3 4 3 4 1 1 1 4 5 1 27 Te	тот 3 5 3 5 1 1 1 5 2 31 chni	PF 1 3 5 1 4 4 2 1 1 2 3 cal	FD 1 5 1 4 1 1 1 3 0 17 Fou	6 23 6 21 18 2 12 13 4 0 105	AS 0 4 0 4 10 2 5 2 0 27 00ach	TO 1 1 2 2 3 3 2 0 0 14 2 nd	ST 1 0 1 1 1 2 1 9 2:12	Blo BS 0 1 0 0 0 0 0 0 3 2 2	BA 0 0 0 1 0 1 1 0 0 3 3 c 2 ^{nt}	+/- -1 6 1 12 3 2 9 14 -1 9	2 ^{ne}	FG% 3PT% FT% 3PT% FT% IFG% 3PT% FT%	20-31 7-12 7-8 19-32 7-13 6-9 39-63 14-25 13-17	64.5% 58.3% 87.5% 59.4% 53.8% 66.7% 61.9% 56.0% 76.5%
NO. 2 4 1 12 21 0 15 44 33 Tean Tota	Name Aaron Bradshaw F Tre Mitchell F Tre Mitchell G Justin Edwards G Antonio Reeves G DJ Wagner G Rob Dilingham Reed Sheppand Zvonimir Msic Ugona Onyenso n I g UgA	Min 20:40 27:44 12:38 36:50 29:00 16:55 25:04 16:10 14:59	FG M-A 2-3 8-10 2-6 7-12 8-12 1-6 4-5 5-7 2-2 39-63	3P M-A 0-0 1-2 2-4 2-4 2-3 0-3 4-5 3-4 0-0 14-25 Points	FT M-A 2-2 6-7 0-0 5-5 0-2 0-0 0-1 0-0 0-1 0-0 0-0 13-17 s from	0R 0 1 0 1 0 0 0 1 0 0 1 0 1 4	DR 3 4 3 4 1 1 1 1 4 5 1 27 Te	TOT 3 5 3 5 1 1 1 5 5 2 31 Chnie	PF 1 3 5 1 4 4 2 1 1 2 3 cal	FD 1 5 1 4 1 1 1 3 0 17 Fou	6 23 6 21 18 2 12 13 4 0 105	AS 0 4 0 4 10 2 5 2 0 27 0 ach	TO 1 1 2 2 3 3 2 0 0 14 2 nd 1 erio	ST 1 0 1 1 1 2 1 9 2:12 d Sc	Blo BS 0 1 0 0 0 0 0 0 0 3 2 2 2 Visi	BA 0 0 1 1 0 1 1 0 0 3 c 2 ^{nt}	+/- -1 6 1 12 3 2 9 14 -1 9	2 ^{ne}	FG% 3PT% FT% 3PT% FT% IFG% 3PT% FT%	20-31 7-12 7-8 19-32 7-13 6-9 39-63 14-25 13-17	64.5% 58.3% 87.5% 59.4% 53.8% 66.7% 61.9% 56.0% 76.5%
NO. 2 4 1 12 21 0 15 44 33 Tear Tota Bigg	Name Aaron Bradshaw F Tre Mitchell F Tre Mitchell S Justin Edwards G Antonio Reeves G D J. Wagner G Rob Dilingham Reed Sheppard Zoroimir Msic Ugona Onyenso n Is Is UgA jst lead 3 (1 st 19.46);	Min 20:40 27:44 12:38 36:50 29:00 16:55 25:04 16:10 14:59 UK ¹ 28 (2 nd	FG M-A 2-3 8-10 2-6 7-12 8-12 1-6 4-5 5-7 2-2 39-63 39-63	3P M-A 0-0 1-2 2-4 2-4 2-3 0-3 4-5 3-4 0-0 14-25	FT M-A 2-2 6-7 0-0 5-5 0-2 0-0 0-1 0-0 0-1 0-0 0-0 0-0 5-5 8 from	0R 0 1 0 1 0 0 0 1 0 0 1 0 1 4	DR 3 4 3 4 1 1 1 4 5 1 27 Te	тот 3 5 3 5 1 1 1 5 2 31 chni ЦИ 1 1 1 5 2 3 1 1 1 1 5 2 3 1 1 1 1 5 5 2 3 1 1 1 5 5 5 5 5 5 5 5 5 5 5 5 5	PF 1 3 5 1 4 2 1 1 2 2 3 5 1 4 2 1 1 2 3 5 1 4 2 1 1 2 3 5 5 1 4 2 2 3 5 5 5 5 5 5 5 5 5 5 5 5 5	FD 1 5 1 4 1 1 1 3 0 17 Fou	6 23 6 21 18 2 12 13 4 0 105	AS 0 4 0 4 10 2 5 2 0 27 00ach	TO 1 1 2 2 3 3 2 0 0 14 2 nd	ST 1 0 1 1 1 2 1 9 2:12 d Sc	Blo BS 0 1 0 0 0 0 0 0 3 2 2	BA 0 0 1 1 0 1 1 0 0 3 c 2 ^{nt}	+/- -1 6 1 12 3 2 9 14 -1 9	2 ^{ne}	FG% 3PT% FT% 3PT% FT% IFG% 3PT% FT%	20-31 7-12 7-8 19-32 7-13 6-9 39-63 14-25 13-17	64.5% 58.3% 87.5% 59.4% 53.8% 66.7% 61.9% 56.0% 76.5%
NO. 2 4 1 12 21 0 15 44 33 Tea Tota Bigg	Name Aaron Bradshaw F Tre Mitchell F Tre Mitchell S Justin Edwards G Antonio Reeves G D J. Wagner G Rob Dilingham Reed Sheppard Zoroimir Msic Ugona Onyenso n Is Is UgA jst lead 3 (1 st 19.46);	Min 20:40 27:44 12:38 36:50 29:00 16:55 25:04 16:10 14:59 UK ¹ 28 (2 nd 11(1 st 1)	FG M-A 2-3 8-10 2-6 7-12 8-12 1-6 4-5 5-7 2-2 39-63 39-63 Y 7:55) 3:20)	3P M-A 0-0 1-2 2-4 2-4 2-3 0-3 4-5 3-4 0-0 14-25 Pointt Turno Paint	FT M-A 2-2 6-7 0-0 5-5 0-2 0-0 0-1 0-0 0-1 0-0 0-0 0-0 5-5 8 from	0R 0 1 0 1 0 0 0 1 0 0 1 0 1 4	DR 3 4 3 4 1 1 1 4 5 1 27 Ter UGA 11	TOT 3 5 3 5 1 1 1 5 5 2 31 Chnie	PF 1 3 5 1 4 4 2 1 1 2 3 5 1 4 4 2 1 1 2 3 5 1 4 4 2 1 1 5 5 1 4 4 2 5 5 5 1 4 4 5 5 5 1 5 5 5 1 4 4 5 5 5 5 5 5 5 5 5 5 5 5 5	FD 1 5 1 4 1 1 1 1 1 1 1 1 1 1 1 1 1	6 23 6 21 18 2 12 13 4 0 105	AS 0 4 0 4 10 2 5 2 0 27 0 ach	TO 1 1 2 2 3 3 2 0 0 14 2 nd 1 erio	ST 1 0 1 1 1 2 2 1 9 2:12 d So d	Blo BS 0 1 0 0 0 0 0 0 0 3 2 2 2 Visi	BA 0 0 1 1 0 1 1 0 0 3 c 2 ^{nt}	+/- -1 6 1 12 3 2 9 14 -1 9	2 ^{ne}	FG% 3PT% FT% 3PT% FT% IFG% 3PT% FT%	20-31 7-12 7-8 19-32 7-13 6-9 39-63 14-25 13-17	64.5% 58.3% 87.5% 59.4% 53.8% 66.7% 61.9% 56.0% 76.5%
NO. 2 4 1 12 21 0 15 44 33 Tear Tota Bigg Bess Leas	Name Aron Bradshaw F Tre Mitchell F Justin Edwards G Antonio Reeves G D.J Wagner G Rob Dilingham Reed Sheppard Zvonimir I Msic Ugonna Onyenso m Is UGA 2 (1 st 19:46): Scoring Run 8(2 st 4:56)	Min 20:40 27:44 12:38 36:50 29:00 16:55 25:04 16:10 14:59 UK ^V 28 (2 nd 11(1 st 1)	FG M-A 2-3 8-10 2-6 7-12 8-12 1-6 4-5 5-7 2-2 39-63 7.55) 3:20)	3P M-A 0-0 1-2 2-4 2-4 2-3 0-3 4-5 3-4 0-0 14-25 14-25 Points Turno Paint Secor	FT M-A 2-2 6-7 0-0 5-5 0-2 0-0 0-1 0-0 0-1 0-0 0-0 13-17 s from	0R 0 1 0 1 0 0 0 1 0 0 1 0 1 4	DR 3 4 3 4 1 1 1 4 5 1 27 Ter UGA 11 42	TOT 3 5 3 5 1 1 1 5 5 2 31 chni 4 4	PF 1 3 5 1 4 4 2 1 1 23 cal (Y 5 2 4 4 5 5 5 5 5 5 5 5 5 5 5 5 5	FD 1 5 1 4 1 1 1 3 0 17 Fou U	6 23 6 21 18 2 12 13 4 0 105 is:C	AS 0 4 10 2 5 2 0 27 0 27 0 0 27	TO 1 1 2 2 3 2 0 0 14 2 nd 1 2 nd 2 2 1 2 2 3 2 0 0 0 1 1 2 2 3 3 2 2 0 0 0 1 1 2 2 3 3 2 2 0 0 0 1 1 1 1 2 2 3 3 2 0 0 0 1 1 1 1 2 2 3 3 2 2 0 0 0 1 1 1 1 1 1 1 1 1 1 1 1 1	ST 1 0 1 1 1 2 2 1 9 2:12 d Sc d 1 1 1 1 2 1 1 1 2 1 1 1 2 1 1 1 2 1 1 1 2 1 1 1 2 1 1 1 2 1 1 1 2 1 1 1 2 1 1 1 2 1 1 1 2 1 1 1 2 1 1 1 1 2 1 1 1 1 2 1 1 1 1 2 1 1 1 1 2 1 1 1 1 2 1 1 1 1 2 1 1 1 1 2 1 1 1 1 1 2 1 1 1 1 1 2 1 1 1 1 1 1 1 1 1 1 1 1 1	Blo BS 0 1 0 0 0 0 0 0 3 2 2 2 1 5 5 5 5 7 0 7 0 0 0 8 2 2 2 5 7 7 7 7 7 7 7 7 7 7 7 7 7 7 7 7	BA 0 0 1 1 0 1 1 0 0 3 c 2 ^{nt}	+/- -1 6 1 12 3 2 9 14 -1 9	2 ^{ne}	FG% 3PT% FT% 3PT% FT% IFG% 3PT% FT%	20-31 7-12 7-8 19-32 7-13 6-9 39-63 14-25 13-17	64.5% 58.3% 87.5% 59.4% 53.8% 66.7% 61.9% 56.0% 76.5%

GAME 17 #8/10 KENTUCKY 105, GEORGIA 96

NC	ад					k	(en 01/2	tucky 3/24 Col 24 South	at S onial L	ile A	ena, C	arol	l ina bia									uration: 1 ance: 18,
Contu	icky - 62		Ro	cord· 1	14-4 (4-2)											0	fficial	s: K.B.	Burde	tt Jr., Byr	on Jarrett, I	Ron Groo
entu	icky - 02		ne	FG		FT	Re	bound	is F	Fou	ls _			-	ST	Blog	cks	,		Shoot	ing By Pe	eriod
NO.	Name		Min	M-A	M-A	M-A	OR	DR T	DT F	PFI	D	"	AS '	то	51	BS	ΒА	+/-	150	FG%	11-32	34.4
2	Aaron Bradsh	iaw F	21:32	2-3	0-1	0-0	3	5	8 :	3	1 4	ŀ	0	0	0	1	0	4		3PT%	2-10	20.0
4	Tre Mitchell	F	34:01	5-8	1-1	2-2	2	3	5 :	3	3 1	3	2	2	0	2	0	-22		FT%	1-2	50
1	Justin Edward	ds G	23:01	0-1	0-0	2-2	0	2	2 :	2	1 3	2	0	1	0	0	0	-5	2 ^{ne}	FG%	14-30	46.7
12	Antonio Reev	es G	30:20	6-18	3 1-3	2-2	0	4	4 :	2	5 1	5	0	1	0	1	3	-18		3PT%	2-3	66.7
21	D.J. Wagner	G	30:13	2-10	0-1	0-0	0	0	0	1	0 4	F	3	1	3	0	3	-9		FT%	7-7	100
0	Rob Dillinghar	m	26:18	7-14	1-4	1-1	0	2	2 3	2	2 1	6	2	1	1	0	0	-10	GN	IFG%	25-62	40.3
15	Reed Sheppa	rd	14:21	1-4	1-2	0-0	0	3 :	3 (0	0 3	3	0	2	1	0	0	-11		3PT%	4-13	30.8
44	Zvonimir Ivisio	c	10:01	1-3	0-1	1-2	2	0	2 :	3	2 :	3	0	0	0	2	0	-13		FT%	8-9	88.9
33	Ugonna Onye	inso	10:13	1-1	0-0	0-0	0	1	1	1	0	2	0	0	0	0	0	-1	_	Dead	Ball Rebo	ounds: I
Tean	n						5	1 1	6		()		0								
	ls			25-6	2 4-13	8-9				17 '	4 6	2	7	8	5	~						
	n Carolina - 79		Re		16-3 (4-2)	6-9	12	21 3 Rebou			ouls	-1	Te	echn	ical		6 s::N	-17 ONE	_	Shoot	ing By Pe	eriod
NO.	n Carolina - 79 Name		Min	cord: 1 FG M-A	16-3 (4-2) 3P M-A	FT M-4	- -	Rebou	Inds TOT	FO	ouls FD	TP	Te	TO	ical ST	Foul Blo BS	S::N	ONE	1 st	FG%	13-31	41.9
NO.	Name B.J. Mack	F	Min 28:29	FG M-A 3-12	16-3 (4-2) ЗР м-а 2-5	FT M-4 0-0		Rebou DR DR 1 6	Inds TOT 7	Fo PF	FD 3	TP 8	Te AS	TO 1	cal ST 0	Foul Blc BS 0	s::N cks BA 2	ONE +/- 8	1 st	FG% 3PT%	13-31 6-12	41.9 50.0
NO. 2 30	Name B.J. Mack Collin Murray-	Boyles F	Min 28:29 29:27	cord: 1 FG M-A 3-12 2-5	16-3 (4-2) ЗР м-а 2-5 0-1	FT M-4 0-0 2-2	2	Rebou DR DR 1 6 4 5	Inds TOT 7 9	Fo PF 2 2	ouls FD 3	TP 8 6	Te AS 1 5	TO 1 2	ST 0 2	Foul Blc BS 0 3	s::N BA 2 0	ONE +/- 8 21		FG% 3PT% FT%	13-31 6-12 1-3	41.9 50.0 33.3
NO. 2 30 5	Name B.J. Mack Collin Murray- Meechie John	Boyles F ison G	Min 28:29 29:27 29:37	cord: 1 FG M-A 3-12 2-5 5-11	16-3 (4-2) ЗР м-А 2-5 0-1 2-4	FT M-4 0-0 2-2 2-2		Rebou DR DR 1 6 4 5 0 2	inds тот 7 9 2	Fr PF 2 2 3	FD 3 3	TP 8 6 14	Te AS 1 5 4	TO 1 2 2	ST 0 2 0	Foul Blc BS 0 3 1	s::N cks BA 2 0 2	+/- 8 21 9		FG% 3PT% FT% FG%	13-31 6-12	41.9 50.0 33.3 55.2
NO. 2 30 5 12	Name B.J. Mack Collin Murray- Meechie John Zachary Davis	Boyles F Ison G s G	Min 28:29 29:27 29:37 24:21	cord: 1 FG M-A 3-12 2-5 5-11 2-4	16-3 (4-2) 3P M-A 2-5 0-1 2-4 1-2	FT M-4 0-0 2-2 2-2 0-0	A () 2 2)	Rebou DR DR 1 6 4 5 0 2 1 1	Inds TOT 7 9 2 2	Fo PF 2 3 1	50015 FD 3 1 3 1	TP 8 6 14 5	Te AS 1 5 4 3	TO 1 2 2 2	ST 0 2 0 2	Foul BS 0 3 1 0	s::N BA 2 0 2 0	ONE +/- 8 21 9 12		FG% 3PT% FT% FG% 3PT%	13-31 6-12 1-3 16-29 5-12	41.9 50.0 33.3 55.2 41.7
NO. 2 30 5 12 55	Name B.J. Mack Collin Murray- Meechie John Zachary Davis Ta'lon Cooper	Boyles F Ison G s G	Min 28:29 29:27 29:37 24:21 36:31	cord: 1 FG M-A 3-12 2-5 5-11 2-4 8-11	16-3 (4-2) 3P M-A 2-5 0-1 2-4 1-2 2-4	FT M-4 0-0 2-2 2-2 0-0 2-2		Rebou DR DR 1 6 4 5 0 2 1 1 3 3	inds TOT 7 9 2 2 6	Fre PF 2 2 3 1	50015 FD 3 1 3 1 2	TP 8 14 5 20	Te AS 1 5 4 3 5	TO 1 2 2 0	ST 0 2 0 2 0	Foul BS 0 3 1 0 2	s::N BA 2 0 2 0 0 0 0	+/- 8 21 9 12 12	2 ⁿ	FG% 3PT% FT% FG% 3PT% FT%	13-31 6-12 1-3 16-29 5-12 9-11	41.9 50.0 33.3 55.2 41.7 81.8
NO. 2 30 5 12 55 33	Name B.J. Mack Collin Murray- Meechie John Zachary Davis Ta'lon Cooper Josh Gray	Boyles F Ison G s G	Min 28:29 29:27 29:37 24:21 36:31 11:14	cord: 1 FG M-A 3-12 2-5 5-11 2-4 8-11 4-6	16-3 (4-2) 3P M-A 2-5 0-1 2-4 1-2 2-4 0-0	FT M-4 0-0 2-2 2-2 0-0 2-2 1-1		Rebou DR DR 1 6 4 5 0 2 1 1 3 3 1 5	Inds TOT 7 9 2 2 6 6	Fo PF 2 2 3 1 1 2	5001s FD 3 1 3 1 2 1	TP 8 6 14 5 20 9	Te AS 1 5 4 3 5 0	TO 1 2 2 0 0	Cal 0 2 0 2 0 0	Foul BS 0 3 1 0 2 0	s::N BA 2 0 2 0 0 1	+/- 8 21 9 12 12 13	2 ⁿ	FG% 3PT% FT% FG% 3PT% FT%	13-31 6-12 1-3 16-29 5-12 9-11 29-60	41.9 50.0 33.3 55.2 41.7 81.8 48.3
NO. 2 30 5 12 55 33 1	A Carolina - 79 Name B.J. Mack Collin Murray- Meechie John Zachary Davis Tatlon Cooper Josh Gray Jacobi Wright	Boyles F Ison G s G	Min 28:29 29:27 29:37 24:21 36:31 11:14 27:16	cord: 1 FG M-A 3-12 2-5 5-11 2-4 8-11 4-6 4-8	16-3 (4-2) 3P M-A 2-5 0-1 2-4 1-2 2-4 0-0 4-7	FT M-4 0-0 2-2 2-2 0-0 2-2 1-1 2-4	1 (1) 2 (2) 2 (2) 2 (1) 1 (1) 1 (1)	Rebou DR DR 1 6 4 5 0 2 1 1 3 3 1 5 0 2	Inds TOT 7 9 2 2 6 6 6 2	Free PFF 2 2 3 1 1 1 2 1	Duls FD 3 1 3 1 2 1 2	TP 8 6 14 5 20 9 14	Te AS 1 5 4 3 5 0 1	TO 1 2 2 2 0 0 0	Cal ST 0 2 0 2 0 1	Foul BS 0 3 1 0 2 0 0	s::N BA 2 0 2 0 1 1	+/- 8 21 9 12 12 13 16	2 ⁿ	FG% 3PT% FT% 3PT% FG% 3PT% 3PT%	13-31 6-12 1-3 16-29 5-12 9-11 29-60 11-24	41.9 50.0 33.3 55.2 41.7 81.8 48.3 45.8
NO. 2 30 5 12 55 33 1 4	A Carolina - 79 Name B.J. Mack Collin Murray- Meechie John Zachary Davis Ta'lon Cooper Josh Gray Jacobi Wright Stephen Clark	Boyles F Ison G s G	Min 28:29 29:27 29:37 24:21 36:31 11:14 27:16 08:11	cord: 1 FG M-A 3-12 2-5 5-11 2-4 8-11 4-6 4-8 1-2	16-3 (4-2) 3P M-A 2-5 0-1 2-4 1-2 2-4 0-0 4-7 0-0	FT M-4 0-0 2-2 2-2 0-0 2-2 1-1 2-4 1-3	1 (0) 22 22 10 11 4	Rebou DR DR 1 6 4 5 0 2 1 1 3 3 1 5 0 2 0 2 0 0	Inds TOT 7 9 2 2 6 6 6 2 0	Free PPP 2 2 2 3 1 1 2 1 2 1 2 1 2 1 1 2 1 1 2 1	50015 FD 3 1 3 1 2 1 2 3	TP 8 6 14 5 20 9 14 3	Te AS 1 5 4 3 5 0 1 1	TO 1 2 2 2 0 0 0 0 0	Cal ST 0 2 0 2 0 0 1 0	Foul BIC BS 0 3 1 0 2 0 0 0 0 0	s::N BA 2 0 2 0 1 1 0	+/- 8 21 9 12 12 13 16 -9	2 ⁿ	FG% 3PT% FT% 4 FG% 3PT% FT% 3PT% FT%	13-31 6-12 1-3 16-29 5-12 9-11 29-60 11-24 10-14	41.9 50.0 33.3 55.2 41.7 81.8 48.3 45.8 71.4
NO. 2 30 5 12 55 33 1 4 15	Name B.J. Mack Collin Murray- Meechie John Zachary Davis Ta'lon Cooper Josh Gray Jacobi Wright Stephen Clark Morris Ugusul	Boyles F Ison G s G	Min 28:29 29:27 29:37 24:21 36:31 11:14 27:16	cord: 1 FG M-A 3-12 2-5 5-11 2-4 8-11 4-6 4-8	16-3 (4-2) 3P M-A 2-5 0-1 2-4 1-2 2-4 0-0 4-7	FT M-4 0-0 2-2 2-2 0-0 2-2 1-1 2-4	1 (0) 2 (2) 2 (2) 2 (2) 2 (2) 1 (1) 4 (3) 2 (1) 4 (1) 3 (1) 2 (1) 4 (1) 3 (1) 2 (1) 4 (1) 3 (1) 2 (1) 4 (1) 3 (1) 2 (1) 4 (1)	Rebou DR DR 1 6 4 5 0 2 1 1 3 3 1 5 0 2 0 0 0 0 0 0	Inds TOT 7 9 2 2 6 6 6 2 0 0	Free PFF 2 2 3 1 1 1 2 1	Duls FD 3 1 3 1 2 1 2	TP 8 6 14 5 20 9 14 3 0	Te AS 1 5 4 3 5 0 1	TO 1 2 2 0 0 0 0 0 0	Cal ST 0 2 0 2 0 1	Foul BS 0 3 1 0 2 0 0	s::N BA 2 0 2 0 1 1	+/- 8 21 9 12 12 13 16	2 ⁿ	FG% 3PT% FT% 4 FG% 3PT% FT% 3PT% FT%	13-31 6-12 1-3 16-29 5-12 9-11 29-60 11-24	41.9 50.0 33.3 55.2 41.7 81.8 48.3 45.8 71.4
NO. 2 30 5 12 55 33 1 4 15 Tean	Name B.J. Mack Collin Murray- Meechie John Zachary Davis Ta'lon Cooper Josh Gray Jacobi Wright Stephen Clark Morris Ugusul m	Boyles F Ison G s G	Min 28:29 29:27 29:37 24:21 36:31 11:14 27:16 08:11	cord: 1 FG M-A 3-12 2-5 5-11 2-4 8-11 4-6 4-8 1-2 0-1	16-3 (4-2) 3P M-A 2-5 0-1 2-4 1-2 2-4 1-2 2-4 0-0 4-7 0-0 0-1	FT M-4 0-0 2-2 2-2 0-0 2-2 1-1 2-4 1-5 0-0	1 0 2 2 0 2 1 1 4 3 0 1	Rebot DR DR 1 6 4 5 0 2 1 1 3 3 1 5 0 2 0 0 0 0 0 0 2 0	Inds TOT 7 9 2 2 6 6 6 2 0 0 0 2	Free PPP 2 2 2 3 1 1 2 1 2 0 0	Duls FD 3 1 3 1 2 1 2 3 1 2 3 1	TP 8 6 14 5 20 9 14 3 0 0	Te AS 1 5 4 3 5 0 1 1 0	TO 1 2 2 2 0 0 0 0 0 0 0 2	Cal ST 0 2 0 2 0 1 0 0 1 0 0 1	Foul Bic BS 0 3 1 0 2 0 0 0 0 0 0	s::N BA 2 0 2 0 0 1 1 0 0 0 1	ONE */- 8 21 9 12 12 13 16 -9 3	2 ⁿ	FG% 3PT% FT% 4 FG% 3PT% FT% 3PT% FT%	13-31 6-12 1-3 16-29 5-12 9-11 29-60 11-24 10-14	41.9 50.0 33.3 55.2 41.7 81.8 48.3 45.8 71.4
NO. 2 30 5 12 55 33 1 4 15	Name B.J. Mack Collin Murray- Meechie John Zachary Davis Ta'lon Cooper Josh Gray Jacobi Wright Stephen Clark Morris Ugusul m	Boyles F Ison G s G	Min 28:29 29:27 29:37 24:21 36:31 11:14 27:16 08:11	cord: 1 FG M-A 3-12 2-5 5-11 2-4 8-11 4-6 4-8 1-2	16-3 (4-2) 3P M-A 2-5 0-1 2-4 1-2 2-4 1-2 2-4 0-0 4-7 0-0 0-1	FT M-4 0-0 2-2 2-2 0-0 2-2 1-1 2-4 1-5 0-0	1 0 2 2 0 2 1 1 4 3 0 1	Rebou DR DR 1 6 4 5 0 2 1 1 3 3 1 5 0 2 0 0 0 0 0 0	Inds TOT 7 9 2 2 6 6 6 2 0 0 0 2	Free PPP 2 2 2 3 1 1 2 1 2 0 0	50015 FD 3 1 3 1 2 1 2 3	TP 8 6 14 5 20 9 14 3 0	AS 1 5 4 3 5 0 1 1 0 20	TO 1 2 2 2 0 0 0 0 0 0 0 2 9	Cal 0 2 0 2 0 1 0 5	Foul BIC BS 0 3 1 0 2 0 0 0 0 0 0 0 0	s::N bcks BA 2 0 2 0 0 1 1 0 0 6	+/- 8 21 9 12 12 13 16 -9 3	2 ⁿ	FG% 3PT% FT% 4 FG% 3PT% FT% 3PT% FT%	13-31 6-12 1-3 16-29 5-12 9-11 29-60 11-24 10-14	41.9 50.0 33.3 55.2 41.7 81.8 48.3 45.8 71.4
NO. 2 30 5 12 55 33 1 4 15 Tean	Name B.J. Mack Collin Murray- Meechie John Zachary Davis Ta'lon Cooper Josh Gray Jacobi Wright Stephen Clark Morris Ugusul m	Boyles F Ison G s G G	Min 28:29 29:27 24:21 36:31 11:14 27:16 08:11 04:54	cord: 1 FG M-A 3-12 2-5 5-11 2-4 8-11 4-6 4-8 1-2 0-1	16-3 (4-2) 3P M-A 2-5 0-1 2-4 1-2 2-4 1-2 2-4 0-0 4-7 0-0 0-1	FT M-4 0-0 2-2 2-2 0-0 2-2 1-1 2-4 1-5 0-0	1 0 2 2 0 2 1 1 4 3 0 1	Rebot DR DR 1 6 4 5 0 2 1 1 3 3 1 5 0 2 0 0 0 0 0 0 2 0	Inds TOT 7 9 2 2 6 6 6 2 0 0 0 2	Free PPP 2 2 2 3 1 1 2 1 2 0 0	Duls FD 3 1 3 1 2 1 2 3 1 2 3 1	TP 8 6 14 5 20 9 14 3 0 0	AS 1 5 4 3 5 0 1 1 0 20	TO 1 2 2 2 0 0 0 0 0 0 0 2 9	Cal 0 2 0 2 0 1 0 5	Foul BIC BS 0 3 1 0 2 0 0 0 0 0 0 0 0	s::N bcks BA 2 0 2 0 0 1 1 0 0 6	ONE */- 8 21 9 12 12 13 16 -9 3	2 ⁿ	FG% 3PT% FT% 4 FG% 3PT% FT% 3PT% FT%	13-31 6-12 1-3 16-29 5-12 9-11 29-60 11-24 10-14	41.9 50.0 33.3 55.2 41.7 81.8 48.3 45.8 71.4
NO. 2 30 5 55 33 1 4 15 Tean Tota	Name B.J. Mack Colin Murray- Meechie John Zachary Davis Ta'lon Cooper Josh Gray Jacobi Wright Stephen Clark Morris Ugusul n	Boyles F Ison G s G k KEN	Min 28:29 29:27 29:37 24:21 36:31 11:14 27:16 08:11 04:54	cord: 1 FG M-A 2-5 5-11 2-4 8-11 4-6 4-8 1-2 0-1 29-60	I6-3 (4-2) 3P M-A 2-5 0-1 2-4 1-2 2-4 0-0 4-7 0-0 0-1 0 11-24 0) 11-24	FT M-4 0-0 2-2 2-2 2-2 0-0 2-2 2-2 1-1 2-4 1-3 0-0 10-1	1 0 2 2 0 2 1 1 4 3 0 1	Rebou or or or or or or or or or or or or or or or or	unds TOT 7 9 2 2 6 6 2 0 0 2 36 USC	Fr PF 2 2 3 1 1 2 1 2 1 1 2 0 1 1 2 0 1 1 2 0 1 1 2 0 1 1 2 0 1 1 2 0 1 1 1 2 1 1 1 2 2 2 3 1 1 2 2 2 3 1 1 2 2 3 1 1 2 2 2 3 1 1 2 2 2 3 1 1 2 2 2 3 1 1 2 2 2 3 1 1 2 2 2 3 1 1 2 2 2 3 1 1 2 2 2 3 1 1 2 2 2 3 1 1 2 2 2 3 1 2 2 2 2 2 2 2 2 2 2 2 2 2	Duls FD 3 1 3 1 2 1 2 3 1 2 3 1	TP 8 6 14 5 20 9 14 3 0 0 79	Te AS 1 5 4 3 5 0 1 1 0 20 Te	TO 1 2 2 0 0 0 0 0 0 0 2 9 schn	Cal ST 0 2 0 2 0 1 0 0 1 0 5 cal	Foul Bid BS 0 3 1 0 2 0 0 0 0 0 0 0 5 Foul	s::N ocks BA 2 0 2 0 0 1 1 0 0 0 5 ::N	+/- 8 21 9 12 12 13 16 -9 3	2 ⁿ	FG% 3PT% FT% 4 FG% 3PT% FT% 3PT% FT%	13-31 6-12 1-3 16-29 5-12 9-11 29-60 11-24 10-14	41.9 50.0 33.3 55.2 41.7 81.8 48.3 45.8 71.4
NO. 2 30 5 12 55 33 1 4 15 Tean Tota Bigg	n Carolina - 79 Name B.J. Mack Collin Murray- Meechie John Zachary Davis Ta'lon Cooper Jacobi Wright Stephen Clark Morris Ugusul m Is Is Iset lead	Boyles F Ison G S G K K <u>KEN</u> 5 (1 st 9:42) 2(Min 28:29 29:27 29:37 24:21 36:31 11:14 27:16 08:11 04:54 USC 0(2 nd 6:	cord: 11 FG M-A 3-12 2-5 5-11 2-4 8-11 4-6 4-8 1-2 0-1 29-60	16-3 (4-2) 3P M-A 2-5 0-1 2-4 1-2 2-4 1-2 2-4 0-0 4-7 0-0 0-1 0-1 11-24 Points 1 Turnove	FT M-4 0-0 2-2 2-2 2-2 0-0 2-2 2-2 1-1 2-4 1-3 0-0 (10-1	1 0 2 2 0 2 1 1 4 3 0 1	Rebot DR DR 1 6 4 5 0 2 1 1 1 1 1 1 1 1 1 1 1 5 0 2 0 0 2 0 12 24 KEN 10	unds ToT 7 9 2 6 6 2 0 0 2 36 USC 12	Fr PF 2 2 3 1 1 2 1 2 1 1 2 0 1 1 2 0 1 1 2 0 1 1 2 0 1 1 2 0 1 1 2 0 1 1 1 2 1 1 1 2 2 2 3 1 1 2 2 2 3 1 1 2 2 3 1 1 2 2 2 3 1 1 2 2 2 3 1 1 2 2 2 3 1 1 2 2 2 3 1 1 2 2 2 3 1 1 2 2 2 3 1 1 2 2 2 3 1 1 2 2 2 3 1 1 2 2 2 3 1 2 2 2 2 2 2 2 2 2 2 2 2 2	FD 3 1 3 1 2 1 2 3 1 1 2 3 1	TP 8 6 14 5 20 9 14 3 0 0 79 d b	Te AS 1 5 4 3 5 0 1 1 0 20 Te	TO 1 2 2 0 0 0 0 0 0 0 2 9 schn	cal ST 0 2 0 2 0 1 0 0 1 5 cal Sco	Foul Bid BS 0 3 1 0 2 0 0 0 0 0 0 0 5 Foul	s::N ocks BA 2 0 2 0 0 1 1 0 0 0 5 ::N	+/- 8 21 9 12 12 13 16 -9 3	2 ⁿ	FG% 3PT% FT% 4 FG% 3PT% FT% 3PT% FT%	13-31 6-12 1-3 16-29 5-12 9-11 29-60 11-24 10-14	41.9 50.0 33.3 55.2 41.7 81.8 48.3 45.8 71.4
NO. 2 30 5 55 33 1 4 15 Tean Tota Bigg	Name B.J. Mack Colin Murray Meechie John Zachary Davis Ta'hon Cooper Josh Gray Jacobi Wright Stephen Clat Stephen Clat Name Is set lead Scoring Run	Boyles F ison G s G K K 5 (1 st 9:42) 20 6(1 st 9:42) 80	Min 28:29 29:27 29:37 24:21 36:31 11:14 27:16 08:11 04:54 USC 0(2 nd 6:	cord: 11 FG M-A 3-12 2-5 5-11 2-4 8-11 4-6 4-8 1-2 0-1 29-60	16-3 (4-2) 3P M-A 2-5 0-1 2-4 1-2 2-4 1-2 2-4 0-0 4-7 0-0 0-1 0-1 11-24 Points I Turnovy Paint	FT M-4 0-0 2-2 2-2 2-2 2-2 2-2 2-2 2-2 2-2 2-2	1 4 2 2 2 2 1 4 3 0 14 1	Rebot DR DR 1 6 4 5 0 2 1 1 1 1 1 1 1 1 1 1 1 5 0 2 0 0 2 0 12 24 10 26	Inds Tot 7 9 2 2 6 6 6 2 2 6 6 6 2 0 0 2 3 6 0 2 2 3 6 12 2 2 2	Fr PF 2 2 3 1 1 2 1 2 1 1 2 0 1 1 2 0 1 1 2 0 1 1 2 0 1 1 2 0 1 1 2 0 1 1 1 2 1 1 1 2 2 2 3 1 1 2 2 2 3 1 1 2 2 3 1 1 2 2 2 3 1 1 2 2 2 3 1 1 2 2 2 3 1 1 2 2 2 3 1 1 2 2 2 3 1 1 2 2 2 3 1 1 2 2 2 3 1 1 2 2 2 3 1 1 2 2 2 3 1 2 2 2 2 2 2 2 2 2 2 2 2 2	FD 3 1 3 1 2 1 2 3 1 1 2 3 1	TP 8 6 14 5 20 9 14 3 0 0 79 d b	Te AS 1 5 4 3 5 0 1 1 1 0 20 Te y Pe	TO 1 2 2 0 0 0 0 0 0 2 9 9 echn	cal ST 0 2 0 2 0 1 0 0 1 5 cal Sco	Foul Blc BS 0 3 1 0 2 0 0 0 0 6 Foul Foul	s::N ocks BA 2 0 2 0 0 1 1 0 0 0 5 ::N	+/- 8 21 9 12 12 13 16 -9 3	2 ⁿ	FG% 3PT% FT% 4 FG% 3PT% FT% 3PT% FT%	13-31 6-12 1-3 16-29 5-12 9-11 29-60 11-24 10-14	41.9 50.0 33.3 55.2 41.7 81.8 48.3 45.8 71.4
NO. 2 30 5 55 33 1 4 15 Tean Tota Bigg Best Lead	n Carolina - 79 Name B.J. Mack Collin Murray- Meechie John Zachary Davis Ta'lon Cooper Jacobi Wright Stephen Clark Morris Ugusul m Is Is Iset lead	Boyles F Ison G S G K K <u>KEN</u> 5 (1 st 9:42) 2(Min 28:29 29:27 29:37 24:21 36:31 11:14 27:16 08:11 04:54 USC 0(2 nd 6:	cord: 11 FG M-A 3-12 2-5 5-11 2-4 8-11 4-6 4-8 1-2 0-1 29-60	16-3 (4-2) 3P M-A 2-5 0-1 2-4 1-2 2-4 1-2 2-4 0-0 4-7 0-0 0-1 0-1 11-24 Points 1 Turnove	FT M	1 4 2 2 2 2 1 4 3 0 14 1	Rebot DR DR 1 6 4 5 0 2 1 1 1 1 1 1 1 1 1 1 1 5 0 2 0 0 2 0 12 24 KEN 10	unds ToT 7 9 2 2 6 6 2 0 0 2 36 USC 12	Fr PF 2 2 3 1 1 2 1 2 1 1 2 0 1 1 2 0 1 1 2 0 1 1 2 0 1 1 2 0 1 1 2 0 1 1 1 2 1 1 1 2 2 2 3 1 1 2 2 2 3 1 1 2 2 3 1 1 2 2 2 3 1 1 2 2 2 3 1 1 2 2 2 3 1 1 2 2 2 3 1 1 2 2 2 3 1 1 2 2 2 3 1 1 2 2 2 3 1 1 2 2 2 3 1 1 2 2 2 3 1 2 2 2 2 2 2 2 2 2 2 2 2 2	FD 3 1 2 1 2 3 1 2 3 1 2 3 1 2 3 1 2 3 1 2 3 1 2 3 1 2 3 1 2 3 1 2 3 1	TP 8 6 14 5 20 9 14 3 0 0 79 d b	AS 1 5 4 3 5 0 1 1 0 20 Te y Pe	TO 1 2 2 2 0 0 0 0 0 0 0 0 0 0 0 0 0	cal ST 0 2 0 2 0 1 0 0 1 5 cal Sco	Foul Bic BS 0 3 1 0 2 0 0 0 0 0 0 0 0 0 0 5 Foul	s::N ocks BA 2 0 2 0 0 1 1 0 0 0 5 ::N	+/- 8 21 9 12 12 13 16 -9 3	2 ⁿ	FG% 3PT% FT% 4 FG% 3PT% FT% 3PT% FT%	13-31 6-12 1-3 16-29 5-12 9-11 29-60 11-24 10-14	41.9 50.0 33.3 55.2 41.7 81.8 48.3 45.8 71.4

GAME 19 #6/6 Kentucky 63, Akransas 57

NC	ал					Ke	al Basi entuo Bud W 2023-	cky a	at A Vrena	rka , Fay	nsa: ettevil	s				Offici	als: Ch	uck Jones, Joe	Game Du Attenda	me: 5:00 PM iration: 2:11 ince: 19,200 atrick Evans
Kentu	cky - 63	Re	cord: 15	-4 (5-2))															
			FG	3P	FT	Re	bour	nds	Fo	uls	ΤР	AS	то	ST	Blo	cks	+/-	Shooti	ng By Pe	eriod
NO.	Name	Min	M-A	M-A	M-A	OR	DR	тот	PF	FD	11	AD	10	31	BS	BA	+/-	1 st FG%	9-31	29.0%
2	Aaron Bradshaw F		0-1	0-0	0-0	1	2	3	3	1	0	1	0	0	0	1	-2	3PT%	2-9	22.2%
4	Tre Mitchell F	33:20	3-10	3-6	1-2	1	10	11	3	4	10	2	1	2	1	2	8	FT%	4-6	66.7%
3	Adou Thiero G	12:14	0-5	0-0	1-2	3	3	6	3	2	1	0	0	0	1	1	-7	2 nd FG%	14-32	43.8%
12	Antonio Reeves G	36:35	9-20	4-8	2-3	0	4	4	2	2	24	1	3	2	0	1	9	3PT%	7-11	63.6%
21	D.J. Wagner G	34:34	3-10	0-2	2-2	0	1	1	2	4	8	з	2	0	0	3	2	FT%	4-6	66.7%
15	Reed Sheppard	34:43	5-12	2-3	2-3	0	4	4	2	2	14	5	1	4	1	1	5	GM FG%	23-63	36.5%
1	Justin Edwards	08:53	0-1	0-0	0-0	0	1	1	1	0	0	1	1	0	0	0	3	3PT%	9-20	45.0%
33	Ugonna Onyenso	25:27	3-4	0-1	0-0	2	2	4	3	0	6	0	1	0	3	0	14	FT%	8-12	66.7%
44	Zvonimir Ivisic	02:43	0-0	0-0	0-0	0	2	2	0	0	0	0	0	0	0	0	-2	Dead	Ball Rebo	ounds: 3, 0
Tean	ı					1	2	3			0		0		•					
Tota	ls		23-63	9-20	8-12	8	31	39	19	15	63	13	9	8	6	9	6			
Arkan	sas - 57	Re	cord: 10 FG	-10 (1- 3P	6) FT	Be	ebou	nds	Fo	uls	_				Blo	cks		Shooti	ng By Pe	eriod
NO.	Name	Min	M-A	M-A	M-A	OR	DR	тот	PF	FD	ΤР	AS	то	ST	BS	BA	+/-	1st FG%	9-31	29.0%
8	Chandler Lawson F	25:07	2-5	1-2	0-0	0	7	7	3	1	5	2	1	0	2	0	0	3PT%	2-10	20.0%
11	Jalen Graham F	17:51	4-7	0-0	0-0	0	2	2	4	1	8	0	2	1	1	2	3	FT%	6-9	66.7%
0	Khalif Battle G	34:22	3-10	2-6	3-4	1	4	5	2	3	11	2	1	1	1	1	-11	2nd FG%	11-29	37.9%
3	El Ellis G	32:22	3-10	1																
12	Tramon Mark G			1-2	0-0	0	3	3	1	1	7	2	5	0	1	3	-10	- 3PT%	2-9	22.2%
15		37:48	5-17	1-2 0-4	0-0 1-2	0 1	3 7											3PT% FT%	2-9 7-9	22.2% 77.8%
	Makhi Mitchell	37:48 32:09	5-17 2-5	. –				3	1	1	7	1	5	0	1	3	-10			
24	Makhi Mitchell Jeremiah Davenport			0-4	1-2	1	7	3 8	1 2	1 6	7 11	1 3	5 3	0 2	1 0	3 0	-10 -6	FT%	7-9	77.8%
24 6		32:09	2-5	0-4 0-0	1-2 8-10	1 4	7 9	3 8 13	1 2 0	1 6 6	7 11 12	1 3 1	5 3 1	0 2 1	1 0 4	3 0 0	-10 -6 -9	FT% GM FG%	7-9 20-60	77.8% 33.3%
6	Jeremiah Davenport	32:09 13:14	2-5 0-2	0-4 0-0 0-2	1-2 8-10 1-2	1 4 0	7 9 0	3 8 13 0	1 2 0 0	1 6 6 1	7 11 12 1	1 3 1 0	5 3 1 0	0 2 1 0	1 0 4 0	3 0 0	-10 -6 -9 -4	FT% GM FG% 3PT% FT%	7-9 20-60 4-19 13-18	77.8% 33.3% 21.1%
6	Jeremiah Davenport Layden Blocker Joseph Pinion	32:09 13:14 05:27	2-5 0-2 1-3	0-4 0-0 0-2 0-2	1-2 8-10 1-2 0-0	1 4 0 0	7 9 0	3 8 13 0	1 2 0 0 3	1 6 1 0	7 11 12 1 2	1 3 1 0 0	5 3 1 0	0 2 1 0	1 0 4 0	3 0 0 0	-10 -6 -9 -4 7	FT% GM FG% 3PT% FT%	7-9 20-60 4-19 13-18	77.8% 33.3% 21.1% 72.2%
6 5	Jeremiah Davenport Layden Blocker Joseph Pinion	32:09 13:14 05:27	2-5 0-2 1-3	0-4 0-0 0-2 0-2 0-1	1-2 8-10 1-2 0-0	1 4 0 0 0 5	7 9 0 0 0	3 8 13 0 0 0	1 2 0 0 3	1 6 1 0	7 11 12 1 2 0	1 3 1 0 0	5 3 1 0 0	0 2 1 0	1 0 4 0	3 0 0 0	-10 -6 -9 -4 7	FT% GM FG% 3PT% FT%	7-9 20-60 4-19 13-18	77.8% 33.3% 21.1% 72.2%
6 5 Tean	Jeremiah Davenport Layden Blocker Joseph Pinion	32:09 13:14 05:27	2-5 0-2 1-3 0-1	0-4 0-0 0-2 0-2 0-1	1-2 8-10 1-2 0-0 0-0	1 4 0 0 0 5	7 9 0 0 0	3 8 13 0 0 0 0 6	1 2 0 3 0	1 6 6 1 0 0	7 11 12 1 2 0 0	1 3 1 0 0 0 9	5 3 1 0 0 0 0 13	0 2 1 0 0 0 5	1 0 4 0 0 0 9	3 0 0 0 0 0 0	-10 -6 -9 -4 7 0	FT% GM FG% 3PT% FT%	7-9 20-60 4-19 13-18	77.8% 33.3% 21.1% 72.2%
6 5 Tean	Jeremiah Davenport Layden Blocker Joseph Pinion	32:09 13:14 05:27	2-5 0-2 1-3 0-1 20-60	0-4 0-0 0-2 0-2 0-1 4-19	1-2 8-10 1-2 0-0 0-0 13-18	1 4 0 0 0 5	7 9 0 0 1 33	3 8 13 0 0 0 6 44	1 2 0 3 0 15	1 6 1 0 0	7 11 12 1 2 0 57	1 3 1 0 0 0 9 Te	5 3 1 0 0 0 0 13	0 2 1 0 0 0 5 ical	1 0 4 0 0 9 Foul	3 0 0 0 0 0 0 0 8	-10 -6 -9 -4 7 0 -6	FT% GM FG% 3PT% FT%	7-9 20-60 4-19 13-18	77.8% 33.3% 21.1% 72.2%
6 5 Tean Tota	Jeremiah Davenport Layden Blocker Joseph Pinion Is KY	32:09 13:14 05:27 01:40	2-5 0-2 1-3 0-1 20-60	0-4 0-0 0-2 0-2 0-1 4-19	1-2 8-10 1-2 0-0 0-0 13-18	1 4 0 0 0 5	7 9 0 0 1 33	3 8 13 0 0 0 6 44	1 2 0 3 0 15	1 6 1 0 0	7 11 12 1 2 0 57	1 3 1 0 0 9 9 Te	5 3 1 0 0 0 13 chn	0 2 1 0 0 5 ical	1 0 4 0 0 9 Foul	3 0 0 0 0 0 6 (s::N	-10 -6 -9 -4 7 0 -6	FT% GM FG% 3PT% FT%	7-9 20-60 4-19 13-18	77.8% 33.3% 21.1% 72.2%
6 5 Tean Tota Bigg	Jeremiah Davenport Layden Blocker Joseph Pinion Is Is KY est lead 10 (2 nd 0:39)	32:09 13:14 05:27 01:40 ARI 10 (1 st 9	2-5 0-2 1-3 0-1 20-60	0-4 0-0 0-2 0-2 0-1 4-19	1-2 8-10 1-2 0-0 0-0 13-18	1 4 0 0 0 5	7 9 0 0 1 33	3 8 13 0 0 0 6 44	1 2 0 3 0 15	1 6 1 0 0	7 11 12 1 2 0 57	1 3 1 0 0 0 9 Te	5 3 1 0 0 0 0 13	0 2 1 0 0 5 ical	1 0 4 0 0 9 Foul	3 0 0 0 0 0 6 (s::N	-10 -6 -9 -4 7 0 -6	FT% GM FG% 3PT% FT%	7-9 20-60 4-19 13-18	77.8% 33.3% 21.1% 72.2%
6 5 Tean Tota Bigg Best	Jeremiah Davenport Layden Blocker Joseph Pinion Is Is KY est lead 10 (2 nd 0:39)	32:09 13:14 05:27 01:40	2-5 0-2 1-3 0-1 20-60	0-4 0-0 0-2 0-2 0-1 4-19 Points Turno Paint	1-2 8-10 1-2 0-0 0-0 13-18	1 4 0 0 5 11	7 9 0 0 1 33 KY 12 28	3 8 13 0 0 0 6 44	1 2 0 3 0 15	1 6 6 1 0 0 19	7 11 12 1 2 0 57	1 3 1 0 0 9 9 Te	5 3 1 0 0 0 13 chn	0 2 1 0 0 5 ical d Sc d	1 0 4 0 0 9 Foul	3 0 0 0 0 0 6 (s::N	-10 -6 -9 -4 7 0 -6	FT% GM FG% 3PT% FT%	7-9 20-60 4-19 13-18	77.8% 33.3% 21.1% 72.2%
6 5 Tean Tota Bigg Best Lead	Jeremiah Davenport Layden Blocker Joseph Pinion Is Is Scoring Run 8(2 nd 1:27)	32:09 13:14 05:27 01:40 ARI 10 (1 st 9	2-5 0-2 1-3 0-1 20-60	0-4 0-0 0-2 0-2 0-1 4-19 Points Turno Paint	1-2 8-10 1-2 0-0 0-0 13-18 s from vers d Cha	1 4 0 0 5 11	7 9 0 0 1 33 KY 12 28	3 8 13 0 0 0 6 44 44	1 2 0 3 0 15 8 K 5 0 0 0	1 6 1 0 0 19	7 11 12 1 2 0 0 57	1 3 1 0 0 9 7 6 by P 1st	5 3 1 0 0 0 13 echn erio	0 2 1 0 0 5 ical d So d 9	1 0 4 0 0 9 Foul corin TOT	3 0 0 0 0 0 6 (s::N	-10 -6 -9 -4 7 0 -6	FT% GM FG% 3PT% FT%	7-9 20-60 4-19 13-18	77.8% 33.3% 21.1% 72.2%

GAME 20 Florida 94, #10/8 Kentucky 91 ot

NC						Of	FI 01/3	Baske orida 1/24 R 2023-24	a at l	Ken	tuc Lexin	ky Igton	nal				01	ficials	: Don	Daly, Keith	Game Du Attenda	me: 8:00 PM ration: 2:20 mce: 20,068 ony Chiazza
Florie	ia - 94		Re	cord: 15	5-6 (5-3)														_			
				FG	3P	FT	Re	bou	nds	Fo	uls	ΤР	AS	то	ST	Blo	cks	+/-		Shootin	ng By Pe	eriod
NO.	Name		Min	M-A	M-A	M-A	OR	DR	тот	PF			A3	10	51	BS	BA	+/-	1 ^s	FG%	12-33	36.4%
4	Tyrese Samuel	F	35:14	9-21	0-2	4-5	4	9	13	1	3	22	1	0	1	4	6	4		3PT%	5-11	45.5%
3	Micah Handlogten	С	23:14	2-4	0-0	1-2	4	2	6	1	1	5	1	2	1	0	1	4		FT%	7-9	77.8%
0	Zyon Pullin	G	41:28	6-14	1-1	8-9	0	7	7	1	6	21	7	2	2	0	3	6	2 ⁿ	d FG%	18-39	46.2%
1	Walter Clayton Jr.	G	33:12	7-14	7-13	2-2	0	2	2	3	1	23	0	3	1	1	1	6		3PT%	6-14	42.9%
5	Will Richard	G	28:59	3-9	2-7	1-2	0	6	6	3	1	9	3	2	0	1	0	-3		FT%	6-7	85.7%
2	Riley Kugel		30:49	3-11	2-4	0-0	1	2	3	3	0	8	4	0	0	0	1	5	:0	TFG%	2-6	33.3%
10	Thomas Haugh		09:25	0-1	0-1	0-0	0	3	3	2	1	0	1	0	1	0	0	1		3PT%	1-3	33.3%
21	Alex Condon		19:07	1-2	0-0	2-2	1	1	2	3	1	4	0	0	0	0	1	-5		FT%	5-6	83.3%
11	Denzel Aberdeen		03:32	1-2	0-0	0-0	0	0	0	0	0	2	0	0	0	0	1	-3	GI	IFG%	32-78	41.0%
Tear	n						7	1	8			0		0						3PT%	12-28	42.9%
Tota	ls			32-78	12-28	18-22	17	33	50	17	14	94	17	9	6	6	14	3		FT%	18-22	81.8%
													Те	chni	cal I	Foul	s::N	DNE		Dead	Ball Hebo	unds: 0, 0
Centu	icky - 91		Re	cord: 15	5-5 (5-3) 3P	FT	Re	bou	nds	Fo	uls					Foul						
	icky - 91 Name		Re Min			FT M-A		boui		Fo		TP	Te AS	chni TO				-+/-			ng By Pe 16-35	
		F		FG	3P							TP			_	Blo	cks			Shootin	ng By Pe	eriod
NO.	Name	F	Min	FG M-A	3P M-A	M-A	OR	DR	тот	PF	FD		AS	то	ST	Blo	CKS BA	+/-		Shootin FG%	1 g By Pe 16-35	45.7%
NO. 4	Name Tre Mitchell		Min 37:59	FG M-A 2-10	3P M-A 0-5	M-A 1-2	0R	DR 7	тот 9	PF 3	FD 4	5	AS 3	TO	ST	Blo BS	cks BA	+/- -6	1 ^s	Shootin FG% 3PT%	16-35 6-11	45.7% 54.5% 75%
NO. 4 33	Name Tre Mitchell Ugonna Onyenso Adou Thiero	F	Min 37:59 33:27	FG M-A 2-10 4-11	3P M-A 0-5 0-0	M-A 1-2 5-6	0R 2 9	DR 7 7	тот 9 16	РF 3 0	FD 4 3	5 13	AS 3 0	TO 1 0 0	ST 1 2	Blo BS 1 8	cks BA 1	+/- -6 -5	1 ^s	Shootin FG% 3PT% FT% d FG%	ng By Pe 16-35 6-11 3-4 17-35	45.7% 54.5% 75% 48.6%
NO. 4 33 3	Name Tre Mitchell Ugonna Onyenso Adou Thiero Antonio Reeves	F	Min 37:59 33:27 15:17	FG M-A 2-10 4-11 3-4	3P M-A 0-5 0-0 1-1	M-A 1-2 5-6 0-1	0R 2 9	DR 7 7 1	тот 9 16 2	PF 3 0 2	FD 4 3 1	5 13 7	AS 3 0 1	TO 1 0	ST 1 2 1	Blo BS 1 8 1	cks BA 1 1 1	+/- -6 -5 0	1 ^s	Shootin FG% 3PT% FT%	ng By Pe 16-35 6-11 3-4	45.7% 54.5% 75%
NO. 4 33 3 12	Name Tre Mitchell Ugonna Onyenso Adou Thiero Antonio Reeves	F G G	Min 37:59 33:27 15:17 37:16	FG M-A 2-10 4-11 3-4 7-15	3P M-A 0-5 0-0 1-1 3-5	M-A 1-2 5-6 0-1 2-2	0R 2 9 1 0	DR 7 7 1 4	тот 9 16 2 4	PF 3 0 2 4	FD 4 3 1 2	5 13 7 19	AS 3 0 1 3	TO 1 0 3	ST 1 2 1	Blo BS 1 8 1 0	cks BA 1 1 1 2	+/- -6 -5 0 -2	1 ^s 2 ⁿ	Shootin FG% 3PT% FT% d FG% 3PT% FT%	ng By Pe 16-35 6-11 3-4 17-35 3-11 6-9	riod 45.7% 54.5% 75% 48.6% 27.3% 66.7%
NO. 4 33 3 12 15	Name Tre Mitchell Ugonna Onyenso Adou Thiero Antonio Reeves Reed Sheppard	F G G	Min 37:59 33:27 15:17 37:16 45:00	FG M-A 2-10 4-11 3-4 7-15 10-18	3P M-A 0-5 0-0 1-1 3-5 3-7	M-A 1-2 5-6 0-1 2-2 1-2	0R 2 9 1 0	DR 7 7 1 4 7	16 2 4 8	PF 3 0 2 4 2	FD 4 3 1 2 3	5 13 7 19 24	AS 3 0 1 3 6	TO 1 0 3 3	ST 1 2 1 1 1	Blo BS 1 8 1 0 2	cks BA 1 1 1 2 1	+/- -6 -5 0 -2 -3	1 ^s 2 ⁿ	Shootin FG% 3PT% FT% d FG% 3PT%	ng By Pe 16-35 6-11 3-4 17-35 3-11	eriod 45.7% 54.5% 75% 48.6% 27.3%
NO. 4 33 3 12 15 0	Name Tre Mitchell Ugonna Onyenso Adou Thiero Antonio Reeves Reed Sheppard Rob Dillingham	F G G	Min 37:59 33:27 15:17 37:16 45:00 38:58	FG M-A 2-10 4-11 3-4 7-15 10-18 8-17	3P M-A 0-5 0-0 1-1 3-5 3-7 3-8	M-A 1-2 5-6 0-1 2-2 1-2 1-2	0R 2 9 1 0 1 0	DR 7 7 1 4 7 4	9 16 2 4 8 4	PF 3 0 2 4 2 2	FD 4 3 1 2 3 2	5 13 7 19 24 20	AS 3 0 1 3 6 4	TO 1 0 3 3 2	ST 1 2 1 1 1 0	Blo BS 1 8 1 0 2 1	cks BA 1 1 1 2 1 0	+/- -6 -5 0 -2 -3 -2	1 ^s 2 ⁿ	Shootin FG% 3PT% FT% d FG% 3PT% FT% TFG%	ng By Pe 16-35 6-11 3-4 17-35 3-11 6-9 2-8	riod 45.7% 54.5% 75% 48.6% 27.3% 66.7% 25.0%
NO. 4 33 3 12 15 0 2	Name Tre Mitchell Ugonna Onyenso Adou Thiero Antonio Reeves Reed Sheppard Rob Dillingham Aaron Bradshaw	F G G	Min 37:59 33:27 15:17 37:16 45:00 38:58 09:03	FG M-A 2-10 4-11 3-4 7-15 10-18 8-17 1-2	3P M-A 0-5 0-0 1-1 3-5 3-7 3-8 0-0	M-A 1-2 5-6 0-1 2-2 1-2 1-2 1-2 0-0	0R 2 9 1 0 1 0 0	DR 7 7 1 4 7 4 0	TOT 9 16 2 4 8 4 0	PF 3 0 2 4 2 2 1	FD 4 3 1 2 3 2 0	5 13 7 19 24 20 2	AS 3 0 1 3 6 4 0	TO 1 0 3 3 2 0	ST 1 2 1 1 1 0 0	Blo BS 1 8 1 0 2 1 1	cks BA 1 1 2 1 0 0	+/- -6 -5 0 -2 -3 -2 -1	1 ^s 2 ⁿ :0	Shootin FG% 3PT% FT% d FG% 3PT% FT% TFG% 3PT%	ng By Pe 16-35 6-11 3-4 17-35 3-11 6-9 2-8 1-4	riod 45.7% 54.5% 75% 48.6% 27.3% 66.7% 25.0% 25.0%
NO. 4 33 12 15 0 2 44 23	Name Tre Mitchell Ugona Onyenso Adou Thiero Antonio Reeves Reed Sheppard Rob Dillingham Aaron Bradshaw Zvonimir Ivisic Jordan Burks	F G G	Min 37:59 33:27 15:17 37:16 45:00 38:58 09:03 05:38	FG M-A 2-10 4-11 3-4 7-15 10-18 8-17 1-2 0-1	3P M-A 0-5 0-0 1-1 3-5 3-7 3-8 0-0 0-0	M-A 1-2 5-6 0-1 2-2 1-2 1-2 1-2 0-0 1-2	0R 2 9 1 0 1 0 0 0 0	DR 7 7 1 4 7 4 0 2	TOT 9 16 2 4 8 4 0 2	PF 3 0 2 4 2 2 1 0	FD 4 3 1 2 3 2 0 1	5 13 7 19 24 20 2 1	AS 3 0 1 3 6 4 0 0	TO 1 0 3 2 0 0	ST 1 2 1 1 1 0 0 0	Blo BS 1 8 1 0 2 1 1 0	cks BA 1 1 2 1 0 0 0	+/- -6 -5 0 -2 -3 -2 -1 2	1 ^s 2 ⁿ :0	Shootin FG% 3PT% FT% d FG% 3PT% FT% 3PT% FT%	ng By Pe 16-35 6-11 3-4 17-35 3-11 6-9 2-8 1-4 2-4	45.7% 54.5% 75% 48.6% 27.3% 66.7% 25.0% 25.0% 50%
NO. 4 33 3 12 15 0 2 44	Name Tre Mitchell Ugona Onyenso Adou Thiero Antonio Reeves Reed Sheppard Rob Dillingham Aaron Bradshaw Zvonimir Ivisic Jordan Burks n	F G G	Min 37:59 33:27 15:17 37:16 45:00 38:58 09:03 05:38	FG M-A 2-10 4-11 3-4 7-15 10-18 8-17 1-2 0-1 0-0	3P M-A 0-5 0-0 1-1 3-5 3-7 3-8 0-0 0-0	M-A 1-2 5-6 0-1 2-2 1-2 1-2 1-2 0-0 1-2	OR 2 9 1 0 1 0 0 0 1 1 1	DR 7 1 4 7 4 0 2 0	TOT 9 16 2 4 8 4 0 2 1	PF 3 0 2 4 2 2 1 0	FD 4 3 1 2 3 2 0 1 1	5 13 7 19 24 20 2 1 0	AS 3 0 1 3 6 4 0 0	TO 1 0 3 3 2 0 0 0	ST 1 2 1 1 1 0 0 0	Blo BS 1 8 1 0 2 1 1 0	cks BA 1 1 2 1 0 0 0	+/- -6 -5 0 -2 -3 -2 -1 2	1 ^s 2 ⁿ :0	Shootin FG% 3PT% FT% d FG% 3PT% FT% 3PT% FT% M FG%	ng By Pe 16-35 6-11 3-4 17-35 3-11 6-9 2-8 1-4 2-4 35-78	45.7% 54.5% 75% 48.6% 27.3% 66.7% 25.0% 25.0% 50% 44.9%
NO. 4 33 12 15 0 2 44 23 Tean Tota	Name Tre Mitchell Ugonna Onyenso Adou Thiero Antonio Reeves Reed Sheppard Rob Dillingham Aaron Bradshaw Zvorimir Ivisic Jordan Burks m Is	F G G	Min 37:59 33:27 15:17 37:16 45:00 38:58 09:03 05:38 02:22 UK	FG M-A 2-10 4-11 3-4 7-15 10-18 8-17 1-2 0-1 0-0 35-78 Y	3P M-A 0-5 0-0 1-1 3-5 3-7 3-8 0-0 0-0 0-0 0-0	M-A 1-2 5-6 0-1 2-2 1-2 1-2 1-2 0-0 1-2 0-0 11-17 from	OR 2 9 1 0 1 0 0 0 1 1 1	DR 7 1 4 7 4 0 2 0 1	TOT 9 16 2 4 8 4 0 2 1 2	PF 3 0 2 4 2 2 1 0 0 14 Y	FD 4 3 1 2 3 2 0 1 1 1 7 17	5 13 7 19 24 20 2 1 0 0 91	AS 3 0 1 3 6 4 0 0 0 17 Te by F	TO 1 0 3 3 2 0 0 0 0 9 9 cchni	ST 1 2 1 1 1 1 0 0 0 0 0 0 0 call	Blo BS 1 8 1 0 2 1 1 0 0 0	cks BA 1 1 1 2 1 0 0 0 0 0 0 0 0 5 ::N0	+/- -6 -5 0 -2 -3 -2 -1 2 2 -3 -3 -2 -1 2 -3 -3 -3 -3 -3 -3 -3 -3 -3 -3	1 ^s 2 ⁿ :0	Shootin FG% 3PT% FT% d FG% 3PT% FT% FT% FT% M FG% 3PT% FT%	ng By Pe 16-35 6-11 3-4 17-35 3-11 6-9 2-8 1-4 2-4 35-78 10-26 11-17	45.7% 54.5% 75% 48.6% 27.3% 66.7% 25.0% 25.0% 50% 44.9% 38.5%

	FLA	UKT	Points from	FLA	UKY	Perio	d by	Dori	od So	oring
Biggest lead	7 (1 ^{st OT} 0:16)	10 (1 st 2:16)	Turnovers	3	7					TOT
Best Scoring Run	11(2 nd 18:28)	7(1st 3:29)	Paint	34	42				-	
Lead Changes	29)	Second Chance	9	16	FLA	36	48	10	94
Times Tied	15	5	Fast Breaks	12	15	ику	41	43	7	91
Time with Lead	08:34	28:36	Bench	14	23	UKT	41	43	'	91

l

 Time with Lead
 11:00
 25:

 Game Notes:P1: 1:10 Flagrant 1 on Kentucky #4 •

GAME 21 #5/5 TENNESSEE 103, #10/8 KENTUCKY 92

N	-ZAA						02/0	Baske ness 13/24 R 1023-24	ee a	t K	ent Lexi	tuck ington			c	Official	ls: Do	ug Sho	ws, K.E	B. Burdett	Attend	uration: 2:17 ance: 20,265 Voyard-Tada
Tenn	essee - 103		Re	cord: 1	6-5 (6-2)																	
				FG	3P	FT	Re	boun	ds	Fou	ıls					Blo	cks		T	Shooti	ng By P	eriod
NO.	. Name		Min	M-A	M-A	M-A	OR	DR T	от	PF	FD	TP	AS	то	ST	BS	ΒА	+/-	1 st	FG%	18-38	47.4%
0	Jonas Aidoo	F	28:25	5-13	0-0	1-1	4	7	11	2	1	11	1	0	0	3	2	9		ЗРТ%	7-15	46.7%
3	Dalton Knecht	G	28:31	5-14	1-5	5-5	1	3	4	4	3	16	2	1	1	0	2	5		FT%	3-4	75%
5	Zakai Zeigler	G	33:19	8-11	3-6	7-10	1	1	2	2	7	26	13	2	3	0	1	13	2nd	FG%	18-36	50.0%
25	Santiago Vescovi	G	29:37	3-4	3-4	2-3	1	3	4	1	2	11	2	1	0	1	0	11	-	3PT%	5-15	33.3%
30	Josiah-Jordan James	G	30:56	9-18	4-9	4-4	2	3	5	1	3	26	1	0	2	0	1	12		FT%	16-22	72.7%
2	Jordan Gainev		19:20	2-8	1-4	0-0	2	1	3	3	0	5	2	0	0	0	0	1	GM	FG%	36-74	48.6%
11	Tobe Awaka		09:31	2-2	0-0	0-0	4	2	6	4	3	4	0	2	0	0	0	7		3PT%	12-30	40.0%
15	Jahmai Mashack		15:13	2-3	0-1	0-3	1	2	3	3	3	4	0	0	0	0	0	1		FT%	19-26	73.1%
13	J.P. Estrella		02:04	0-0	0-0	0-0	0	0	0	0	0	0	0	0	0	0	0	-5	-	Dead	Rall Reh	ounds: 3. 0
43	Cameron Carr		03:04	0-1	0-1	0-0	0	1	1	1	0	0	1	0	0	0	0	1		Doub	Dunnico	001100.0,0
Tea	m						2	3	5		-	0		1								
Tota				36-74	12-30	19-26	18	26	44	21	22	103	22	7	6	4	6	11				
							Te	chni	cal F	oul	ls:A	waka	a 2 nd	12:4	1Ga	liney	2 nd 1					
Kenti	ucky - 92		Re	cord: 1			_				-	waki	a 2 nd	12:4	1Ga	,			_	Chaoti	ne Bu D	ariad
				FG	3P	FT	Re	bour	ids	Fo	uls	waki TP			1Ga	Blo	cks		4.01		ng By P	
NO.	. Name	-	Min	FG M-A	3P M-A	M-A	Re or	boun DR 1	Ids TOT	Fo	uls FD	TP	AS	то	ST	Blo	CKS BA	+/-	1 st	FG%	17-37	45.9%
NO. 4	. Name Tre Mitchell	F	Min 23:37	FG M-A 0-3	3P M-A 0-2	м-а 0-1	Re or	boun DR 1	ids rot 5	For PF	uls FD 2	TP	AS 1	TO 1	ST	Blo BS 0	cks BA 0	+/- -19	1 st	FG% 3PT%	17-37 8-17	45.9% 47.1%
NO. 4 33	. Name Tre Mitchell Ugonna Onyenso	F	Min 23:37 18:20	FG M-A 0-3 1-1	3P M-A 0-2 0-0	M-A 0-1 0-0	Re or 2 3	boun DR 1 3 3	ids rot 5 6	For PF	uls FD 2 0	TP 0 2	AS 1	TO 1 2	ST 0	Blo BS 0 4	BA 0 0	+/- -19 -6	Ĺ	FG% 3PT% FT%	17-37 8-17 0-1	45.9% 47.1% 0%
NO. 4 33 1	Name Tre Mitchell Ugonna Onyenso Justin Edwards	F	Min 23:37 18:20 17:52	FG M-A 0-3 1-1 3-8	3P M-A 0-2 0-0 1-4	M-A 0-1 0-0 0-0	Re or 2 3 0	boun DR 1 3 3 4	rot 5 6 4	For PF 1 0 4	uls FD 2 0 0	TP 0 2 7	AS 1 0 0	TO 1 2 0	ST 0 0 0	Blo BS 0 4 0	Cks BA 0 0 1	+/- -19 -6 -14	Ĺ	FG% 3PT% FT% FG%	17-37 8-17 0-1 17-32	45.9% 47.1% 0% 53.1%
NO. 4 33 1 12	Name Tre Mitchell Ugonna Onyenso Justin Edwards Antonio Reeves	F G G	Min 23:37 18:20 17:52 35:06	FG M-A 0-3 1-1 3-8 8-18	3P M-A 0-2 0-0 1-4 1-5	M-A 0-1 0-0 0-0 4-4	Re or 2 3 0 1	boun DR 1 3 3 4 1	ids TOT 5 6 4 2	For PF 1 0 4 2	uls FD 2 0 0 4	TP 0 2 7 21	AS 1 0 0 3	TO 1 2 0 1	ST 0 0 1	Blo BS 0 4 0 0	cks BA 0 0 1 0	+/- -19 -6 -14 -16	Ĺ	FG% 3PT% FT% FG% 3PT%	17-37 8-17 0-1 17-32 4-10	45.9% 47.1% 0% 53.1% 40.0%
NO. 4 33 1 12 15	Name Tre Mitchell Ugonna Onyenso Justin Edwards Antonio Reeves Reed Sheppard	F	Min 23:37 18:20 17:52 35:06 37:05	FG M-A 0-3 1-1 3-8 8-18 6-14	3P M-A 0-2 0-0 1-4 1-5 4-7	M-A 0-1 0-0 0-0 4-4 0-1	Re or 2 3 0 1	boun DR 1 3 3 4 1 4	1ds 10T 5 6 4 2 5	For PF 1 0 4 2 5	uls FD 2 0 0 4 2	TP 0 2 7 21 16	AS 1 0 3 6	TO 1 2 0 1 3	ST 0 0 1 0	Blo BS 0 4 0 0 2	Cks BA 0 1 0 2	+/- -19 -6 -14 -16 -4	2 nd	FG% 3PT% FT% FG% 3PT% FT%	17-37 8-17 0-1 17-32 4-10 12-18	45.9% 47.1% 0% 53.1% 40.0% 66.7%
NO. 4 33 1 12 15 2	Name Tre Mitchell Ugonna Onyenso Justin Edwards Antonio Reeves Reed Sheppard Aaron Bradshaw	F G G	Min 23:37 18:20 17:52 35:06 37:05 16:23	FG M-A 0-3 1-1 3-8 8-18 6-14 1-2	3P M-A 0-2 0-0 1-4 1-5 4-7 0-0	M-A 0-1 0-0 0-0 4-4 0-1 0-2	Re or 2 3 0 1 1 3	bour DR 1 3 4 1 4 3	ids for 5 6 4 2 5 6	For PF 1 0 4 2 5 3	uls FD 2 0 4 2 1	TP 0 2 7 21 16 2	AS 1 0 0 3 6 0	TO 1 2 0 1 3 0	ST 0 0 1 0 0	Blo BS 0 4 0 0 2 0	Cks BA 0 1 0 2 0	+/- -19 -6 -14 -16 -4 -4	2 nd	FG% 3PT% FT% FG% 3PT% FT%	17-37 8-17 0-1 17-32 4-10 12-18 34-69	45.9% 47.1% 0% 53.1% 40.0% 66.7% 49.3%
NO 4 33 1 12 15 2 3	Name Tre Mitchell Ugonna Onyenso Justin Edwards Antonio Reeves Reed Sheppard Aaron Bradshaw Adou Thiero	F G G	Min 23:37 18:20 17:52 35:06 37:05 16:23 23:11	FG M-A 0-3 1-1 3-8 8-18 6-14 1-2 1-3	3P M-A 0-2 0-0 1-4 1-5 4-7 0-0 0-1	м-а 0-1 0-0 0-0 4-4 0-1 0-2 7-8	Re or 2 3 0 1 1 3 2	boun DR 1 3 3 4 1 4 3 4 3 4	105 6 4 2 5 6 6 6 6	For PF 1 0 4 2 5 3 3	uls FD 2 0 4 2 1 8	TP 0 2 7 21 16 2 9	AS 1 0 3 6 0 3	TO 1 2 0 1 3 0 0	ST 0 0 1 0 0 0	Blo BS 0 4 0 2 0 0 0	Cks BA 0 0 1 0 2 0 0 0	+/- -19 -6 -14 -16 -4 -4 6	2 nd	FG% 3PT% FT% FG% 3PT% FT% FG% 3PT%	17-37 8-17 0-1 17-32 4-10 12-18 34-69 12-27	45.9% 47.1% 0% 53.1% 40.0% 66.7% 49.3% 44.4%
NO 4 33 1 12 15 2 3 0	Name Tre Mitchell Ugonna Onyenso Justin Edwards Antonio Reeves Reed Sheppard Aaron Bradshaw Adou Thiero Rob Dillingham	F G G	Min 23:37 18:20 17:52 35:06 37:05 16:23 23:11 27:26	FG M-A 0-3 1-1 3-8 8-18 6-14 1-2 1-3 14-20	3P M-A 0-2 0-0 1-4 1-5 4-7 0-0 0-1 6-8	M-A 0-1 0-0 0-0 4-4 0-1 0-2 7-8 1-3	Re or 2 3 0 1 1 3 2 0	boun DR 1 3 4 1 4 3 4 1 4 3 4 1	ids for 5 6 4 2 5 6 6 6 1	For PF 1 0 4 2 5 3 3 5	uls FD 2 0 4 2 1 8 2	TP 0 2 7 21 16 2 9 35	AS 1 0 0 3 6 0 3 4	TO 1 2 0 1 3 0 0 1	ST 0 0 1 0 0 0 2	Blo BS 0 4 0 2 0 0 0 0 0 0	Cks BA 0 0 1 0 2 0 0 0 1	+/- -19 -6 -14 -16 -4 -4 6 5	2 nd	FG% 3PT% FT% FG% 3PT% FT% 3PT% FT%	17-37 8-17 0-1 17-32 4-10 12-18 34-69 12-27 12-19	45.9% 47.1% 0% 53.1% 40.0% 66.7% 49.3% 44.4% 63.2%
NO 4 33 1 12 15 2 3 0 23	Name Tre Mitchell Ugonna Onyenso Justin Edwards Antonio Reeves Reed Sheppard Aaron Bradshaw Adou Thiero Rob Dillingham Jordan Burks	F G G	Min 23:37 18:20 17:52 35:06 37:05 16:23 23:11 27:26 00:40	FG M-A 0-3 1-1 3-8 8-18 6-14 1-2 1-3 14-20 0-0	3P M-A 0-2 0-0 1-4 1-5 4-7 0-0 0-1 6-8 0-0	M-A 0-1 0-0 0-0 4-4 0-1 0-2 7-8 1-3 0-0	Re or 2 3 0 1 1 3 2 0 0 0	boun DR 1 3 4 1 4 3 4 1 4 1 1 1	Ids 5 6 4 2 5 6 6 1 1	For PF 1 0 4 2 5 3 5 1	uls FD 2 0 4 2 1 8 2 0	TP 0 2 7 21 16 2 9 35 0	AS 1 0 3 6 0 3 4 0	TO 1 2 0 1 3 0 0 1 0 1 0	ST 0 0 1 0 0 0 0 0 2 0	Bloo BS 0 4 0 0 2 0 0 0 0 0 0 0 0	Cks BA 0 0 1 0 2 0 0 1 0 1 0	+/- -19 -6 -14 -16 -4 -4 6 5 -2	2 nd	FG% 3PT% FT% FG% 3PT% FT% 3PT% FT%	17-37 8-17 0-1 17-32 4-10 12-18 34-69 12-27 12-19	45.9% 47.1% 0% 53.1% 40.0% 66.7% 49.3% 44.4%
NO 4 33 1 12 15 2 3 0 23 20	Name Tre Mitchell Ugonna Oryenso Justin Edwards Antonio Reeves Reed Sheppard Aaron Bradshaw Adou Thiero Rob Dillingham Jordan Burks Joey Hart	F G G	Min 23:37 18:20 17:52 35:06 37:05 16:23 23:11 27:26	FG M-A 0-3 1-1 3-8 8-18 6-14 1-2 1-3 14-20	3P M-A 0-2 0-0 1-4 1-5 4-7 0-0 0-1 6-8	M-A 0-1 0-0 0-0 4-4 0-1 0-2 7-8 1-3	Re or 2 3 0 1 1 3 2 0 0 0 0 0	boun DR 1 3 4 1 4 3 4 1 1 1 0	nds rot 5 6 4 2 5 6 6 6 1 1 1 0	For PF 1 0 4 2 5 3 3 5	uls FD 2 0 4 2 1 8 2	TP 0 2 7 21 16 2 9 35 0 0	AS 1 0 0 3 6 0 3 4	TO 1 2 0 1 3 0 0 1 0 1 0 0	ST 0 0 1 0 0 0 2	Blo BS 0 4 0 2 0 0 0 0 0 0	Cks BA 0 0 1 0 2 0 0 0 1	+/- -19 -6 -14 -16 -4 -4 6 5	2 nd	FG% 3PT% FT% FG% 3PT% FT% 3PT% FT%	17-37 8-17 0-1 17-32 4-10 12-18 34-69 12-27 12-19	45.9% 47.1% 0% 53.1% 40.0% 66.7% 49.3% 44.4% 63.2%
NO. 4 33 1 12 15 2 3 0 23 20 Teat	Name Tre Mitchell Ugonna Onyenso Justin Edwards Antonio Reeves Reed Sheppard Aaron Bradshaw Adou Thiero Rob Dillingham Jordan Burks Joey Hart m	F G G	Min 23:37 18:20 17:52 35:06 37:05 16:23 23:11 27:26 00:40	FG M-A 0-3 1-1 3-8 8-18 6-14 1-2 1-3 14-20 0-0 0-0 0-0	3P M-A 0-2 0-0 1-4 1-5 4-7 0-0 0-1 6-8 0-0 0-0	M-A 0-1 0-0 0-0 4-4 0-1 0-2 7-8 1-3 0-0 0-0	Re OR 2 3 0 1 1 3 2 0 0 0 0 2	boun DR 1 3 4 1 4 3 4 1 1 0 0	ads rot 5 6 4 2 5 6 6 6 1 1 0 2	For PF 1 0 4 2 5 3 5 1 0	uls FD 2 0 0 4 2 1 8 2 0 0 0	TP 0 2 7 21 16 2 9 35 0 0 0	AS 1 0 0 3 6 0 3 4 0 0 0	TO 1 2 0 1 3 0 0 1 0 0 1 0 0 1	ST 0 0 0 1 0 0 0 0 2 0 0 0	Bloo BS 0 4 0 0 2 0 0 0 0 0 0 0 0 0 0	Cks BA 0 0 1 0 2 0 0 0 1 0 0 0	+/- -19 -6 -14 -16 -4 -4 6 5 -2 -1	2 nd	FG% 3PT% FT% FG% 3PT% FT% 3PT% FT%	17-37 8-17 0-1 17-32 4-10 12-18 34-69 12-27 12-19	45.9% 47.1% 0% 53.1% 40.0% 66.7% 49.3% 44.4% 63.2%
NO 4 33 1 12 15 2 3 0 23 20	Name Tre Mitchell Ugonna Onyenso Justin Edwards Antonio Reeves Reed Sheppard Aaron Bradshaw Adou Thiero Rob Dillingham Jordan Burks Joey Hart m	F G G	Min 23:37 18:20 17:52 35:06 37:05 16:23 23:11 27:26 00:40	FG M-A 0-3 1-1 3-8 8-18 6-14 1-2 1-3 14-20 0-0	3P M-A 0-2 0-0 1-4 1-5 4-7 0-0 0-1 6-8 0-0	M-A 0-1 0-0 0-0 4-4 0-1 0-2 7-8 1-3 0-0 0-0 12-19	Re or 2 3 0 1 1 1 3 2 0 0 0 0 2 14	boun DR 1 3 3 4 1 4 3 4 1 1 0 0 24	ads for 5 6 4 2 5 6 6 6 1 1 0 2 38	For PF 1 0 4 2 5 3 5 1 0 24	uls FD 2 0 4 2 1 8 2 0 0 0 1 9	TP 0 2 7 21 16 2 9 35 0 0 0 0 92	AS 1 0 0 3 6 0 3 4 0 0 17	TO 1 2 0 1 3 0 0 1 0 0 1 0 0 1 9	ST 0 0 1 0 0 0 2 0 0 0 0 3	Bloo BS 0 4 0 2 0 0 0 0 0 0 0 0 0 0 0 0 0 0 0 0	Cks BA 0 0 1 0 2 0 0 0 1 0 0 1 0 0 1 0 4	+/- -19 -6 -14 -16 -4 -4 6 5 -2 -1 -11	2 nd	FG% 3PT% FT% FG% 3PT% FT% 3PT% FT%	17-37 8-17 0-1 17-32 4-10 12-18 34-69 12-27 12-19	45.9% 47.1% 0% 53.1% 40.0% 66.7% 49.3% 44.4% 63.2%
NO. 4 33 1 12 15 2 3 0 23 20 Tea	Name Tre Mitchell Ugonna Onyenso Justin Edwards Antonio Reeves Reed Sheppard Aaron Bradshaw Adou Thiero Rob Dillingham Jordan Burks Joey Hart m	F G G	Min 23:37 18:20 17:52 35:06 37:05 16:23 23:11 27:26 00:40	FG M-A 0-3 1-1 3-8 8-18 6-14 1-2 1-3 14-20 0-0 0-0 34-69	3P M-A 0-2 0-0 1-4 1-5 4-7 0-0 0-1 6-8 0-0 0-0 12-27	M-A 0-1 0-0 0-0 4-4 0-1 0-2 7-8 1-3 0-0 0-0 12-19 Tech	Re OR 2 3 0 1 1 3 2 0 0 0 0 2 14 Inic	bourn DR 1 3 3 4 1 4 3 4 1 1 4 3 4 1 1 0 0 24 24	nds rot 5 6 4 2 5 6 6 6 1 1 0 2 38 uls:	For PF 1 0 4 2 5 3 5 1 0 24 Dillin	uls FD 2 0 0 4 2 1 8 2 0 0 0 19	TP 0 2 7 21 16 2 9 35 0 0 0 0 92 am 2	AS 1 0 0 3 6 0 3 4 0 0 17 nd 12	TO 1 2 0 1 3 0 0 1 0 0 1 9 :41B	ST 0 0 0 1 0 0 0 2 0 0 0 3 rads	Bloo BS 0 4 0 0 2 0 0 0 0 0 0 0 0 0 0 0 0 0 0 0	Cks BA 0 0 1 0 2 0 0 1 0 0 1 0 0 4 2 nd	+/- -19 -6 -14 -16 -4 -4 6 5 -2 -1 -11	2 nd	FG% 3PT% FT% FG% 3PT% FT% 3PT% FT%	17-37 8-17 0-1 17-32 4-10 12-18 34-69 12-27 12-19	45.9% 47.1% 0% 53.1% 40.0% 66.7% 49.3% 44.4% 63.2%
NO. 4 33 1 12 15 2 3 0 23 20 Tean Tota	Name Tre Mitchell Ugonna Onyenso Justin Edwards Antonio Reeves Reed Sheppard Aaron Bradshaw Adou Thiero Rob Dillingham Jordan Burks Joey Hart m als	F G G	Min 23:37 18:20 17:52 35:06 37:05 16:23 23:11 27:26 00:40 00:20	FG M-A 0-3 1-1 3-8 8-18 6-14 1-2 1-3 14-20 0-0 0-0 34-69 Y	3P M-A 0-2 0-0 1-4 1-5 4-7 0-0 0-1 6-8 0-0 0-0 12-27 Points	м-А 0-1 0-0 0-0 4-4 0-1 0-2 7-8 1-3 0-0 0-0 12-19 Тесн from	Re OR 2 3 0 1 1 3 2 0 0 0 0 2 14 Inic	bour DR 1 3 3 4 1 4 3 4 1 1 4 3 4 1 1 0 0 24 TEN	eds rot 5 6 4 2 5 6 1 1 0 2 38 uls: UK	For PF 1 0 4 2 5 3 5 1 0 24 Dillin	uls FD 2 0 0 4 2 1 8 2 0 0 0 19	TP 0 2 7 21 16 2 9 35 0 0 0 0 92 am 2	AS 1 0 3 6 0 3 4 0 0 17 nd 12 by P	TO 1 2 0 1 3 0 0 1 0 0 1 9 :41B erio	ST 0 0 1 0 0 2 0 0 0 3 rads	Bloo BS 0 4 0 2 0 0 0 0 0 0 0 0 0 0 0 0 0	cks BA 0 0 1 0 2 0 0 1 0 0 1 0 0 1 0 0 1 0 1 0 0 1 0 0 1 0 0 1 0 0 1 0 0 1 0 0 1 0 0 1 0 0 1 0 0 0 1 0 0 0 1 0 0 0 1 0 0 0 0 0 0 1 0 0 0 0 0 0 0 0 0 0 0 0 0	+/- -19 -6 -14 -16 -4 -4 6 5 -2 -1 -11	2 nd	FG% 3PT% FT% FG% 3PT% FT% 3PT% FT%	17-37 8-17 0-1 17-32 4-10 12-18 34-69 12-27 12-19	45.9% 47.1% 0% 53.1% 40.0% 66.7% 49.3% 44.4% 63.2%
NO. 4 33 1 12 15 2 3 0 23 20 Tear Tota Bigg	Name Tre Mitchell Ugonna Onyenso Justin Edwards Antonio Reeves Reed Sheppard Aaron Bradshaw Adou Thiero Rob Dillingham Jordan Burks Joey Hart m gest lead 16 (2 nd 9	F G G G	Min 23:37 18:20 17:52 35:06 37:05 16:23 23:11 27:26 00:40 00:20 00:20	FG MA 0-3 1-1 3-8 8-18 6-14 1-2 1-3 14-20 0-0 0-0 0-0 34-69 Y 0:00)	3P M-A 0-2 0-0 1-4 1-5 4-7 0-0 0-1 6-8 0-0 0-0 12-27	м-А 0-1 0-0 0-0 4-4 0-1 0-2 7-8 1-3 0-0 0-0 12-19 Тесн from	Re OR 2 3 0 1 1 3 2 0 0 0 0 2 14 Inic	bourn DR 1 3 3 4 1 4 3 4 1 1 4 3 4 1 1 0 0 24 24	ods rot 5 6 4 2 5 6 6 1 1 0 2 338 UKX 6	For PF 1 0 4 2 5 3 5 1 0 24 Dillir Y	uls FD 2 0 0 4 2 1 8 2 0 0 0 19	TP 0 2 7 21 16 2 9 35 0 0 0 0 92 am 2	AS 1 0 0 3 6 0 3 4 0 0 17 nd 12	TO 1 2 0 1 3 0 0 1 0 0 1 9 :41B	ST 0 0 1 0 0 2 0 0 0 3 rads	Bloo BS 0 4 0 0 2 0 0 0 0 0 0 0 0 0 0 0 0 0 0 0	cks BA 0 0 1 0 2 0 0 1 0 0 1 0 0 1 0 0 1 0 1 0 0 1 0 0 1 0 0 1 0 0 1 0 0 1 0 0 1 0 0 1 0 0 1 0 0 0 1 0 0 0 1 0 0 0 1 0 0 0 0 0 0 1 0 0 0 0 0 0 0 0 0 0 0 0 0	+/- -19 -6 -14 -16 -4 -4 6 5 -2 -1 -11	2 nd	FG% 3PT% FT% FG% 3PT% FT% 3PT% FT%	17-37 8-17 0-1 17-32 4-10 12-18 34-69 12-27 12-19	45.9% 47.1% 0% 53.1% 40.0% 66.7% 49.3% 44.4% 63.2%
NO. 4 33 1 12 15 2 3 0 23 20 Tea Tota Bigg	Name Tre Mitchell Ugonna Onyenso Justin Edwards Antonio Reeves Reed Sheppard Aaron Bradshaw Adou Thiero Rob Dillingham Jordan Burks Jordan Burks Jocy Hart m als TEN pest lead 16 (2 nd 9 t Scoring Run 8(1 ^{sti} 16:	F G G G	Min 23:37 18:20 17:52 35:06 37:05 16:23 23:11 27:26 00:40 00:20	FG MA 0-3 1-1 3-8 8-18 6-14 1-2 1-3 14-20 0-0 0-0 0-0 34-69 Y 0:00)	3P M-A 0-2 0-0 1-4 1-5 4-7 0-0 0-1 6-8 0-0 0-0 0-0 12-27 Points Turnov Paint	м-А 0-1 0-0 0-0 4-4 0-1 0-2 7-8 1-3 0-0 0-0 12-19 Тесн from	Re or 2 3 0 1 1 1 3 2 0 0 0 0 2 14	bound DR 1 3 3 4 1 4 3 4 1 1 4 3 4 1 1 0 0 24 TEN 10	eds rot 5 6 4 2 5 6 1 1 0 2 38 uls: UK	For PF 1 0 4 2 5 3 5 1 0 24 Dillir Y	uls FD 2 0 0 4 2 1 8 2 0 0 0 19	TP 0 2 7 21 16 2 9 35 0 0 0 0 92 am 2	AS 1 0 3 6 0 3 4 0 0 17 nd 12 by P	TO 1 2 0 1 3 0 0 1 0 0 1 9 :41B erio	ST 0 0 0 1 0 0 0 2 0 0 0 2 0 0 3 rads d Sc d	Bloo BS 0 4 0 2 0 0 0 0 0 0 0 0 0 0 0 0 0	cks BA 0 0 1 0 2 0 0 1 0 0 1 0 0 1 0 0 1 0 1 0 0 1 0 0 1 0 0 1 0 0 1 0 0 1 0 0 1 0 0 1 0 0 1 0 0 0 1 0 0 0 1 0 0 0 1 0 0 0 0 0 0 1 0 0 0 0 0 0 0 0 0 0 0 0 0	+/- -19 -6 -14 -16 -4 -4 6 5 -2 -1 -11	2 nd	FG% 3PT% FT% FG% 3PT% FT% 3PT% FT%	17-37 8-17 0-1 17-32 4-10 12-18 34-69 12-27 12-19	45.9% 47.1% 0% 53.1% 40.0% 66.7% 49.3% 44.4% 63.2%
NO. 4 33 1 12 15 2 3 0 23 20 Tea Tota Bigg Bess Lead	Name Tre Mitchell Ugonna Onyenso Justin Edwards Antonio Reeves Reed Sheppard Aaron Bradshaw Adou Thiero Rob Dillingham Jordan Burks Joey Hart m gest lead 16 (2 nd 9	:22) 07)	Min 23:37 18:20 17:52 35:06 37:05 16:23 23:11 27:26 00:40 00:20 00:20	FG MA 0-3 1-1 3-8 8-18 6-14 1-2 1-3 14-20 0-0 0-0 0-0 34-69 Y 0:00)	3P M-A 0-2 0-0 1-4 1-5 4-7 0-0 0-1 6-8 0-0 0-0 0-0 12-27 Points Turnov Paint	M-A 0-1 0-0 4-4 0-1 0-2 7-8 1-3 0-0 0-0 12-19 Tech from vers	Re or 2 3 0 1 1 1 3 2 0 0 0 0 2 14	bound DR 1 3 3 4 1 4 3 4 1 4 3 4 1 1 0 0 24 TEN 10 42	dds ror 5 6 4 2 5 6 6 6 1 1 0 2 38 UK 6 30	For PF 1 0 4 2 5 3 5 1 0 24 Dillir Y	uls FD 2 0 4 2 1 8 2 0 0 19 19 Per TE	TP 0 2 7 21 16 2 9 355 0 0 0 92 am 2 riod	AS 1 0 0 3 6 0 3 4 0 0 17 17 by P 1st	TO 1 2 0 1 3 0 0 1 0 0 1 0 0 1 9 9 4 18 erio 2n	ST 0 0 1 0 0 0 2 0 0 0 3 rads d Sc d 7	Bloo BS 0 4 0 2 0 0 0 0 0 0 0 0 0 0 0 0 0 0 0 0	cks BA 0 0 1 0 2 0 0 1 0 0 1 0 0 1 0 0 1 0 1 0 0 1 0 0 1 0 0 1 0 0 1 0 0 1 0 0 1 0 0 1 0 0 1 0 0 0 1 0 0 0 1 0 0 0 1 0 0 0 0 0 1 0 0 0 0 0 0 0 0 0 0 0 0 0	+/- -19 -6 -14 -16 -4 -4 6 5 -2 -1 -11	2 nd	FG% 3PT% FT% FG% 3PT% FT% 3PT% FT%	17-37 8-17 0-1 17-32 4-10 12-18 34-69 12-27 12-19	45.9% 47.1% 0% 53.1% 40.0% 66.7% 49.3% 44.4% 63.2%

GAME 22 #17/15 KENTUCKY 109, VANDERBILT 77

NC	AA.					-	Ker 24 Me	ntuc	ky a	t Va	and m, N		lt	n.						Game Du Attenda	me: 7:30 F iration: 1: ince: 11,6
Centi	icky - 109		Be	cord: 1	6-6 (6-4)												Offic	als: L	Ion Daily, Steve	n Andersor	, Hob Hor
territe	100 Ioo			FG	3P	FT	Re	bou	nds	Fo	uls					Blo	ocks	1.1	Shooti	ng By Pe	eriod
NO.	Name		Min	M-A	M-A	M-A	OR	DR	тот	PF	FD	TP	AS	то	ST	BS	BA	+/-	1 st FG%	21-36	58.3%
33	Ugonna Onyenso	F	15:12	1-4	0-0	0-0	4	2	6	2	0	2	1	2	1	0	0	5	3PT%	10-14	71.4%
1	Justin Edwards	G	19:36	5-10	1-3	6-6	0	0	0	3	2	17	3	1	2	0	1	12	FT%	2-2	1009
3	Adou Thiero	G	18:26	2-5	0-0	0-0	1	3	4	1	0	4	2	0	1	0	1	21	2nd FG%	20-38	52.6%
12	Antonio Reeves	G	31:01	9-16	6-9	0-0	1	5	6	1	0	24	2	0	1	1	1	22	- 3PT%	5-12	41.7%
15	Reed Sheppard	G	36:22	2-6	2-5	0-0	0	5	5	3	0	6	3	4	5	1	1	35	FT%	10-10	100%
0	Rob Dillingham		29:35	7-12	4-5	2-2	0	3	3	2	2	20	9	1	0	0	1	29	GM FG%	41-74	55.4%
2	Aaron Bradshaw		18:32	4-7	0-1	4-4	3	4	7	1	4	12	0	0	0	0	0	24	3PT%	15-26	57.79
44	Zvonimir Ivisic		12:02	5-7	1-1	0-0	6	1	7	5	0	11	2	3	0	1	0	11	FT%	12-12	100.0%
23	Jordan Burks		15:10	6-6	1-1	0-0	0	5	5	1	1	13	0	1	0	0	0	0	Dead	Ball Rebo	unds: 0
20	Joey Hart		02:16	0-0	0-0	0-0	0	0	0	0	0	0	0	0	0	0	0	1			
13	Grant Darbyshire		00:37	0-0	0-0	0-0	0	0	0	0	0	0	0	0	0	0	0	0			
14	Brennan Canada		00:37	0-0	0-0	0-0	0	1	1	0	0	0	0	0	0	0	0	0			
25	Kareem Watkins		00:37	0-1	0-1	0-0	0	0	0	0	0	0	0	0	0	0	0	0			
Tear	n						3	3	6			0		0							
Tota	ls	_		41-74	15-26	12-12	18	32	50	19	9	109	22	12	10	3	5	32			
/and	erbilt - 77		Re		-16 (1-8)								16	cnn	icai		s::N	JNE			
				FG	3P	FT			inds		uls	ΤР	AS	то	ST		cks	+/-		ng By Pe	
	Name	_	Min	M-A	M-A	M-A			TOT		FD		-	-	-	BS	BA		1 st FG%	13-34	38.2%
2	Ven-Allen Lubin	F	27:13	2-5	0-2	4-5	2	3	5	0	5	8	0	1	0	1	0	-28	3PT%	5-16	31.39
0	Tyrin Lawrence	G	28:36	2-6	1-4	5-6	0	2	2	0	3	10	2	4	1	1	0	-33	FT%	7-11	63.69
5	Ezra Manjon	G	28:33	4-12	0-1	6-9	2	1	3	0	5	14	9	3	2	1	1	-21	2 nd FG%	9-28	32.19
10	Jordan Williams	G	06:41	0-0	0-0	0-0	0	0	0	1	0	0	0	0	0	0	0	-7	3PT%	6-18	33.39
	Evan Taylor	G	21:25	7-14	5-8	1-3	4	1	5	1	1	20	0	1	0	1	0	-22	FT%	15-19	78.99
4	Isaiah West		12:38	0-3	0-2	0-0	0	0	0	0	0	0	1	0	0	0	1	-2	GM FG%	22-62	35.5%
21	Tasos Kamateros		12:53	2-4	2-4	0-0	0	0	0	1	0	6	1	0	0	0	0	1	3PT%	11-34	32.49
23	Jason Rivera-Torres		14:39	0-8	0-6	2-2	1	3	4	1	3	2	1	0	1	1	1	-17	FT%	22-30	73.39
3	Paul Lewis		17:22	2-5	1-4	3-3	0	0	0	1	1	8	0	1	0	0	0	-15	Dead	Ball Rebo	ounds: 3,
24	JaQualon "JQ" Roberts		15:22	2-3	2-2	0-0	0	1	1	2	0	6	0	1	1	0	0	-12			
	Malik Presley		11:31	1-2	0-1	1-2	2	2	4	1	1	3	0	0	0	0	0	-1			
35	Carter Lang		03:07	0-0	0-0	0-0	1	0	1	1	0	0	0	0	0	0	0	-3			
Tear	n						1	2	3			0		1							
Tota	ls			22-62	11-34	22-30	13	15	28	10	19	77	14	12	5	5	3	-32			
	UK		Van				_					Tech	nica	Fo	uls:C	Coac	h 2 ^{nc}	¹ 7:40			

Biggest lead 33 (2 nd 1:30) 0 (1 st 20:00) Turnovers 21 14 Best Scoring Run 8(1 st 1:423) 5(1 st 4:47) Paint 48 14 Lead Changes 0 Feator Cond Chance 26 14 UK 54 55 109 Times Tief 0 Feat Branks 0 6 6 6		UK	valluy	Points from	UK	Vandv	Dania d la			
Best Scoring Run B(1 ^{eff} 14:23) C(^{aff} 14:24) Paint 48 14 1st Znd TOT Lead Changes 0 Fast Reaks 30 6 9	Riggest lead	on (ond +.oo)	0 (181 00-00)		-	,	Period b	y Per	100 5	coring
Best Scoring Run 8(1 st 14:23) 5(1 st 4:47) Paint 48 14 Lead Changes 0 Second Chance 26 14 Times Tied 0 Fast Breacks 30 6			/	Turnovers	21	14		1st	2nd	TOT
Times Tied 0 Fast Breaks 30 6	Best Scoring Run	8(1 st 14:23)	5(1 st 4:47)	Paint	48	14				
Times Tied 0 Fast Breaks 30 6 No. 1 20 00 77	Lead Changes	(Second Chance	26	14	UK	54	55	109
	Times Tied	0	_	Fast Breaks	30	6	Vandv	38	39	77
Time with Lead 39:41 00:00 Bench 56 25 Validy 38 39 77	Time with Lead	39:41	00:00	Bench	56	25	vandy	30	39	//

GAME 23 RV/RV GONZAGA 89, #17/15 KENTUCKY 85

NC	ZAA,					c	Go	onza /10/24	ketball I ga a Rupp / 24 Mer	t Ke Arena	entu Lexi	icky					Officia	als: Te	rry O	glesby, Byr	Game Du Attenda	ne: 4:15 PM ration: 2:12 nce: 20,186 Todd Austir
Gonz	aga - 89	_	Re	cord: 18	_					-								_	_			
				FG M-A	3P	FT		ebou		Fo		ΤР	AS	то	ST	Blo	RA	+/-			ng By Pe	
	Name		Min		M-A	M-A								-				_	15	t FG%	18-39	46.2%
13	Graham Ike		24:10	10-17	0-0	3-3	1	4	5	5	4	23	1 5	0	0	1	4	0		3PT% FT%	3-14 3-5	21.4% 60%
22	Anton Watson		37:45	6-13	1-1	4-5	3		7	3		17		1	2	2	1	4				
33	Ben Gregg		31:28	4-8	2-6	4-6	2	3	5	3	3	14	0	2	2	2	0	-1	2 ⁿ	d FG%	14-29	48.3%
0	Ryan Nembhard		40:00	1-7	0-3	4-4	1	4	5	2	2	6	9	4		0	2	4		3PT%	1-4	25.0%
11	Nolan Hickman		37:21	6-14 0-1	1-5	4-4 0-0	1	4	5	2	3	17	0	2	0	1	3	6		FT%	18-19	94.7%
4 34	Dusty Stromer Braden Huff		11:28	0-1 5-8	0-1	2-2	1	3	4	1	0	0		0	0	0	0	4	GI	M FG%	32-68	47.1%
			15:09 02:39	0-0	0-2	0-0		1		1	1		0	0	1	0	0	5		3PT%	4-18	22.2%
3	Luka Krajnovic	(02:39	0-0	0-0	0-0	1		1	1	0	0	0	0	0	0	0	-2		FT%	21-24	87.5%
Fear							6	2	8			0		1		-		-		Dead	Ball Rebo	unds: 2, 0
Гota	ls			32-68	4-18	21-24	18	25	43	18	18	89	15	10	6	6	10	4				
													Te	chni	ical	Eaul						
																Foui	SUN	ONE				
entu	ıcky - 85		Re	cord: 16														ONE	_			
				FG	3P	FT		ebou		Fou		ТР	AS	то	ST	Blo	cks	+/-	Γ		ng By Pe	
NO.	Name		Min	FG M-A	3P M-A	M-A	OR	DR	тот	PF	FD				- · ·	Blo	CKS BA	+/-	1 ^s	t FG%	10-31	32.3%
NO. 33	Name Ugonna Onyenso	F	Min 18:44	FG M-A 0-0	3P M-A 0-0	M-A 3-4	OR 1	DR 1	тот 2	PF 2	FD 2	3	0	1	0	Blo BS 3	Cks BA	+/- -4	1 ⁵	t FG% 3PT%	10-31 3-10	32.3% 30.0%
NO. 33 1	Name Ugonna Onyenso Justin Edwards	F G	Min 18:44 28:59	FG M-A 0-0 3-8	3P M-A 0-0 1-3	M-A 3-4 1-2	OR 1 1	DR 1 4	тот 2 5	PF 2 1	FD 2 1	38	0	1 0	0	Blo BS 3 0	Cks BA 0 1	+/- -4 7	Ĺ	^t FG% 3PT% FT%	10-31 3-10 9-10	32.3% 30.0% 90%
NO. 33 1 3	Name Ugonna Onyenso Justin Edwards Adou Thiero	F G G	Min 18:44 28:59 32:25	FG M-A 0-0 3-8 6-11	3P M-A 0-0 1-3 1-2	M-A 3-4 1-2 2-2	OR 1 1 4	DR 1 4 1	тот 2 5 5	PF 2 1 2	FD 2 1 1	3 8 15	0 0 2	1 0 1	0 2 1	Blo BS 3 0 3	cks BA 0 1	+/- -4 7 -8	Ĺ	t FG% 3PT% FT% d FG%	10-31 3-10 9-10 18-30	32.3% 30.0% 90% 60.0%
NO. 33 1 3 12	Name Ugonna Onyenso Justin Edwards Adou Thiero Antonio Reeves	F G G G	Min 18:44 28:59 32:25 30:56	FG M-A 0-0 3-8 6-11 6-13	3P M-A 0-0 1-3 1-2 1-2	M-A 3-4 1-2 2-2 4-5	OR 1 1 4 1	DR 1 4 1 0	тот 2 5 5 1	PF 2 1 2 1	FD 2 1 1 4	3 8 15 17	0 0 2 1	1 0 1 0	0 2 1 1	Blo BS 3 0 3 1	cks BA 0 1 1 2	+/- -4 7 -8 6	Ĺ	t FG% 3PT% FT% d FG% 3PT%	10-31 3-10 9-10 18-30 3-7	32.3% 30.0% 90% 60.0% 42.9%
NO. 33 1 3 12 15	Name Ugonna Onyenso Justin Edwards Adou Thiero Antonio Reeves Reed Sheppard	F G G G G G	Min 18:44 28:59 32:25 30:56 28:20	FG M-A 0-0 3-8 6-11 6-13 8-14	3P M-A 0-0 1-3 1-2 1-2 0-3	M-A 3-4 1-2 2-2 4-5 5-5	OR 1 1 4 1 1	DR 1 4 1 0 4	тот 2 5 5 1 5	PF 2 1 2 1 3	FD 2 1 1 4 5	3 8 15 17 21	0 0 2 1 3	1 0 1 0 4	0 2 1 1 2	Blo BS 3 0 3 1 2	cks BA 0 1 1 2 1	+/- -4 7 -8 6 -3	2 ⁿ	¹ FG% 3PT% FT% ^d FG% 3PT% FT%	10-31 3-10 9-10 18-30 3-7 14-18	32.3% 30.0% 90% 60.0% 42.9% 77.8%
NO. 33 1 3 12 15 0	Name Ugonna Onyenso Justin Edwards Adou Thiero Antonio Reeves Reed Sheppard Rob Dillingham	F G G G G	Min 18:44 28:59 32:25 30:56 28:20 18:18	FG M-A 0-0 3-8 6-11 6-13 8-14 2-6	3P M-A 0-0 1-3 1-2 1-2 0-3 2-3	M-A 3-4 1-2 2-2 4-5 5-5 0-0	OR 1 1 4 1 1 0	DR 1 4 1 0 4 2	TOT 2 5 5 1 5 2	PF 2 1 2 1 3 0	FD 2 1 1 4 5 0	3 8 15 17 21 6	0 0 2 1 3 3	1 0 1 0 4 1	0 2 1 1 2 1 2	Blo BS 3 0 3 1 2 0	Cks BA 0 1 1 2 1 0	+/- -4 7 -8 6 -3 -13	2 ⁿ	^t FG% 3PT% FT% ^d FG% 3PT% FT% W FG%	10-31 3-10 9-10 18-30 3-7 14-18 28-61	32.3% 30.0% 90% 60.0% 42.9% 77.8% 45.9%
NO. 33 1 3 12 15 0 21	Name Ugonna Onyenso Justin Edwards Adou Thiero Antonio Reeves Reed Sheppard Rob Dilingham D.J. Wagner	F G G G G G	Min 18:44 28:59 32:25 30:56 28:20 18:18 13:27	FG M-A 0-0 3-8 6-11 6-13 8-14 2-6 1-4	3P M-A 0-0 1-3 1-2 1-2 0-3 2-3 0-2	M-A 3-4 1-2 2-2 4-5 5-5 0-0 1-2	OR 1 1 4 1 1 0 0	DR 1 4 1 0 4 2 0	TOT 2 5 5 1 5 2 0	PF 2 1 2 1 3 0 1	FD 2 1 4 5 0 1	3 8 15 17 21 6 3	0 0 2 1 3 3 1	1 0 1 0 4 1 0	0 2 1 1 2 1 1 1 1	Blo BS 3 0 3 1 2 0 0 0	cks BA 0 1 1 2 1 0 0	+/- -4 7 -8 6 -3 -13 -9	2 ⁿ	* FG% 3PT% FT% d FG% 3PT% FT% W FG% 3PT%	10-31 3-10 9-10 18-30 3-7 14-18 28-61 6-17	32.3% 30.0% 90% 60.0% 42.9% 77.8% 45.9% 35.3%
NO. 33 1 3 12 15 0 21 44	Name Ugorna Onyenso Justin Edwards Adou Thiero Antonio Reeves Reed Sheppard Rob Dillingham D.J. Wagner Zvonimir Ivisic	F G G G G G	Min 18:44 28:59 32:25 30:56 28:20 18:18 13:27 10:42	FG M-A 0-0 3-8 6-11 6-13 8-14 2-6 1-4 1-3	3P M-A 0-0 1-3 1-2 1-2 0-3 2-3 0-2 1-1	M-A 3-4 1-2 2-2 4-5 5-5 0-0 1-2 4-4	OR 1 1 1 1 1 1 0 0 1	DR 1 4 1 0 4 2 0 2	TOT 2 5 5 1 5 2 0 3	PF 2 1 2 1 3 0 1 0	FD 2 1 1 4 5 0 1 2	3 8 15 17 21 6 3 7	0 0 2 1 3 3 1 0	1 0 1 0 4 1 0 1	0 2 1 1 2 1 1 1 1 0	Blo BS 3 0 3 1 2 0 0 0 1	cks BA 0 1 1 2 1 0 0 0	+/- -4 7 -8 6 -3 -13 -9 -6	2 ⁿ	* FG% 3PT% FT% d FG% 3PT% FT% M FG% 3PT% FT%	10-31 3-10 9-10 18-30 3-7 14-18 28-61 6-17 23-28	32.3% 30.0% 90% 60.0% 42.9% 77.8% 45.9% 35.3% 82.1%
NO. 33 1 3 12 15 0 21 44 2	Name Ugona Onyenso Justin Edwards Adou Thiero Antonio Reeves Reed Sheppard Rob Dillingham D.J. Wagner Zvonimir Ivisic Aaron Bradshaw	F G G G G G G	Min 18:44 28:59 30:56 28:20 18:18 13:27 10:42 11:00	FG M-A 0-0 3-8 6-11 6-13 8-14 2-6 1-4 1-3 1-2	3P M-A 0-0 1-3 1-2 1-2 0-3 2-3 0-2 1-1 0-1	M-A 3-4 1-2 2-2 4-5 5-5 0-0 1-2 4-4 1-2	OR 1 1 1 1 1 1 1 0 0 1 2	DR 1 4 1 0 4 2 0 2 0	TOT 2 5 5 1 5 2 0 3 2	PF 2 1 2 1 3 0 1 0 4	FD 2 1 4 5 0 1 2 1	3 8 15 17 21 6 3 7 3	0 0 2 1 3 3 1 0 0	1 0 1 0 4 1 0 1 0	0 2 1 1 2 1 1 1 0 0	Blo BS 3 0 3 1 2 0 0 0 1 0 1 0	cks BA 0 1 2 1 0 0 1 0 1 0 1 0 0 1 0 0 1 0 0 1 0 0 0 0 0 0 0 0 0 0 0 0 0	+/- -4 7 -8 6 -3 -13 -9 -6 6	2 ⁿ	* FG% 3PT% FT% d FG% 3PT% FT% M FG% 3PT% FT%	10-31 3-10 9-10 18-30 3-7 14-18 28-61 6-17 23-28	32.3% 30.0% 90% 60.0% 42.9% 77.8% 45.9% 35.3%
NO. 33 1 3 12 15 0 21 44 2 23	Name Ugonna Onyenso Justin Edwards Adou Thiero Antonio Reeves Reed Sheppard Rob Dillingham D.J. Wagner Zvonimir Ivisic Aaron Bradshaw Jordan Burks	F G G G G G G	Min 18:44 28:59 32:25 30:56 28:20 18:18 13:27 10:42	FG M-A 0-0 3-8 6-11 6-13 8-14 2-6 1-4 1-3	3P M-A 0-0 1-3 1-2 1-2 0-3 2-3 0-2 1-1	M-A 3-4 1-2 2-2 4-5 5-5 0-0 1-2 4-4	OR 1 1 1 1 1 1 1 1 0 0 1 2 0	DR 1 4 1 0 4 2 0 2 0 1	TOT 2 5 5 1 5 2 0 3 2 1	PF 2 1 2 1 3 0 1 0	FD 2 1 1 4 5 0 1 2	3 8 15 17 21 6 3 7 3 2	0 0 2 1 3 3 1 0	1 0 1 0 4 1 0 1 0 1 0 0 0	0 2 1 1 2 1 1 1 1 0	Blo BS 3 0 3 1 2 0 0 0 1	cks BA 0 1 1 2 1 0 0 0	+/- -4 7 -8 6 -3 -13 -9 -6	2 ⁿ	* FG% 3PT% FT% d FG% 3PT% FT% M FG% 3PT% FT%	10-31 3-10 9-10 18-30 3-7 14-18 28-61 6-17 23-28	32.3% 30.0% 90% 60.0% 42.9% 77.8% 45.9% 35.3% 82.1%
NO. 33 1 3 12 15 0 21 44 2 3 Tear	Name Ugonna Onyenso Justin Edwards Adou Thiero Antonio Reeves Reed Sheppard Rob Dillingham D.J. Wagner Zvonimir Ivisic Aaron Bradshaw Jordan Burks T	F G G G G G G	Min 18:44 28:59 30:56 28:20 18:18 13:27 10:42 11:00	FG M-A 0-0 3-8 6-11 6-13 8-14 2-6 1-4 1-3 1-2 0-0	3P M-A 0-0 1-3 1-2 1-2 0-3 2-3 0-2 1-1 0-1 0-0	M-A 3-4 1-2 2-2 4-5 5-5 0-0 1-2 4-4 1-2 2-2	OR 1 1 1 1 1 1 1 1 1 1 1 1 1	DR 1 4 1 0 4 2 0 2 0 2 0 1 4	TOT 2 5 5 1 5 2 0 3 2 1 5	PF 2 1 2 1 3 0 1 0 4 4 4	FD 2 1 1 1 4 5 0 1 2 1 1 2 1 1 1 1 1 1 1 1 1 1 1 1 1 1	3 8 15 17 21 6 3 7 3 2 0	0 0 2 1 3 1 0 0 0 0	1 0 1 0 4 1 0 1 0 0 0 0	0 2 1 1 2 1 1 0 0 0	Blo BS 3 0 3 1 2 0 0 0 1 0 0 0	cks BA 0 1 1 2 1 0 0 0 1 0 0	+/- -4 7 -8 6 -3 -13 -9 -6 6 4	2 ⁿ	* FG% 3PT% FT% d FG% 3PT% FT% M FG% 3PT% FT%	10-31 3-10 9-10 18-30 3-7 14-18 28-61 6-17 23-28	32.3% 30.0% 90% 60.0% 42.9% 77.8% 45.9% 35.3% 82.1%
NO. 33 1 3 12 15 0 21 44 2 23	Name Ugonna Onyenso Justin Edwards Adou Thiero Antonio Reeves Reed Sheppard Rob Dillingham D.J. Wagner Zvonimir Ivisic Aaron Bradshaw Jordan Burks T	F G G G G G G	Min 18:44 28:59 30:56 28:20 18:18 13:27 10:42 11:00	FG M-A 0-0 3-8 6-11 6-13 8-14 2-6 1-4 1-3 1-2	3P M-A 0-0 1-3 1-2 1-2 0-3 2-3 0-2 1-1 0-1	M-A 3-4 1-2 2-2 4-5 5-5 0-0 1-2 4-4 1-2	OR 1 1 1 1 1 1 1 1 0 0 1 2 0	DR 1 4 1 0 4 2 0 2 0 1	TOT 2 5 5 1 5 2 0 3 2 1	PF 2 1 2 1 3 0 1 0 4 4 4	FD 2 1 4 5 0 1 2 1	3 8 15 17 21 6 3 7 3 2	0 0 2 1 3 3 1 0 0 0	1 0 1 0 4 1 0 1 0 0 0 0 8	0 2 1 1 2 1 1 0 0 0 0 8	Blo BS 3 0 3 1 2 0 0 1 0 0 1 0 0 1 0 0	cks BA 0 1 1 2 1 0 0 0 1 0 0 0	+/- -4 7 -8 6 -3 -13 -9 -6 6 4 -4	2 ⁿ	* FG% 3PT% FT% d FG% 3PT% FT% M FG% 3PT% FT%	10-31 3-10 9-10 18-30 3-7 14-18 28-61 6-17 23-28	32.3% 30.0% 90% 60.0% 42.9% 77.8% 45.9% 35.3% 82.1%
NO. 33 1 3 12 15 0 21 44 2 3 Tear	Name Ugonna Onyenso Justin Edwards Adou Thiero Antonio Reeves Reed Sheppard Reb Dillingham D.J. Wagner Zvonimir Ivisic Aaron Bradshaw Jordan Burks n Is	F G G G G G G	Min 18:44 28:59 32:25 30:56 28:20 18:18 13:27 10:42 11:00 07:09	FG M-A 0-0 3-8 6-11 6-13 8-14 2-6 1-4 1-3 1-2 0-0 28-61	3P M-A 0-0 1-3 1-2 1-2 0-3 2-3 0-2 1-1 0-1 0-0	M-A 3-4 1-2 2-2 4-5 5-5 0-0 1-2 4-4 1-2 2-2	OR 1 1 1 1 1 1 1 1 1 1 1 1 1	DR 1 4 1 0 4 2 0 2 0 2 0 1 4	TOT 2 5 5 1 5 2 0 3 2 1 5	PF 2 1 2 1 3 0 1 0 4 4 4	FD 2 1 1 1 4 5 0 1 2 1 1 2 1 1 1 1 1 1 1 1 1 1 1 1 1 1	3 8 15 17 21 6 3 7 3 2 0	0 0 2 1 3 3 1 0 0 0	1 0 1 0 4 1 0 1 0 0 0 0 8	0 2 1 1 2 1 1 0 0 0 0 8	Blo BS 3 0 3 1 2 0 0 1 0 0 1 0 0 1 0 0	cks BA 0 1 1 2 1 0 0 0 1 0 0 0	+/- -4 7 -8 6 -3 -13 -9 -6 6 4	2 ⁿ	* FG% 3PT% FT% d FG% 3PT% FT% M FG% 3PT% FT%	10-31 3-10 9-10 18-30 3-7 14-18 28-61 6-17 23-28	32.3% 30.0% 90% 60.0% 42.9% 77.8% 45.9% 35.3% 82.1%
NO. 33 1 3 12 15 0 21 44 2 3 Tear Tota	Name Ugonna Onyenso Justin Edwards Adou Thiero Antonio Reeves Reed Sheppard Rob Dillingham D.J. Wagner Zvonimir Ivisic Aaron Bradshaw Jordan Burks m is GON	F G G G G C C C C C C C C C C C C C C C	Min 18:44 28:59 30:56 28:20 18:18 13:27 10:42 11:00 07:09	FG M-A 0-0 3-8 6-11 6-13 8-14 2-6 1-4 1-3 1-2 0-0 28-61	3P M-A 0-0 1-3 1-2 1-2 0-3 2-3 0-2 1-1 0-1 0-0 6-17	M-A 3-4 1-2 2-2 4-5 5-5 0-0 1-2 4-4 1-2 2-2	OR 1 1 1 4 1 1 0 0 1 2 0 1 12	DR 1 4 1 0 4 2 0 2 0 2 0 1 4	TOT 2 5 5 1 5 2 0 3 2 1 5 31	PF 2 1 2 1 3 0 1 0 4 4 4	FD 2 1 1 4 5 0 1 2 1 1 1 1 1 1 1 1 1 1 1 1 1 1 1 1 1	3 8 15 17 21 6 3 7 3 2 0 85	0 0 2 1 3 3 1 0 0 0 0 0 10	1 0 1 0 4 1 0 1 0 0 0 8 8	0 2 1 1 2 1 1 0 0 0 0 8	Blo BS 3 0 3 1 2 0 0 1 2 0 0 1 0 0 1 0 5 0 1 0 7 7 10 7 5	Cks BA 0 1 1 2 1 0 0 0 1 0 0 0 5 ::N	+/- -4 7 -8 6 -3 -13 -9 -6 6 4 -4	2 ⁿ	* FG% 3PT% FT% d FG% 3PT% FT% M FG% 3PT% FT%	10-31 3-10 9-10 18-30 3-7 14-18 28-61 6-17 23-28	32.3% 30.0% 90% 60.0% 42.9% 77.8% 45.9% 35.3% 82.1%
NO. 33 1 3 12 15 0 21 44 2 3 Tear Tota	Name Ugonna Onyenso Justin Edwards Adou Thiero Antonio Reeves Reed Sheppard Reb Dillingham D.J. Wagner Zvonimir Ivisic Aaron Bradshaw Jordan Burks n Is	F G G G G C C C C C C C C C C C C C C C	Min 18:44 28:59 30:56 28:20 18:18 13:27 10:42 11:00 07:09	FG M-A 0-0 3-8 6-11 6-13 8-14 2-6 1-4 1-3 1-2 0-0 28-61 (3P M-A 0-0 1-3 1-2 1-2 0-3 2-3 0-2 1-1 0-1 0-0 6-17	M-A 3-4 1-2 2-2 4-5 5-5 0-0 1-2 4-4 1-2 2-2 23-28 s from	OR 1 1 1 4 1 1 0 0 1 2 0 1 12	DR 1 4 1 0 4 2 0 2 0 1 4 19	TOT 2 5 5 1 5 2 0 3 2 1 5 31 NUE	PF 2 1 2 1 3 0 1 4 4 18 KY	FD 2 1 1 4 5 0 1 2 1 1 1 1 1 1 1 1 1 1 1 1 1 1 1 1 1	3 8 15 17 21 6 3 7 3 2 0 85	0 0 2 1 3 1 0 0 0 0 10 Te	1 0 1 0 4 1 0 4 1 0 0 0 0 8 8 echn	0 2 1 1 2 1 1 0 0 0 0 8 ical	Blo BS 3 0 3 1 2 0 0 1 2 0 0 1 0 0 1 0 0 5 Foul	cks BA 0 1 1 2 1 0 0 0 1 0 0 0 1 0 0 0 1 8:::N	+/- -4 7 -8 6 -3 -13 -9 -6 6 4 -4	2 ⁿ	* FG% 3PT% FT% d FG% 3PT% FT% M FG% 3PT% FT%	10-31 3-10 9-10 18-30 3-7 14-18 28-61 6-17 23-28	32.3% 30.0% 90% 60.0% 42.9% 77.8% 45.9% 35.3% 82.1%
NO. 33 1 3 12 15 0 21 44 2 23 Tear Tota Bigg	Name Ugonna Onyenso Justin Edwards Adou Thiero Antonio Reeves Reed Sheppard Rob Dillingham D.J. Wagner Zvonimir Ivisic Aaron Bradshaw Jordan Burks m is GON	F G G G G C C C C C C C C C C C C C C C	Min 18:44 28:59 30:56 28:20 18:18 13:27 10:42 11:00 07:09	FG M-A 0-0 3-8 6-11 6-13 8-14 2-6 1-4 1-3 1-2 0-0 28-61	3P M-A 0-0 1-3 1-2 1-2 0-3 2-3 0-2 1-1 0-1 0-0 6-17 Point	M-A 3-4 1-2 2-2 4-5 5-5 0-0 1-2 4-4 1-2 2-2 23-28 s from overs	OR 1 1 1 4 1 1 0 0 1 2 0 1 12	DR 1 4 1 0 4 2 0 2 0 1 4 19 GO	TOT 2 5 5 1 5 2 0 3 2 1 5 31 N UB 8 8 8 8 8 8 8 8 8 8 8 8 8	PF 2 1 2 1 3 0 1 4 4 18 KY	FD 2 1 1 4 5 0 1 2 1 1 1 1 1 8 Pe	3 8 15 17 21 6 3 7 3 2 0 85	0 0 2 1 3 1 0 0 0 10 Te by I	1 0 1 0 4 1 0 0 0 0 8 8 chni 2 echni	0 2 1 1 2 1 1 2 1 1 0 0 0 0 8 ical	Blo BS 3 0 3 1 2 0 0 1 2 0 0 1 0 0 1 0 0 7 0 0 7 0 0 7 0 0 7 0 7	Cks BA 0 1 1 2 1 0 0 1 0 0 1 0 0 6 (s::N	+/- -4 7 -8 6 -3 -13 -9 -6 6 4 -4	2 ⁿ	* FG% 3PT% FT% d FG% 3PT% FT% M FG% 3PT% FT%	10-31 3-10 9-10 18-30 3-7 14-18 28-61 6-17 23-28	32.3% 30.0% 90% 60.0% 42.9% 77.8% 45.9% 35.3% 82.1%
NO. 33 1 3 12 15 0 21 44 2 23 Tear Tota Bigg	Name Ugonna Onyenso Justin Edwards Adou Thiero Antonio Reeves Reed Sheppard Rob Dillingham D.J. Wagner Zvonimir Ivisic Aaron Bradshaw Jordan Burks m Is GON gest lead 13 (1 st 0.42	F G G G G C C C C C C C C C C C C C C C	Min 18:44 28:59 32:25 30:56 28:20 18:18 13:27 10:42 11:00 07:09 UKV (2 nd 1:	FG M-A 0-0 3-8 6-11 6-13 8-14 2-6 1-4 1-3 1-2 0-0 28-61 (2:30) 2:30)	3P M-A 0-0 1-3 1-2 1-2 0-3 2-3 0-2 1-1 0-1 0-0 6-17 Point Turne Paint	M-A 3-4 1-2 2-2 4-5 5-5 0-0 1-2 4-4 1-2 2-2 23-28 s from overs	OR 1 1 1 1 1 1 1 0 0 1 12 0 1 12	DR 1 4 1 0 4 2 0 2 0 1 4 19 GO GO	TOT 2 5 5 1 5 2 0 3 2 1 5 31 N UB 8 8 8 9 4	PF 2 1 2 1 3 0 1 0 4 4 18 KY 8	FD 2 1 1 4 5 0 1 2 1 1 1 1 1 8 Pe	3 8 15 17 21 6 3 7 3 2 0 85	0 0 2 1 3 1 0 0 0 0 10 Te	1 0 1 0 4 1 0 0 0 0 8 8 chni 2 echni	0 2 1 1 2 1 1 0 0 0 0 8 ical	Blo BS 3 0 3 1 2 0 0 1 2 0 0 1 0 0 1 0 0 5 Foul	Cks BA 0 1 1 2 1 0 0 1 0 0 1 0 0 6 (s::N	+/- -4 7 -8 6 -3 -13 -9 -6 6 4 -4	2 ⁿ	* FG% 3PT% FT% d FG% 3PT% FT% M FG% 3PT% FT%	10-31 3-10 9-10 18-30 3-7 14-18 28-61 6-17 23-28	32.3% 30.0% 90% 60.0% 42.9% 77.8% 45.9% 35.3% 82.1%
NO. 33 1 3 12 15 0 21 44 2 23 Tear Tota Bigg Best	Name Ugonna Onyenso Justin Edwards Adou Thiero Antonio Reeves Reed Shoppard Rob Dillingham D.J. Wagner Zvonimir Ivisic Aaron Bradshaw Jordan Burks m Is GON rest lead 13 (1 ⁴¹ 0.42 Scoring Run 7(1 ⁴¹ 0.815	F G G G G C C C C C C C C C C C C C C C	Min 18:44 28:59 32:25 30:56 28:20 18:18 13:27 10:42 11:00 07:09 UKV (2 nd 1:	FG M-A 0-0 3-8 6-11 6-13 8-14 1-3 1-2 0-0 28-61 (2:30) 2:30)	3P M-A 0-0 1-3 1-2 1-2 0-3 2-3 0-2 1-1 0-1 0-0 6-17 Point Turno Paint Secon	M-A 3-4 1-2 2-2 4-5 5-5 0-0 1-2 4-4 1-2 2-2 23-28 s from overs	OR 1 1 1 1 1 1 1 1 0 0 1 1 2 0 1 1 1 2 0 1 1 2 0 1 1 2 0 1 1 2 0 1 1 1 2 0 1 1 1 2 1 1 1 1 1 1 1 1 1 1 1 1 1	DR 1 4 1 0 4 2 0 2 0 1 4 19 GO GO	TOT 2 5 5 1 5 2 0 3 2 1 5 31 N UH 3 8 8 0 4 5 1 1 5 2 0 3 2 1 5 5 1 5 5 5 5 5 5 5 5 5 5 5 5 5	PF 2 1 2 1 3 0 1 0 4 4 18 KY 8 -0	FD 2 1 1 4 5 0 1 2 1 1 2 1 1 1 1 8 9 9 9 9 9 9 9 9 9 9 9 9 9 9 9 9 9 9	3 8 15 17 21 6 3 7 3 2 0 85	0 0 2 1 3 1 0 0 0 10 Te by I	1 0 1 0 4 1 0 0 0 0 8 8 echni 2 2 4	0 2 1 1 2 1 1 2 1 1 0 0 0 0 8 ical	Blo BS 3 0 3 1 2 0 0 1 2 0 0 1 0 0 1 0 0 7 0 0 7 0 0 7 0 0 7 0 7	cks BA 0 1 1 2 1 1 0 1 1 1 1 1 1 1 1 1 1 1 1 1	+/- -4 7 -8 6 -3 -13 -9 -6 6 4 -4	2 ⁿ	* FG% 3PT% FT% d FG% 3PT% FT% M FG% 3PT% FT%	10-31 3-10 9-10 18-30 3-7 14-18 28-61 6-17 23-28	32.3% 30.0% 90% 60.0% 42.9% 77.8% 45.9% 35.3% 82.1%

GAME 24 #22/20 KENTUCKY 75, RV/NR OLE MISS 63

N	244)					С	01 02/	e Mi 13/24	ketbal SS a Rupp / 24 Mer	t Ke	entu Lex	icky	1							Game Du	me: 9:05 F uration: 2:1 ance: 20,0
	liss - 63		Po	cord: 18	6 /5 6												Off	icials:	Pat Adams, KB B	urdett, Jr.,	, Owen Sh
	1155 - 05		ne	FG	3P	FT	Ro	bou	nde	Fo	ule					Blo	cke		Shootij	na By Pe	eriod
NO.	Name		Min	M-A	M-A	M-A		DR		PF		TP	AS	то	ST	BS	BA	+/-	1 st FG%	11-32	34.4%
4	Jaemyn Brakefield	F	34:08	6-12	1-3	3-7	1	4	5	2	7	16	2	1	2	0	2	-11	3PT%	3-11	27.3%
33	Moussa Cisse	С	17:51	3-10	0-1	1-3	6	0	6	2	2	7	0	1	2	2	3	1	FT%	4-6	66.7%
5	Jaylen Murray	G	24:38	2-10	0-5	2-2	0	0	0	2	1	6	2	0	2	0	2	-10	2 nd FG%	13-33	39.4%
7	Allen Flanigan	G	32:12	5-11	0-1	0-0	0	5	5	2	0	10	6	3	1	1	3	-10	3PT%	2-12	16.7%
11	Matthew Murrell	G	38:54	6-12	3-8	1-2	1	5	6	2	4	16	1	2	1	1	0	-8	FT%	6-12	50%
3	Jamarion Sharp		14:35	0-3	0-1	2-2	1	1	2	2	1	2	0	0	0	2	2	-13	GM FG%	24-65	36.9%
0	Brandon Murray		22:05	1-5	0-2	0-0	0	3	3	1	2	2	3	3	з	0	0	-7	3PT%	5-23	21.7%
2	TJ Caldwell		11:42	0-1	0-1	1-2	1	1	2	2	1	1	0	1	0	0	0	-4	FT%	10-18	55.6%
1	Austin Nunez		03:55	1-1	1-1	0-0	0	2	2	0	0	з	0	0	0	0	0	2	Dead	Ball Rebo	ounds: 3.
Tea	m						4	1	5			0		1							
Tota	als			24-65	5-23	10-18	14	22	36	15	18	63	14	12	11	6	12	-12			
Kont	ucky - 75		Po	cord: 17	7.7.7.4	0							Т	echn	ical	Foul	Is::N	ONE			
venu	JORY - 75		ne	FG	3P	FT	Re	hou	nds	Fo	uls	1		1		Blo	cks		Shootij	ng By Pe	eriod
NO.	Name		Min	M-A	M-A	M-A			тот		FD	ΤР	AS	то	ST	BS	BA	+/-	1 st FG%	15-27	55.6%
4	Tre Mitchell	F	21:02	2-5	0-2	1-1	1	5	6	3	3	5	2	2	0	0	0	10	3PT%	3-9	33.3%
33	Ugonna Onyenso	F	24:03	3-3	0-0	2-4	0	2	2	4	2	8	0	2	0	10	0	3	FT%	10-12	83.3%
1	Justin Edwards	G	23:36	4-7	0-1	4-5	1	1	2	2	3	12	1	2	2	0	1	12	2 nd FG%	13-27	48.1%
12	Antonio Reeves	G	27:57	6-12	1-5	2-2	0	7	7	2	1	15	0	2	0	0	2	8	3PT%	3-9	33.3%
21	D.J. Wagner	G	18:05	1-4	0-1	2-2	0	0	0	0	1	4	4	2	0	0	0	-4	FT%	3-5	60%
0	Rob Dillingham		19:30	4-7	2-3	0-0	0	4	4	3	1	10	4	3	0	0	0	4	GM FG%	28-54	51.9%
15	Reed Sheppard		32:02	5-10	3-6	0-0	0	4	4	2	1	13	5	2	5	0	1	19	3PT%	6-18	33.3%
	Adou Thiero		20:44	1-4	0-0	2-2	0	5	5	2	2	4	1	0	1	0	2	-8	FT%	13-17	76.5%
3			13:02	2-2	0-0	0-1	1	1	2	0	1	4	0	0	0	2	0	16	Dead	Ball Rebo	ounds: 2,
	Aaron Bradshaw		13:02																		
3			13:02				2	2	4			0		0							
3 2	m		13:02	28-54	6-18	13-17	2 5	2 31	4 36	18	15	0 75	17	0 15	8	12	6	12			
3 2 Tea	m		13:02		6-18	13-17	_	_		18	15	÷		15	-		-	12 ONE			

	OM	UKY							
D'and the d		-	Points from	ом	UKY	Period	by Pe	eriod S	coring
	- \/	17 (2 nd 9:38)	Turnovers	22	14		1st	2nd	TOT
Best Scoring Run	10(1st 13:23)	10(1 st 4:50)	Paint	32	32				
Lead Changes	1	3	Second Chance	14	7	ом	29	34	63
Times Tied		1	Fast Breaks	14	14	UKY	43	32	75
Time with Lead	11:19	27:46	Bench	8	31	UKT	43	32	/5

GAME 26 Kentucky at LSU

GAME 25 #20/22 KENTUCKY 70, #13/12 AUBURN 59

N	CAA					c	K 02	entu 17/24	ketbal ICKY Nevilli 24 Mer	at A	a, AL	urn iburn	inal		Offici	ials: S	Reven	Anders	on, Joe	e Lindsay,	Game Du Attend	me: 5:00 F aration: 2: dance: 9,1 /oyard-Ta
Kentu	ucky - 70		Re	cord: 18	3-7 (8-4)																
				FG	3P	FT	Re	bou	nds	Fo	ıls	ΤР	AS	то	ST	Blo	ocks	+/-		Shooti	ng By P	eriod
NO.	. Name		Min	M-A	M-A	M-A	OR	DR	тот	PF	FD		2	.0	51	BS	BA	T /-	1 st	FG%	14-29	48.39
33	Ugonna Onyenso		36:10	3-3	0-0	1-2	4	7	11	3	1	7	1	0	0	2	0	8		3PT%	3-8	37.5%
1	Justin Edwards	G	17:40	2-3	0-1	0-0	2	1	3	5	0	4	0	1	0	0	0	9		FT%	8-12	66.7%
3	Adou Thiero	G	32:36	4-8	0-0	6-6	0	8	8	3	4	14	1	2	0	0	1	7	2 nd	FG%	10-25	40.09
12	Antonio Reeves	G	33:50	8-20	3-6	3-5	1	4	5	4	4	22	1	0	0	0	2	14		3PT%	1-5	20.09
21	D.J. Wagner	G	23:51	1-6	0-3	6-6	1	1	2	3	3	8	1	4	1	0	1	1		FT%	10-12	83.39
0	Rob Dillingham		18:11	4-9	1-2	2-5	0	2	2	4	4	11	з	4	1	0	1	12	GM	FG%	24-54	44.49
15	Reed Sheppard		29:49	2-5	0-1	0-0	1	4	5	1	0	4	3	1	5	0	0	4		3PT%	4-13	30.89
23	Jordan Burks		04:03	0-0	0-0	0-0	0	0	0	0	0	0	0	0	1	0	0	-3		FT%	18-24	75.0%
2	Aaron Bradshaw		03:18	0-0	0-0	0-0	0	0	0	0	0	0	0	0	0	1	0	6	-	Dead	Ball Reb	ounds: 3
44	Zvonimir Ivisic		00:32	0-0	0-0	0-0	0	0	0	0	0	0	0	0	0	0	0	-3				
Tear	m						1	2	3			0		0								
Tota	ale			24-54	4-13	18-24	10	29	39	23	16	70	10	12	8	3	5	11				
ubu	ırn - 59		Re	cord: 20														_	_			
				FG	3P	FT	Re	bou	nds	Fou	IIS					Blo	cks			Shootii	ng By P	eriod
NO.	Name		Min	FG M-A	3P M-A	FT M-A			nds тот	Fou PF	I IS FD	ΤР	AS	то	ST	Blo BS	CKS BA	+/-	1 st	Shootii FG%	ng By P 9-32	
NO. 2		F	Min 23:42									TP	AS	то 1	ST 1			+/- -4	1 st			28.1
-	Jaylin Williams Johni Broome	F		M-A	M-A	M-A	OR	DR	тот	PF	FD		-		-	BS	BA		Ľ	FG%	9-32	28.19 25.09
2	Jaylin Williams		23:42	M-A 1-5	M-A 0-2	M-A 1-2	OR 0	DR 0	тот 0	PF 0	FD 4	3	1	1	1	BS 0	ва 0	-4	Ĺ	FG% 3PT%	9-32 3-12	28.1 25.0 66.7
2	Jaylin Williams Johni Broome	F	23:42 31:22	M-A 1-5 5-13	M-A 0-2 0-3	M-A 1-2 4-4	0R 0 6	DR 0 5	тот 0 11	Р Г О 4	FD 4 3	3 14	1	1	1	вs 0 3	ва 0 1	-4 -5	Ĺ	FG% 3PT% FT%	9-32 3-12 8-12	28.19 25.09 66.79 34.89
2 4 5	Jaylin Williams Johni Broome Chris Moore	F	23:42 31:22 11:37	M-A 1-5 5-13 0-1	M-A 0-2 0-3 0-1	M-A 1-2 4-4 1-2	0R 0 6 1	DR 0 5 1	тот 0 11 2	РF 0 4 1	FD 4 3 1	3 14 1	1 2 0	1 1 1	1 1 1	BS 0 3 0	BA 0 1 0	-4 -5 -9	Ĺ	FG% 3PT% FT% FG%	9-32 3-12 8-12 8-23	28.19 25.09 66.79 34.89
2 4 5 3	Jaylin Williams Johni Broome Chris Moore Tre Donaldson	F F G G	23:42 31:22 11:37 11:08	M-A 1-5 5-13 0-1 0-3	M-A 0-2 0-3 0-1 0-1	M-A 1-2 4-4 1-2 1-2	0R 0 6 1 0	DR 0 5 1 3	тот 0 11 2 3	PF 0 4 1 4	FD 4 3 1	3 14 1	1 2 0	1 1 1 2	1 1 1	BS 0 3 0	BA 0 1 0 0	-4 -5 -9 -6	2 nd	FG% 3PT% FT% FG% 3PT%	9-32 3-12 8-12 8-23 1-10	28.19 25.09 66.79 34.89 10.09 72.29
2 4 5 3 12	Jaylin Williams Johni Broome Chris Moore Tre Donaldson Denver Jones	F F G G	23:42 31:22 11:37 11:08 27:59	M-A 1-5 5-13 0-1 0-3 3-11	M-A 0-2 0-3 0-1 0-1 3-7	M-A 1-2 4-4 1-2 1-2 3-4	OR 0 6 1 0	DR 0 5 1 3 3	тот 0 11 2 3 4	PF 0 4 1 4 0	FD 4 3 1 1 3	3 14 1 1 12	1 2 0 2	1 1 1 2 2	1 1 1 1 0	BS 0 3 0 0 0	BA 0 1 0 0 0	-4 -5 -9 -6 -5	2 nd	FG% 3PT% FT% FG% 3PT% FT%	9-32 3-12 8-12 8-23 1-10 13-18	28.19 25.09 66.79 34.89 10.09 72.29 30.99
2 4 5 3 12 10	Jaylin Williams Johni Broome Chris Moore Tre Donaldson Denver Jones Chad Baker-Maza	F F G G	23:42 31:22 11:37 11:08 27:59 26:12	M-A 1-5 5-13 0-1 0-3 3-11 2-3	M-A 0-2 0-3 0-1 0-1 3-7 1-1	M-A 1-2 4-4 1-2 1-2 3-4 9-9	OR 0 6 1 0 1	DR 0 5 1 3 3 5	тот 0 11 2 3 4 6	PF 0 4 1 4 0 1	FD 4 3 1 3 6	3 14 1 1 12 14	1 2 0 2 3	1 1 1 2 2 2	1 1 1 1 0	BS 0 3 0 0 0 1	BA 0 1 0 0 0 0	-4 -5 -9 -6 -5 -3	2 nd	FG% 3PT% FT% FG% 3PT% FT% FG%	9-32 3-12 8-12 8-23 1-10 13-18 17-55	28.19 25.09 66.79 34.89 10.09 72.29 30.99 18.29
2 4 5 3 12 10 0	Jaylin Williams Johni Broome Chris Moore Tre Donaldson Denver Jones Chad Baker-Maza K.D. Johnson	F F G G	23:42 31:22 11:37 11:08 27:59 26:12 25:31	M-A 1-5 5-13 0-1 0-3 3-11 2-3 3-10	M-A 0-2 0-3 0-1 0-1 3-7 1-1 0-2	M-A 1-2 4-4 1-2 1-2 3-4 9-9 0-0	0R 0 6 1 0 1 1 1	DR 0 5 1 3 3 5 1	TOT 0 11 2 3 4 6 2	PF 0 4 1 4 0 1 3	FD 4 3 1 3 6 0	3 14 1 12 14 6	1 2 0 2 3 1	1 1 2 2 2 1	1 1 1 1 0 1 2	BS 0 3 0 0 0 1 1	BA 0 1 0 0 0 0 1	-4 -5 -9 -6 -5 -3 -5 -5	2 nd	FG% 3PT% FT% FG% 3PT% FG% 3PT% FT%	9-32 3-12 8-12 8-23 1-10 13-18 17-55 4-22 21-30	28.19 25.09 66.79 34.89 10.09 72.29 30.99 18.29 70.09
2 4 5 3 12 10 0 1	Jaylin Williams Johni Broome Chris Moore Tre Donaldson Denver Jones Chad Baker-Maza K.D. Johnson Aden Holloway	F F G G	23:42 31:22 11:37 11:08 27:59 26:12 25:31 14:50	M-A 1-5 5-13 0-1 0-3 3-11 2-3 3-10 1-5	M-A 0-2 0-3 0-1 0-1 3-7 1-1 0-2 0-3	M-A 1-2 4-4 1-2 1-2 3-4 9-9 0-0 2-3	OR 0 6 1 0 1 1 1 0	DR 0 5 1 3 3 5 1 2	TOT 0 11 2 3 4 6 2 2	PF 0 4 1 4 0 1 3 0	FD 4 3 1 3 6 0 1	3 14 1 12 14 6 4	1 2 0 2 3 1 0	1 1 2 2 2 1 0	1 1 1 1 0 1 2 1	BS 0 3 0 0 0 1 1 1 0	BA 0 1 0 0 0 0 1 1	-4 -5 -9 -6 -5 -5 -5 -6	2 nd	FG% 3PT% FT% FG% 3PT% FG% 3PT% FT%	9-32 3-12 8-12 8-23 1-10 13-18 17-55 4-22 21-30	28.19 25.09 66.79 34.89 10.09 72.29 30.99 18.29 70.09
2 4 5 3 12 10 0 1 31	Jaylin Williams Johni Broome Chris Moore Tre Donaldson Denver Jones Chad Baker-Maza K.D. Johnson Aden Holloway Chaney Johnson	F F G G	23:42 31:22 11:37 11:08 27:59 26:12 25:31 14:50 16:18	M-A 1-5 5-13 0-1 0-3 3-11 2-3 3-10 1-5 0-2	M-A 0-2 0-3 0-1 0-1 3-7 1-1 0-2 0-3 0-2	M-A 1-2 4-4 1-2 1-2 3-4 9-9 0-0 2-3 0-1	OR 0 6 1 0 1 1 1 0 0 0	DR 0 5 1 3 5 1 2 2	TOT 0 11 2 3 4 6 2 2 2 2	PF 0 4 1 4 0 1 3 0 2	FD 4 3 1 3 6 0 1 1	3 14 1 12 14 6 4 0	1 2 0 2 3 1 0 1	1 1 2 2 2 1 0 0	1 1 1 1 0 1 2 1 0	BS 0 3 0 0 1 1 1 0 0	BA 0 1 0 0 0 0 1 1 1 0	-4 -5 -9 -6 -5 -3 -5 -5 -6 -7	2 nd	FG% 3PT% FT% FG% 3PT% FG% 3PT% FT%	9-32 3-12 8-12 8-23 1-10 13-18 17-55 4-22 21-30	28.19 25.09 66.79 34.89 10.09 72.29 30.99 18.29 70.09
2 4 5 3 12 10 0 1 31 44	Jaylin Williams Johni Broome Chris Moore Tre Donaldson Denver Jones Chad Baker-Maza K.D. Johnson Aden Holloway Chaney Johnson Dylan Cardwell Lior Berman	F F G G	23:42 31:22 11:37 11:08 27:59 26:12 25:31 14:50 16:18 08:38	M-A 1-5 5-13 0-1 0-3 3-11 2-3 3-10 1-5 0-2 2-2	M-A 0-2 0-3 0-1 0-1 3-7 1-1 0-2 0-3 0-2 0-3 0-2 0-0	M-A 1-2 4-4 1-2 1-2 3-4 9-9 0-0 2-3 0-1 0-3	OR 0 6 1 0 1 1 1 1 0 0 1	DR 0 5 1 3 5 1 2 2 0	TOT 0 11 2 3 4 6 2 2 2 2 1	PF 0 4 1 4 0 1 3 0 2 1	FD 4 3 1 1 3 6 0 1 1 1 2	3 14 1 12 14 6 4 0 4	1 2 0 2 3 1 0 1 1	1 1 2 2 2 1 0 0 1	1 1 1 1 0 1 2 1 0 0	BS 0 3 0 0 1 1 1 0 0 0 0	BA 0 1 0 0 0 0 1 1 1 0 0	-4 -5 -9 -6 -5 -3 -5 -6 -7 -6	2 nd	FG% 3PT% FT% FG% 3PT% FG% 3PT% FT%	9-32 3-12 8-12 8-23 1-10 13-18 17-55 4-22 21-30	28.19 25.09 66.79 34.89 10.09 72.29 30.99 18.29 70.09
2 4 5 3 12 10 0 1 31 44 24	Jaylin Williams Johni Broome Chris Moore Tre Donaldson Denver Jones Chad Baker-Mazz K.D. Johnson Aden Holloway Chaney Johnson Dylan Cardwell Lior Berman m	F F G G	23:42 31:22 11:37 11:08 27:59 26:12 25:31 14:50 16:18 08:38	M-A 1-5 5-13 0-1 0-3 3-11 2-3 3-10 1-5 0-2 2-2	M-A 0-2 0-3 0-1 0-1 3-7 1-1 0-2 0-3 0-2 0-0 0-0 0-0	M-A 1-2 4-4 1-2 1-2 3-4 9-9 0-0 2-3 0-1 0-3	OR 0 6 1 0 1 1 1 0 0 1 1 1 2	DR 0 5 1 3 3 5 1 2 2 0 0 0	TOT 0 11 2 3 4 6 2 2 2 1 1	PF 0 4 1 4 0 1 3 0 2 1	FD 4 3 1 1 3 6 0 1 1 2 1	3 14 1 12 14 6 4 0 4 0	1 2 0 2 3 1 0 1 1	1 1 2 2 2 1 0 0 1 0	1 1 1 1 0 1 2 1 0 0	BS 0 3 0 0 1 1 1 0 0 0 0	BA 0 1 0 0 0 0 1 1 1 0 0	-4 -5 -9 -6 -5 -3 -5 -6 -7 -6	2 nd	FG% 3PT% FT% FG% 3PT% FG% 3PT% FT%	9-32 3-12 8-12 8-23 1-10 13-18 17-55 4-22 21-30	eriod 28.19 25.09 66.79 34.89 10.09 72.29 30.99 18.29 70.09 0unds: 3,
2 4 5 3 12 10 0 1 31 44 24 Teal	Jaylin Williams Johni Broome Chris Moore Tre Donaldson Denver Jones Chad Baker-Mazz K.D. Johnson Aden Holloway Chaney Johnson Dylan Cardwell Lior Berman m	F F G G	23:42 31:22 11:37 11:08 27:59 26:12 25:31 14:50 16:18 08:38	M-A 1-5 5-13 0-1 0-3 3-11 2-3 3-10 1-5 0-2 2-2 0-0	M-A 0-2 0-3 0-1 0-1 3-7 1-1 0-2 0-3 0-2 0-0 0-0 0-0	M-A 1-2 4-4 1-2 1-2 3-4 9-9 0-0 2-3 0-1 0-3 0-0	OR 0 6 1 0 1 1 1 0 0 1 1 1 2	DR 0 5 1 3 3 5 1 2 2 0 0 0 0	TOT 0 11 2 3 4 6 2 2 2 1 1 2	PF 0 4 1 4 0 1 3 0 2 1 0 0	FD 4 3 1 1 3 6 0 1 1 2 1	3 14 1 12 14 6 4 0 4 0 4 0	1 2 0 2 3 1 0 1 1 0 1 1 1 0	1 1 2 2 2 1 0 0 1 0 0 1 0 0 1 1 0 0	1 1 1 1 1 1 1 1 1 1 1 2 1 0 0 0 0 0 8	BS 0 3 0 0 0 0 1 1 1 0 0 0 0 0 0 5	BA 0 1 0 0 0 0 1 1 1 0 0 0 0	-4 -5 -9 -6 -5 -3 -5 -6 -7 -6 1 -11	2 nd	FG% 3PT% FT% FG% 3PT% FG% 3PT% FT%	9-32 3-12 8-12 8-23 1-10 13-18 17-55 4-22 21-30	28.19 25.09 66.79 34.89 10.09 72.29 30.99 18.29 70.09
2 4 5 3 12 10 0 1 31 44 24 Teal	Jaylin Williams Johni Broome Chris Moore Tre Donaldson Denver Jones Chad Baker-Maza K.D. Johnson Aden Holloway Chaney Johnson Dylan Cardwell Lior Berman m bis	F F G G	23:42 31:22 11:37 11:08 27:59 26:12 25:31 14:50 16:18 08:38	M-A 1-5 5-13 0-1 0-3 3-11 2-3 3-10 1-5 0-2 2-2 0-0 17-55	M-A 0-2 0-3 0-1 0-1 3-7 1-1 0-2 0-3 0-2 0-0 0-0 0-0 4-22	M-A 1-2 4-4 1-2 1-2 3-4 9-9 0-0 2-3 0-1 0-3 0-0 21-30	OR 0 6 1 0 1 1 1 0 0 1 1 1 2	DR 0 5 1 3 3 5 1 2 2 0 0 0 22	TOT 0 11 2 3 4 6 2 2 2 1 1 2 36	PF 0 4 1 4 0 1 3 0 2 1 0 16	FD 4 3 1 1 3 6 0 1 1 2 1 23	3 14 1 12 14 6 4 0 4 0 4 0 59	1 2 0 2 3 1 0 1 1 0 1 1 0 1 1 1 0 7 6	1 1 1 2 2 2 1 0 0 0 1 0 0 1 1 0 0 11	1 1 1 1 1 1 0 1 2 1 0 0 0 0 0 8 ical	BS 0 3 0 0 0 0 1 1 0 0 0 0 0 0 5 Foul	BA 0 1 0 0 0 0 1 1 1 0 0 0 0 0 3 Is::N	-4 -5 -9 -6 -5 -3 -5 -6 -7 -6 1 -11	2 nd	FG% 3PT% FT% FG% 3PT% FG% 3PT% FT%	9-32 3-12 8-12 8-23 1-10 13-18 17-55 4-22 21-30	28.19 25.09 66.79 34.89 10.09 72.29 30.99 18.29 70.09
2 4 5 3 12 10 0 1 31 44 24 Tear Tota	Jaylin Williams Johni Broome Chris Moore Tre Donaldson Denver Jones Chad Baker-Maze K.D. Johnson Aden Holloway Chaney Johnson Dylan Cardwell Lior Berman m als	F G G ara	23:42 31:22 11:37 11:08 27:59 26:12 25:31 14:50 16:18 08:38 02:43	M-A 1-5 5-13 0-1 0-3 3-11 2-3 3-10 1-5 0-2 2-2 0-0 17-55 B 2-00	M-A 0-2 0-3 0-1 3-7 1-1 0-2 0-3 0-2 0-0 0-0 4-22 Points	M-A 1-2 4-4 1-2 1-2 3-4 9-9 0-0 2-3 0-1 0-3 0-0 21-30 s from	OR 0 6 1 0 1 1 1 0 0 1 1 1 2	DR 0 5 1 3 3 5 1 2 2 0 0 0 22	TOT 0 11 2 3 4 6 2 2 2 1 1 2 36 / AL	PF 0 4 1 4 0 1 3 0 2 1 0 16 B	FD 4 3 1 1 3 6 0 1 1 2 1 23	3 14 1 12 14 6 4 0 4 0 4 0 59	1 2 0 2 3 1 0 1 1 1 0 1 1 1 0 1 1 1 0 0 1 1 1 0 0 1 1 1 0 0 1 2 3 1 0 0 1 1 1 0 0 0 2 3 1 1 0 0 0 1 1 1 0 0 0 0 0 1 1 1 0 0 0 0 0 0 0 0 0 0 1 0	1 1 2 2 2 1 0 0 1 0 0 1 1 0 0 1 1 0 0 1 1 0 0 0	1 1 1 1 1 1 1 1 1 1 1 1 1 1 1 1 1 1 1	BS 0 3 0 0 0 0 1 1 0 0 0 0 0 0 5 Foul	BA 0 1 0 0 0 0 0 1 1 1 0 0 0 0 1 1 1 0 0 0 1 1 1 0 0 0 1 1 0 0 0 1 0 1 0 0 0 0 1 1 0 0 0 0 1 1 0 0 0 0 1 1 0 0 0 0 1 1 0 0 0 0 0 1 1 0	-4 -5 -9 -6 -5 -3 -5 -6 -7 -6 1 -11	2 nd	FG% 3PT% FT% FG% 3PT% FG% 3PT% FT%	9-32 3-12 8-12 8-23 1-10 13-18 17-55 4-22 21-30	28.14 25.09 66.74 34.84 10.09 72.24 30.99 18.25 70.09
2 4 5 3 12 10 0 1 31 44 24 Tear Tota Bigg	Jaylin Williams Johni Broome Chris Moore Tre Donaldson Denver Jones Chad Baker-Maze K.D. Johnson Aden Holloway Chaney Johnson Dylan Cardwell Lior Berman m als	F F G G ara (Q nd 6:05)	23:42 31:22 11:37 11:08 27:59 26:12 25:31 14:50 16:18 08:38 02:43 AUI 0.(1 st 20	M-A 1-5 5-13 0-1 0-3 3-11 2-3 3-10 1-5 0-2 2-2 0-0 17-55 B 0:00)	M-A 0-2 0-3 0-1 0-1 3-7 1-1 0-2 0-3 0-2 0-0 0-0 0-0 4-22	M-A 1-2 4-4 1-2 1-2 3-4 9-9 0-0 2-3 0-1 0-3 0-0 21-30 s from	OR 0 6 1 0 1 1 1 0 0 1 1 1 2	DR 0 5 1 3 3 5 1 2 2 0 0 0 22	TOT 0 11 2 3 4 6 2 2 2 1 1 2 36	PF 0 4 1 4 0 1 3 0 2 1 0 2 1 0 16	FD 4 3 1 1 3 6 0 1 1 2 1 23	3 14 1 12 14 6 4 0 4 0 4 0 59	1 2 0 2 3 1 0 1 1 0 1 1 0 1 1 1 0 7 6	1 1 1 2 2 2 1 0 0 0 1 0 0 1 1 0 0 11	1 1 1 1 1 1 1 1 1 1 1 1 1 1 1 1 1 1 1	BS 0 3 0 0 0 0 1 1 0 0 0 0 0 0 5 Foul	BA 0 1 0 0 0 0 0 1 1 1 0 0 0 0 1 1 1 0 0 0 1 1 1 0 0 0 1 1 0 0 0 1 0 1 0 0 0 0 1 1 0 0 0 0 1 1 0 0 0 0 1 1 0 0 0 0 1 1 0 0 0 0 0 1 1 0	-4 -5 -9 -6 -5 -3 -5 -6 -7 -6 1 -11	2 nd	FG% 3PT% FT% FG% 3PT% FG% 3PT% FT%	9-32 3-12 8-12 8-23 1-10 13-18 17-55 4-22 21-30	28.14 25.09 66.74 34.84 10.09 72.24 30.99 18.25 70.09
2 4 5 3 12 10 0 1 31 44 24 Teal Tota Bigg	Jaylin Williams Johni Broome Chris Moore Tre Donaldson Denver Jones Chad Baker-Maze K.D. Johnson Aden Holloway Chaney Johnson Dylan Cardwell Lior Berman m als	F F G G ara (Q nd 6:05)	23:42 31:22 11:37 11:08 27:59 26:12 25:31 14:50 16:18 08:38 02:43	M-A 1-5 5-13 0-1 0-3 3-11 2-3 3-10 1-5 0-2 2-2 0-0 17-55 B 0:00) 1:59)	MA 0-2 0-3 0-1 0-1 3-7 1-1 0-2 0-3 0-2 0-0 0-0 0-0 0-0 0-0 0-0 Points	M-A 1-2 4-4 1-2 1-2 3-4 9-9 0-0 2-3 0-1 0-3 0-0 21-30 s from	OR 0 6 1 0 1 1 1 0 0 1 1 1 2 14	DR 0 5 1 3 3 5 1 2 2 0 0 0 22 UK 23	TOT 0 11 2 3 4 6 2 2 2 1 1 2 36 / AL	PF 0 4 1 4 0 1 3 0 2 1 0 1 1 0 1 1 0 1 1 0 1 1 0 1 0 1 1 0 1 1 0 1 0 1 0 1 0 1 0 1 0 1 0 1 0 1 0 0 0 1 0 0 0 1 0 0 0 0 0 0 0 0 0 0 0 0 0	FD 4 3 1 1 3 6 0 1 1 2 1 2 3 Per	3 14 1 12 14 6 4 0 4 0 4 0 59	1 2 0 2 3 1 0 1 1 1 0 1 1 1 0 1 1 1 0 0 1 1 1 0 0 1 1 1 0 0 1 2 3 1 0 0 1 1 1 0 0 0 2 3 1 1 0 0 0 1 1 1 0 0 0 0 0 1 1 1 0 0 0 0 0 0 0 0 0 0 1 0	1 1 2 2 2 1 0 0 1 0 0 1 1 0 0 1 1 0 0 1 1 0 0 0 1 1 0 0 0	1 1 1 1 1 1 1 2 1 0 0 0 0 0 8 ical d Soo	BS 0 3 0 0 0 0 1 1 0 0 0 0 0 0 5 Foul	BA 0 1 0 0 0 0 0 1 1 1 0 0 0 0 1 1 1 0 0 0 1 1 1 0 0 0 1 1 0 0 0 1 0 1 0 0 0 0 1 1 0 0 0 0 1 1 0 0 0 0 1 1 0 0 0 0 1 1 0 0 0 0 0 1 1 0	-4 -5 -9 -6 -5 -3 -5 -6 -7 -6 1 -11	2 nd	FG% 3PT% FT% FG% 3PT% FG% 3PT% FT%	9-32 3-12 8-12 8-23 1-10 13-18 17-55 4-22 21-30	28.19 25.09 66.79 34.89 10.09 72.29 30.99 18.29 70.09
2 4 5 3 12 10 0 1 31 31 44 24 Teau Tota Bigg Bess Lead	Jaylin Williams Johni Broome Chris Moore Tre Donaldson Denver Jones Chad Baker-Maza K.D. Johnson Aden Holloway Chaney Johnson Aden Holloway Chaney Johnson Bylan Cardwell Lior Berman m als gest lead 16 (scring Run g) (1	UKY (2 nd 6:05) 1 st 14:27)	23:42 31:22 11:37 11:08 27:59 26:12 25:31 14:50 16:18 08:38 02:43 AUI 0.(1 st 20	MA 1-5 5-13 0-1 0-3 3-11 2-3 3-10 1-5 0-2 2-2 0-0 17-55 B 0:00) 0:59)	MA 0-2 0-3 0-1 0-1 3-7 1-1 0-2 0-3 0-2 0-0 0-0 0-0 0-0 4-22 Points Secor	M-A 1-2 4-4 1-2 1-2 3-4 9-9 0-0 2-3 0-1 0-3 0-0 21-30 21-30 s from vers	OR 0 6 1 0 1 1 1 0 0 1 1 1 2 14	DR 0 5 1 3 3 5 1 2 2 0 0 0 22 22 0 0 0 22 23 36	TOT 0 11 2 3 4 6 2 2 2 1 1 2 36 / / / / / / / /	PF 0 4 1 4 0 1 3 0 2 1 0 16 0 6 0 0 0	FD 4 3 1 1 3 6 0 1 1 2 1 2 3 Per UI	3 14 1 12 14 6 4 0 4 0 59 59	1 2 0 2 3 1 0 1 1 0 1 1 0 1 1 1 0 1 1 1 0 by F	1 1 2 2 2 1 0 0 1 0 0 1 1 0 0 11 0 0 11 echn	1 1 1 1 1 0 1 2 1 0 0 0 0 0 0 0 0 0 0 0	BS 0 3 0 0 0 0 1 1 1 0 0 0 0 0 0 5 Foul	BA 0 1 0 0 0 0 0 1 1 1 0 0 0 0 1 1 1 0 0 0 1 1 1 0 0 0 1 1 0 0 0 1 0 1 0 0 0 0 1 1 0 0 0 0 1 1 0 0 0 0 1 1 0 0 0 0 1 1 0 0 0 0 0 1 1 0	-4 -5 -9 -6 -5 -3 -5 -6 -7 -6 1 -11	2 nd	FG% 3PT% FT% FG% 3PT% FG% 3PT% FT%	9-32 3-12 8-12 8-23 1-10 13-18 17-55 4-22 21-30	28.19 25.09 66.79 34.89 10.09 72.29 30.99 18.29 70.09

GAME 28 Kentucky at mississippi state

GAME 27 Alabama at kentucky



2023-24 Kentucky Men's Basketball **Combined Team Statistics** All games

Game Records					Score by Periods				
Record	Overall	Home	Away	Neutral	Team	1st	2nd	ОТ	тот
ALL GAMES	18-7	11-4	5-2	2-1	Kentucky	1073	1102	29	2204
CONFERENCE	8-4	4-2	4-2	0-0			-	-	
NON-CONFERENCE	10-3	7-2	1-0	2-1	Opponents	900	1005	29	1934

Team Box Score

Team Statistics

Steals

Blocks

Steals per game

Blocks per game

Home win streak

Home games-Avg/Game

Neutral site-Avg/Game

Winning streak

Attendance

No	Blaver				Tota		3-Poi	nt	F-Thre	w		Rebo	ounds									
NO.	Player	GP-GS	MIN	AVG	FG-FGA	FG%	3FG-3FGA	3FG%	FT-FTA	FT%	OFF	DEF	тот	AVG	PF	DQ	A	то	BLK	STL	PTS	AVG
12	REEVES, Antonio	25-25	783:36	31.3	173-351	.493	65-148	.439	77-89	.865	19	89	108	4.3	44	1	39	31	7	15	488	19.5
0	DILLINGHAM, Rob	24-1	559:01	23.3	129-266	.485	47-105	.448	47-65	.723	4	68	72	3.0	61	2	96	46	2	28	352	14.7
15	SHEPPARD, Reed	25-5	709:38	28.4	103-196	.526	54-105	.514	42-52	.808	9	100	109	4.4	46	1	103	45	20	65	302	12.1
4	MITCHELL, Tre	22-22	727:44	33.1	95-191	.497	25-75	.333	49-67	.731	39	127	166	7.5	54	0	68	30	25	18	264	12.0
21	WAGNER, D.J.	21-20	567:04	27.0	87-207	.420	18-64	.281	39-53	.736	4	32	36	1.7	28	0	73	34	5	21	231	11.0
1	EDWARDS, Justin	24-23	522:53	21.8	75-166	.452	16-57	.281	28-37	.757	30	55	85	3.5	55	2	20	22	6	21	194	8.1
3	THIERO, Adou	17-13	384:29	22.6	44-91	.484	5-14	.357	37-46	.804	27	65	92	5.4	36	0	18	12	16	11	130	7.6
2	BRADSHAW, Aaron	18-10	309:44	17.2	40-72	.556	3-12	.250	17-30	.567	30	42	72	4.0	41	0	4	6	14	8	100	5.6
44	IVISIC, Zvonimir	7-0	57:48	8.3	12-21	.571	5-7	.714	6-8	.750	10	11	21	3.0	9	1	4	7	7	2	35	5.0
33	ONYENSO, Ugonna	16-6	295:48	18.5	26-45	.578	0-1	.000	16-27	.593	30	52	82	5.1	24	0	3	9	50	4	68	4.3
23	BURKS, Jordan	18-0	133:49	7.4	15-22	.682	2-4	.500	5-9	.556	9	22	31	1.7	23	0	5	4	4	3	37	2.1
20	HART, Joey	7-0	09:38	1.4	1-2	.500	1-1	1.000	0-0	.000	0	0	0	0.0	0	0	0	1	0	0	3	0.4
14	CANADA, Brennan	5-0	03:51	0.8	0-0	.000	0-0	.000	0-0	.000	0	2	2	0.4	0	0	1	0	0	0	0	0.0
22	HORN, Walker	4-0	03:15	0.8	0-0	.000	0-0	.000	0-0	.000	0	0	0	0.0	0	0	0	0	0	0	0	0.0
25	WATKINS, Kareem	5-0	03:51	0.8	0-2	.000	0-2	.000	0-0	.000	0	0	0	0.0	0	0	1	0	0	0	0	0.0
13	DARBYSHIRE, Grant	4-0	02:49	0.7	0-0	.000	0-0	.000	0-0	.000	0	0	0	0.0	0	0	0	0	0	0	0	0.0
Теа	im										47	42	89					6				
Tot	al	25	5075		800-1632	.490	241-595	.405	363-483	.752	258	707	965	38.6	421	7	435	253	156	196	2204	88.2
Op	ponents	25	5075		674-1619	.416	209-664	.315	377-533	.707	310	631	941	37.6	422	5	366	305	100	157	1934	77.4

157

6.3

100

4.0

94938

7-13563

3-14948

.

196

7.8

156

6.2

2

1

297706

15-19847

	UK	OPP
Scoring	2204	1934
Points per game	88.2	77.4
Scoring margin	+10.8	-
Field goals-att	800-1632	674-1619
Field goal pct	.490	.416
3 point fg-att	241-595	209-664
3-point FG pct	.405	.315
3-pt FG made per game	9.6	8.4
Free throws-att	363-483	377-533
Free throw pct	.752	.707
F-Throws made per game	14.5	15.1
Rebounds	965	941
Rebounds per game	38.6	37.6
Rebounding margin	+1.0	-
Assists	435	366
Assists per game	17.4	14.6
Turnovers	253	305
Turnovers per game	10.1	12.2
Turnover margin	+2.1	-
Assist/turnover ratio	1.7	1.2

Team	Results
Date	

Date	Opponent	Score	Att.	
11/06/2023	New Mexico St.	W	86-46	18438
11/10/2023	Tex. A&M-Commerce	W	81-61	19646
11/14/2023	vs Kansas	L	84-89	18780
11/17/2023	Stonehill	W	101-67	18960
11/20/2023	Saint Joseph's	Wot	96-88	18680
11/24/2023	Marshall	W	118-82	20246
11/28/2023	Miami (FL)	w	95-73	20119
12/02/2023	UNCW	L	73-80	19990
12/09/2023	vs Penn	w	81-66	9007
12/16/2023	vs North Carolina	W	87-83	17058
12/21/2023	at Louisville	w	95-76	17293
12/29/2023	Illinois St.	W	96-70	20659
01/06/2024	at Florida	W	87-85	10106
01/09/2024	Missouri	W	90-77	20086
01/13/2024	at Texas A&M	Lot	92-97	9540
01/17/2024	Mississippi St.	W	90-77	20016
01/20/2024	Georgia	W	105-96	20283
01/23/2024	at South Carolina	L	62-79	18000
01/27/2024	at Arkansas	w	63-57	19200
01/31/2024	Florida	Lot	91-94	20068
02/03/2024	Tennessee	L	92-103	20265
02/06/2024	at Vanderbilt	w	109-77	11678
02/10/2024	Gonzaga	L	85-89	20186
02/13/2024	Ole Miss	W	75-63	20064
02/17/2024	at Auburn	W	70-59	9121





2023-24 Kentucky Men's Basketball Combined Team Statistics Specific games

Game Records				Score by Periods								
Record	Overall	Home	Away	Neutral	Team	1st	2nd	ОТ	тот			
ALL GAMES	3-2	1-2	2-0	0-0	Kentucky	210	221	0	401			
CONFERENCE	3-1	1-1	2-0	0-0	,			0	431			
NON-CONFERENCE	0-1	0-1	0-0	0-0	Opponents	184	207	0	391			

Team Box Score

No	Player				Tota	al	3-Point		F-Th	row		Reb	ounds	5								
NO.	Player	GP-GS	MIN	AVG	FG-FGA	FG%	3FG-3FGA	3FG%	FT-FTA	FT%	OFF	DEF	тот	AVG	PF	DQ	Α	то	BLK	STL	PTS	AVG
12	REEVES, Antonio	5-5	158:50	31.8	37-79	.468	12-27	.444	13-16	.813	4	17	21	4.2	10	0	7	3	2	3	99	19.8
0	DILLINGHAM, Rob	5-0	112:60	22.6	31-54	.574	15-21	.714	5-10	.500	0	12	12	2.4	14	1	23	10	0	4	82	16.4
15	SHEPPARD, Reed	5-3	163:38	32.7	23-49	.469	9-22	.409	5-6	.833	3	21	24	4.8	14	1	20	14	5	17	60	12.0
1	EDWARDS, Justin	5-5	107:43	21.5	17-36	.472	3-12	.250	11-13	.846	4	10	14	2.8	15	1	4	4	0	6	48	9.6
3	THIERO, Adou	5-3	127:21	25.5	14-31	.452	1-3	.333	17-18	.944	7	21	28	5.6	11	0	9	3	3	3	46	9.2
44	IVISIC, Zvonimir	3-0	23:16	7.8	6-10	.600	2-2	1.000	4-4	1.000	7	3	10	3.3	5	1	2	4	2	0	18	6.0
21	WAGNER, D.J.	3-2	55:23	18.5	3-14	.214	0-6	.000	9-10	.900	1	1	2	0.7	4	0	6	6	0	2	15	5.0
33	ONYENSO, Ugonna	5-5	112:29	22.5	8-11	.727	0-0	.000	6-10	.600	12	15	27	5.4	11	0	2	7	19	1	22	4.4
2	BRADSHAW, Aaron	5-0	62:15	12.4	8-13	.615	0-2	.000	5-9	.556	9	8	17	3.4	8	0	0	0	3	0	21	4.2
23	BURKS, Jordan	4-0	27:01	6.8	6-6	1.000	1-1	1.000	2-2	1.000	0	7	7	1.8	6	0	0	1	0	1	15	3.8
4	MITCHELL, Tre	2-2	44:39	22.3	2-8	.250	0-4	.000	1-2	.500	3	8	11	5.5	4	0	3	3	0	0	5	2.5
14	CANADA, Brennan	1-0	00:36	0.6	0-0	.000	0-0	.000	0-0	.000	0	1	1	1.0	0	0	0	0	0	0	0	0.0
20	HART, Joey	2-0	02:36	1.3	0-0	.000	0-0	.000	0-0	.000	0	0	0	0.0	0	0	0	0	0	0	0	0.0
25	WATKINS, Kareem	1-0	00:36	0.6	0-1	.000	0-1	.000	0-0	.000	0	0	0	0.0	0	0	0	0	0	0	0	0.0
13	DARBYSHIRE, Grant	1-0	00:36	0.6	0-0	.000	0-0	.000	0-0	.000	0	0	0	0.0	0	0	0	0	0	0	0	0.0
Теа	im										9	11	20					1				
Tot	al	5	1000		155-312	.497	43-101	.426	78-100	.780	59	135	194	38.8	102	4	76	56	34	37	431	86.2
Op	ponents	5	1000		131-324	.404	36-127	.283	93-128	.727	77	110	187	37.4	79	1	76	52	26	36	391	78.2

Team Statistics

Team Results

	UK	OPP
Scoring	431	391
Points per game	86.2	78.2
Scoring margin	+8.0	-
Field goals-att	155-312	131-324
Field goal pct	.497	.404
3 point fg-att	43-101	36-127
3-point FG pct	.426	.283
3-pt FG made per game	8.6	7.2
Free throws-att	78-100	93-128
Free throw pct	.780	.727
F-Throws made per game	15.6	18.6
Rebounds	194	187
Rebounds per game	38.8	37.4
Rebounding margin	+1.4	-
Assists	76	76
Assists per game	15.2	15.2
Turnovers	56	52
Turnovers per game	11.2	10.4
Turnover margin	-0.8	-
Assist/turnover ratio	1.4	1.5
Steals	37	36
Steals per game	7.4	7.2
Blocks	34	26
Blocks per game	6.8	5.2
Winning streak	2	-
Home win streak	1	-
Attendance	60515	20799
Home games-Avg/Game	3-20172	2-10400
Neutral site-Avg/Game	-	0-0

leam Results				
Date	Opponent		Score	Att.
02/03/2024	Tennessee	L	92-103	20265
02/06/2024	at Vanderbilt	W	109-77	11678
02/10/2024	Gonzaga	L	85-89	20186
02/13/2024	Ole Miss	W	75-63	20064
02/17/2024	at Auburn	W	70-59	9121





2023-24 Kentucky Men's Basketball Combined Team Statistics In Conference games

Game Records				_ Score by Periods								
Record	Overall	Home	Away	Neutral	Team	1st	2nd	ОТ	тот			
ALL GAMES	8-4	4-2	4-2	0-0	Kentucky	498	518	10	1026			
CONFERENCE	8-4	4-2	4-2	0-0	,							
NON-CONFERENCE	0-0	0-0	0-0	0-0	Opponents	434	512	18	964			

Team Box Score

No	Player				Tota	I	3-Poi	nt	F-Thre	ow		Rebo	ounds	5								
NO.	Flayer	GP-GS	MIN	AVG	FG-FGA	FG%	3FG-3FGA	3FG%	FT-FTA	FT%	OFF	DEF	тот	AVG	PF	DQ	Α	то	BLK	STL	PTS	AVG
12	REEVES, Antonio	12-12	386:50	32.2	86-183	.470	30-72	.417	41-46	.891	5	50	55	4.6	26	0	19	19	4	7	243	20.3
0	DILLINGHAM, Rob	11-0	264:19	24.0	64-126	.508	24-55	.436	22-32	.688	0	24	24	2.2	31	1	39	26	1	8	174	15.8
4	MITCHELL, Tre	10-10	324:24	32.4	39-87	.448	9-33	.273	24-30	.800	21	60	81	8.1	25	0	26	15	9	5	111	11.1
15	SHEPPARD, Reed	12-3	364:57	30.4	43-92	.467	26-52	.500	19-27	.704	5	43	48	4.0	28	1	48	22	7	30	131	10.9
21	WAGNER, D.J.	9-9	259:05	28.8	36-83	.434	6-23	.261	19-25	.760	1	12	13	1.4	14	0	33	19	0	8	97	10.8
3	THIERO, Adou	6-4	122:28	20.4	11-29	.379	1-2	.500	16-19	.842	7	24	31	5.2	14	0	8	2	2	3	39	6.5
1	EDWARDS, Justin	11-10	200:20	18.2	25-58	.431	6-19	.316	12-14	.857	7	18	25	2.3	28	2	8	9	1	7	68	6.2
2	BRADSHAW, Aaron	12-7	200:59	16.7	25-45	.556	1-8	.125	10-17	.588	16	33	49	4.1	23	0	4	3	8	5	61	5.1
33	ONYENSO, Ugonna	12-5	249:45	20.8	24-42	.571	0-1	.000	12-19	.632	28	47	75	6.3	19	0	2	8	39	4	60	5.0
44	IVISIC, Zvonimir	6-0	47:06	7.9	11-18	.611	4-6	.667	2-4	.500	9	9	18	3.0	9	1	4	6	6	2	28	4.7
23	BURKS, Jordan	7-0	25:22	3.6	6-7	.857	1-1	1.000	1-2	.500	1	6	7	1.0	3	0	1	1	0	1	14	2.0
14	CANADA, Brennan	1-0	00:36	0.6	0-0	.000	0-0	.000	0-0	.000	0	1	1	1.0	0	0	0	0	0	0	0	0.0
20	HART, Joey	2-0	02:36	1.3	0-0	.000	0-0	.000	0-0	.000	0	0	0	0.0	0	0	0	0	0	0	0	0.0
25	WATKINS, Kareem	1-0	00:36	0.6	0-1	.000	0-1	.000	0-0	.000	0	0	0	0.0	0	0	0	0	0	0	0	0.0
13	DARBYSHIRE, Grant	1-0	00:36	0.6	0-0	.000	0-0	.000	0-0	.000	0	0	0	0.0	0	0	0	0	0	0	0	0.0
Теа	im										27	21	48					2				
Tot	tal	12	2450		370-771	.480	108-273	.396	178-235	.757	127	348	475	39.6	220	5	192	132	77	80	1026	85.5
Ор	ponents	12	2450		330-796	.415	104-322	.323	200-284	.704	161	299	460	38.3	206	1	181	125	61	86	964	80.3

Team Statistics

	UK	OPP
Scoring	1026	964
Points per game	85.5	80.3
Scoring margin	+5.2	-
Field goals-att	370-771	330-796
Field goal pct	.480	.415
3 point fg-att	108-273	104-322
3-point FG pct	.396	.323
3-pt FG made per game	9.0	8.7
Free throws-att	178-235	200-284
Free throw pct	.757	.704
F-Throws made per game	14.8	16.7
Rebounds	475	460
Rebounds per game	39.6	38.3
Rebounding margin	+1.3	-
Assists	192	181
Assists per game	16.0	15.1
Turnovers	132	125
Turnovers per game	11.0	10.4
Turnover margin	-0.6	-
Assist/turnover ratio	1.5	1.4
Steals	80	86
Steals per game	6.7	7.2
Blocks	77	61
Blocks per game	6.4	5.1
Winning streak	3	-
Home win streak	1	-
Attendance	120782	77645
Home games-Avg/Game	6-20130	6-12941
Neutral site-Avg/Game	-	0-0

Team Results				
Date	Opponent		Score	Att.
01/06/2024	at Florida	W	87-85	10106
01/09/2024	Missouri	W	90-77	20086
01/13/2024	at Texas A&M	Lot	92-97	9540
01/17/2024	Mississippi St.	w	90-77	20016
01/20/2024	Georgia	w	105-96	20283
01/23/2024	at South Carolina	L	62-79	18000
01/27/2024	at Arkansas	w	63-57	19200
01/31/2024	Florida	Lot	91-94	20068
02/03/2024	Tennessee	L	92-103	20265
02/06/2024	at Vanderbilt	W	109-77	11678
02/13/2024	Ole Miss	W	75-63	20064
02/17/2024	at Auburn	W	70-59	9121



THE STAT CREW SYSTEM Kentucky Team Game-by-Game Comparison (as of Feb 17, 2024) All games

Opponent	1st 2nd	Score	Mar	Total FG	FG Pct	3-Pointers	3FG Pct	Free Throws	FT Pct	Rebo	unds	Assist	T/Over	Block	Steal	Fouls
NEW MEXICO ST.	37/29 49/1	7 86-46	+40	32-65/18-56	.492/.321	9-29/5-23	.310/.217	13-19/5-5	.684/1000	43/33	+10	17/10	6/18	3/2	13/2	11/16
TEX. A&M-COMMERCE	38/30 43/3	1 81-61	+20	32-67/23-56	.478/.411	8-23/10-27	.348/.370	9-10/5-11	.900/.455	36/33	+3	12/12	3/14	3/2	8/1	10/12
Kansas	48/41 36/4	8 84-89	(5)	25-76/28-59	.329/.475	12-38/6-18	.316/.333	22-30/27-36	.733/.750	42/45	(3)	14/22	8/14	3/4	9/7	22/23
STONEHILL	58/37 43/3	0 101-67	+34	39-61/24-64	.639/.375	17-32/11-39	.531/.282	6-8/8-12	.750/.667	36/29	+7	26/14	14/14	6/3	8/9	8/8
SAINT JOSEPH'S	41/38 36/3	9 96-88	+8	33-64/32-75	.516/.427	12-25/15-37	.480/.405	18-27/9-12	.667/.750	37/42	(5)	24/20	9/14	8/3	12/5	10/21
MARSHALL	69/41 49/4	1 118-82	+36	45-74/29-69	.608/.420	16-27/9-26	.593/.346	12-15/15-23	.800/.652	37/38	(1)	27/18	9/16	6/5	11/6	16/13
MIAMI (FL)	42/37 53/3	6 95-73	+22	37-62/26-59	.597/.441	9-21/5-19	.429/.263	12-17/16-21	.706/.762	29/35	(6)	26/8	8/15	5/1	9/5	18/15
UNCW	33/41 40/3	9 73-80	(7)	24-59/28-65	.407/.431	5-17/11-31	.294/.355	20-25/13-20	.800/.650	39/40	(1)	14/8	13/12	4/0	6/6	19/21
Penn	39/29 42/3	7 81-66	+15	34-69/26-57	.493/.456	8-20/9-28	.400/.321	5-10/5-9	.500/.556	41/31	+10	16/18	10/15	5/4	9/8	13/15
North Carolina	40/38 47/4	5 87-83	+4	30-72/27-57	.417/.474	8-23/8-24	.348/.333	19-26/21-27	.731/.778	42/32	+10	15/12	14/17	9/5	7/7	19/22
Louisville	53/33 42/4	3 95-76	+19	35-68/25-59	.515/.424	12-25/4-17	.480/.235	13-16/22-31	.813/.710	37/35	+2	19/14	13/13	8/2	9/6	21/14
ILLINOIS ST.	45/30 51/4	96-70	+26	36-63/26-79	.571/.329	11-25/8-35	.440/.229	13-17/10-18	.765/.556	40/45	(5)	23/13	6/8	9/2	7/3	16/18
Florida	37/45 50/4	0 87-85	+2	31-68/29-68	.456/.426	5-20/9-31	.250/.290	20-28/18-29	.714/.621	40/43	(3)	6/11	9/11	2/3	6/8	17/23
MISSOURI	47/42 43/3	5 90-77	+13	28-56/26-61	.500/.426	7-23/8-28	.304/.286	27-32/17-22	.844/.773	42/27	+15	14/14	13/11	3/6	6/6	17/22
Texas A&M	45/46 44/4	3 92-97	(5)	32-76/33-82	.421/.402	15-39/12-32	.385/.375	13-21/19-30	.619/.633	46/54	(8)	22/11	11/9	9/7	6/9	21/19
MISSISSIPPI ST.	47/29 43/4	3 90-77	+13	30-54/31-69	.556/.449	7-23/9-27	.304/.333	23-27/6-10	.852/.600	33/33	-	20/22	10/9	7/1	5/9	9/18
GEORGIA	54/35 51/6	1 105-96	+9	39-63/31-62	.619/.500	14-25/7-24	.560/.292	13-17/27-35	.765/.771	31/29	+2	27/16	14/12	6/3	9/8	22/17
South Carolina	25/33 37/4	6 62-79	(17)	25-62/29-60	.403/.483	4-13/11-24	.308/.458	8-9/10-14	.889/.714	33/36	(3)	7/20	8/9	6/6	5/5	17/14
Arkansas	24/26 39/3	1 63-57	+6	23-63/20-60	.365/.333	9-20/4-19	.450/.211	8-12/13-18	.667/.722	39/44	(5)	13/9	9/13	6/9	8/5	19/15
FLORIDA	41/36 43/4	3 91-94	(3)	35-78/32-78	.449/.410	10-26/12-28	.385/.429	11-17/18-22	.647/.818	48/50	(2)	17/17	9/9	14/6	6/6	14/17
TENNESSEE	42/46 50/5	7 92-103	(11)	34-69/36-74	.493/.486	12-27/12-30	.444/.400	12-19/19-26	.632/.731	38/44	(6)	17/22	9/7	6/4	3/6	24/21
Vanderbilt	54/38 55/3	9 109-77	+32	41-74/22-62	.554/.355	15-26/11-34	.577/.324	12-12/22-30	1000/.733	50/28	+22	22/14	12/12	3/5	10/5	19/9
GONZAGA	32/42 53/4	7 85-89	(4)	28-61/32-68	.459/.471	6-17/4-18	.353/.222	23-28/21-24	.821/.875	31/43	(12)	10/15	8/10	10/6	8/6	18/18
OLE MISS	43/29 32/3	4 75-63	+12	28-54/24-65	.519/.369	6-18/5-23	.333/.217	13-17/10-18	.765/.556	36/36	-	17/14	15/12	12/6	8/11	18/15
Auburn	39/29 31/3	0 70-59	+11	24-54/17-55	.444/.309	4-13/4-22	.308/.182	18-24/21-30	.750/.700	39/36	+3	10/11	12/11	3/5	8/8	23/16

Note: Game totals are displayed in the format TEAM/OPPONENT for each category