

KENTUCKY

MEN'S BASKETBALL

8 NATIONAL CHAMPIONSHIPS | 49 SEC TITLES | 31 SEC TOURNAMENT CHAMPIONSHIPS | 57 ALL-AMERICANS | 143 NBA DRAFT PICKS

at Bucknell: 2nd

REGULAR-SEASON SCHEDULE

N	OVEN	ИΒΕ	R		
4	23/23	-/-	WRIGHT STATE	ESPNU	W, 103-62
9	23/23	-/-	BUCKNELL	SECN+	4 p.m.
12	-/-	-/-	vs. Duke1	ESPN	9 p.m.
19	-/-	-/-	LIPSCOMB ²	SECN+	7 p.m.
22	-/-	-/-	JACKSON STATE ³	SECN+	7 p.m.
26	-/-	-/-	WKU ²	ESPNU	6:30 p.m.
29	-/-	-/-	GEORGIA STATE	SECN	7 p.m.
D	ECEM	IBE	R		
3	-/-	-/-	at Clemson ⁴	ESPN	9:30 p.m.
7	-/-	-/-	vs. Gonzaga⁵	ESPN2	10 p.m.
11	-/-	-/-	COLGATE	ESPN2	8 p.m.
14	-/-	-/-	LOUISVILLE	ESPN	5:15 p.m.
21	-/-	-/-	vs. Ohio State ⁶	CBS	5:30 p.m.
31	-/-	-/-	BROWN	ESPNU	2 p.m.
JA	ANUA	RY			
4	-/-	-/-	FLORIDA*	ESPN	11 a.m.
7	-/-	-/-	at Georgia*	SECN	7 p.m.
11	-/-	-/-	at Mississippi State*	SECN	8:30 p.m.
14	-/-	-/-	TEXAS A&M*	ESPN2/U	7 p.m.
18	-/-	-/-	ALABAMA*	ESPN	Noon
25	-/-	-/-	at Vanderbilt*	ESPN/2	2:30 p.m.
28	-/-	-/-	at Tennessee*	ESPN	7 p.m.
FI	EBRU	ARY	•		
1	-/-	-/-	ARKANSAS*	ESPN	9 p.m.
4	-/-	-/-	at Ole Miss*	ESPN	7 p.m.
8	-/-	-/-	SOUTH CAROLINA*	ESPN/2	Noon
11	-/-	-/-	TENNESSEE*	ESPN	7 p.m.
15	-/-	-/-	at Texas*	ESPN	8 p.m.
19	-/-	-/-	VANDERBILT*	SECN	7 p.m.
22	-/-	-/-	at Alabama*	ESPN	6 p.m.
26	-/-	-/-	at Oklahoma*	SECN	9 p.m.

All times Eastern | *SEC conference game | HOME GAMES IN CAPS

1 Champions Classic (State Farm Arena | Atlanta)

AUBURN*

-/- at Missouri*

-/- LSU*

- ² BBN Invitational (Rupp Arena | Lexington, Ky.)
- BBN Invitational and Unity Series (Rupp Arena | Lexington, Ky.)
- SEC/ACC Challenge (Littlejohn Coliseum | Clemson, S.C.)
- ⁵ Battle in Seattle | (Climate Pledge Arena | Seattle)

Bucknell (2-0) at #23/23 KENTUCKY (1-0)

Saturday, Nov. 9 • 4 p.m. ET • Rupp Arena at Central Bank Center (20,500) • Lexington, Ky. #GoBigBlue • #WeAreUK • @KentuckyMBB

TALE OF THE TAPE

THE MATCHUP

at Kentucky: 1st



Griffin III	vs. UK - 0-0		
Current UI	K streak - N/A		
Mark Pope	John Griffin III		
Overall Record: 188-108	Overall Record: 16-19		
Record at UK: 1-0	Record at Bucknell: 16-19		
Overall Seasons: 10th	Overall Seasons: 2nd		

TALL OF THE TAPE									
UK	STATISTIC*	OPP.							
103.0	Points Per Game	80.0							
41.0	Rebounds PG	41.5							
30.0	Assists PG	10.5							
4.0	Blocks PG	2.5							
11.0	Steals PG	6.0							
7.0	Turnovers PG	16.0							
.600	FG Pct.	.464							
.458	3-Pt FG Pct.	.389							
.737	FT Pct.	.689							
4.3	Assist-to-TO Ratio	+0.7							

NEED TO KNOW

UK improved to 101-21 all-time in season openers with a 103-62 win over Wright State. The Wildcats are 106-16 all-time in home openers and 45-4 in the first game of the season within the friendly confines of Rupp Arena.

The 103 points scored against the Raiders were the most in an opener since tallving 108 vs. Marist on Nov. 11, 2011. It also marked the most points in a head coach's debut since Tubby Smith's Cats had 88 points on Nov. 20, 1997 vs. Morehead State.

The margin of victory for the Wildcats was 41 points. Coincidentally, that is the jersey number Mark Pope wore as a UK

Kentucky shared the ball to the tune of 30 assists in the win over Wright State. UK committed only seven turnovers. Since assists began being kept, UK has dished out 30 or more assists just 19 times. Of those games, the seven turnovers are the fewest ever committed.

Koby Brea led the nation in 3-point fieldgoal percentage (.498) a season ago. He began his UK career going a perfect 4 for 4 from distance.

Otega Oweh was 8 of 9 from the field and a perfect 3 of 3 from 3-point range to lead UK with 21 points. The trio of 3s were the most he had ever hit in a game, and he was just two points shy of tying his career high for points in a

Amari Williams began his UK career with a double-double going for 12 points and 13 boards. The 13 rebounds are the third-most ever hauled in by a UK player in his debut in program history.

Jaxson Robinson has been an early-favorite for postseason honors. Robinson was a third-team selection on the All-Southeastern Conference squads by both the media and the coaches. He is also on the Naismith and Wooden Award preseason watch lists.

STAT LEADERS

	POINTS PER GAME									
UK	Otega Oweh	21.0								
BU	Noah Williamson	25.5								
REBOUNDS PER GAME										
UK	Amari Williams	13.0								
BU	Noah Williamson	10.5								
	ASSISTS PER GAME									
UK	Kriisa/Butler/Garrison	5.0								
BU	Elvin Edmonds IV	3.0								
	STEALS PER GAME									
UK	Butler/Oweh	3.0								
BU	Josh Bascoe	2.5								
	BLOCKS PER GAME									
UK	Four with	1.0								
BU	Williamson/Bijiek	1.0								
	3-POINTERS									
UK	Koby Brea	4								
BU	Bascoe/Bijiek	4								
FIE	LD-GOAL PERCENTAGE	(min. 5 att.)								
UK	Otega Oweh	.889								
BU	Williamson/Bijiek	.625								
FRE	E-THROW PERCENTAGE	E (min. 4 att.)								
UK	Andrew Carr	1.000								
BU	Josh Bascoe	1.000								

BY THE NUMBERS

591	Career collegiate starts by
Dat	UK players

Nation's-best all-time 76.1 winning percentage

SEC regular-season titles 49 in program history

Margin of victory in 41 opener, Pope's jersey No.

6 CBS Sports Classic (Madison Square Garden | New York)

PREVIOUS GAME'S STARTERS











BROADCAST INFO

TELEVISION

MARCH

-/--/-

-/-

Play-by play: Andrew Kappes Analyst: Ravi Moss

UK RADIO

Play-by play: Tom Leach Analyst: Jack Givens



UK Radio on Sirius: - 137 or 192



ABC/ESPN 1/4 p.m.

ESPN/2/U 7/9 p.m.

Noon

ESPN/SECN

	(6)	
		F
00	Otega Oweh	(
1	Lamont Butler	(
2	Jaxson Robinson	(
-	A 1 C	

6-4	Jr.	Nev
6-2	Gr.	Mo
6-6	Gr.	Ada
6-11	Gr.	We
7-0	Gr.	Not



		8		0	
		-	H	,	7
		~		•	
-	400		222	200	-

FG%	3	FG%	FT%	
88.9%	1	000%	1.000%	
50.0%	C	0.0%	66.7%	
50.0%	4	10.0%	-	
60.0%	5	0.0%	1.000%	
02 20/			22 20/	

		Pos.	Ht.	Yr.	Hometown	PPG	KPG	APG	SPG	BPG	3PG	FG%	3FG%	FI%
00	Otega Oweh	G	6-4	Jr.	Newark, N.J.	21.0	3.0	1.0	3.0	1.0	3.0	88.9%	1.000%	1.000%
1	Lamont Butler	G	6-2	Gr.	Moreno Valley, Calif.	14.0	5.0	5.0	3.0	1.0	0.0	50.0%	00.0%	66.7%
2	Jaxson Robinson	G	6-6	Gr.	Ada, Okla.	8.0	5.0	3.0	0.0	1.0	2.0	50.0%	40.0%	-
7	Andrew Carr	F	6-11	Gr.	West Chester, Pa.	11.0	2.0	3.0	0.0	0.0	1.0	60.0%	50.0%	1.000%
22	Amari Williams	C	7-0	Gr.	Nottingham, England	12.0	13.0	3.0	1.0	1.0	0.0	83.3%	-	33.3%

					OFF TI	HE BEN	CH							
4	Koby Brea	G	6-7	Gr.	Washington Heights, N.Y.	18.0	2.0	2.0	0.0	0.0	4.0	87.5%	1.000%	-
5	Collin Chandler	G	6-5	Fr.	Farmington, Utah	2.0	0.0	2.0	1.0	0.0	0.0	00.0%	00.0%	1.000%
9	Trent Noah	F	6-5	Fr.	Harlan, Ky.	0.0	1.0	0.0	0.0	0.0	0.0	00.0%	00.0%	-
10	Brandon Garrison	F	6-10	So.	Oklahoma City	6.0	4.0	5.0	2.0	0.0	0.0	33.3%	-	1.000%
11	Travis Perry	G	6-1	Fr.	Eddyville, Ky.	0.0	2.0	0.0	0.0	0.0	0.0	00.0%	00.0%	-
15	Ansley Almonor	F	6-7	Sr.	Spring Valley, N.Y.	11.0	2.0	1.0	0.0	0.0	1.0	71.4%	33.3%	-
77	Kerr Kriisa	G	6-3	Sr.	Tartu, Estonia	0.0	1.0	5.0	1.0	0.0	0.0	00.0%	00.0%	-

TV/RADIO CHART



OTEGA OWEH

Junior Guard 6-4 | 215 Newark, N.J. Oklahoma (oh-TEG-uh OH-way)



LAMONT BUTLER

Graduate Student Guard 6-2 | 208 Moreno Valley, Calif. San Diego State



JAXSON ROBINSON

Graduate Student Guard 6-6 | 192 Ada, Okla. BYU



BREA

Graduate Student Guard 6-7 | 215 Washington Heights, N.Y. Dayton (BRAY-ah)



COLLIN CHANDLER

Freshman Guard 6-5 | 202 Farmington, Utah Farmington HS



ANDREW CARR

Graduate Student Forward 6-11 | 235 West Chester, Pa. Wake Forest



TRENT **NOAH**

Freshman **Forward** 6-5 | 220 Harlan, Ky. Harlan County HS



BRANDON **GARRISON**

Sophomore **Forward** 6-10 | 250 Oklahoma City Oklahoma State



TRAVIS PERRY

Freshman Guard 6-1 | 188 Eddyville, Ky. Lyon County HS



GRANT DARBYSHIRE

Junior Guard 6-2 | 188 Cincinnati Sycamore HS



ANSLEY ALMONOR

Senior **Forward** 6-7 | 244 Spring Valley, N.Y. Fairleigh Dickinson (ANS-lee ALL-mah-nor)



WALKER **HORN**

Junior Guard 6-3 | 185 Austin, Texas Westlake HS



AMARI WILLIAMS

Graduate Student Center 7-0 | 262 Nottingham, England Drexel



KERR KRIISA

Fifth Year Senior Guard 6-3 | 185 Tartu, Estonia West Virginia (KREE-suh)



MARK POPE

Head Coach First Season



ALVIN BROOKS IIII

Associate **Head Coach** First Season



MARK FOX

Associate Coach First Season



CODY FUEGER

Assistant Coach First Season (FEE-gurr)



JASON HART

Assistant Coach First Season



MIKHAIL MCLEAN

Assistant Coach First Season (MICK-hail MUH-clean)



Director of Operations First Season



ROSTER

NUN	/IERICAL								
No.		Pos.	Нт.	WT.	CL.	HOMETOWN (PREVIOUS SCHOOL)	INSTAGRAM X		
00	Otega Oweh	G	6-4	215	Jr.	Newark, N.J. (Oklahoma)	otegaoweh otegaoweh		
1	Lamont Butler	G	6-2	208	Gr.	Moreno Valley, Calif. (San Diego State)	lamont.butler1 lamont_butler1		
2	Jaxson Robinson	G	6-6	192	Gr.	Ada, Okla. (BYU)	j4xsonn robinsonjaxx		
4	Koby Brea	G	6-7	215	Gr.	Washington Heights, N.Y. (Dayton)	kobybrea kobybrea		
5	Collin Chandler	G	6-5	202	Fr.	Farmington, Utah (Farmington HS)	collinxchandler collinchand13r		
7	Andrew Carr	F	6-11	235	Gr.	West Chester, Pa. (Wake Forest)	andrewpcarr apc_andrew		
9	Trent Noah	F	6-5	220	Fr.	Harlan, Ky. (Harlan County HS)	trentnoah2 trentnoah2_		
10	Brandon Garrison	F	6-10	250	So.	Oklahoma City (Oklahoma State)	brando2wavvyyy brandonGarriso		
11	Travis Perry	G	6-1	188	Fr.	Eddyville, Ky. (Lyon County HS)	tjp_11 travis_perry11		
13	Grant Darbyshire	G	6-2	188	Jr.	Cincinnati (Sycamore HS)	grant_d_13 grantdarbyshire		
15	Ansley Almonor	F	6-7	244	Sr.	Spring Valley, N.Y. (Fairleigh Dickinson)	ansleyalmonor ansleyalmonor		
20	Zach Tow	F	6-5	215	Jr.	Madisonville, Ky. (North Hopkins HS)	z_tow12 z_tow12		
21	Walker Horn	G	6-3	185	Jr.	Austin, Texas (Westlake HS)	walkerhorn_ walkerhorn_		
22	Amari Williams	С	7-0	262	Gr.	Nottingham, England (Drexel)	amariwillixms amxriwillixms		
77	Kerr Kriisa	G	6-3	185	Sr.	Tartu, Estonia (West Virginia)	kkriisa kerrkriisa		
	HABETICAL	Daa	114	14/4	CI	HOMETOWN (Partyrous Source)	Decemberations		
No.	Ansley Almonor	Pos.	Ht.	Wt.	CI.	HOMETOWN (PREVIOUS SCHOOL)	PRONUNCIATIONS		
15 4	Ansley Almonor	F	6-7	244	Sr.	Spring Valley, N.Y. (Fairleigh Dickinson)	ANS-lee ALL-mah-nor		
4	Koby Brea	G	6-7	215	Gr.	Washington Heights, N.Y. (Dayton)	BRAY-uh		
1	Lamont Butler	G	6-2	208	Gr.	Moreno Valley, Calif. (San Diego State)			
7 5	Andrew Carr Collin Chandler	F	6-11 6-5	235 202	Gr.	West Chester, Pa. (Wake Forest)			
		G	6-2	188	Fr.	Farmington, Utah (Farmington HS)			
13 10	Grant Darbyshire Brandon Garrison	G	6-10	250	Jr.	Cincinnati (Sycamore HS)			
21	Walker Horn	F	6-3	185	So.	Oklahoma City (Oklahoma State)			
77		G			Jr.	Austin, Texas (Westlake HS)	KDEE - I		
	Kerr Kriisa	G	6-3	185	Sr.	Tartu, Estonia (West Virginia)	KREE-suh		
9	Trent Noah	F	6-5 6-4	220	Fr.	Harlan, Ky. (Harlan County HS)	the Trouble of the Tr		
00 11	Otega Oweh	G G	6-4 6-1	215 188	Jr. حد	Newark, N.J. (Oklahoma)	oh-TEG-uh OH-way		
2	Travis Perry Jaxson Robinson	G	6-6	192	Fr.	Eddyville, Ky. (Lyon County HS) Ada, Okla. (BYU)			
20	Zach Tow	F	6-5	215	Gr.	• •			
22	Amari Williams	C	0-3 7-0	262	Jr. Gr	Madisonville, Ky. (North Hopkins HS) Nottingham, England (Drexel)	rhymes with HOW		
22	Alliali vviillallis	C	7-0	202	GI.	Nottingham, England (Drexel)			
Head	d Coach:			Mark Po	pe (Ke	entucky, 1996)			
Asso	ociate Head Coach:					I (Idaho State, 2002)			
	ciate Coach:					tern New Mexico, 1991)			
Assi	stant Coaches:					Utah, 2006)	FEE-gurr		
						racuse, 2000)			
D:=-	star of Operations					an (Houston, 2015)	MICK-hail MUH-clean		
	ctor of Operations: ngth and Conditioning (Coach:				(Stanford, 2005)			
	d Athletic Trainer:	Joacii.		Randy Towner (Utah, 2016) Brandon Wells (Wisconsin-Stevens Point, 2007)					
	duate Assistants:			Brian Fitzpatrick, Austin Pope, Leander Ridgeway					
					1. 0. 07 .	,			



POLLS, STATS, MEDIA INFO

Weekly Media Schedule

all times ET unless indicated otherwise

Bucknell 4 p.m. | SECN+

Mark Pope and UK players postgame media availability 10_{sun.}

UK players media availability TBD | Historic Memorial Coliseum Media Room

Depart for Atlanta

vs. Duke | Champions Classic Atlanta | ESPN | 9 p.m.

Mark Pope and UK players postgame media availability

Early signing period begins

Preseason

Mark Pope availability Noon | Historic Memorial Coliseum Media Room

Communications & PR Staff



Deb Moore

Senior Associate Director Cell - 859.559.5781 Email - deb.moore@uky.edu



Greg Welsh

Assistant Director Cell - 215.990.0199

Email - gregory.welsh@uky.edu

Media Information

CREDENTIAL REQUESTS

Requests for single-game credentials are now open and the window to apply will close **three** days prior to game day online at sportssystems.com/Kentucky.

CREDENTIAL CRITERIA

The University of Kentucky's decision to issue credentials to a media outlet for the purposes of covering a UK basketball home or away event is determined by a variety of factors. They include the following:

- Priority is given to outlets based on circulation size/household reach/unique site visitors
- Additional consideration is based on amount of Additional consideration is based on amount or original content generated, number of full-time employees of the outlet, length of existence of the outlet and the journalist experience of the reporter(s) Attendance at Kentucky media sessions, including Olympic sport opportunities and the intention/ability
- to cover all sports at Kentucky both at home and on the road, also is considered Professionalism, which includes is not limited to conduct at games, press conferences, practices, on social media, etc.

Being granted credentials at another institution/event does not equate to meeting the criteria for the University of Kentucky. Being granted credentials for one UK event does not guarantee approval for other UK events. The University of Kentucky has the right to deny or revoke credentials under its own discretion. Credentials under its own discretion. Credentials under its own discretion. dentialing also is dependent on space availability.

INTERVIEW POLICIES-GENERAL

All interviews with University of Kentucky basketball players or staff members must be arranged through the Communications and Public Relations office. Media should never contact a player or coach directly.

The Wildcat Coal Lodge, dormitories, team locker rooms and other team quarters are private team areas. Media members are not permitted in these areas unless accompanied by appropriate university personnel.

PRACTICE/PRESS CONFERENCES

Other than announced exceptions, UK basketball practices are closed to the media.

Player interviews are conducted pregame weekly and will be available to all UK media. UK will accept requests for player interviews, but they must be submitted 24 hours prior to the scheduled availability.

Coach Mark Pope will meet with members of the media at least once a week in the Memorial Coliseum Media Room

Game-day shoot-arounds are closed to the media

TELEPHONE PLAYER INTERVIEWS

Telephone interviews are available to the media on a call-back basis. Individual player and coach telephone numbers will not be given to members of the media.

Players are instructed not to conduct interviews when contacted directly by telephone. The Communications and Public Relations office will arrange for telephone interviews at a time most convenient for the student-athlete

Other special requests are handled on a case-by-case basis.

POSTGAME INTERVIEWS

Following each game, there is a cooling-off period, during which time the players shower and dress. Approximately 10 minutes after the game ends, Coach Pope conducts his postgame press conference while a player speaks to the UK Sports Network.

Following Coach Pope's press conference in the Rupp Arena interview room and the cooling-off period, selected UK players are available in the interview room.

The Polls

Associated Press Top 25 Preseason

- 1. Kansas (30)
- 2. Alabama (14)
- 3. UConn (11)
- 4. Houston (4)
- 5. Iowa State
- 6. Gonzaga (1)
- 7. Duke
- Baylor
- 9. North Carolina
- 10. Arizona
- 11. Auburn
- 12. Tennessee
- 13. Texas A&M
- 14. Purdue
- 15. Creighton
- 16. Arkansas
- 17. Indiana
- 18. Marquette
- 19. Texas
- 20. Cincinnati
- 21. Florida 22. UCLA
- 23. Kentucky
- 24. Ole Miss
- 25. Rutgers

Receiving Votes: Illinois, St. John's, Xavier, Texas Tech, Wake Forest, Kansas State, Ohio State, Michigan State, Michigan, BVI, Oregon, Miami, McNeese, Providence, Clemson, Saint Louis, Boise State, VCU, Mississippi State, Saint Maryls, Wisconsin, Louisville, UAB, Grand Canyon, Little Nock, Princeton, San Diego State, Arizona State, High Point, Maryland

USA Today Coaches Poll

- 1. Kansas (15)
- 2. Alabama (6)
- 3. UConn (6)
- 4. Houston (4)
- 5. Duke
- 6. Iowa State
- 7. Gonzaga 8. Baylor
- 9. Arizona
- 10. North Carolina
- 11. Auburn
- 12. Tennessee
- 13. Purdue
- 14. Creighton
- 15. Texas A&M 16. Arkansas
- 17. Marquette
- 18. Indiana
- 19. Texas
- 20. Cincinnati
- 21. Florida
- 22. UCLA
- 23. Kentucky 24. Illinois
- 25. Ole Miss

Receiving Votes: Texas Tech, Rutgers, St. John's, Xavier, Michigan State, Oregon, BYU, Kansas State, Saint Mary's, Boise State, Clemson, Dayton, Ohio State, Maryland, Grand Canyon, Misssispipi State, Virginia, Providence, Wake Forest, San Diego State, Wisconsin

UK in the Rankings (as of Nov. 4)

Team Rankings

Assist-to'-TO Ratio Assists Per Game Bench Points Blocks Per Game Effective FG Percentage Fastbreak Points Field Goal Percentage FG Percentage Defense Fouls Per Game Free-Throw Attempts Free-Throw Percentage Free Throw Per Game Rebound Margin Rebs (Defensive) PG Rebounds Per Game Scoring Margin Scoring Offense 3-Point Attempts 3-Point Defense 3-Point Defense 3-Point Defense 3-Point Percentage 3-Point Percentage 3-Point Percentage 3-Point Percentage 3-Point Percentage 3-Point Percentage 1-Point Percentage 1-Po	Stat 4.29 30.0 30.0 37.0 4.0 0.685 36.00 .600 .353 14.0 19.0 .737 14.0 +9.0 34.0 41.0 62.0 +41.0 103.0 11.0 24.0 24.0 45.8 185 110 120 120 120 120 120 120 120	SEC (NCAA) 2nd [5th] 1st [5th] 4th [70th] 5th [93rd] 2nd [16th] 1st [2nd] 2nd [16th] 1st [2nd] 2nd [19th] 5th [171st] 5th [171st] 5th [171st] 5th [171st] 7th [119th] 7th [119th] 2nd [43rd] 7th [119th] 2nd [45th] 2nd [45th] 2nd [45th] 2nd [45th] 5th [36th] 5th [36th] 5th [19th] 2nd [34th] 5th [19th] 2nd [34th] 2nd [34th] 5th [89th] 2nd [18th]
--	--	---

Individual Rankings

Category/Player Asst-TO-Ratio/Butler Asst-TO-Ratio/Kriisa Asst-To-Ratio/Kriisa Asst-To-Ratio/Kriisa Asst-To-Ratio/Kriisa Assists Per Game/Butler Assists Per Game/Butler Blocks Per Game/Jeanison Assists Per Game/Jeanison Assists Per Game/Jeanison Assists Per Game/Joweh Blocks Per Game/Joweh Blocks Per Game/Joweh Blocks Per Game/Williams FG Percentage/Jeanison Blocks Per Game/Williams FG Percentage/Jerea FG Percentage/Jerea FG Percentage/Jerea FG Percentage/Jerea FG Percentage/Jerea FG Percentage/Jerea Def. Rebs. Per Game/Jerea Def. Rebs. Per Game/Williams Steals Per Game/Butler Steals Per Game/Butler Steals Per Game/Butler Steals Per Game/Garrison 3-Point Percentage/Jerea 3-Point FG Per Game/Brea 3-Point FG Per Game/Brea 3-Point FG Per Game/Joweh Category/Player Stat SEC [NCAA] 2nd [41st] 2nd [41st] 7th [123rd 5.0 5.0 3.0 5.0 5.0 1.0 1.0 1.0 7th [123rd 9th [126th 9th [126th 9th [126th 9th [126th] 14th [235th] 14th [235th] 14th [235th] 14th [235th] 1st [1st] 3rd [24th] 4th [29th] 5th [50th] 12th [142nd] 1 .889 .875 .833 .714 1.000 21.0 18.0 12.0 13.0 12th [142hd] 1st [1st] 9th [107th] 13th [202nd] 2nd [4th] 2nd [16th] 3.0 3.0 2.0 1.000 4.0 3.0 2.0 2nd [16th] 3rd [74th] 3rd [74th] 14th [221st] 1st [1st] 1st [1st] 5th [54th] 10th [134th] 17th [315th]

Upcoming in the SEC Nov. 9-12 (all times ET)

Contest	Time	TV Network
Saturday, Nov. 9 Tennessee at Louisville	Noon	ACCN
Bucknell at Kentucky	4 p.m.	SEC Network+
Arkansas vs. Baylor	7:30 p.m	
Auburn vs. Houston	9:30 p.m	
Sunday, Nov. 10		656 N
SEMO at Vanderbilt	1 p.m.	SEC Network+
Texas Southern at Georgia		SEC Network+
Alabama State at LSU	5 p.m.	SEC Network+
Monday, Nov. 11		
McNeese at Alabama	7 p.m.	SEC Network
EWU at Missouri	7 p.m.	SEC Network+
Grambling at Florida	7 p.m.	SEC Network+
Northwestern State at Oklahoma	8 p.m.	SEC Network+
Lamar at Texas A&M	8 p.m.	SEC Network+
Torondore Name 43		
Tuesday, Nov. 12 UNF at Georgia	7	SEC Network+
Towson at South Carolina	7 p.m. 7 p.m.	SEC Network+
SLU at Mississippi State South Alabama at Ole Miss	8 p.m.	SEC Network+ SEC Network+
		SEC Network+
Chicago State at Texas	8 p.m.	
Kentucky vs. Duke	9 p.m.	ESPN

SEC Standings (as of Nov. 7)

Team	SEC Record	Overall Record
Florida	0-0	2-0 (1.000)
Alabama	0-0	1-0 (1.000)
Arkansas	0-0	1-0 (1.000)
Auburn	0-0	1-0 (1.000)
Georgia	0-0	1-0 (1.000)
Kentucky	0-0	1-0 (1.000)
LSU	0-0	1-0 (1.000)
Mississippi State	0-0	1-0 (1.000)
Oklahoma	0-0	1-0 (1.000)
Ole Miss	0-0	1-0 (1.000)
Tennessee	0-0	1-0 (1.000)
Vanderbilt	0-0	1-0 (1.000)
Missouri	0-0	0-1 (.000)
South Carolina	0-0	0-1 (.000)
Texas	0-0	0-1 (.000)
Texas A&M	0-0	0-1 (.000)



Honoring the Cats

Jaxson Robinson

- Preseason All-SEC Third Team (media and coaches)
- Naismith Player of the Year Watch List
- · Julius Erving Award Preseason Watch List
- Wooden Award Watch List preseason

Amari Williams

 Kareem-Abdul-Jabbar Award Preseason Watch List

Quick Facts

GENERAL INFORMATION

Location: Lexington, Ky.

Colors: Blue and White

Arena: Rupp Arena (20,500)

Conference: Southeastern Conference

All-Time Record: 2,399-758-1 (76.0%)

Rupp Arena Record: 662-85 (88.6%) - 49th season

NCAA Championships: 8 (1948, '49, '51, '58, '78,

NCAA Runners-Up: 4 (1966, '75, '97, 2014)

NCAA Tournament Record: 130-55 (70.3%)

Last NCAAT Appearance: 2024, First Round

President: Dr. Eli Capilouto (Alabama, 1971)

Head Coach: Mark Pope (Kentucky, 1996)

Pope Overall Record: 188-108 (63.5%)

Athletics Phone Number: 859.257.8000

1993), Ray Oliver (Kansas, 1985)

Pope UK Record: 1-0 (1.000%)

Starters Returning/Lost: 0/5
Players Returning/Lost: 2/14

Athletics Director: Mitch Barnhart (Ottawa, 1981)

MBB Administrators: Marc Hill (Iowa Wesleyan,

Nickname: Wildcats

Enrollment: 36,161

Founded: 1865

'96, '98, 2012)

A Flying Start to the Pope Era

Kentucky won big in its first regular-season contest under head coach Mark Pope, taking down Wright State, 103-62, to begin the 2024-25 campaign.

Six Wildcats scored in double figures in the contest, led by 21 points from Otega Oweh and 18 from Koby Brea. Kentucky saw six players finish with at least three assists in the victory, while three had five assists.

UK shot 60 percent from the field and assisted on 30 of 39 made field goals, a 76.9 percent assist rate.

Some nuggets from the Pope opener

- The 41-point margin of victory in Pope's debut is the same as his jersey #41 from his playing days at UK
- 103 points are the most for a Kentucky coach in his debut game. The previous high was 88 points vs. Morehead State in Tubby Smith's first game in 1997
- 103 points are the most in a season opener for the Wildcats since Nov. 11, 2011 when Kentucky scored 108 vs. Marist
- The Cats are 8-0 in a head coach's debut dating back to Adolph Rupp's first game in 1930
- It was the seventh season-opening win in a row for Mark Pope dating back to his final season at Utah Valley
- Kentucky improves to 101-21 in season openers all-time and 106-16 in home openers

Share the Rock

Kentucky totaled 30 assists in its opening night win vs. Wright State, just the 19th time in program history with 30 helpers in a contest, and the first time ever in the first game of the season. UK committed just seven turnovers, tied for the fewest in program history when tallying at least 30 assists.

A list of games in program history with 30+ assists and fewer than 10 turnovers:

- 11/4/24 WRIGHT STATE (30 assists, 7 turnovers)
- 12/29/09 HARTFORD (30 assists, 7 turnovers)
- 2/15/86 MISSISSIPPI STATE (32 assists, 8 turnovers)
- 12/23/1996 UNC ASHEVILLE (32 assists, 8 turnovers)
- 3/14/1996 vs. San Jose State (35 assists, 9 turnovers)
- 11/28/2016 vs. Arizona State (33 assists, 9 turnovers)

Bucknell Scout

- Bucknell is beginning year two under head coach John Griffin III
- The Bison opened the season with a 85-73 win over Delaware in which they overcame an early 12-point deficit on the road and outscored the Blue Hens, 48-27, in the second half
- Bucknell then earned a 75-69 win over Southern Indiana in overtime on Thursday to improve to 2-0.
- Preseason All-Patriot selection Noah Williamson was the lead scorer for BU in both contets with 19 points against Delaware and 32 in the win over Southern Indiana
- Bucknell was picked to finish fourth in the Patriot League
- \bullet The team went 14-19 in 2023-24 including a 10-8 record in the Patriot League

UK Ranked to Begin the Season

Led by first-year head coach Mark Pope, Kentucky will begin the season ranked at No. 23 in both the Associated Press Top 25 and the USA Today Coaches Poll.

- This is the 57th time in program history that the Wildcats are among the top-rated teams to open the season in 64 preseason AP polls.
- It marks the 59th time in 75 seasons that UK is ranked in the preseason coaches poll
- Kentucky leads all programs with 970 appearances in the weekly AP poll, which is in its 76th season.
- Ten Kentucky opponents enter the 2024-25 season ranked in both the AP Top 25 and coaches poll for 12 total matchups with preseason ranked foes
- A nation-leading nine Southeastern Conference squads begin the season ranked

Associated Press Poll All-Time Leader

Not only is Kentucky the nation's all-time wins leader and the team with the best all-time winning percentage, it has been ranked in the Associated Press more than any other program.

Kentucky has been ranked in the AP poll during 970 weeks in the poll's 76-year history. North Carolina (957), Duke (893), Kansas (860) and UCLA (738) round out the top five.

The Wildcats were ranked No. 1 for the first time in the second month of the poll in Feb. 1949. UK has played a total of 252 games as the nation's top-ranked team.

<u>S-E-C! S-E-C! S-E-C!</u>

Kentucky is the Southeastern Conference's gold standard. Since the SEC's inception in 1932-33, the Wildcats are the most dominant team in the league, recording a 1,059-308 mark (77.5%) in regular-season conference play. Only Alabama has won more than 800 regular-season SEC games and no other team owns a better winning percentage.

- UK has averaged 11.8 wins and only 3.4 losses per season in 91 seasons in the SEC
- Kentucky has won 49 SEC regular-season titles and 31 SEC Tournament championships
- UK won its 1,000th game in SEC regular-season action vs. Alabama on Jan. 11, 2020. Kansas has won 1,000 conference games when combining its records in the Big 6, Big 7, Big 8 and Big 12, but no other team in the country had won 1,000 or more regular-season league games in one conference alone
- Eight teams made the 2024 NCAA Tournament field, tied for the most among any conference
- The SEC has had 51 NCAA Tournament selections over the last seven tournaments
- The league has advanced at least one team to the Elite Eight in 11 of the last 14 tournaments
- The preseason Associated Press Top 25, has a nation-leading nine SEC teams ranked

Here's to You, Mr. Robinson

Kentucky guard Jaxson Robinson has been named to several preseason watch lists and teams.

Robinson is a selection on the All-Southeastern Conference Third Team by both the league's coaches and media, he is also among 20 early season candidates for the Julius Erving award honoring the nation's best small foward, and he is also among the Naismith Trophy's preseason list for the national player of the year honor as well as the preseason Wooden Award watch list

- The grad transfer from Brigham Young University comes to Kentucky as the 2023-24 Big 12 Sixth Man of the Year after leading Mark Pope's Cougars in scoring at 14.2 points per game
- Robinson was the first bench player in BYU program history to pace the team in scoring and did so while shooting 42.6% from the field and 35.4% from beyond the 3-point arc, all career-bests
- Robinson reached double-digit scoring in 25 of 33 games played last season, connecting on 81 3-pointers and burying at least one triple in each of the team's final 21 games.

From Robin Hood Country to the Big Blue Nation

Kentucky center Amari Williams, who hails from Nottingham, England, was named to the Naismith Memorial Basketball Hall of Fame's preseason watch list for the 2025 Kareem Abdul-Jabbar. Named after the Naismith Hall of Famer and NBA all-time scoring leader, the award is in its 11th year.

Williams showed why he was a big man to watch this season with an outsanding Kentucky debut in which he posted a double-double on 12 points and 13 rebounds alongside three assists.

Williams' Double-Double was . . .

- The 25th of his college career
- The first for a player in his UK debut since Oscar Tshiebwe and Sahvir Wheeler both accomplished the feat against Duke in 2021
- The 18th in program history by a player making his Kentucky debut in a season opener (stats date back to 1951)



2024-25 Kentucky Men's Basketball

		2024-25	Lead-De	ficit Co	mpo	ırisoı	1	
Opponent	Diggset Lood	Biggest Deficit	Discost Dun	Changes	Ties	Led	Trailed	Result
WRIGHT STATE	44	-	14-0	0	1	39:44	0:00	W, 103-62
	44	-	14-0			33.44	0.00	VV, 103-02
BUCKNELL								
vs. Duke								
LIPSCOMB								
JACKSON STATE								
WKU								
GEORGIA STATE								
at Clemson								
vs. Gonzaga								
COLGATE								
LOUISVILLE								
vs. Ohio State								
BROWN								
FLORIDA*								
at Georgia*								
at Mississippi St.	*							
TEXAS A&M*								
ALABAMA*								
at Vanderbilt*								
at Tennessee*								
ARKANSAS*								
at Ole Miss*								
SOUTH CAROLINA	A*							
TENNESSEE*								
at Texas*								
VANDERBILT*								
at Alabama*								
at Oklahoma*								
AUBURN								
LSU								
at Missouri*								
BIGGEST/MOST	44	-	14-0	0	1	39:44	0:00	
TOTALS						39:44	0:00	

24 25 Land Basines

The Mark Pope Era Begins

When his alma mater came calling, Mark Pope knew there was no place like home.

Pope, a captain of the University of Kentucky's 1996 National Championship team, returned to Lexington as the 23rd head coach of Kentucky's storied men's basketball program on April 12.

- A nine-year coaching veteran with stops at Utah Valley and BYU
- Owns a career record of 188-108
- His squads have won 20 or more games in six of the last seven seasons
- He's advanced teams to six postseason appearances. Another squad, his 2020 BYU team, would have been in the NCAA Tournament had the COVID pandemic not canceled postseason play
- Pope was 110-52 (67.9%) at BYU where three of his five teams ranked among the top 20 of the Ken Pomeroy efficiency rankings
- Pope is coming off a 23-11 season in 2023-24. It was BYU's first season in the Big 12 Conference and the Cougars' 10-8 league record featured victories over No. 7 Kansas, No. 11 Baylor and No. 24 lowa State
- The Cougars ranked third in the country with 11.1 made 3-pointers per game in 2023-24, and also ranked in the top 10 in assists per game (3rd) and assist-to-turnover ratio (6th)
- BYU led the Big 12 in scoring at 81.4 points per game
- BYU was ranked as high as No. 12 in the AP Poll after going 12-1 in nonconference action
- Pope began his collegiate playing career at the University of Washington, where he was tabbed the 1992 Pac-10 Freshman of the Year
- Transferred to Kentucky after his sophomore season, where he appeared in every game of his two-year career with the Wildcats
- UK won the 1995 and '96 regular-season Southeastern Conference championships, the '95 SEC Tournament title and the 1996 NCAA Tournament
- Pope averaged 7.9 points and 5.7 rebounds per game in 69 career games
- He was named to the All-SEC Tournament Team in 1995, behind a pair of double-doubles in three games, including one in the title game that went to overtime.
- Pope was selected in the second round of the 1996 NBA Draft by the Indiana Pacers
- He played professional basketball from 1997-2005, including stints with Indiana, Milwaukee Bucks, New York Knicks and Denver Nuggets
- In 2000-01, he started 45 games and helped the Bucks reach the Eastern Conference Finals

From Lex, to the League, and Back Again

Mark Pope brings a unique background and experience to Kentucky as the 23rd head coach of the men's basketball program.

- Mark Pope is one of 49 head coaches at the NCAA Division I level that is the head coach at his alma mater
- Mark Pope is one of 19 head coaches at the NCAA Division I level that played in the NBA
- Mark Pope is one of just five head coaches at the NCAA Division I level who played at their alma mater, played in the NBA, and now coach at their alma mater (Hubert Davis UNC, Penny Hardaway Memphis, Mike Woodson Indiana, Speedy Claxton Hofstra)

Old But New

Mark Pope's inaugural roster features a bevy of experience led by six players in their fifth year of collegiate basketball. The roster also has a senior, a junior and sophomore, and three freshmen.

The roster is one of the most experienced in the country, but not a single player enters the season having appeared in a game for Kentucky.

Entering the 2024-25 campaing, UK's veteran lineup had played in 845 career games, played 20,741 minutes, made 586 starts, scored 7,900 points and sunk 1,033 3-pointers at a 37.0% rate.

That was more than any team in the history of Kentucky basketball entering a season (minutes statistics available through the 1964-65 season).

Kentucky's other most-veteran squads were the 2021-22 squad which played 13,385 total minutes and scored 5,203 career points. Pope's 1996 team -- hailed as one of the greatest college basketball teams of all time -- had career point totals of 5,232. The 2002-03



squad had 559 games to its roster.

Conversely, Kentucky is returning 0.0% of its scoring, rebounding, assists, steals or blocks production from a season ago. It is the first time in the history of the program there has not been a single returning contributor. The fewest returning points scored from one season to another in program history occurred in the midst of World War II where the 1943-44 roster had a squad with team members who had combined to score just 19 points the season before.

- In a preseason survey of other men's basketball programs, Kentucky's six fifth-year players are tied for the third-most in college basketball among the power conferences. Only Oklahoma State (8) and Louisville (7) have more
- In a different survey of men's basketball programs throughout the country, Kentucky's 12 newcomers are tied for the fifth-most among power conferences trailing only Cal (16), Louisville (16), Oklahoma State (13) and Vanderbilt (13)
- The Wildcats join only Louisville as a major-conference team that is not returing any production from last year's roster

Kentucky's Team

Mark Pope and his staff pieced together an experienced, talented, honored and winning group of players to represent Big Blue Nation's 2024-25 team.

Ansley Almonor, Lamont Butler, Andrew Carr and Amari Williams are all 1,000-point scorers. Butler and Williams were named their league's defensive player of the year, while Koby Brea and Jaxson Robinson have been tabbed a conference's sixth man of the year in their career and Almonor was a most improved selection. Brandon Garrison is a former McDonald's All-American. Kerr Kriisa has played in 99 career games and has made 238 3-pointers, while Otega Oweh has seen action in 60 games and was Oklahoma's second-leading scorer a season ago.

Kentucky's freshmen group includes Travis Perry and Trent Noah from the state of Kentucky and Collin Chandler, a former top-35 signee in the class of 2022. Perry is the state's all-time leading scorer, while Noah broke the Sweet 16 state record for most 3-pointers drained in a single run with 19 this season.

More on the squad:

- Ansley Almonor (senior transfer from Fairleigh Dickinson): NEC Most Improved Player as a sophomore | First-team all NEC as a junior | A part of the FDU squad which upset No. 1 Purdue in the 2023 NCAA Tournament | Led FDU in scoring as a junior at 16.4 points per game and set a single-season record with 93 made 3s | Has started 69 of his 92 games played | A 1000-point scorer | Career averages include 11.9 points per game, 4.1 boards and 38.5% 3-point shooter
- Koby Brea (grad transfer from Dayton): Two-time Atlantic 10 Sixth Man of the Year | Second player in league history to earn the honor twice | Led the nation in 3-point percent-

age (49.8%, 100-201) a season ago | Made 21 starts in 113 games played | A career 43.4% 3-point shooter | Has drained 224 career 3s | Career averages include 7.9 points and 3.1 rebounds per game

- Lamont Butler (grad transfer from San Diego State): Two-time Mountain West Defensive Player of the Year | Sunk the game-winning shot to send SDSU to the NCAA Championship game in 2023 | Finished his career with the Aztecs ranking fifth all-time in career steals (183) | Career averages include 7.7 points, 2.3 rebounds and 2.6 assists per game | Started 102 games in 131 appearances | A 1,000-point scorer
- Andrew Carr (grad transfer from Wake Forest): Began collegiate career at Delaware before playing for two seasons at Wake Forest | Has started 112 consecutive games and appeared in 117 | Scored 1,286 career points and hauled in 664 rebounds | Connects at 51.6% from the field and 34.4% from long range | Scored a career-high 31 points vs. Georgia in the NIT in his final game with the Demon Deacons
- Collin Chandler (freshman from Utah): Served on a religious mission for the last two years
 Originally committed to BYU | A former top-35 player in his recruiting class | Playing for
 Farmington High School, scored 1,587 career points and drained 135 3-pointers in his career
 Utah Gatorade Player of the Year
- Brandon Garrison (sophomore transfer from Oklahoma State): Appeared in all 32 games, starting each of the last 29 | Averaged 7.5 points and 5.3 rebounds in 22.7 minutes | Ranked among the Big 12 leaders in blocks per game (5th, 1.47) | Tallied a season-high 21 points vs. Mark Pope's BYU team | 2023 McDonald's High School All-American
- Kerr Kriisa (fifth-year senior transfer from West Virginia): Started in 93 of 99 career games | Career averages of 9.7 points and 4.7 assists per game | Has made 238 career 3-pointers at a 36.8% rate | Averaged 11.0 points and 4.7 assists at West Virginia | Spent first three seasons at Arizona | First Pac-12 player to lead the conference in assists in back-to-back years since Brandon Granville (USC) in 2000 and 2001
- Trent Noah (freshman from Kentucky): Finished his high school career as the state of Kentucky's fifth all-time leading scorer in high school basketball history | Averaged 29.9 points per game during his senior season for Harlan County | Scored 3,707 career points | Four-star prospect, originally committed to South Carolina | Ranked as high as No. 108 overall
- Otega Oweh (junior transfer from Oklahoma): Career averages of 8.3 points, 3.0 rebounds and 1.3 steals per game | Made 37 starts in 60 appearances | Career-high 23 points vs. North Carolina as a sophomore | Averaged 24.9 minutes per game and shot 37.7% from 3-point range in his second season with the Sooners
- Travis Perry (freshman from Kentucky): Capped his high school career as the all-time leading scorer in the state of Kentucky | Scored 5,381 career points, which is also the seventh-most all-time in the country per the MaxPreps National High School Basketball Record Book | Only player in state history to eclipse 5,000 career points | 2024 State Champion |

UK's Record vs. AP Ranked Opponents and as an AP Ranked Opponent All-Time Opponent Rank Kentucky (RK) 19 л 7 8 9 10 11 12 13 18 20 22 24 25 RV NR TOTAL 1 3 6 15 16 17 21 23 0-2 6-1 4-1 2-2 2-0 3-0 6-1 0-1 1-2 0-1 2-0 2-0 1-0 3-0 2-0 1-0 4-1 1-0 0-1 6-2 168-18 1 3-1 3-1 220-53 2 4-2 0-2 3-2 2-1 3-2 2-2 1-0 2-1 4-0 2-0 0-1 2-0 3-0 1-0 1-0 2-1 2-1 1-0 4-0 163-11 210-29 3 0-1 1-3 4-0 2-2 1-3 2-1 3-1 0-1 1-0 2-0 1-0 2-0 0-1 3-2 1-0 131-20 154-35 0-1 1-0 1-0 0-1 1-0 4 0-2 0-1 1-2 0-3 2-2 1-0 0-1 3-0 2-0 75-18 87-31 3-0 2-0 2-0 2-0 1-0 0-11-0 0-10 - 23-0 2-1 1-0 3-0 2-0 1-1 1-0 1-0 1-0 2-0 88-9 116-16 2-0 64-12 6 1-1 1-0 1-0 1-1 1-0 2-0 1-2 1-0 1-0 1-0 1-0 0-11-0 1-0 1-0 1-0 82-17 7 0-1 1-2 2-0 3-0 2-0 0-1 1-2 2-1 1-0 3-1 2-0 1-0 0-1 44-17 2-0 64-26 0-3 0-1 1-0 2-0 2-2 1-0 2-0 1-0 8 0-1 1-2 1-0 1-1 2-0 1-0 1-1 65-10 85-26 1-0 1-0 1-0 9 1-0 0-21-0 1-2 1-0 2-0 1-0 1-0 1-0 1-0 1-0 67-13 81-17 10 1-0 0-1 2-2 1-0 0-1 0-1 0-1 1-0 0-1 0-1 3-4 53-7 1-1 62-20 11 1-0 1-0 1-0 2-1 0-1 0-1 1-2 0-1 1-1 2-0 1-0 0-1 36-6 46-14 0-2 2-0 1-0 1-0 0-1 0-1 2-0 27-6 12 2-0 1-0 1-1 37-11 13 1-0 1-1 0-1 1-0 0-1 1-1 0-1 1-0 1-0 23-6 29-11 14 0-1 0-11-0 1-0 2-0 1-0 1-0 1-1 16-3 23-6 15 0-1 1-0 0-1 1-0 1-0 1-0 1-0 20-2 1-0 1-1 27-5 16 0-1 1-0 1-0 1-0 0-1 3-0 22-2 28-5 17 0-1 0-1 1-0 1-0 1-0 1-1 0-1 11-5 15-9 18 1-0 1-1 1-1 0-1 1-0 1-0 1-0 3-2 21-1 30-7 19 1-0 1-0 1-0 1-1 15-0 20-2 20 0-1 0 - 21-1 0-1 0-1 1-0 1-0 0-1 15-5 18-12 2-0 2-1 21 4-1 22 1-0 2-0 1-0 2-0 10-2 16-2 23 5-1 0-11-2 6-4 24 0-1 0 - 30-4 25 0 - 10-1 0 - 15-2 5-5 1-0 1-0 1-0 RV 1-0 2-1 0 - 10 - 10 - 10 - 10-16-6 2-7 NR 1-3 2-3 1-2 1-2 2-0 1-0 0-4 0-1 2-1 3-3 41-60 1512-434 Total TOTAL 8-4 40-16 Total 364-234 9-16 11-14 12-11 16-11 25-10 11-15 19-16 14-15 23-14 11-9 8-7 13-3 19-6 13-11 8-5 17-5 12-6 16-12 14-6 13-5 10-8 10-1 4-4 8-4

2024 Mr. Kentucky Basketball | Averaged 32.2 points, 6.2 boards, 5.8 assists and 4.7 steals per game as a senior | Scored in double figures in 196 of 201 career games played

- Jaxson Robinson (grad transfer from BYU): Big 12 Sixth Man of the Year in 2023-24 at BYU | First bench player in program history to lead the team in scoring | Averaged 14.2 points per game and shot 35.4% from 3-point range | Has increased scoring average every season | Career stats include 8.7 points per game, 2.2 rebounds and 34.3% from behind the arc | Made 44 starts in 96 games played
- Amari Williams (grad transfer from Drexel): First player to be named CAA Defensive Player of the Year in three straight seasons | Scored 1,081 points and had 732 rebounds | Finished his final season at Drexel averaging 12.2 points, 7.8 rebounds and 1.8 blocked shots | Led the conference in rejections for the third straight year and was fifth in the CAA in rebounding | Blocked a shot with just three seconds remaining to preserve Drexel's first-ever Big 5 win against Villanova | Started 79 of his 105 career games

Assistants Snapshot

In addition to putting together a roster from scratch, Mark Pope also had to assemble a staff upon his hiring as head coach of the Wildcats. Pope constructed what he considers to be the best in the country.

- Alvin Brooks III (associated head coach): Brooks coached eight seasons at Baylor, serving as both an assistant and associate head coach. The Bears went 194-72 during Brooks' tenure, including a 94-46 record in Big 12 action, won the 2021 NCAA Tournament, went 12-5 in NCAA Tournament games and 22-15 against Associated Press top-10 ranked foes. A Houston native, Brooks began his coaching career at the junior college level. He spent two seasons at Arkansas-Forth Smith, helping the Lions to the 2006 NJCAA Division I championship. He then joined the staff at Midland, where he again was on staff for an NJCAA title team in 2007.
- Mark Fox (associate coach): Has been a head coach at the NCAA Division I level for 18 years and has a career record of 324-263. Fox has directed teams to four regular-season conference titles, five NCAA Tournament appearances and 10 total postseason appearances during his collegiate coaching tenure. Fox and Pope reunite in Lexington, after Fox hired Pope for his first collegiate basketball position. Pope served as the Director of Basketball Operations at Georgia in 2009-10, coincidentally Fox's first season with the Bulldogs.
- Cody Fueger (assistant coach): Fueger has been a nine-year member of Mark Pope's staffs, first serving as an assistant coach at Utah Valley and then transitioning to BYU. The connection began when they were on the BYU staff together when Pope was an assistant coach and Fueger served as the director of basketball operations. Fueger began his career as a student assistant coach and video coordinator at Utah under Rick Majerus. Named one of the most impactful mid-major assistant coaches in Division I men's basketball by Silver Waves Media in 2022 and 2023, Fueger has been instrumental for Pope's squads.
- Jason Hart (assistant coach): Hart is a nine-year NBA veteran with extensive coaching experience at the high school, collegiate and professional levels. Hart most recently served as the head coach of the NBA's G-League Ignite squad, coaching the likes of Jaden Hardy, Scoot Henderson, Matas Buzelis and Ron Holland. He is a member of Syracuse's All-Century Team, which honored the top 25 players in the program's history. He was picked in the second round of the 2000 NBA Draft by the Milwaukee Bucks, where he was teammates with Pope for one season.
- Mikhail McLean (assistant coach): McLean spent the last three seasons on staff with Lamar as an assistant coach where the Cardinals have steadily improved year-to-year, culminating in a record-breaking 19-14 season in 2023-24. The Cardinals' 19 wins were their most in NCAA Division I since the 2011-12 season and the second most since the 1987-88 campaign. In addition to his collegiate coaching career, McLean is a native of The Bahamas and serves as the associate head coach on the Bahamian National Team staff. He has been a part of the program since 2021 and is the squad's defensive coordinator. A former standout player for Houston, he joined the Cougars' staff for six seasons

The Long Ball

A staple Mark Pope team is known for shooting the long ball. Pope has discussed throughout the offseason the desire to average 35 3-point attempts per game for the 2024-25 season. Entering the season, Pope's veterans have combined to make 1,033 3-pointers at a 37.0% rate.

Should the Cats take and make 3s like Pope intends, some notable UK records will be on watch:

Total 3's Made in a Season	Avg. 3s Made Per Game	3-Point FG%
1. 1992-93 (340)	1. 1989-90 (10.04)	1. 2023-24 (.409%)
2. 2003-24 (327)	2. 1992-93 (10.0)	2. 1995-96 (.397%)
3. 1991-92 (317)	3. 2023-24 (9.91)	3. 2010-11 (.397%)
4. 1993-94 (301)	4. 1993-94 (8.85)	4. 1992-93 (.394%)
5. 1996-97 (287)	5. 1991-92 (8.81)	5. 2011-12 (.378%)

Four is Good, Seven is Better

Entering the 2024-25 campaign, the Wildcats have four players (Ansley Almonor, Lamont Butler, Andrew Carr and Amari Williams) who have all eclipsed the 1,000-point plateau for their collegiate careers.

Three more players are nearing the milestone:

	Total Points	Points Needed until 1k
Kerr Kriisa	965	35
Koby Brea	907	93
Jaxson Robinson	843	157

Kentucky Boasts Nation-Leading 29 Players on NBA Opening-Day Rosters

The Kentucky men's basketball program finds itself in familiar territory with a nation-leading 29 players on NBA opening-day rosters. It marks the 13th consecutive season in which the Wildcats have paced the nation in terms of their alumni contingent in the league. The total of 29 players is based off the NBA's official opening-day roster list and includes all two-way and inactive players.

Duke (24 players) is the only other school with at least 20 representatives on a roster heading into the 2024-25 season. The Southeastern Conference leads all collegiate conferences with 100 players on opening day rosters. The Big Ten is second with 89.

Of the 30 NBA franchises, 20 feature at least one player out of Kentucky, while eight have multiple Wildcats. The Sacramento Kings lead the league with three UK products on their roster, while the 76ers, Heat, Knicks, Lakers, Pelicans, Suns and Thunder each have two. A group of four Cats from last year's Kentucky team join the NBA ranks this season, led by top-10 draft picks Reed Sheppard and Rob Dillingham.

Kentucky's NBA contingent enters the 2024-25 season with significant momentum. Last year, a record-breaking seven UK players earned NBA All-Star nods, while three were selected to All-NBA teams. Shai Gilgeous-Alexander finished as the runner up for the league's Most

I OIIICD I CI	I GEE	
Game	Off. PPP	Def. PPP
WRIGHT STATE	1.39	0.84
BUCKNELL		
vs. Duke		
LIPSCOMB		
JACKSON STATE		
WKU		
GEORGIA STATE		
at Clemson		
vs. Gonzaga		
COLGATE		
LOUISVILLE		
vs. Ohio State		
BROWN		
FLORIDA		
at Georgia		
at Mississippi State		
TEXAS A&M		
ALABAMA		
at Vanderbilt		
at Tennessee		
ARKANSAS		
at Ole Miss		
SOUTH CAROLINA		
TENNESSEE		
at Texas		
VANDERBILT		
at Alabama		
at Oklahoma		
AUBURN		
LSU		
at Missouri		
A		

Points Per Possession

Overall

UK offensive high - 1.39 (WRIGHT STATE)

UK offensive SEC high -

UK offensive postseason high -

UK offensive low -

UK offensive SEC low -

UK offensive postseason low -

Opp. offensive high - 0.84 (WRIGHT STATE)

Opp. SEC high -

Opp. postseason high -

Opp. offensive low -

Opp. SEC low -

Opp. postseason low -

All-Time Winningest

SCHOOL	WINS								
1. Kentucky	2,399								
2. Kansas	2,394								
3. North Carolina	2,373								
4. Duke	2,301								
5. UCLA	2,003								
6. Syracuse	1,994								
Temple	1,994								
8. Notre Dame	1,963								
9. St. John's	1,943								
10. Arizona	1,940								
*through games played	*through games played on Nov. 4, 2024								



Valuable Player award, while Tyrese Maxey was named the KIA Most Improved Player. Maxey also received the NBA's Sportsmanship Award and Karl-Anthony Towns was chosen as the recipient of the Kareem Abdul-Jabbar Social Justice Champion Award.

Wildcats in the NBA (29)

Bam Adebayo – Miami Heat
Devin Booker – Phoenix Suns
Rob Dillingham – Minnesota Timberwolves
De'Aaron Fox – Sacramento Kings
Tyler Herro – Miami Heat
Keldon Johnson – San Antonio Spurs
Trey Lyles – Sacramento Kings
Malik Monk – Sacramento Kings
Immanuel Quickley – Toronto Raptors
Antonio Reeves – New Orleans Pelicans
Shaedon Sharpe – Portland Trail Blazers
Jacob Toppin – New York Knicks
Oscar Tshiebwe – Utah Jazz
Cason Wallace – Oklahoma City Thunder
TyTy Washington Jr. – Phoenix Suns

Brandon Boston Jr. – New Orleans Pelicans
Anthony Davis – Los Angeles Lakers
Justin Edwards – Philadelphia 76ers
Shai Gilgeous-Alexander – Oklahoma City Thunder
Isaiah Jackson – Indiana Pacers
Chris Livingston – Milwaukee Bucks
Tyrese Maxey – Philadelphia 76ers
Jamal Murray – Denver Nuggets
Julius Randle – Minnesota Timberwolves
Nick Richards – Charlotte Hornets
Reed Sheppard – Houston Rockets
Karl-Anthony Towns – New York Knicks
Jarred Vanderbilt – Los Angeles Lakers
PJ Washington – Dallas Mavericks

Noteable nuggets about UK's NBA stars:

- Karl-Anthony Towns (Knicks): Towns poured in 44 points in a win over Miami on Oct. 30. It was the most points scored by a New York Knicks' center since Patrick Ewing had 41 in 1996
- Devin Booker (Suns): With 14,529 career points entering this season, he has scored the ninth most in NBA history before turning 29 years old. Booker was named the NBA Western Conference's Player of the Week on Nov. 4 after a week which saw the Phoenix star average 33.7 points over three Suns' wins
- Anthony Davis (Lakers): Davis was named the NBA Western Conference's Player of the Week following the opening week of the season. He became just the third player in NBA history to have multiple season openers with at least 35 points and at least 15 rebounds, joining only Elgin Baylor and Wilt Chamberlain as the other players to turn the trick

The Power of #BBN

Game	Attendance	TV Viewers
WRIGHT STATE	19,635	93,137
BUCKNELL		Not Rated
vs. Duke		
LIPSCOMB		Not Rated
JACKSON STATE		Not Rated
WKU		
GEORGIA STATE		Not Rated
at Clemson		
vs. Gonzaga		
COLGATE		
LOUISVILLE		
vs. Ohio State		
BROWN		
FLORIDA		
at Georgia		Not Rated
at Mississippi State		Not Rated
TEXAS A&M		
ALABAMA		
at Vanderbilt		
at Tennessee		
ARKANSAS		
at Ole Miss		
SOUTH CAROLINA		
TENNESSEE		
at Texas		
VANDERBILT		Not Rated
at Alabama		
at Oklahoma		Not Rated
AUBURN		
LSU		
at Missouri		

HOME GAMES: 19,635

Away Games:

Neutral Site Games:

Postseason:

Total Fans in Attendance: 19,365

Total Tracked Viewers: 93,137



KENTUCKY BY THE NUMBERS

Date	Opponent	Result	Points	Rebounds	Assists	Steals	Blocks
N. 4	WRIGHT STATE	W, 103-62	Oweh -21*	Williams-13*	Three with - 5*	Two with - 3*	Four with - 1*
N. 9	BUCKNELL	·					
N. 12	vs. Duke ¹						
N. 19	LIPSCOMB ²						
N. 22	JACKSON STATE ³						
N. 26	WKU ²						
N. 29	GEORGIA STATE						
D. 3	at Clemson⁴						
D. 7	vs. Gonzaga⁵						
D. 11	COLGATE						
D. 14	LOUISVILLE						
D. 21	vs. Ohio State ⁶						
D. 31	BROWN						
J. 4	FLORIDA*						
J. 7	at Georgia*						
J. 11	at Mississippi State*						
J. 14	TEXAS A&M*						
J. 18	ALABAMA*						
J. 25	at Vanderbilt*						
J. 28	at Tennessee*						
F. 1	ARKANSAS*						
F. 4	at Ole Miss*						
F. 8	SOUTH CAROLINA*						
F. 11	TENNESSEE*						
F. 15	at Texas*						
F. 19	VANDERBILT*						
F. 22	at Alabama*						
F. 26	at Okalahoma*						
M. 1	AUBURN*						
M. 4	LSU*						
M. 8	at Missouri*						

All home games in BOLD CAPS	Times Led	Times Led	Times Led	Times Led	Times Led
*SEC game, ^game high 1 - Champions Classic (State Farm Arena Atlanta) 2 - BBN Invitational (Rupp Arena Lexington, Ky.) 3 - BBN Invitational/Unity Series (Rupp Arena Lexington) 4 - SEC/ACC Challenge (Littlejohn Coliseum Clemson, S.C.) 5 - Battle in Seattle (Climate Pledge Arena Seattle) 6 - CBS Sports Classic (Madison Square Garden New York)	Oweh - 1	Williams - 1	Butler - 1 Garrison - 1 Kriisa - 1	Butler - 1 Oweh - 1	Butler - 1 Oweh - 1 Robinson - 1 Williams - 1

MISCELLANEOUS STATS

			Games With											
No.	Name	Points	Rebounds	Blocks	Assists	Steals	10+ Pts	20+ Pts	10+ Rebs	3+ Assts	3+ Blks	3+ Stls	3+ 3s	Double-Double
00	Otega Oweh*	1 (5)	0 (2)	1 (11)	0 (0)	1 (30)	1 (23)	1 (4)	0 (1)	0 (2)	0 (0)	1 (12)	1 (1)	0 (1)
1	Lamont Butler*	0 (8)	0 (2)	1 (7)	1 (44)	1 (50)	1 (44)	0 (2)	0 (1)	1 (69)	0 (0)	1 (23)	0 (7)	0 (1)
2	Jaxson Robinson*	0 (16)	0 (4)	1 (18)	0 (5)	0 (12)	0 (42)	0 (5)	0 (0)	1 (18)	0 (1)	0 (4)	0 (26)	0 (0)
4	Koby Brea*	0 (6)	0 (8)	0 (8)	0 (4)	0 (11)	1 (39)	0 (3)	0 (1)	0 (11)	0 (0)	0 (2)	1 (34)	0 (1)
5	Collin Chandler	0 (0)	0 (0)	0 (0)	0 (0)	0 (0)	0 (0)	0 (0)	0 (0)	0 (0)	0 (0)	0 (0)	0 (0)	0 (0)
7	Andrew Carr*	0 (12)	0 (37)	0 (59)	0 (8)	0 (19)	1 (69)	0 (10)	0 (15)	1 (19)	0 (19)	0 (7)	0 (6)	0 (11)
9	Trent Noah	0 (0)	0 (0)	0 (0)	0 (0)	0 (0)	0 (0)	0 (0)	0 (0)	0 (0)	0 (0)	0 (0)	0 (0)	0 (0)
10	Brandon Garrison*	0 (2)	0 (12)	0 (19)	1 (4)	0 (9)	0 (10)	0 (3)	0 (2)	1 (6)	0 (8)	0 (1)	0 (0)	0 (1)
11	Travis Perry	0 (0)	0 (0)	0 (0)	0 (0)	0 (0)	0 (0)	0 (0)	0 (0)	0 (0)	0 (0)	0 (0)	0 (0)	0 (0)
13	Grant Darbyshire	0 (0)	0 (0)	0 (0)	0 (0)	0 (0)	0 (0)	0 (0)	0 (0)	0 (0)	0 (0)	0 (0)	0 (0)	0 (0)
15	Ansley Almonor*	0 (26)	0 (12)	0 (34)	0 (8)	0 (4)	1 (54)	0 (18)	0 (1)	0 (15)	0 (3)	0 (0)	0 (34)	0 (0)
20	Zach Tow	0 (0)	0 (0)	0 (0)	0 (0)	0 (0)	0 (0)	0 (0)	0 (0)	0 (0)	0 (0)	0 (0)	0 (0)	0 (0)
21	Walker Horn	0 (0)	0 (0)	0 (0)	0 (0)	0 (0)	0 (0)	0 (0)	0 (0)	0 (0)	0 (0)	0 (0)	0 (0)	0 (0)
22	Amari Williams*	0 (27)	1 (63)	1 (77)	0 (16)	0 (35)	1 (64)	0 (7)	1 (31)	1 (28)	0 (29)	0 (6)	0 (0)	1 (25)
77	Kerr Kriisa*	0 (10)	0 (3)	0 (0)	1 (59)	0 (22)	0 (47)	0 (8)	0 (2)	1 (76)	0 (0)	0 (5)	0 (42)	0 (4)

Career total in (parentheses); *includes pre-UK career

Starting Lineups						
Guard	Guard	G/F	Forward	Forward	Games	W-L
Butler	Oweh	Robinson	Carr	Williams	1	1-0

Streaks		Miscellaneous
Overall	Won 1	Charges Drawn
Unranked AP teams anywhere	Won 1	
Ranked AP teams anywhere	Won 2	
Home	Won 5	First Sub
Home AP ranked teams	Won 1	- Koby Brea - 1
Home AP unranked teams	Won 4	Brandon Garrison - 1
Home SEC	Won 4	Brandon Garrison - 1
Home nonconference	Won 1	
Home AP ranked SEC	Won 1	5-Second Violations
Home AP unranked SEC	Won 3	
Home AP ranked nonconference	Won 1	
Home AP unranked nonconference	Won 1	10-Second Violations
Road	Won 2	10-Second Violations
Road AP ranked teams	Won 3	
Road AP unranked teams	Won 1	
Road SEC	Won 2	Shot-Clock Violations
Road nonconference	Won 1	
Road AP ranked SEC	Won 3	
Road AP unranked SEC	Won 1	Tipoffs (including OT)
Road AP ranked nonconference	Lost 1	
Road AP unranked nonconference	Won 1	Kentucky - 1
Neutral	Lost 2	
Neutral AP ranked teams	Won 1	3-Point Plays
Neutral AP unranked teams	Lost 2	Lamont Butler - 1
Neutral SEC Tournament	Lost 3	
Neutral nonconference	Lost 1	4-Point Plays
Neutral AP ranked SEC Tournament	Lost 3	4-1 ome i lays
Neutral AP unranked SEC Tournament	Lost 2	
Neutral AP ranked nonconference	Won 1	
Neutral AP unranked nonconference	Lost 1	
Active Consecutive Made Career Starts	- (LIK)	
Andrew Carr	113 (1)	
Amari Williams	64 (1)	
Lamont Butler	47 (1)	
Otega Oweh	2 (1)	
Otega Owell	2 (1)	

16 (0) 7 (0)

6 (4)

6 (2)

5 (0)

3 (0)

1 (0)

16 (1)

2 (1)

Otega Oweh

Jaxson Robinson

Jaxson Robinson
Brandon Garrison

Andrew Carr

Otega Oweh

Koby Brea

Kerr Kriisa

Collin Chandler

Ansley Almonor

Ansley Almonor
Jaxson Robinson
Koby Brea

Andrew Carr Otega Oweh

Active Consecutive Made Free Throws (UK)

Active Consecutive Games Played with a 3-Pointer (UK)

	Kentu	icky's	Rec
KENTUCKY RECORD	ALL	SEC	Т
Leading at halftime:	1-0	0-0	
Tied at the half:	0-0	0-0	
Trailing at halftime:	0-0	0-0	
Shoot 50% or better:	1-0	0-0	_
Shoot less than 50%:	0-0	0-0	_
Shoot higher % than opp.:	1-0	0-0	_
Shoot lower % than opp.:	0-0	0-0	_
Opp. shoot worse than 40%:	1-0	0-0	_
Opp. shoot 40% or higher:	0-0	0-0	_ .
Score less than 60 points:	0-0	0-0	_ .
Score 60-69 points:	0-0	0-0	_
Score 70-79 points:	0-0	0-0	_
Score 80-89 points:	0-0	0-0	_
Score 90-99 points:	0-0	0-0	_
Score 100+ points:	1-0	0-0	_
Opp. score less than 60 pts.:	0-0	0-0	_
Opp. score 60-69 pts.:	1-0	0-0	_
Opp. score 70-79 pts.:	0-0	0-0	_
Opp. score 80-89 points:	0-0	0-0	_
Opp. score 90-99 points:	0-0	0-0	_
Opp. score 100+ points:	0-0	0-0	_
Outrebounded opponent:	1-0	0-0	_
Outrebounded by opponent:	0-0	0-0	_
Equal number of rebounds:	0-0	0-0	_
Fewer turnovers than opp.:	1-0	0-0	_ .
Same turnovers as opp.:	0-0	0-0	_
More turnovers than opp.:	0-0	0-0	_
Make 10 or more 3-pointers:	1-0	0-0	_
Make 9 or fewer 3-pointers:	0-0	0-0	_
Games decided by 5 or fewer:	0-0	0-0	_
Overtime games:	0-0	0-0	_

cord When		
KENTUCKY RECORD	ALL	SEC
On CBS:	0-0	0-0
On ABC:	0-0	0-0
On ESPN/ESPN2/ESPNU:	1-0	0-0
On SEC Network:	0-0	0-0
On ESPN+/SEC Network+:	0-0	0-0
Games vs. AP ranked opp.:	0-0	0-0
Games following a loss:	0-0	0-0
More points in the paint:	1-0	0-0
Fewer or same points in the paint:	0-0	0-0
More bench points than opp.:	1-0	0-0
Fewer or same bench pts.:	0-0	0-0
More second-chance points:	0-0	0-0
Fewer or same second-chance pts.:	1-0	0-0
More points off TOs:	1-0	0-0
Fewer or same points off TOs:	0-0	0-0
On Monday:	1-0	0-0
On Tuesday:	0-0	0-0
On Wednesday	0-0	0-0
On Thursday:	0-0	0-0
On Friday:	0-0	0-0
On Saturday:	0-0	0-0
On Sunday:	0-0	0-0
In November	1-0	0-0
In December	0-0	0-0
In January	0-0	0-0
In February	0-0	0-0
In March	0-0	0-0
In April	0-0	0-0
In White Uniforms	1-0	0-0
In Blue Uniforms	0-0	0-0

I		Dunk Tracker			
Player		Dunks in 2024-25	Dunks in Caree		
I	Amari Williams	4	92		
I	Andrew Carr	0	88		
I	Otega Oweh	3	35		
I	Lamont Butler	0	24		
I	Brandon Garrison	2	24		
I	Jaxson Robinson	1	12		
I	Ansley Almonor	0	6		
١	Koby Brea	0	5		

Fast Fac	cts
Shooting Percentage	.600
Avg. Assists Per Game	30.0
Points Off Turnovers	18.0
Second-Chance Points	8.0
Points in the Paint	56.0
Fast Break Points	36.0
Bench Points	37.0
Points Per Possession	1.385
Avg. Time of Possession	14.0

First Points of the Game				
Player Andrew Carr	Dunk/Layup 1	Jumper	3РТ	FT



THE LAST TIME UK ...

INDIVIDUALS

SCORING

Scored 25 points: Antonio Reeves (27), vs. Oakland, 3/212/24 Scored 30 points: Reed Sheppard (32) at Mississippi State,

Scored 35 Points: Rob Dillingham (35) vs. TENNESSEE, 2/3/24 Scored 40 points: Malik Monk (47) vs. North Carolina, 12/17/16

Scored 45 points: Malik Monk (47) vs. North Carolina, 12/17/16

Scored 50 points: Jodie Meeks (54) at Tennessee, 1/13/09 Scored 55 points: Never

Two players had 20 points: Antonio Reeves (27), Reed Sheppard (27) at Tennessee, 3/9/24

Three players had 20 points: Tre Mitchell (22), D.J. Wagner (22) and Antonio Reeves (20) vs. SAINT JOSEPH'S, 11/20/23

Two players had 30 points: Patrick Patterson (33) and Jodie Meeks (32) vs. TENNESSEE STATE, 12/22/08 Scored 20 points in two straight games: Antonio Reeves (7),

2/17/24-3/9/24 Scored 20 points in three straight games: Antonio Reeves (7),

2/17/24-3/9/24 Scored 20 points in four straight games: Antonio Reeves (7),

2/17/24-3/9/24 Scored 20 points in five straight games: Antonio Reeves (7),

2/17/24-3/9/24 Scored 20 points in six straight games: Antonio Reeves (7),

2/17/24-3/9/24 Scored 20 points in seven straight games: Antonio Reeves (7),

2/17/24-3/9/24 Scored 20 points in eight straight games: Jamal Murray (12),

2/2/16 - 3/12/16 Scored 20 points in nine straight games: Jamal Murray (12),

2/2/16 - 3/12/16

Scored 20 points in 10 straight games: Jamal Murray (12), 2/2/16 - 3/12/16

Scored 20 points in 11 straight games: Jamal Murray (12), 2/2/16 - 3/12/16

Scored 20 points in 12 straight games: Jamal Murray (12),

Scored 20 points in 15 straight games: Dan Issel (18), 12/1/69

Scored 25 points in two straight games: Antonio Reeves (2) 12/23/23 - 12/29/23

Scored 25 points in three straight games: Tayshaun Prince (3), 3/11/01-3/17/01

Scored 30 points in two straight games: Jodie Meeks vs Appalachian State (46), 12/20/08; vs. TENNESSEE STATE (32), 12/22/08

Scored 30 points in three straight games: Dan Issel (6) 2/14/70 - 3/2/70

Scored in double figures in 10 straight games: Antonio Reeves (23), 12/21/23-3/21/24 Scored in double figures in 15 straight games: Antonio Reeves

(23), 12/21/23-3/21/24 Scored in double figures in 20 straight games: Antonio Reeves

(23), 12/21/23-3/21/24 Scored in double figures in 25 straight games: Malik Monk

(30), 11/11/16-2/28/17 Scored in double figures in 30 straight games: Malik Monk (30), 11/11/16-2/28/17

Scored in double figures in 33 straight games: Jamal Murray (34), 11/17/15 - 3/19/16

Scored in double figures in 34 straight games: Jamal Murray (34), 11/17/15 - 3/19/16

Scored in double figures in 35 straight games: Kenny Walker (36), 11/14/85 - 3/22/86

Five players scored in double figures: Otega Oweh (21), Koby Brea (18), Lamont Butler (14), Amari Williams (12), Andrew Carr (11), Ansley Almonor (11), WRIGHT STATE, 11/4/24

Six players scored in double figures: Otega Oweh (21), Koby Brea (18), Lamont Butler (14), Amari Williams (12), Andrew

Carr (11), Ansley Almonor (11), WRIGHT STATE, 11/4/24 Seven players scored in double figures: Antonio Reeves (22), D.J. Wagner (19), Aaron Bradshaw (15), Rob Dillingham (15), Zvonimir Ivisic (12), Justin Edwards (10), Reed Sheppard (10), ARKANSAS, 3/2/24

Four players with 15 or more points: Antonio Reeves (22), D.J. Wagner (19), Rob Dillingham (15), Aaron Bradshaw (15), ARKANSAS, 3/2/24

DOUBLE-DOUBLES

Double-double: Amari Williams (12 points, 13 rebounds), WRIGHT STATE (11/4/24)

Triple-double: Isaiah Briscoe (19 points, 10 rebounds, 11 assists) at Ole Miss, 12/29/16

20-10 (rebs) game: Tre Mitchell (20 points, 14 rebounds) vs. MISSOURI, 1/9/24

20-10 (assts) game: De'Aaron Fox (24 points, 10 assists) vs. North Carolina, 12/17/16

20-15 game: Oscar Tshiebwe (25 points, 18 rebounds) vs. Kan-

20-20 game: Oscar Tshiebwe (21 points, 20 rebounds), vs. VANDERBILT, 3/1/23

30-10 game: Oscar Tshiebwe (37 points, 24 rebounds) vs. GEORGIA. 1/17/23

30-15 game: Oscar Tshiebwe (37 points, 24 rebounds) vs. GEORGIA, 1/17/23

30-20 game: Oscar Tshiebwe (37 points, 24 rebounds) vs. GEORGIA, 1/17/23 40-30 game: Bill Spivey (40 points, 34 rebounds) vs. XAVIER,

Back-to-back 20-10 games: Oscar Tshiebwe (22 p, 17 r) vs. AUBURN, 2/25/23; (21 p, 20 r) vs. VANDERBILT, 1/3/23

Three straight 20-10 games: Julius Randle (23 p, 16 r) vs. UNC ASHEVILLE, 11/8/13; (22 p, 14 r) vs. NORTHERN KENTUCKY, 11/10/13; (27 p, 13 r) vs. Michigan State, 11/12/13

Double-double in points and rebs.: Amari Williams (12 points, 13 rebounds) WRIGHT STATE (11/4/24)

Double-double in points and assists: D.J. Wagner (18 points, 10 assists) vs. GEORGIA, 1/20/24

Double-double in points and blocks: Never Double-double in points and steals: Never

Double-double in two consecutive games: Tre Mitchell (2) 1/6/24-1/9/24

Double-double in three consecutive games: Oscar Tshiebwe (4) 2/25/23-3/10/23

Double-double in four consecutive games: Oscar Tshiebwe (4) 2/25/23-3/10/23

Double-double in five consecutive games: Oscar Tshiebwe (17) 1/19/22-11/15/22

Double-double in 10 consecutive games: Oscar Tshiebwe (17) 1/19/22-11/15/22

Double-double in 15 consecutive games: Oscar Tshiebwe (17) 1/19/22-11/15/22

Two players record double-doubles: Tre Mitchell (18 points. 12 rebounds), Reed Sheppard (11 points, 11 assists) at Louisville, 12/21/23

Three players record double-doubles: PJ Washington (20 points, 13 rebounds), Reid Travis (18 points, 12 rebounds), Keldon Johnson (15 points, 10 rebounds) vs. KANSAS, 1/26/19

Four players record double-doubles: Jack Givens (30 pts, 13 rebs), Kyle Macy (16 pts, 10 assts), Mike Phillips (22 pts, 18 rebs), Rick Robey (23 pts, 13 rebs) vs. SMU 11/26/77

Five players record double-doubles: Never

FIELD GOALS

Made 12 FG in a game: Rob Dillingham (14) vs. TENNESSEE,

Made 15 FG in a game: Malik Monk (18) vs. North Carolina, 12/17/16

Made 16 FG in a game: Malik Monk (18) vs. North Carolina, 12/17/16 Made 17 FG in a game: Malik Monk (18) vs. North Carolina,

12/17/16 Made 18 FG in a game: Malik Monk (18) vs. North Carolina,

12/17/16 Made 19 FG in a game: Dan Issel (19) at Alabama, 2/23/70

Made 20 FG in a game: Dan Issel (23) at Ole Miss, 2/7/70 Made 21 FG in a game: Dan Issel (23) at Ole Miss, 2/7/70 Made 22 FG in a game: Dan Issel (23) at Ole Miss, 2/7/70

Made 23 FG in a game: Dan Issel (23) at Ole Miss, 2/7/70 Made 24 FG in a game: Neve

Attempted 17 FG in a game: Antonio Reeves (18) vs. Oakland,

Attempted 18 FG in a game: Antonio Reeves (18) vs. Oakland. 3/21/24

Attempted 19 FG in a game: Rob Dillingham (19) vs. Texas A&M, 3/15/24

Attempted 20 FG in a game: Antonio Reeves (20) at Auburn, 2/17/24

Attempted 25 FG in a game: Antonio Reeves (25) vs. Kansas,

Attempted 30 FG in a game: Kevin Grevey (30) vs. UCLA, 3/31/75

Attempted 40 FG in a game: Bill Spivey (41) XAVIER, 2/13/51

3-POINTERS

Made 5 3-pointers in a game: Antonio Reeves (5) vs. Oakland, 3/21/24

Made 6 3-pointers in a game: Reed Sheppard (7) at Tennessee, 3/9/24

Made 7 3-pointers in a game: Reed Sheppard (7) at Tennessee, 3/9/24

Made 8 3-pointers in a game: Immanuel Quickley (8) at Texas A&M. 2/25/20

Made 9 3-pointers in a game: Jodie Meeks (10) at Tennessee. Made 10 3-pointers in a game: Jodie Meeks (10) at Tennes-

see, 1/13/09 Made 11 3-pointers in a game: Never

Two players made at least 5 3-pointers in a game: Davion Mintz (6), Brandon Boston Jr. (6) vs. SOUTH CAROLINA, 3/6/21

Two players made at least 6 3-pointers in a game: Davion Mintz (6), Brandon Boston Jr. (6) vs. SOUTH CAROLINA, 3/6/21

Two players made at least 7 3-pointers in a game: Never Attempted 10 3-pointers in a game: Rob Dillingham (10) vs. Texas A&M, 3/15/24

Attempted 15 3-pointers in a game: Antonio Reeves (17) vs. Kansas, 11/14/23

Attempted 16 3-pointers in a game: Antonio Reeves (17) vs. Kansas, 11/14/23

Attempted 17 3-pointers in a game: Antonio Reeves (17) vs. Kansas, 11/14/23

Attempted 18 3-pointers in a game: Derrick Miller (19) at Kansas 12/9/89

Attempted 19 3-pointers in a game: Derrick Miller (19) at Kansas 12/9/89

Attempted 20 3-pointers in a game: Never

Made a 3-pointer in 10 straight games: Antonio Reeves (19), 1/13/24-3/21/24

Made a 3-pointer in 15 straight games: Antonio Reeves (19). 1/13/24-3/21/24

Made a 3-pointer in 20 straight games: Antonio Reeves (24), 2/7/23-1/6/24

Made a 3-pointer in 30 straight games: Jamal Murray (36), 11/13/15-3/19/16

Made two 3-pointers in 10 straight games: Jamal Murray (17), 1/23/16-3/17/16

Made three 3-pointers in 10 straight games: Gerald Fitch (20), 1/14/03-3/23/03

Made three 3-pointers in 15 straight games: Gerald Fitch (20), 1/14/03-3/23/03

Made three 3-pointers in 20 straight games: Gerald Fitch (20), 1/14/03-3/23/03 Made three 3-pointers in 25 straight games: Keith Bogans

FREE THROWS

Made 8 FT in a game: Antonio Reeves (8), at Tennessee, 3/9/24

Made 9 FT in a game: Antonio Reeves (9), vs. MISSISSIPPI

Made 10 FT in a game: Antonio Reeves (11) at Arkansas,

Made 11 FT in a game: Antonio Reeves (11) at Arkansas, 3/4/23

Made 12 FT in a game: Oscar Tshiebwe (13) vs. GEORGIA, 1/17/23

Made 13 FT in a game: Oscar Tshiebwe (13) vs. GEORGIA, 1/17/23

Made 14 FT in a game: Olivier Sarr (14) vs. VANDERBILT, Made 15 FT in a game: Rodrick Rhodes (16) vs. Ole Miss,

Made 16 FT in a game: Rodrick Rhodes (16) vs. Ole Miss.

1/18/95 Made 17 FT in a game: Dwight Anderson (18) vs. MISSISSIPPI STATE, 2/12/79

Made 18 FT in a game: Dwight Anderson (18) vs. MISSISSIPPI STATE, 2/12/79

Made 19 FT in a game: Never

(29), 3/14/02-2/26/03

Attempted 10 FT in a game: Rob Dillingham (10) vs. MIS-

Attempted 15 FT in a game: Oscar Tshiebwe (15) vs. VANDER-BILT, 3/1/23

Attempted 20 FT in a game: PJ Washington (20) vs. Kansas State, 3/22/18

Attempted 25 FT in a game: Never

Made 20 Straight FT: Antonio Reeves (23), 1/14/23-2/7/23 Made 30 Straight FT: Tyler Herro (38), 2/16/19-3/29/19

REBOUNDS

15 Rebs: Ugonna Onyenso (16) vs. FLORIDA, 1/31/24 20 Rebs: Oscar Tshiebwe (25) vs. Providence, 3/17/23

25 Rebs: Oscar Tshiebwe (25) vs. Providence, 3/17/23

26 Rebs: Oscar Tshiebwe (28) vs. WESTERN KENTUCKY, 12/22/21

27 Rebs: Oscar Tshiebwe (28) vs. WESTERN KENTUCKY, 12/22/21

28 Rebs: Oscar Tshiebwe (28) vs. WESTERN KENTUCKY,

12/22/21

30 Rebs: Cotton Nash (30) vs. OLE MISS, 2/8/64

34 Rebs: Bob Burrow (34) vs. TEMPLE, 12/10/55

35 Rebs: Never

20+ Rebs in two consecutive games: Oscar Tshiebwe (2), 12/22/21-12/29/21

10+ Rebs in three consecutive games: Tre Mitchell (5), 12/21/23-1/13/24 10+ Rebs in four consecutive games: Tre Mitchell (5),

12/21/23-1/13/24 **10+ Rebs in five consecutive games:** Tre Mitchell (5), 12/21/23-1/13/24

10+ rebs in 10 consecutive games: Oscar Tshiebwe (22),



THE LAST TIME UK

1/4/22-11/15/22

10+ rebs in 15 consecutive games: Oscar Tshiebwe (22), 1/4/22-11/15/22

10+ rebs in 20 consecutive games: Oscar Tshiebwe (22), 1/4/22-11/15/22

10+ rebs in 25 consecutive games: Never

Two players had 10 rebounds: Tre Mitchell (13), Ugonna Onyenso (10) at Texas A&M, 1/13/24

Three players had 10 rebounds: Oscar Tshiebwe (15), Jacob Toppin (10), Ugonna Onyenso (10) vs. NORTH FLORIDA, 11/23/22

ASSISTS

6 assists: Rob Dillingham (7) vs. Texas A&M, 3/15/24 7 assists: Rob Dillingham (7) vs. Texas A&M, 3/15/24 8 assists: Reed Sheppard (11) vs. VANDERBILT, 3/6/24 9 assists: Reed Sheppard (11) vs. VANDERBILT, 3/6/24 10 assists: Reed Sheppard (11) vs. VANDERBILT, 3/6/24 11 assists: Reed Sheppard (11) vs. VANDERBILT, 3/6/24 12 assists: TyTy Washington Jr. (17) vs. GEORGIA, 1/8/22 13 assists: TyTy Washington Jr. (17) vs. GEORGIA, 1/8/22 14 assists: TyTy Washington Jr. (17) vs. GEORGIA, 1/8/22 15 assists: TyTy Washington Jr. (17) vs. GEORGIA, 1/8/22 16 assists: TyTy Washington Jr. (17) vs. GEORGIA, 1/8/22 17 assists: TyTy Washington Jr. (17) vs. GEORGIA, 1/8/22 18 assists: Never

5+ assists in four consecutive games: Reed Sheppard (5), 2/24/24-3/9/24

8+ assists in two consecutive games: Rob Dillingham (2), 11/24/23-11/28/23

BLOCKS

4 blocks: Ugonna Onyenso (5) vs. Oakland, 3/21/24 5 blocks: Ugonna Onyenso (5) vs. Oakland, 3/21/24 6 blocks: Ugonna Onyenso (10) vs. OLE MISS, 2/13/24 7 blocks: Ugonna Onyenso (10) vs. OLE MISS, 2/13/24 8 blocks: Ugonna Onyenso (10) vs. OLE MISS, 2/13/24 9 blocks: Ugonna Onyenso (10) vs. OLE MISS, 2/13/24 10 blocks: Ugonna Onyenso (10) vs. OLE MISS, 2/13/24 11 blocks: Nerlens Noel (12) at Ole Miss, 1/29/13 12 blocks: Nerlens Noel (12) at Ole Miss, 1/29/13 13 blocks: Never

STEALS

4 steals: Reed Sheppard (4) vs. ALABAMA, 2/24/24 5 steals: Reed Sheppard (5) at LSU, 2/21/24 6 steals: Cason Wallace (8) vs. Michigan State, 11/15/22 7 steals: Cason Wallace (8) vs. Michigan State, 11/15/22 8 steals: Cason Wallace (8) vs. Michigan State, 11/15/22 9 steals: Never 3+ steals in five consecutive games: Ashton Hagans (7),

12/22/18 - 1/19/19

3+ steals in 10 consecutive games: Never 5+ steals in 3 consecutive games: Reed Sheppard (3), 2/13/24-2/21/24

MINUTES

Played every minute: Reed Sheppard (45) vs. FLORIDA,

Played 40+ minutes: Reed Sheppard (45) vs. FLORIDA, 1/31/24

Played more than 50 minutes: Patrick Patterson (50) vs. VAN-DERBILT, 1/12/08

FOULS

Fouled out: Tre Mitchell vs. Oakland, 3/21/24 Two players fouled out: Antonio Reeves, Tre Mitchell vs. Texas A&M, 3/15/24

Three players fouled out: Terrence Clarke, Isaiah Jackson, Olivier Sarr, Lance Ware vs. North Carolina, 12/19/20 Four players fouled out: Terrence Clarke, Isaiah Jackson, Oliv-

ier Sarr. Lance Ware vs. North Carolina, 12/19/20 Technical foul: John Calipari at Tennessee, 3/9/24

TEAM

WINS/LOSSES

Won 10 straight games: 10, 1/8/19-2/9/19 Won 20 straight games: 38, 11/14/14-3/28/15 Won 30 straight games: 38, 11/14/14-3/28/15 Won 40 straight games: Never Lost consecutive games: 2, 3/15/24-3/21/24 Lost three straight games: 4, 1/26/21-2/9/21 Lost four straight games: 4, 1/26/21-2/9/21 Lost five straight games: 6, 11/29/20-12/26/20 Lost six straight games: 6, 11/29/20-12/26/20 Lost 10 straight games: Never

STARTS

Started four freshmen: Devin Askew, Brandon Boston Jr., Terrence Clarke, Isaiah Jackson vs. Georgia Tech, 12/6/20 **Started five freshmen:** Hamidou Diallo, Shai Gilgeous-Alexander, Kevin Knox, Nick Richards, PJ Washington vs. Kansas State, 3/22/17

SCORING

Scored 90 or more points: 103, WRIGHT STATE, 11/4/24 (W, 103-62)

Scored 90 or more points (SEC game): 93, VANDERBILT, 3/6/24 (W, 93-77)

Scored 100 or more points: 103, WRIGHT STATE, 11/4/24 (W, 103-62)

Scored 100 or more points (SEC game): 111, ARKANSAS, 3/2/24 (W, 111-102)

Scored 110 or more points: 111, ARKANSAS, 3/2/24 (W, 111-102)

Scored 110 or more points (SEC game): 111, ARKANSAS, 3/2/24 (W, 111-102)

Scored 120 or more points: 120 at Vanderbilt, 2/7/96 (W, 120-81)

Scored 120 or more points (SEC game): 120 at Vanderbilt, 2/7/96 (W, 120-81)

Scored 130 or more points: 143 vs. Georgia, 2/27/56 (W, 143-66)

Scored 140 or more points: 143 vs. Georgia, 2/27/56 (W, 143-66)

Scored 150 or more points: Never

Scored less than 50 points: 48 vs. Vanderbilt, 3/15/13 (L.

Scored 100 points in two consecutive games: vs. CLEVELAND STATE (11/23/16), vs. UT MARTIN (11/25/16), vs. Arizona State (11/28/16)

Scored 100 Points in three consecutive games: vs. CLEVE-LAND STATE (11/23/16), vs. UT MARTIN (11/25/16), vs. Arizona State (11/28/16)

Scored 100 points in consecutive SEC games: 2/27/56 -3/3/56

SHOOTING PERCENTAGES

Shot 70% from the field: .722 (39-54) vs. MISSISSIPPI STATE, 2/15/86

Shot 65% from the field: .679 (38-56) vs. TENNESSEE. 1/15/22 Shot 30% or less from the field: .288 (21-73) at Alabama (1/7/23)

Allowed 50% shooting: .531 (34-64) ARKANSAS, 3/2/24 Allowed 60% shooting: .627 (32-51) ARKANSAS, 2/7/23 Allowed 30% or less shooting: .281 (18-64) at Alabama,

Allowed 20% or less shooting: .197 (12-61) vs. MONTANA STATE, 11/23/14

FREE THROWS

Shot 90% or better from FT line: 1.000 (12-12) at LSU, 2/21/24

Shot 100% from FT Line: 1.000 (12-12) at LSU, 2/21/24 Shot 50% or less from FT line: .500 (5-10) vs. Penn, 12/9/23 Attempted 40 FT: 41 (27-41) vs. TENNESSEE STATE, 11/23/18 Attempted five or less FT: 2 (1-2) at Vanderbilt, 1/24/23 Made 30 FT: 34 (34-42) vs. ARKANSAS, 3/2/24

3-POINTERS

Hit 0 3-pointers: 0 (0-10) vs. RICHMOND, 11/29/20 Hit 10 3-pointers: 11 (11-24) vs. WRIGHT STATE, 11/4/24 Hit 11 3-pointers: 11 (11-24) vs. WRIGHT STATE, 11/4/24 Hit 12 3-pointers: 15 (15-29) at Tennessee, 3/9/24 Hit 13 3-pointers: 15 (15-29) at Tennessee, 3/9/24 Hit 14 3-pointers: 15 (15-29) at Tennessee, 3/9/24 Hit 15 3-pointers: 15 (15-29) at Tennessee, 3/9/24 Hit 16 3-pointers: 16 (16-27) vs. MARSHALL, 11/24/23 Hit 17 3-pointers: 17 (17-32) vs. STONEHILL, 11/17/23 Hit 18 3-pointers: 20 (20-35) vs. LSU, 3/4/95 Hit 19 3-pointers: 20 (20-35) vs. LSU, 3/4/95 Hit 20 3-pointers: 20 (20-35) vs. LSU, 3/4/95 **Hit 21 3-pointers:** 21 (21-48) vs. North Carolina, 12/27/89 Hit 22 3-pointers: Never

SCORING MARGINS

Won game by 50 points or more: 58 vs. MONTANA STATE (W, 86-28), 11/23/14

Won game by 60 points or more: 62 vs. VANDERBILT (W, 106-44), 3/5/03

Won game by 70 points or more: 74 vs. UT MARTIN (W, 124-50), 11/26/94 Lost game by 20 points or more: 26 at ALABAMA (L, 78-52),

Lost game by 30 points or more: 34 vs. Duke (L, 118-84),

11/6/18 Lost game by 40 points or more: 41 at Vanderbilt (L, 93-52), 2/12/08

Lost game by 50 points or more: 55 at Kansas (L, 150-95), 12/9/89

Lost game by 60 points or more: 70 at Central (L, 87-17), 1/28/1910

Lost game by 70 points or more: 70 at Central (L, 87-17), 1/28/1910

Game decided by one point: at LSU, 2/21/24 (L, 75-74) Game decided by two or fewer points: at Mississippi State, 2/27/24 (W, 91-89)

Game decided by three or fewer points: at Mississippi State, 2/27/24 (W, 91-89)

Two consecutive games decided by one point: vs. NORTH CAROLINA (W, 73-72), 12/3/11; at Indiana (L, 73-72), 12/10/11

Three consecutive games decided by one point: Never Two consecutive games decided by two or fewer points: Arkansas (L, 81-80), 2/9/21; Auburn (W, 82-80), 2/13/21

Three consecutive games decided by three or fewer points: at Auburn (L, 99-97 OT), 2/11/74, vs. TENNESSEE (W, 61-58), 2/16/74 and at Ole Miss (L, 61-60), 2/18/74

COMEBACKS

Came back from 10-point deficit for win: 91-89 at Mississippi State (2/27/24); Trailed by 13 at 52-39 (18:11 in 2nd)

Came back from 11-point deficit for win: 91-89 at Mississippi State (2/27/24); Trailed by 13 at 52-39 (18:11 in 2nd)

Came back from 12-point deficit for win: 91-89 at Mississippi State (2/27/24); Trailed by 13 at 52-39 (18:11 in 2nd)

Came back from 13-point deficit for win: 91-89 at Mississippi

State (2/27/24); Trailed by 13 at 52-39 (18:11 in 2nd)

Came back from 14-point deficit for win: 71-70 at Florida

(3/7/20); Trailed by 18 at 59-41 (11:48 in 2nd)

Came back from 15-point deficit for win: 71-70 at Florida (3/7/20); Trailed by 18 at 59-41 (11:48 in 2nd)

Came back from 16-point deficit for win: 71-70 at Florida (3/7/20); Trailed by 18 at 59-41 (11:48 in 2nd)

Came back from 17-point deficit for win: 71-70 at Florida (3/7/20); Trailed by 18 at 59-41 (11:48 in 2nd)
Came back from 18-point deficit for win: 71-70 at Florida

(3/7/20); Trailed by 18 at 59-41 (11:48 in 2nd)

Came back from 19-point deficit for win: 73-67 vs. Vanderbilt (2/28/17); Trailed by 19 at 25-6 (8:03 in 1st)

Came back from 20-point deficit for win: 82-79 at Vanderbilt (2/22/97); Trailed by 22 at 40-18 (3:51 in 1st) Came back from 30-point deficit for win: 99-95 at LSU

(2/15/94); Trailed by 31 at 68-37 (15:34 in 2nd) Came back from 31-point deficit for win: 99-95 at LSU (2/15/94); Trailed by 31 at 68-37 (15:34 in 2nd)

REBOUNDS

Pulled down 50 rebounds: 50 (18-32) at Vanderbilt, 2/6/24 Pulled down 55 rebounds: 59 (20-39) vs. Arizona State, 11/28/16

Pulled down 60 rebounds: 62 (19-43) vs. Morehead State. 12/16/95

OVERTIME GAMESPlayed an overtime game: vs. FLORIDA, 1/31/24 (L, 94-91 OT)
Won an overtime game: SAINT JOSEPH'S, 11/20/23 (W, 96-88

Lost an overtime game: vs. FLORIDA, 1/31/24 (L, 94-91 OT) Played an SEC overtime game: vs. FLORIDA, 1/31/24 (L, 94-91 OT)

Won an SEC overtime game: MISSISSIPPI STATE, 1/25/22 (W, 82-74 OT)

Lost an SEC overtime game: vs. FLORIDA, 1/31/24 (L, 94-91 OT)

Played an overtime game in SEC Tournament: vs. Texas A&M, 3/13/16 (W, 82-77 OT)

Won an overtime game in SEC Tournament: vs. Texas A&M, 3/13/16 (W, 82-77 OT)

Played an overtime game in NCAA Tournament: vs. Saint Peter's, 3/17/22 (L, 85-79 OT)

Won an overtime game in NCAA Tournament: vs. St. Bonaventure, 3/16/00 (W, 85-80 2OT)

Lost an overtime game in NCAA Tournament: vs. Saint Peter's, 3/17/22 (L, 85-79 OT)

Played two overtimes: vs. Michigan State, 11/15/22 (L, 86-77

Played three overtimes: vs. TEMPLE 12/7/57 (W, 85-83) Played four or more overtimes: Never

Played two consecutive overtime games: 1/6/15 vs. OLE

MISS (W, 89-86) and 1/10/15 at Texas A&M (70-64) Played three consecutive overtime games: Never



THE LAST TIME A UK OPPONENT ...

INDIVIDUALS

SCORING

Scored 25 points: Jack Gohlke (32), vs. Oakland, 3/21/24 Scored 30 points: Jack Gohlke (32), vs. Oakland, 3/21/24 Scored 35 Points: Dalton Knecht (40), at Tennessee, 3/9/24 Scored 40 points: Dalton Knecht (40), at Tennessee, 3/9/24 Scored 45 points: David Robinson (45), Navy, 1/25/87 Scored 50 points: Austin Carr (50), Notre Dame, 12/29/79 Scored 60 points: Pete Maravich (64), LSU, 2/21/70 Scored 65 points: Never

Two players had 20 points: Wade Taylor IV (32), Tyrece Radford (23), vs. Texas A&M, 3/15/24

Three players had 20 points: Walter Clayton Jr. (23), Tyrese Samuel (22), Zyon Pullin (21) vs. FLORIDA, 1/31/24

Two players had 30 points: Ronnie Henderson (36) and Claren Ceasar (32), LSU, 2/15/94

Five players scored in double figures: ALABAMA, 2/24/24 Six players scored in double figures: ALABAMA, 2/24/24

FIELD GOALS

Made 15 FG in a game: David Robinson (17), NAVY, 1/25/87
Made 16 FG in a game: David Robinson (17), NAVY, 1/25/87
Made 17 FG in a game: David Robinson (17), NAVY, 1/25/87
Made 18 FG in a game: Steve Downing (19), Indiana, 12/11/71
Made 19 FG in a game: Steve Downing (19), Indiana, 12/11/71
Made 20 FG in a game: Johnny Neumann (20), Ole Miss, 1/2/71

Made 21 FG in a game: Austin Carr (21), Notre Dame, 12/29/70

Made 22 FG in a game: Austin Carr (22), Notre Dame, 3/12/70 Made 23 FG in a game: Pete Maravich (23), LSU, 2/21/70 Made 24 FG in a game: Never

Attempted 17 FG in a game: Brandon Noel (21), vs. WRIGHT STATE 11/4/24

Attempted 18 FG in a game: Brandon Noel (21), vs. WRIGHT STATE. 11/4/24

Attempted 19 FG in a game: Brandon Noel (21), vs. WRIGHT STATE, 11/4/24

Attempted 20 FG in a game: Brandon Noel (21), vs. WRIGHT STATE, 11/4/24

Attempted 25 FG in a game: Dalton Knecht (29), at Tennessee (3/9/24)

Attempted 30 FG in a game: Freeman Williams (40), Portland State, 12/16/17

Attempted 35 FG in a game: Freeman Williams (40), PORT-LAND STATE, 12/16/77

Attempted 40 FG in a game: Freeman Williams (40), PORT-LAND STATE, 12/16/77

Attempted 45 FG in a game: Johnny Neumann (50), Ole Miss, 1/2/71

Attempted 50 FG in a game: Johnny Neumann (50), Ole Miss, 1/2/71

Attempted 53 FG in a game: Pete Maravich (53), LSU, 2/22/69 Attempted 54 FG in a game: Never

3-POINTERS

Made 5 3-pointers in a game: Jack Gohlke (10), vs. Oakland, 3/21/24

Made 6 3-pointers in a game: Jack Gohlke (10), vs. Oakland, 3/21/24

Made 7 3-pointers in a game: Jack Gohlke (10), vs. Oakland, 3/21/24
Made 8 3-pointers in a game: Jack Gohlke (10), vs. Oakland,

3/21/24

Made 9 3-pointers in a game: Jack Gohlke (10), vs. Oakland,

3/21/24

Made 103-pointers in a game: Jack Gohlke (10), vs. Oakland,

3/21/24

Made 11 3-pointers in a game: Corey Allmond (11), Sam

Houston State, 11/19/2009

Made 12 3-pointers in a game: Never

Attempted 10 3-pointers in a game: Jack Gohlke (20), vs. Oakland, 3/21/24

Attempted 15 3-pointers in a game: Jack Gohlke (20), vs. Oakland, 3/21/24

Attempted 20 3-pointers in a game: Jack Gohlke (20), vs. Oakland, 3/21/24

FREE THROWS

Made 10 FT in a game: Khalif Battle (17), ARKANSAS, 3/2/24 Made 11 FT in a game: Khalif Battle (17), ARKANSAS, 3/2/24 Made 12 FT in a game: Khalif Battle (17), ARKANSAS, 3/2/24 Made 13 FT in a game: Khalif Battle (17), ARKANSAS, 3/2/24 Made 14 FT in a game: Khalif Battle (17), ARKANSAS, 3/2/24 Made 15 FT in a game: Khalif Battle (17), ARKANSAS, 3/2/24 Made 16 FT in a game: Khalif Battle (17), ARKANSAS, 3/2/24 Made 17 FT in a game: Khalif Battle (17), ARKANSAS, 3/2/24

Made 18 FT in a game: Pete Maravich (18), LSU, 2/21/70 Made 19 FT in a game: Never

Attempted 15 FT in a game: Khalif Battle (18), ARKANSAS, 3/2/24

Attempted 20 FT in a game: Harding McCaleb (25), Louisville, 2/22/1916

Attempted 25 FT in a game: Harding McCaleb (25), Louisville, 2/22/1916

Attempted 26 FT in a game: Never

REBOUNDS

15 Rebs: Myles Foster (15), vs. ILLINOIS STATE, 12/29/23
16 Rebs: Hunter Dickinson (21), vs. Kansas, 11/14/23
17 Rebs: Hunter Dickinson (21), vs. Kansas, 11/14/23
18 Rebs: Hunter Dickinson (21), vs. Kansas, 11/14/23
19 Rebs: Hunter Dickinson (21), vs. Kansas, 11/14/23
20 Rebs: Hunter Dickinson (21), vs. Kansas, 11/14/23
25 Rebs: Leon Douglas (25), ALABAMA, 1/20/75

30 Rebs: Kenneth Stanley (30), SOUTHERN CAL, 12/4/61
31 Rebs: Never
Two players had 10 rebounds: Hunter Dickinson (21) and

Kevin McCullar Jr. (10), vs. Kansas, 11/14/23

Three players had 10 rebounds: Craig Victor II (12), Tim Quarterman (10), Ben Simmons (10), LSU, 1/5/16

ASSISTS

10 assists: Zakai Zeigler (13), vs. TENNESSEE, 2/3/24 11 assists: Zakai Zeigler (13), vs. TENNESSEE, 2/3/24 12 assists: Zakai Zeigler (13), vs. TENNESSEE, 2/3/24 13 assists: Zakai Zeigler (13), vs. TENNESSEE, 2/3/24 14 assists: Billy McCaffrey (14), Vanderbilt, 1/13/93 15 assists: Eric Richardson (15), Alabama, 2/4/84 16 assists: Never

BLOCKS

5 blocks: Jonas Aidoo (5), at Tennessee, 3/9/24 6 blocks: Jamarion Sharp (7), WESTERN KENTUCKY, 12/22/21 7 blocks: Jamarion Sharp (7), WESTERN KENTUCKY, 12/22/21 8 blocks: Jarvis Varnado (10), Mississippi State, 1/15/08 9 blocks: Jarvis Varnado (10), Mississippi State, 1/15/08 10 blocks: Jarvis Varnado (10), Mississippi State, 1/15/08

10 blocks: Jarvis Varnado (10), Mississippi State, 1/1
11 blocks: Samaki Walker (11), Louisville, 1/1/95
12 blocks: Never

STEALS

5 steals: Andersson Garcia (5), at Texas A&M, 1/13/24 6 steals: Mark Sears (6), at Alabama, 1/7/23

7 steals: Ben Simmons (7), LSU, 3/5/16

8 steals: Never

TRIPLE-DOUBLE

Had a triple-double: Kevin McCullar Jr. 12 points, 10 rebounds, 10 assists, vs. Kansas, 11/14/23

TEAM

SCORING

Scored 90 or more points: 97, vs. Texas A&M, 3/15/24 (L, 97-87)

Scored 90 or more points (SEC game): 102, vs. ARKANSAS, 3/2/24 (W, 111-102)

Scored 100 or more points: 102, vs. ARKANSAS, 3/2/24 (W, 111-102)

Scored 100 or more points (SEC game): 102, vs. ARKANSAS, 3/2/24 (W, 111-102)

Scored 110 or more points: 118, Duke, 11/6/18 (L, 118-84) Scored 110 or more points (SEC game): 110, Vanderbilt,

3/4/67 (L, 110-94)

Scored 120 or more points: 121, North Carolina, 12/27/89 (L, 121-110)

Scored 120 or more points (SEC game): Never

Scored 130 or more points: 150, Kansas, 12/9/89 (L, 150-95) Scored 140 or more points: 150, Kansas, 12/9/89 (L, 150-95) Scored 150 or more points: 150, Kansas, 12/9/89 (L, 150-95)

Scored 160 or more points: Never

Scored less than 50 points: 46, NEW MEXICO STATE, 11/6/23 (W, 86-46)

Scored less than 50 points (SEC game): 48, SOUTH CARO-LINA, 2/5/19 (W, 76-48) Scored less than 40 points: 39, West Virginia, 3/26/15 (W,

78-39)
Scored less than 40 points (SEC game): 37, MISSOURI, 1/13/15 (W, 86-37)

Scored less than 30 points: 28, MONTANA STATE, 11/23/14 (W, 86-28)

Scored less than 30 points (SEC game): 26, GEORGIA TECH,

1/28/46 (W, 86-37)

Scored less than 20 points: 18, WESTERN ONTARIO, 12/10/49 (W, 90-21)

Scored less than 20 points (SEC game): 18, ALABAMA, 2/10/40 (W, 46-18)

Scored less than 10 points: 9, Tulane, 12/21/34 (W, 39-9) Scored less than 10 points (SEC game): Never

SHOOTING PERCENTAGES

Shot 70% from the field: Never

Shot 60% from the field: .627 (32-51), ARKANSAS, 2/7/23 Shot 50% from the field: .531 (34-64), ARKANSAS, 3/2/24 Shot 30% or less from the field: .281 (18-64) at Alabama, 2/5/22

Shot 20% or less from the field: .197 (12-61), MONTANA STATE, 11/23/14

Shot 10% or less from the field: Never (shooting percentages not recorded prior to 1947)

3-Pointers

Made 10 or more 3-pointers: 15 (15-21), vs. Oakland, 3/21/24 Made 15 or more 3-pointers: 15 (15-21), vs. Oakland, 3/21/24

Made 20 or more 3-pointers: Never

Made zero 3-pointers: 0 (0-15), Auburn, 1/19/13 Attempted 30 or more 3-pointers: 31 (15-31), vs. Oakland, 3/21/24

FREE THROWS

Shot 90% or better from FT line: 96.4 (27-28), ARKANSAS, 3/2/24

Shot 100% from FT Line: 16-16, TEXAS A&M, 1/21/23 Shot 50% or less from FT line: .455 (5-11), A&M-COMMERCE, 11/10/23

Attempted 40 FT: 44 (33-44), Auburn, 2/1/20 Attempted five or less FT: 5 (5-5), NEW MEXICO STATE, 11/6/23

Made 30 FT: 33 (33-44), Auburn, 2/1/20

REBOUNDS

Pulled down 50 rebounds: 50 (17-33), vs. FLORIDA, 1/31/24 Pulled down 20 offensive rebounds: 25, at Texas A&M, 1/13/24



HISTORICAL FACTS & FIGURES

SEC Championships			
Team	Titles	Last Title	
KENTUCKY	49	2020	
LSU	11	2019	
Tennessee	11	2024	
Alabama	9	2023	
Florida	7	2014	
Mississippi State	6	2004	
Auburn	4	2022	
Vanderbilt	3	1993	
Arkansas	2	1994	
Georgia	1	1990	
Georgia Tech*	1	1938	
South Carolina	1	1997	
Texas A&M	1	2016	

^{*} Former SEC Member

Kentucky SEC Regular-Season Titles (49): 1933, 1935, 1937, 1939, 1940, 1942, 1944, 1945, 1946, 1947, 1948, 1949, 1950, 1951, 1952, 1954, 1955, 1957, 1958, 1962, 1964, 1966, 1968, 1969, 1970, 1971, 1972, 1973, 1975, 1977, 1978, 1980, 1982, 1983, 1884, 1986, 1995, 1996, 1998, 2000, 2001, 2003, 2005, 2010, 2012, 2015, 2016, 2017, 2020

SEC Tournament Championships

Team	Titles	Last Title
KENTUCKY	31	2018
Alabama	8	2023
Tennessee	5	2022
Florida	4	2014
Auburn	3	2024
Mississippi State	3	2009
Georgia	2	2008
Ole Miss	2	2013
Vanderbilt	2	2012
Arkansas	1	2000
Georgia Tech*	1	1938
LSU	1	1980

^{*} Former SEC Member

Kentucky SEC Tournament Titles: 1933, 1937, 1939, 1940, 1942, 1944, 1945, 1946, 1947, 1948, 1949, 1950, 1952, 1984, 1986, 1992, 1993, 1994, 1995, 1997, 1998, 1999, 2001, 2003, 2004, 2010, 2011, 2015, 2016, 2017, 2018

SEC Tournament Record: 135-30

NCAA TOURNAMENT

NCAA Tournament Record: 130-55

NCAA Tournament Appearances (61)
1942, 1945, 1948, 1949, 1951, 1952, 1955, 1956, 1957, 1958, 1959, 1961, 1962, 1964, 1966, 1968, 1969, 1970, 1971, 1972, 1973, 1975, 1977, 1978, 1980, 1981, 1982, 1983, 1984, 1985, 1986, 1987, 1992, 1993, 1994, 1995, 1996, 1997, 1998, 1999, 2000, 2001, 2002, 2003, 2004, 2005, 2006, 2007, 2008, 2010, 2011, 2012, 2014, 2015, 2016, 2017, 2018, 2019, 2022, 2023, 2024

NCAA Championships (8) 1948, 1949, 1951, 1958, 1978, 1996, 1998, 2012

NCAA Championship Game Appearances (12) 1948, 1949, 1951, 1958, 1966, 1975, 1978, 1996, 1997, 1998, 2012, 2014

NCAA Final Fours (17) 1942. 1948, 1949, 1951, 1958, 1966, 1975, 1978, 1984, 1993, 1996, 1997, 1998, 2011, 2012, 2014,

NCAA Regional Final or Elite Eights (38) 1942, 1945, 1948, 1949, 1951, 1952, 1956, 1957, 1958, 1961, 1962, 1966, 1968, 1970, 1972, 1973, 1975, 1977, 1978, 1983, 1984, 1986, 1992, 1993, 1995, 1996, 1997, 1998, 1999, 2003, 2005, 2010, 2011, 2012, 2014, 2015, 2017, 2019

NCAA Regional Semifinals or Sweet 16s (48) 1942, 1945, 1948, 1949, 1951, 1952, 1955, 1956, 1957, 1958, 1959, 1961, 1962, 1964, 1966, 1968, 1969, 1970, 1971, 1972, 1973, 1975, 1977, 1978, 1980, 1983, 1984, 1985, 1986, 1992, 1996, 1997, 1998, 1999, 2001, 2002, 2003, 2005, 2010, 2011, 2012, 2014, 2015, 2017, 2018, 2019

Helms National Titles (2) 1933. 1954

National Award Winners

National Players of the Year (6) 1933 - Forest Sale (Helms) 1935 - Leroy Edwards (Helms) 1978 - Jack Givens (Helms) 2010 - John Wall (Adolph Rupp Trophy, Yahoo!,

Rivals)
2012 - Anthony Davis (Adolph Rupp Trophy, AP, CBS, Basketball Times, Naismith, TSN, USBWA, Wooden)

2022 - Oscar Tshiebwe (AP, NABC, USBWA, Wooden, Naismith, CBS, TSN, USA Today, The Athletic)

National Coaches of the Year (6, 12 times)
1959 - Adolph Rupp (UPI)
1966 - Adolph Rupp (UPI)
1970 - Adolph Rupp (TSN)
1970 - Adolph Rupp (TSN)
1978 - Joe B. Hall (Kellog's)
1986 - Eddie Sutton (AP, NABC)
1990 - Rick Pitino (Basketball Times)
1991 - Rick Pitino (Sporting News)
1998 - Tubby Smith (Basketball Weekly)
2003 - Tubby Smith (Basketball Weekly)
2003 - Tubby Smith (Jim Phelan Award)
2005 - Tubby Smith (Jim Phelan Award)
2010 - John Calipari (AP, Naismith, NABC, Sporting News, Adolph Rupp Cup)

National Freshman of the Year (3) 2010 - John Wall (USBWA) 2012 - Anthony Davis (USBWA, TSN, CBS) 2024 - Reed Sheppard (USBWA, NABC)

National Defensive Player of the Year (2) 2012 - Anthony Davis (NABC) 2015 - Willie Cauley-Stein (NABC, NBC)

Naismith Hall of Fame (11) Adolph Rupp (1969), Cliff Hagan (1978), Frank Ramsey (1982), Dan Issel (1993), C.M. Newton (2000), Pat Riley (2008), Adrien Smith (2010), Rick Pitino (2013), John Calipari (2015), Eddie Sutton (2020)

Consensus First-Team All Americans (22, 27 times) Basil Hayden (1921), Burgess Casey (1925), Forest Sale (1932, 1933), LeRoy Edwards (1935), Bob Brannum (1944), Ralph Beard (1947, 1948, 1949), Alex Groza (1947, 1949), Bill Spivey (1951), Cliff Hagan (1952, 1954), Johnny Cox (1959), Cotton Nash (1964), Dan Issel (1970), Kyle Macy (1980), Kenny Walker (1986), Jamal Mashburn (1993), Tony Delk (1996), Ron Mercer (1997), John Wall (2010), Anthony Davis (2012), Willie Cauley-Stein (2015), Tyler Ulis (2016), Oscar Tshiebwe (2022)

Final Four MOPs (6, 7 times) Alex Gorza (1948, 1949), Bill Spivey (1951), Jack Givens (1978), Tony Delk (1996), Jeff Sheppard (1998), Anthony Davis (2012)

SEC Award Winners

SEC Players of the Year (16, 18 times)
1966 - Pat Riley (AP)
1972 - Tom Parker (AP)
1973 - Kevin Grevey (AP)
1975 - Kevin Grevey (AP)
1980 - Kyle Macy (AP, UPI)
1985 - Kenny Walker (AP, UPI)
1986 - Kenny Walker (AP, UPI)
1993 - Jamal Mashburn (Coaches, AP)
1997 - Ron Mercer (Coaches, AP)
1997 - Ron Mercer (Coaches, AP)
2001 - Tayshaun Prince (Coaches, AP)
2003 - Keith Bogans (Coaches, AP)
2012 - Anthony Davis (Coaches, AP)
2016 - Tyler Ulis (Coaches, AP)
2017 - Malik Monk (AP)
2020 - Immanuel Quickley (Coaches)
2022 - Oscar Tshiebwe (Coaches, AP)

SEC Freshman of the Year (13)
2008 - Patrick Patterson (Coaches)
2010 - DeMarcus Cousins (Coaches)
2010 - John Wall (AP)
2011 - Terrence Jones (Cpaches, AP)
2012 - Anthony Davis (Coaches, AP)
2013 - Nerlens Noel (Coaches, AP)
2014 - Julius Randle (Coaches, AP)
2015 - Karl-Anthony Towns (Coaches, AP)
2017 - Malik Monk (Coaches, AP)
2018 - Kevin Knox (AP)
2019 - Tyler Herro (AP)
2019 - Tyler Herro (AP)
2014 - Reed Sheppard (Coaches)

2024 - Reed Sheppard (Coaches)

SEC Coach of the Year (7, 23 times)
1964 - Adolph Rupp (AP, Coaches)
1966 - Adolph Rupp (AP, Coaches)
1969 - Adolph Rupp (AP, UPI, Coaches)
1969 - Adolph Rupp (AP, UPI, Coaches)
1970 - Adolph Rupp (AP, UPI, Coaches)
1971 - Adolph Rupp (AP, UPI, Coaches)
1973 - Joe B. Hall (Coaches)
1973 - Joe B. Hall (Coaches)
1975 - Joe B. Hall (Coaches)
1978 - Joe B. Hall (Coaches)
1978 - Joe B. Hall (Coaches)
1981 - Joe B. Hall (Coaches)
1983 - Joe B. Hall (Coaches)
1986 - Eddie Sutton (AP, UPI)
1991 - Rick Pitino (UPI)
1991 - Rick Pitino (AP)
1996 - Rick Pitino (AP, Coaches)
1998 - Tubby Smith (AP, Coaches)
2005 - Tubby Smith (AP, Coaches)
2006 - Billy Gillispie (Coaches)
2010 - John Calipari (AP, Coaches)
2011 - John Calipari (AP, Coaches)
2015 - John Calipari (AP, Coaches)
2020 - John Calipari (AP, Coaches)

First Team All-SEC (68 players, 95 times) Most Recent - Antonio Reeves. 2024

SEC All-Freshman Team (48)

Most Recent - Rob Dillingham, Reed Sheppard, D.J. Wagner, 2024

SEC Tournament MVPs (17 play 1979 - Kyle Macy 1982 - Dirk Minniefield 1988 - Rex Champman 1992 - Jamal Mashburn 1993 - Travis Ford 1994 - Travis Ford 1995 - Antoine Walker 1997 - Ron Mercer 1999 - Scott Padgett 2001 - Tayshaun Prince 2003 - Keith Bogans 2004 - Gerald Fitch 2010 - John Wall 2011 - Darius Miller 2015 - Willie Cauley-Stein 2017 - De'Aaron Fox 2018 - Shai Gilgeous-Alexander SEC Tournament MVPs (17 players, 18 times)



RUPP ARENA AT CENTRAL BANK CENTER

Year-by-Year Records Season Percentage 2024-25 1-0 1.000 14-4 2023-24 .778 2022-23 14-4 .778 2021-22 18-0 1 000 2020-21 5-6 .455 2019-20 16-2 .889 2018-19 17-1 .944 2017-18 16-2 889 2016-17 15-2 .882 2015-16 17-0 1.000 2014-15 19-0 1 000 16-2 2013-14 .889 2012-13 16-2 .889 2011-12 18-0 1.000 15-0 2010-11 1.000 2009-10 18-0 1.000 2008-09 12-6 .667 2007-08 14-4 .778 2006-07 14-2 .875 2005-06 10-5 .667 14-1 2004-05 .933 2003-04 11-2 .846 2002-03 12-1 923 2001-02 12-3 .800 2000-01 11-1 .917 1999-2000 14-0 1 000 1998-99 12-1 .923 1997-98 9-3 .750 1996-97 12-1 .923 13-0 1995-96 1 000 12-1 1994-95 .923 1993-94 13-1 .929 1992-93 16-0 1.000 15-2 1991-92 882 1990-91 13-0 1.000 1989-90 13-2 .867 1988-89 8-6 .571 1987-88 14-2 875 1986-87 13-2 .867 18-0 1985-86 1.000 1984-85 11-3 .786 1983-84 16-0 1.000 1982-83 14-1 .933 1981-82 15-1 .938 15-0 1980-81 1.000 12-3 1979-80 .800 1978-79 11-4 .733 1977-78 16-0 1.000 1976-77 12-2 .857 Total 662-85 .886

Cats Rock at Rupp

The Wildcats are 662-85 (88.6%) in Rupp Arena. Among the most notable marks of dominance as the nation's toughest venue to play include:

- Kentucky is 358-51 (87.5%) in regular-season SEC games in Rupp
- The Wildcats set a program home record of 19 wins in 2014-15
- Kentucky has a perfect mark in 14 of Rupp Arena's 49 seasons

600 Wins at Rupp in Record Time

With a victory over Fairleigh Dickinson on Dec. 7, 2019, Kentucky reached the 600-win mark at Rupp Arena faster than any other program in NCAA Division I level history. UK needed just 670 games to reach win No. 600 in Rupp Arena.

It took UCLA, which previously owned the fastest pace to 600 wins, 689 games in Pauley Pavilion. Only one other team, Kansas, achieved win No. 600 in fewer than 700 games at its home venue. The Jayhawks reached the significant win in their 699th game.

New Court Design in 2024-25

A new basketball court is slated to come to Rupp Arena at Central Bank Center in 2024-25. It features the UK logo at midcourt and a contrasting wood stain outline of the State of Kentucky earlier this season. The updated court design also features perimeter borders painted Kentucky Blue with the Kentucky Wordmark on each baseline, the Rupp Arena at Central Bank Center logos on the wings and the Southeastern Conference logos in the lanes.

The Cawood's Court marker memorializing legendary radio play-byplay announcer Cawood Ledford remains at midcourt in front of the broadcast table on the opposite side from the team benches, and the UK logo with "Mr. Wildcat" honoring longtime manager Bill Keightley is still in front of the UK bench.

The Top-Ranked Team at Home

Kentucky has lost just four times at home as the Associated Press top-ranked team in the history of the program and just three times in Rupp Arena. Prior to the losses to Evansville (Nov. 12, 2019) and UCLA (Dec. 3, 2016), the other two losses came by just one point.

The Wildcats are 54-3 all-time as the AP No. 1 team in Rupp Arena since its opening in 1976. The first loss was to Auburn, 53-52, on Jan. 9, 1988.

Mark Pope in Rupp Arena

Mark Pope, the 23rd head coach in prgram history made his debut on Nov. 4, 2024 in a matchup with Wright State, a 103-62 win.

He coached one time against the Cats inside of Rupp on the opposing sidelines as a head coach. His Utah Valley squad held a 34-22 lead at halftime on Nov. 10, 2017, but ultimately UK would win 73-63 behind 13 points, four assists and four steals from future NBA All-Star Shai Gilgeous-Alexander.

As an active UK player, Pope's teams went 25-1 (96.2%) inside of Rupp Arena. In those 26 appearances, Pope's playing days produced:

- Kentucky averaged 89.8 points per game
- UK's average margin of victory was 25.3 points per game
- The Cats defeated four ranked squads, including one top 10 ranked foe
- Pope scored in every game in which he appeared, and averaged
 8.2 points and 6.6 rebounds per game

 Year Opened:
 1976

 First Game:
 Nov. 27, 1976

 All-Time Record:
 662-85 (88.6%)

 Record Under Mark Pope:
 1-0 (1.000%)

 Current Capacity:
 20,500

 Record Crowd:
 24,479 (1/20/10)

 Longest Win Streak:
 54 (11/9/10-12/1/12)

 Current Win Streak:
 5

2024-25 Opponent Breakdown

Wright State (Nov. 4)

All-time games in Rupp Arena: 4 UK record in Rupp vs. WSU: 4-0 Last time in Rupp Arena: UK, 103-62 (11/4/24)

Bucknell (Nov. 9)

All-time games in Rupp Arena: 0 UK record in Rupp vs. TAMUC: 0-0 Last time in Rupp Arena: First Meeting

Lipscomb (Nov. 19)

All-time games in Rupp Arena: 2 UK record in Rupp vs. LU: 2-0 Last time in Rupp Arena: UK, 88-50 (12/15/12)

Jackson State (Nov. 22)

All-time games in Rupp Arena: 0 UK record in Rupp vs. JSU: 0-0 Last time in Rupp Arena: First Meeting

Western Kentucky (Nov. 24)

All-time games in Rupp Arena: 3 UK record in Rupp vs. WKU: 2-1 Last time in Rupp Arena: UK, 95-60 (12/22/21)

Georgia State (Nov. 29)

All-time games in Rupp Arena: 1 UK record in Rupp vs. GSU: 1-0 Last time in Rupp Arena: UK, 77-59 (11/26/04)

Colgate (Dec. 11)

All-time games in Rupp Arena: 0 UK record in Rupp vs. CU: 0-0 Last time in Rupp Arena: First Meeting

Louisville (Dec. 29)

All-time games in Rupp Arena: 21 UK record in Rupp vs. UofL: 17-4 Last time in Rupp Arena: UK, 86-63 (12/31/22)

Brown (Dec. 31)

All-time games in Rupp Arena: 0 UK record in Rupp vs. BU: 0-0 Last time in Rupp Arena: First Meeting

Florida (Jan. 4)

All-time games in Rupp Arena: 48 UK record in Rupp vs. UF: 38-10 Last time in Rupp Arena: UF, 94-91° (1/31/24)

Texas A&M (Jan. 14)

All-time games in Rupp Arena: 7 UK record in Rupp vs. TAMU: 5-2 Last time in Rupp Arena: UK, 76-67 (1/21/23)

Alabama (Jan. 18)

All-time games in Rupp Arena: 35 UK record in Rupp vs. UA: 29-6 Last time in Rupp Arena: UK, 117-95 (2/24/24)

Arkansas (Feb. 1)

All-time games in Rupp Arena: 19 UK record in Rupp vs. UA: 14-5 Last time in Rupp Arena: Uk, 111-102 (3/2/24)

South Carolina (Feb. 8)

All-time games in Rupp Arena: 29 UK record in Rupp vs. SC: 26-3 Last time in Rupp Arena: SC, 71-68 (1/10/23)

Tennessee (Feb. 11)

All-time games in Rupp Arena: 48 UK record in Rupp vs. UT: 40-8 Last time in Rupp Arena: UT, 103-92 (2/3/24)

Vanderbilt (Feb. 19)

All-time games in Rupp Arena: 46 UK record in Rupp vs. VU: 43-3 Last time in Rupp Arena: UK, 93-77 (3/6/24)

Auburn (March 1)

All-time games in Rupp Arena: 33 UK record in Rupp vs. AU: 31-2 Last time in Rupp Arena: UK, 86-54 (2/25/23)

LSU (March 4)

All-time games in Rupp Arena: 35 UK record in Rupp vs. LSU: 29-6 Last time in Rupp Arena: UK, 74-71 (1/3/23)



HEAD COACH MARK POPE



Mark Pope, a captain of the University of Kentucky's 1996 National Championship team, has returned to Lexington as the 23rd head coach of Kentucky's storied men's basketball program.

Pope is a nine-year head coaching veteran with stops at BYU and Utah Valley, amassing a 187-108 career record. His squads won 20 or more games in six of the last seven seasons and he has made six postseason appearances.

"Mark Pope not only brings an impressive record in nine years as a head coach, but also a love of the University of Kentucky and a complete understanding of what our program means to the people of our state," UK AD Mitch Barnhart said at the time of Pope's hiring. "As a captain on the '96 championship team, Mark was a beloved and respected teammate. As a head coach, he is highly regarded nationally as an innovator. His teams run a unique and dynamic up-tempo offense and they get after it on defense. He is a strong recruiter with international ties and a person of integrity.

"He fully embraces our high expectations and standards and I know that as our fans get reacquainted with Mark, they will be eager to join him on what promises to be an

exciting ride."

Pope returns to UK from Provo, Utah, where he compiled a 110-52 record (.679) during five campaigns at the helm of BYU. He took the Cougars to three postseason appearances, including two trips to the NCAA Tournament, and missed another bid when the 2020 event was cancelled because of the Covid pandemic. Three of his five BYU teams finished the season ranked in the top 20 of the KenPom efficiency ratings.

"The University of Kentucky is the pinnacle of coaching in college basketball. It's the definition of blueblood program where hanging a banner is the expectation ever year," Pope said. "Equally as important, UK changed my life forever as a human being. The love and passion I have for this program, this University and the people of the Commonwealth goes to the depth of my soul.

"I'm thankful to Dr. (Eli) Capilouto and Mitch Barnhart for this opportunity. I'm proud to be your next head coach and I can't wait to do this together!"

Pope is coming off a 23-11 season in 2023-24. It was BYU's first season in the Big 12 Conference and the Cougars' 10-8 league record featured victories over No. 7 Kansas, No. 11 Baylor and No. 24 lowa State. BYU's first win in the Big 12, on January 13 at Central Florida, also marked Pope's 100th victory as head coach of the Cougars.

The Cougars ranked third in the country with 11.1 made 3-pointers per game in 2023-24, and also ranked in the top 10 in assists per game (3rd) and assist-to-turnover ratio (6th). BYU led the Big 12 in scoring at 81.4 points per game. They were ranked as high as No. 12 in the AP Poll after going 12-1 in nonconference action, winning the Vegas Showdown, BYU's first multi-team event title since 2011. Pope was named to the 2024 Naismith College Coach of the Year Late Season Watch List for his efforts.

Pope's teams also hit the postseason in 2020-21, finishing with a 20-7 mark and making BYU's first appearance in the NCAA Tournament since 2015. The Cougars were 24-11 in 2021-22 and advanced to the quarterfinals of the National Invitation Tournament. The Cougars captured win No. 60 under Pope in January of '22, making him the fastest BYU coach to achieve the mark

Pope began his head coaching stint at BYU in the 2019-20 season, tallying a 24-8 record, the most wins for a first-year coach in program history. He finished the season ranked No. 18 in the Associated Press poll and No. 16 in the USA Today/Coaches poll, becoming the first head coach at BYU to conclude the season with a national ranking in his first season. The Cougars finished second in the West Coast Conference with a 13-3 record. The Cougars also toppled No. 2-ranked Gonzaga, earning their best win over a ranked opponent inside their home venue in program history. The Covid pandemic prevented an almost-certain bid to the NCAA Tournament.

Pope's Cougars were statistically among the top offenses in the nation in '19-20. The Cougars finished the season ranked first in 3-point field goal percentage, second in assist-to-turnover ratio, third in field-goal percentage, fourth in 3-point field goals per game and fifth in assists per game.

Following his first season with the Cougars, Matt Norlander of CBS tabbed Pope as the best hire of the year. He was also awarded with the United States Basketball Writers Association District VIII Coach of the Year honor. He was a semifinalist for the Warner Ladder Naismith Coach of the Year

Pope's first head coaching stint was a four-year term at Utah Valley. Beginning in 2015-16, the Wolverines increased their win total during every season of Pope's tenure, culminating in a 25-10 overall mark and a runner-up finish in the Western Athletic Conference in 2018-19. Utah Valley was 30-2 at home from 2017-19, and the 25 wins in 2019 were a single-season school record.

He began his collegiate playing career at the University of Washington, where he was tabbed the 1992 Pac-10 Freshman of the Year. After his sophomore season, he transferred to Kentucky, where he appeared in every game of his two-year career with the Wildcats. UK won the 1995 and '96 regular-season Southeastern Conference championships, the '95 SEC Tournament title and the 1996 NCAA Tournament. He averaged 7.9 points and 5.7 rebounds per game in 69 career games. Pope was named to the All-SEC Tournament Team in 1995, behind a pair of double-doubles in three games, including one in the title game that went to overtime

Pope was selected in the second round of the 1996 NBA Draft by the Indiana Pacers. He played professional basketball from 1997-2005, including terms with Indiana, Milwaukee Bucks, New York Knicks and Denver Nuggets. In 2000-01, he started 45 games and helped the Bucks reach the Eastern Conference Finals.

Following his playing days, Pope enrolled in medical school at Columbia University and completed two years before returning to basketball. He joined Mark Fox's staff at Georgia in 2009. He then spent one season as an assistant coach for Jeff Bzdelik at Wake Forest and four seasons at BYU under Dave Rose. The Cougars posted four straight 20-win seasons and advanced to postseason play in each of those four years, including three bids to the NCAA Tournament. His success as an assistant at BYU was the springboard to become head coach at Utah Vallev.

Pope and his wife, Lee Anne, have four daughters, Ella, Avery, Layla and Shay. He is a 1996 graduate of Kentucky with a degree in English.

PROFESSIONAL PLAYING CAREER

Anadolu Efes S.K	1996-97
Indiana Pacers	1997-99
La Crosse Bobcats	1999
Ulkerspor	1999-2000
Milwaukee Bucks	2000-02
New York Knicks	2002-03
Denver Nuggets	2003-05

COACHING CAREER

Kentucky, head coach2024-pres.
BYU, head coach2019-24
Utah Valley, head coach2015-19
BYU, assistant coach2011-15
Wake Forest, assistant coach 2010-11
Georgia, assistant director of operations 2009-10

UTAH VALLEY, HEAD COACH

Totals:	77-56	.579	
2018-19	25-10	.714	CBI Quarterfinals
2017-18	23-11	.676	CBI Quarterfinals
2016-17	17-17	.500	CBI Semifinals
2015-16	12-18	.400	

BYU, HEAD COACH

Totals:	110-52	.679	
2023-24	23-11	.676	NCAA First Round
2022-23	19-15	.559	
2021-22	24-11	.686	NIT Quarterfinals
2020-21	20-7	.741	NCAA First Round
2019-20	24-8	.750	Postseason not held

ENTUCKY, HEAD COACH

KENTUCKT, I	TEAD CC	АСП	_
2024-25	1-0	1.000	
			-
Totals:	1-0	1.000	
OVERALL			
9 SEASONS		188-108 (.635)	



HEAD COACH MARK POPE

KENTUCKY

"What a special day at the University of Kentucky. The le the captain of 'The Untouchables,' ng home to lead the Wildcats. Mark Pope will go on to greatness; you can put it down ... What some of you don't realize is how good a basketball mind he has, how n relentless recruiter he will be.'



"I'm happy for Mark. He is goin be a great leader of men. He is a passionate coach that loves coaching young men. He was a great teammate and a better hum being. All of the former players before him and the guys who played with him couldn't be more excited about the hire."










THE MARK POPE ERA



"My first conversation with Mark Pope came early in the 2023-24 season after his BYU-team got off to one of the best starts of anybody in college basketball. Ever since we started talking, it's been very clear that Mark is not just a great coach, but he's a fantastic human being. You will not find someone who has more pride for Kentucky Basketball than Mark. He knows that it's not just a program in Lexington - it is a lifestyle. Rick Pitino told me Mark is one of the greatest leaders he's ever coached, and when you hear those words from a Hall of Famer who prides himself on work ethic, that speaks for itself. Mark took BYU into the Big 12 and won at a high level in year one. They had one of the best offenses in the country and he has shown a good ability to develop players. No challenge is going to be too great for Mark because he's passionate, he works hard and he's a people person. I believe in Mark's upside and think that Big Blue Nation is going to have a lot to look forward to in the Pope Era in Lexington.



KENTUCKY MARK POPE ERA



'Mark Pope is a terrific choice to lead the Kentucky basketball program. As a former player on a title team, Pope understands the magnitude of Kentucky and embraces it. Kentucky fans will love Pope's innovative offensive schemes and his passion."

Mark Pope brings a tremendous amont of energy, passion and purpose to his alma mater Kentucky. Wildcat fans will surely be entertained by his up-tempo offensive style and his commitment to producing and developing shooters. Pope's engaging personality will make him a fan favorite as the community gets reacquainted to him in the coming months and year."

"I got to know and watch Mark Pope coach two years ago at Battle4Atlantis. He is extremely smart, engaging, confident in who he is and the style of ball he coaches. He is creative and a players coach. His teams play hard, just like he did. He knows what that Kentucky Jersey is all about and that's a huge deal in the Bluegrass state."

"Mark Pope is one of the rising stars in college basketball. He is very smart, personable and a tireless worker. Few, if ny, coaches understand the magic of Kentucky basketball the way a former Wildcat captain and national champion does. Mark is back home."









"I want to congratulate Mark on his hiring at the University of Kentucky. Mark is one of the great young coaches in college basketball today and he will do an excellent job at UK. As a former Kentucky player, he understands Kentucky basketball and embraces the history and passion. He's a true Wildcat and I think that is important for the program. The Big Blue Nation will be very pleased and celebrate his arrival and tenure at UK. His team will play with the same passion, toughness, and energy as he did when he was a Wildcat. Mark is an absolutely excellent hire. He's a gracious person and proven winner. I'm so excited for him and



Pope vs. All Opponents

Antelope Valley	2-0	Dayton	1-0	Kansas	1-1	Northern Arizona	1-0	Southeastern Louisian	a 1-0	Utah Valley	1-2
Arizona	0-1	Denver	3-1	Kansas City	7-3	Northern Iowa	1-0	Southern Cal	0-2	Vanderbilt [*]	0-1
Arizona State	1-0	Duke	0-1	Kansas State	1-1	Oklahoma	0-1	Southern Utah	1-1	Virginia Tech	1-0
Baylor	1-1	Duquesne	0-1	Kentucky	0-1	Oklahoma State	1-1	St. John's	1-0	Washington State	0-2
Bellarmine	1-0	Eastern Oregon	1-0	Liberty	1-0	Oral Roberts	1-0	TCU	1-0	Weber State	7-1
Benedictine (Mesa)	1-0	Eastern Washington	1-0	Lindenwood	1-0	Oregon	1-0	Texas	1-0	West Virginia	1-0
Bethesda	1-0	Evansville	1-0	Long Beach State	2-0	Pacific	6-1	Texas Southern	2-0	Western Colorado	1-0
Boise State	0-2	Fresno State	2-0	Louisville	0-1	Pepperdine	7-2	Texas Tech	0-2	Western Oregon	1-0
Butler	0-1	Georgia Southern	1-0	Loyola Marymount	8-1	Portland	7-0	UC Davis	1-2	Westminster	4-0
BYU	1-3	Georgia State	1-0	Missouri State	2-0	Rice	1-0	UC Riverside	2-0	Wright State	1-0
Cal State Fullerton	2-1	Gonzaga	1-9	Montana State	0-1	Saint Mary's	4-8	UCF	3-0	Wyoming	1-1
Cal State Northridge	1-0	Grand Canyon	2-8	Montana Tech	3-0	Sam Houston State	2-0	UCLA	1-1		
California Baptist	2-0	Great Falls (Mont.)	1-0	Morgan State	1-0	San Diego	4-0	UNC Wilmington	0-1		
Central Methodist	1-0	Hartford	1-0	NC State	1-0	San Diego Christian	1-0	UNLV	1-0		
Chicago State	7-1	Hawaii	0-1	Nevada	1-0	San Diego State	3-2	USF	1-1		
Cincinnati	0-1	Houston	1-1	New Mexico State	2-6	San Francisco	5-5	UT Rio Grande Valley	8-0		
Cleveland State	1-0	Houston Christian	1-0	New Orleans	1-0	Santa Clara	1-3	UTSA	3-1		
Creighton	1-1	Idaho State	5-0	Nicholls	1-0	Seattle	5-4	Utah	3-3		
CSU Bakersfield	4-6	Iowa State	1-1	North Dakota	2-0	South Dakota	0-1	Utah State	3-3		

HEAD COACH MARK POPE

Career Highlights

BYU

- After being picked to finish last in its first season in the Big 12, Pope led the Cougars to a fifth-place finish with wins over No.
 7 Kansas, No. 11 Baylor and No. 24 Iowa State
- 2024 Naismith College Coach of the Year Late Season Watch List
- The 2023-24 Cougars sepnt 16 weeks in the AP Top 25, the second-most appearances in school history
- One of four coaches in program history to win 20 or more games in first three seasons as head coach, joining G. Ott Romney, Roger Reid and Dave Rose
- Produced a 64-12 (.842) home record
- Led BYU to its first appearance in the NCAA Tournament since 2015 in 2021
- Named USBWA District VII Coach of the Year after leading BYU to a 24-8 record before COVID-19 canceled postseason play
- The 24 wins in his inagural season was a program record
- Cougars ranked first in the nation in 3-point percentage in 2020, marking just the second time in program history that BYU ranked first nationally in any offenive statistic
- In 2023-24, BYU ranked second in the nation in 3-point attempts and third in made
 3-pointers per game and assists per game
- Was the fastest coach to 60 wins in program history
- Became only the second coach in program history to earn an AP Top 25 ranking in his first season, and the first to finish the year among the top 25
- Downed No. 2 Gonzaga in 2020 at home, marking the highest-ranked foe ever defeated in the Marriott Center
- Four of his five BYU teams spent time in the AP Top 25. Prior to his hiring in 2019, BYU had not appeared in a single poll since the 2010-11 season

Utah Valley

- Increased total victories every season at the helm
- With 23 wins in 2017-18 and 25 in 2018-19, Pope guided the Wolverines to the first back-to-back 20-win seasons in program history
- The 25 wins in 2018-19 were the most ever in the program's history
- Coached the 2019 Western Athletic Conferene Player and Freshman of the Year
- Utah Valley was 20-2 at home from 2017-19
- Led the Wolverines to 22 consecutive home wins from 2017-19. It was the nation's second-longest active home winning streak at the time and the longest in school history

	Pope's Record When													
Seson	School	Overall	Home	Away	Neutral	Conf.	Conf. Tourney	Postseason						
2015-16	Utah Valley	12-18	7-8	5-9	0-1	6-8	0-1							
2016-17	Utah Valley	17-17	8-5	8-11	1-1	6-8	1-1	2-1 CBI						
2017-18	Utah Valley	23-11	16-1	6-9	1-1	10-4	1-1	1-1 CBI						
2018-19	Utah Vally	25-10	14-1	8-8	3-1	12-4	1-1	1-1 CBI						
2019-20	BYU	24-8	14-1	6-5	4-2	13-3	0-1	0-0* (COVID)						
2020-21	BYU	20-7	10-2	7-2	3-3	10-3	1-1	0-1 NCAA						
2021-22	BYU	24-11	14-3	6-5	4-3	9-6	1-1	2-1 NIT						
2022-23	BYU	19-15	12-4	2-7	5-4	7-9	2-1							
2023-24	BYU	23-11	16-2	3-7	4-2	10-8	1-1	0-1 NCAA						
2024-25	Kentucky	1-0	1-0	0-0	0-0	0-0	0-0							
	at Kentucky	1-0	1-0	0-0	0-0	0-0	0-0							
	Total	188-108	112-27	51-63	25-17	83-53	8-9	6-6						

Statistical Snapshot Year-to-Year

	KenPom O	KenPom D	Avg. Points Per Possession	3-Point %	Made 3s Per Game
Kentucky (24-25)	21	57	1.385	45.8%	11.0
BYU (23-24)	14	60	1.164	34.8%	11.1
BYU (22-23)	103	52	1.048	34.0%	8.1
BYU (21-22)	50	70	1.060	35.3%	8.0
BYU (20-21)	23	30	1.087	37.3%	8.7
BYU (19-20)	7	60	1.121	42.2%	10.4
Utah Valley (18-19)	96	131	1.090	38.2%	8.1
Utah Valley (17-18)	73	131	1.093	38.6%	7.9
Utah Valley (16-17)	240	75	0.990	32.0%	8.8
Utah Valley (15-16)	268	278	0.989	35.1%	8.5

Pope A	Award L	Ninners
--------	---------	----------------

Player (School)	Honor
Matt Haarms (BYU)	WCC Defensive Player of the Year
Wyatt Lowell (Utah Valley)	WAC Freshman of the Year
Jaxson Robinson (BYU)	Big 12 Sixth Man of the Year
Jake Toolson (Utah Valley)	WAC Player of the Year
(BYU)	WCC Newcomer of the Year

Pope by the Numbers

1996 National Champion

112 Career home victories as a HC

41 Margin of first UK coaching victory, also the jersey number he wore as a UK player

23_{rd} Coach in UK history

Players to earn first or second team all-conference honors

Teams to averaged 70.0+ points per game

6 20-win seasons

6 Postseason appearances

Pope All-Conference Honors

Player (School)	Team (Year)
Brandon Averette (BYU)	Second (2021)
Alex Barcello (BYU)	First (2021)
	First (2022)
Yoeli Childs (BYU)	First (2020)
Marcel Davis (Utah Valley)	Second (2016)
Konner Frey (Utah Valley)	Freshman (2016)
Matt Haarms (BYU)	Second (2021)
Dallin Hall (BYU)	Freshman (2023)
TJ Haws (BYU)	First (2020)
Caleb Lohner (BYU)	Freshman (2022)
Akolda Manyang (Utah Valley)	Defensive (2018)
Isaac Neilson (Utah Valley)	Defensive (2017)
Kenneth Ogbe (Utah Valley)	First (2018)
Brandon Randolph (Utah Valley)	Second (2018)
Conner Toolson (Utah Valley)	Second (2018)
Jake Toolson (Utah Valley)	Freshman (2018)
	First (2019)
(BYU)	First (2020)
Fousseyni Traore (BYU)	Second (2023)
	Freshman (2022)



More than 20,000 fans were in attendance in Rupp Arena at Central Bank Center on April 14 when UK introduced Mark Pope as its 23rd head coach.



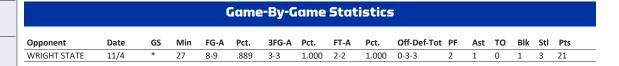
OTEGA **OWEH** Jr. | Guard | 6-4 | 208 | Newark, N.J. | Oklahoma

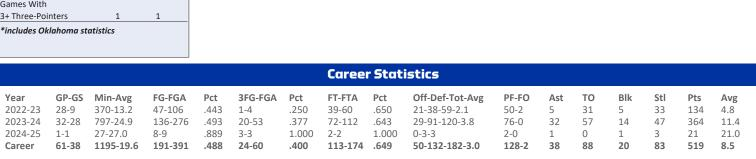
2024-25 Season/Career Highs* Points Season 21, WRIGHT STATE (11/4/24) Career 23, vs. North Carolina (12/20/23) Rebounds 3 WRIGHT STATE (11/4/24) Season Career 10, WEST VIRGINIA (1/17/24) **Field Goals** Season 8. WRIGHT STATE (11/4/24) Career 9, ARKANSAS-PINE BLUFF (11/30/23) Field Goals Attempted Season 9, WRIGHT STATE (11/4/24) 16, WEST VIRGINIA (1/17/24) Career 3-Point Field Goals 3, WRIGHT STATE (11/4/24) Season Career 3, WRIGHT STATE (11/4/24)

- 3-Point Field Goals Attempted
- 3. WRIGHT STATE (11/4/24) Season 4, 3x last at Baylor (2/13/24) Career Free Throws
- Season
- 2. WRIGHT STATE (11/4/24) Career 10, vs. North Carolina (12/20/23)
- Free Throws Attempted
- 2, WRIGHT STATE (11/4/24) Season 11. vs. North Carolina (12/20/23) Career Assists
- Season 1, WRIGHT STATE (11/4/24)
- 4, UTRGV (11/17/23) Career Steals
- 3, WRIGHT STATE (11/4/24) Season Career 7, GREEN BAY (12/16/23)
- **Blocked Shots** 1 WRIGHT STATE (11/4/24) Season
- Career 2, 3x last TEXAS TECH (1/27/24) Minutes Plaved
- Season 27, WRIGHT STATE (11/4/24) Career 34, PROVIDENCE (12/5/23)

MISCELLANEOUS	2024-25	CAREER*
Dunks	3	35
Double-Figure		
Scoring Games	1	23
Double-Figure		
Rebounding Games	0	0
Games With		
Double-Double	0	1
Games Led UK		
in Scoring	1	5
Games Led UK		
in Rebounding	0	2
Games Led UK		
in Assists	0	0
Games Led UK		
in Steals	1	30
Games Led UK		
in Blocks	1	11
Games With		
3+ Assists	0	2
Games With		
3+ Blocks	0	0
Games With		
3+ Steals	1	12
Games With		
3+ Three-Pointers	1	1

- Was Kentucky's leading scorer in opening night win vs. Wright State, finishing with 21 points on 8-of-9 shooting. Buried a career-high three 3-pointers in the winning effort, while also snatching three steals
- Averaged 17 points over two exhibitions, while shooting a remarkable 82.4% from the floor
- Finished with 16 points in exhibition vs. Minnesota State, going 7 of 8 from the field. He also dished out six assists, tied for the most on the team
- Tallied 18 points on 7-of-9 shooting and a pair of 3s in a win over Kentucky Wesleyan. Also contributed five rebounds, three assists and a
- Averaged 11.4 points, 3.8 rebounds and 1.5 steals at Oklahoma last season
- Helped Oklahoma win the 2023 Rady Children's Invitational with a last-second tip-in against USC in the Championship game and was an All-Tournament Team selection
- Scored career-high 23 points in matchup vs. North Carolina last season
- Registered 14 points, seven rebounds and four assists in the Blue-White preseason event
- Was a four-star prospect by ESPN.com, 247Sports and Rivals out of high school
- Brother, Odafe, is a linebacker for the Baltimore Ravens







LAMONT BUTLER

Gr. | Guard | 6-2 | 204 | Moreno Valley, Calif. | San Diego State

2024	-25 Season/Career Highs*
Points	
Season	14, WRIGHT STATE (11/4/24)
Career	23, 2x last WYOMING (1/23/24)
Rebounds	
Season	5, WRIGHT STATE (11/4/24)
Career	10, COLORADO STATE (2/13/24)
Field Goals	
	C MUDICULE STATE (44 /4 /2 4)

- Season 6, WRIGHT STATE (11/4/24) 10, WYOMING (1/23/24) Career
- Field Goals Attempted Season 12, WRIGHT STATE (11/4/24) 15, 2x last at Colorado St. (1/30/24) Career 3-Point Field Goals
- Season 5, at Wyoming (1/7/23) Career
- 3-Point Field Goals Attempted 2, WRIGHT STATE (11/4/24) Season Career 11, at Wyoming (1/7/23)
- Free Throws 2, WRIGHT STATE (11/4/24) Season
- Career 5, 7x last vs. UAB (3/22/24) Free Throws Attempted 3, WRIGHT STATE (11/4/24)
- Season 8, 2x last vs. Utah State (3/15/24) Career Assists
- 5, WRIGHT STATE (11/4/24) Season 7, 2x last CAL ST. FULLERTON (11/6/23) Career Steals
- Season 3, WRIGHT STATE (11/4/24) Career 6, BYU (11/11/22) Blocked Shots
- 1. WRIGHT STATE (11/4/24) Season 2, vs. UConn (3/28/24) Career Minutes Played
- 22. WRIGHT STATE (11/4/24) Season Career 40, vs. UNLV (3/14/24)

MISCELLANEOUS	2024-25	CAREER*			
Dunks	0	24			
Double-Figure					
Scoring Games	1	44			
Double-Figure					
Rebounding Games	0	1			
Games With					
Double-Double	0	1			
Games Led UK					
in Scoring	0	8			
Games Led UK					
in Rebounding	0	2			
Games Led UK					
in Assists	1	44			
Games Led UK					
in Steals	1	50			
Games Led UK					
in Blocks	1	7			
Games With					
3+ Assists	1	69			
Games With					
3+ Blocks	0	0			
Games With					
3+ Steals	1	23			
Games With					
3+ Three-Pointers	0	7			

*includes San Diego State statistics

- Collected 14 points, five assists and five rebounds in Kentucky debut vs. Wright State, while also registering three steals. Was team leader in both assists and steals in the contest
- Had six points, five assists and three steals in exhibition win over Minnesota State
- Led UK in rebounds (6), steals (6), assists (6) and blocks (2) against Kentucky Wesleyan. Also tallied 11 points in the win
- Was a 1,000-point scorer and two-time Mountain West Defensive Player of the Year during four years with San Diego State
- Reached the National Championship game with SDSU in 2023, sending his team to the title game with a game-winning buzzer-beater in the Final Four against Florida Atlantic
- Finished Aztec career ranking No. 5 in program history in steals (183), No. 6 in conference victories (52), No. 9 in total victories (100) and No. 10 in assists (338)
- Honorable Mention All-Mountain West (2024), Third-Team All-Mountain West (2023)
- Three-time Mountain West All-Defensive Team
- 2023 NCAA All-Tournament Team
- Led team with seven assists in Blue-White preseason event
- Sister, Amani, played college basketball at Arizona and Seattle University

	Game-By-Game Statistics															
Opponent	Date	GS	Min	FG-A	Pct.	3FG-A	Pct.	FT-A	Pct.	Off-Def-Tot	PF	Ast	то	Blk	Stl	Pts
WRIGHT STATE	11/4	*	22	6-12	.500	0-2	.000	2-3	.667	1-4-5	2	5	1	1	3	14



JAXSON ROBINSON Gr. | Guard | 6-6 | 191 | Ada, Okla. | BYU

2024-25 Season/Career Highs* **Points** Season 8, WRIGHT STATE (11/4/24) 28, DENVER (12/13/23) Career Rebounds 5, WRIGHT STATE (11/4/24) Season Career 8, vs. Loyola Marymount (3/4/23) Field Goals Season 3, WRIGHT STATE (11/4/24) 10, DENVER (12/13/23) Career

- Field Goals Attempted
 Season 6, WRIGHT STATE (11/4/24)
 Career 19, DENVER (12/13/23)
- 3-Point Field Goals

 Season
 2, WRIGHT STATE (11/4/24)

 Career
 8, DENVER (12/13/23)

 3-Point Field Goals Attempted

 Season
 5, WRIGHT STATE (11/4/24)
- Career 16, DENVER (12/13/23)
 Free Throws
 Season -
- Career 12, UCF (2/13/24)
- Free Throws Attempted Season -
- <u>Career</u> 13, UCF (2/13/24) **Assists**
- Season 3, WRIGHT STATE (11/4/24)
 Career 6, at San Diego (1/7/23)
- Steals Season -Career 4

MISCELLANEOUS

- Career 4, WYOMING (12/30/23)

 Blocked Shots

 Season 1, WRIGHT STATE (11/4/24)
- Career 3, TEXAS (1/27/24)
 Minutes Played
- Season 21, WRIGHT STATE (11/4/24) Career 37, at Loyola Marymount (1/5/23)

2024-25 CADEED*

MISCELLANEOUS	2024-25	LAREER*
Dunks	1	12
Double-Figure		
Scoring Games	0	42
Double-Figure		
Rebounding Games	0	0
Games With		
Double-Double	0	0
Games Led UK		
in Scoring	0	16
Games Led UK		
in Rebounding	0	4
Games Led UK		
in Assists	0	5
Games Led UK		
in Steals	0	12
Games Led UK		
in Blocks	1	18
Games With		
3+ Assists	1	18
Games With		
3+ Blocks	0	1
Games With		
3+ Steals	0	4
Games With		
3+ Three-Pointers	0	26

*includes BYU/Arkansas/Texas A&M statistics

- Made Kentucky debut against Wright State, finishing with eight points, five rebounds and three assists
- Preseason Third Team All-SEC by the media and coaches
- Jersey Mike's Naismith Trophy Men's College Basketball Player of the Year preseason watch list
- Julius Erving Award Small Forward of the Year preseason watch list
- Wooden Award preseason watch list
- Buried eight 3s on 12 attemps on way to team-high 24 points against
 Minnesota State. Also paced team with six rebounds
- Led Kentucky in scoring with 19 points, sparked by 5 of 9 from 3-point range in the win over Kentucky Wesleyan
- Spent last two seasons playing for Mark Pope at BYU
- 2023-24 Big 12 Sixth Man of the Year and All-Big 12 Honorable Mention
- Was first bench player in BYU program history to lead the team in scoring, averging 14.2 points per game
- Scored 25 points in BYU's NCAA Tournament game against Dusquesne
- Made at least one 3-pointer in each of the final 21 games of the 2023-24 season
- Had a career-high 28 points last December in win against Denver while knocking down a career-best eight 3s
- Four-star prospect out of high school by 247Sports, ESPN and Rivals

	Game-By-Game Statistics															
Opponent	Date	GS	Min	FG-A	Pct.	3FG-A	Pct.	FT-A	Pct.	Off-Def-Tot	PF	Ast	то	Blk	Stl	Pts
WRIGHT STATE	11/4	*	21	3-6	.500	2-5	.400	0-0	.000	1-4-5	0	3	1	1	0	8



							Caree	r Stati	stics							
Year 2020-21 2021-22 2022-23 2023-24 2024-25 TOTAL	GP-GS 14-4 16-4 33-30 33-6 1-1 97-45	Min-Avg 135-9.6 162-10.1 928-28.1 871-26.4 21-21.1 2119-21.8	FG-FGA 11-31 19-50 102-264 164-385 3-6 299-736	Pct .355 .380 .386 .426 .500	3FG-FGA 8-28 14-43 61-178 81-229 2-5 166-483	Pct .286 .326 .343 .354 .400 .344	FT-FTA 0-1 3-3 17-25 59-65 0-0 79-94	Pct .000 1.000 .680 .908 .000	Off-Def-Tot-Avg 4-11-15-1.1 5-15-20-1.3 12-85-97-2.9 13-70-83-2.5 1-4-5-5.0 35-185-220-2.3	PF-FO 10-0 11-0 53-1 61-0 0-0 135-1	Ast 4 7 61 44 3 119	TO 5 6 48 51 1 111	Blk 1 4 17 13 1 36	Stl 3 1 26 24 0 54	Pts 30 55 282 468 8 843	Avg 2.1 3.4 8.5 14.2 8.0 8.7

KOBY BREA Gr. | Guard | 6-7 | 206 | Washington Heights, N.Y. | Dayton

Points Season 18, WRIGHT STATE (11/4/24) Career 22, at SMU (11/29/23) Rebounds Season 2, WRIGHT STATE (11/4/24) Career 10, at Toledo (3/16/22) Field Goals Season 7, WRIGHT STATE (11/4/24) Career 8, at SMU (11/29/23) Field Goals Attempted Season 8, WRIGHT STATE (11/4/24) Career 14, at La Salle (2/26/22) 3-Point Field Goals Season 4, WRIGHT STATE (11/4/24) Career 6, 3x last at SMU (11/29/23) 3-Point Field Goals Attempted Season 4, WRIGHT STATE (11/4/24) Career 6, 3x last at SMU (11/29/23) 3-Point Field Goals Attempted Season 4, WRIGHT STATE (11/4/24) Career 10, GRAMBLING (12/2/23) Free Throws

- Connected on all four 3-point attempts to finish with 18 points in season-opening win vs. Wright State. Went 7 of 8 from the field in the game
- Had seven points and two made 3s in exhibition vs. Minnesota State
- Drained a trio of 3s en route to 13 points and a pair of assists in the win over Kentucky Wesleyan
- Two-time Atlantic 10 Sixth Man of the Year during four years at Dayton (2022 and 2024), just the second player in league history to win the award two times
- Led the nation in 3-point percentage (.498) last season, the highest mark in the NCAA in six seasons
- Made 100 of 201 3s during the 2023-24 seasons, averaging a career-high 11.1 points per game and shooting 51.2% from the field
- Reached the second round of the NCAA Tournament with Dayton last season scoring 29 points combined in the Flyers' two tournament games

Career	8, at SMU (11/29/23)
Field Goa	ls Attempted
Season	8, WRIGHT STATE (11/4/24)
Career	14, at La Salle (2/26/22)
3-Point Fi	eld Goals
Season	4, WRIGHT STATE (11/4/24)
Career	6, 3x last at SMU (11/29/23)
3-Point Fi	eld Goals Attempted
Season	4, WRIGHT STATE (11/4/24)
Career	10, GRAMBLING (12/2/23)
Free Thro	ws
Season	-
Career	5, at George Mason (1/22/22)
Free Thro	ws Attempted
Season	-
Career	5, at George Mason (1/22/22)
Assists	
Season	2, WRIGHT STATE (11/4/24)
Career	5, at Fordham (1/10/23)
Steals	
Season	-
Career	3, 2x last LONGWOOD (12/30/23)
Blocked S	hots
Season	-
Career	2, 3x last at Duquesne (1/12/24)
Minutes F	Played
Season	20, WRIGHT STATE (11/4/24)
Career	45, at Vanderbilt (3/20/22)

MISCELLANEOUS	2024-25	CAREER*
Dunks	0	5
Double-Figure		
Scoring Games	1	39
Double-Figure		
Rebounding Games	0	1
Games With		
Double-Double	0	1
Games Led UK		
in Scoring	0	6
Games Led UK		
in Rebounding	0	8
Games Led UK		
in Assists	0	4
Games Led UK		
in Steals	0	11
Games Led UK		
in Blocks	0	8
Games With		
3+ Assists	0	11
Games With		
3+ Blocks	0	0
Games With		
3+ Steals	0	2
Games With		
3+ Three-Pointers	1	34
*includes Dayton statistic	cs	

	Game-By-Game Statistics															
Opponent	Date	GS	Min	FG-A	Pct.	3FG-A	Pct.	FT-A	Pct.	Off-Def-Tot	PF	Ast	то	Blk	Stl	Pts
WRIGHT STATE	11/4		20	7-8	.875	4-4	1.000	0-0	.000	0-2-2	0	2	0	0	0	18

							Caree	r Stati	istics							
Year 2020-21 2021-22 2022-23 2023-24 2024-25 TOTAL	GP-GS 17-3 35-4 28-10 33-4 1-0 114-21	Min-Avg 239-14.1 758-21.7 740-26.4 960-29.1 20-20.1 2721-23.9	FG-FGA 16-40 102-234 66-182 126-246 7-8 317-710	Pct .400 .436 .363 .512 .875	3FG-FGA 11-31 63-149 50-135 100-201 4-4 228-520	Pct .355 .423 .370 .498 1.000	FT-FTA 6-9 18-29 7-7 14-16 0-0 45-61	Pct .667 .621 1.000 .875 .000	Off-Def-Tot-Avg 2-29-31-1.8 9-94-103-2.9 7-86-93-3.3 11-113-124-3.8 0-2-2-2.0 29-324-353-3.1	PF-FO 9-0 35-0 31-0 31-0 0 106-0	Ast 7 27 47 39 2 122	TO 10 29 25 24 0 88	Blk 3 5 7 10 0 25	Stl 2 14 9 18 0 43	Pts 49 285 189 366 18 907	Avg 2.9 8.1 6.8 11.1 18.0 8.0

COLLIN CHANDLER Fr. | Guard | 6-5 | 187 | Farmington, Utah | Farmington HS

2024-25 SEASON/CAREER HIGHS

Points Season Career

2, WRIGHT STATE (11/4/24) 2, WRIGHT STATE (11/4/24)

Rebounds

Season Career

Field Goals

Season Career

Field Goals Attempted

Season 1, WRIGHT STATE (11/4/24) Career 1, WRIGHT STATE (11/4/24)

3-Point Field Goals

Season Career

3-Point Field Goals Attempted

Season 1, WRIGHT STATE (11/4/24)
Career 1, WRIGHT STATE (11/4/24)

Free Throws

Season 2, WRIGHT STATE (11/4/24) Career 2, WRIGHT STATE (11/4/24)

Free Throws Attempted

Season 2, WRIGHT STATE (11/4/24)

Career 2, WRIGHT STATE (11/4/24)

Assists

Season 2, WRIGHT STATE (11/4/24) Career 2, WRIGHT STATE (11/4/24)

Steals

Season 1, WRIGHT STATE (11/4/24)
Career 1, WRIGHT STATE (11/4/24)

Blocked Shots

Season

Career -Minutes Played

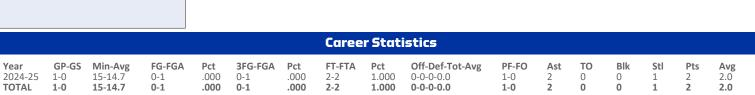
Season 15, WRIGHT STATE (11/4/24)

Career 15, WRIGHT STATE (11/4/24)

MISCELLANEOUS	2024-25	CAREER
Dunks	0	0
Double-Figure		
Scoring Games	0	0
Double-Figure		
Rebounding Games	0	0
Games With		
Double-Double	0	0
Games Led UK		
in Scoring	0	0
Games Led UK		
in Rebounding	0	0
Games Led UK		
in Assists	0	0
Games Led UK		
in Steals	0	0
Games Led UK		
in Blocks	0	0
Games With		
3+ Assists	0	0
Games With		
3+ Blocks	0	0
Games With		
3+ Steals	0	0
Games With		
3+ Three-Pointers	0	0
3. Three Foliticis		

- Made collegiate debut in season-opener vs. Wright State playing 15 minutes and recording two points and two assists
- Tallied seven points, four rebounds and three assists in win over Minnesota State
- Had six points, four assists and three rebounds in 18 minutes of action vs. Kentucky Wesleyan
- Impressed in the Blue-White preseason event, scoring 19 points on 7-of-10 shooting, including 4 of 7 from 3-point range
- Ranked as the No. 33 overall player in the class of 2023 by 247Sports, the No. 6 combo guard and the No. 1 player in the state of Utah
- Was named the 2022 Utah Gatorade Player of the Year
- Went on a two-year mission trip after high school
- Was initially committed to BYU before flipping his commitment to Kentucky when Mark Pope was hired at UK







ANDREW CARR Gr. | Forward | 6-11 | 227 | West Chester, Pa. | Wake Forest

2024-25 SEASON/CAREER HIGHS*Points Season 11, WRIGHT STATE (11/4/24) Career 31, GEORGIA (3/24/24)

Rebounds
Season 2, WRIGHT STATE (11/4/24)

Career 14, UTAH VALLEY (11/15/22)
Field Goals

Season 3, WRIGHT STATE (11/4/24)
Career 11, GEORGIA (3/24/24)
Field Goals Attempted

 Season
 5, WRIGHT STATE (11/4/24)

 Career
 19, GEORGIA (3/24/24)

 3-Point Field Goals

Season 1, WRIGHT STATE (11/4/24)
Career 3, 6x last LOUISVILLE (1/20/24)

3-Point Field Goals Attempted
Season 2, WRIGHT STATE (11/4/24)
Career 7, 3x last LOUISVILLE (1/20/24)
Free Throws

Season 4, WRIGHT STATE (11/4/24)
Career 10, ELON (11/6/23)
Free Throws Attempted

Season 4, WRIGHT STATE (11/4/24)
Career 11, ELON (11/6/23)
Assists

Season 3, WRIGHT STATE (11/4/24)
Career 6, at James Madison (1/29/22)
Steals

Season Career 4, 3x last JAMES MADISON (2/14/22)
Blocked Shots

 Season

 Career
 4, 2x last ELON (11/6/23)

 Minutes Played

Season 21, WRIGHT STATE (11/4/24) Career 43, vs. LSU (11/19/23)

MISCELLANEOUS	2024-25	CAREER*
Dunks	0	88
Double-Figure		
Scoring Games	1	69
Double-Figure		
Rebounding Games	0	15
Games With		
Double-Double	0	11
Games Led UK		
in Scoring	0	12
Games Led UK		
in Rebounding	0	37
Games Led UK		
in Assists	0	8
Games Led UK		
in Steals	0	19
Games Led UK		
in Blocks	0	59
Games With		
3+ Assists	1	19
Games With		
3+ Blocks	0	19
Games With		
3+ Steals	0	7
Games With		
3+ Three-Pointers	0	6

*includes Wake Forest/Delaware statistics

- Finished with 11 points and three assists against Wright State, one of three Wildcats to score in double figures and have at least three assists
- Made 5-of-7 shots for 14 points vs. Minnesota State
- Had 10 points on a perfect 4-of-4 from the field in 16 minutes vs. Kentucky Wesleyan
- Was the leading scorer in the Blue-White preseason event, finishing with 25 points while going a perfect 10-10 from the free-throw line
- Played two seasons at Wake Forest and two seasons at Delaware, totaling more than 1,200 career points, 600 rebounds and 100 blocks
- Started all 68 games during his time with the Demon Deacons, averging 12.1 points per game across two seasons
- Finished the 2023-24 season averging a career-high 13.5 points per game to go along with 6.8 rebounds, 1.5 assists and 1.5 blocks
- Scored a career-high 31 points vs. Georgia in Wake's final game of the season in the NIT
- CAA All-Tournament Team in 2022 with Delaware, helping the Blue Hens secure a bid to the NCAA
 Tournament
- Father, Phillip, played basketball at Delaware

	Game-By-Game Statistics															
Opponent	Date	GS	Min	FG-A	Pct.	3FG-A	Pct.	FT-A	Pct.	Off-Def-Tot	PF	Ast	то	Blk	Stl	Pts
WRIGHT STATE	11/4	*	21	3-5	.600	1-2	.500	4-4	1.000	0-2-2	1	3	0	0	0	11

							Caree	r Stati	istics							
Year 2020-21 2021-22 2022-23 2023-24 2024-25 TOTAL	GP-GS 15-10 34-34 33-33 35-35 1-1 118-113	Min-Avg 379-25.3 966-28.4 1039-31.5 1140-32.6 21-20.9 3 3536-30.0	FG-FGA 44-98 127-225 134-274 164-312 3-5 472-914	Pct .449 .564 .489 .526 .600	3FG-FGA 8-28 17-42 33-106 36-97 1-2 95-275	Pct .286 .405 .311 .371 .500	FT-FTA 27-33 69-105 51-66 107-137 4-4 258-345	Pct .818 .657 .773 .781 1.000	Off-Def-Tot-Avg 18-36-54-3.6 59-115-174-5.1 57-140-197-6.0 64-175-239-6.8 0-2-2-2.0 198-468-666-5.6	PF-FO 39-1 94-5 82-3 91-3 1-0 307-12	Ast 27 43 38 51 3	TO 23 56 48 43 0 170	Blk 13 37 31 52 0 133	Stl 6 29 32 16 0 83	Pts 123 340 352 471 11 1,297	Avg 8.2 10.0 10.7 13.5 11.0 11.0

TRENT NOAH Fr. | Forward | 6-5 | 209 | Harlan, Ky. | Harlan County HS

2024-25 SEASON/CAREER HIGHS Points

Points Season -Career -

Rebounds
Season 1, WRIGHT STATE (11/4/24)
Career 1, WRIGHT STATE (11/4/24)

Career 1 Field Goals Season -

Career -Field Goals Attempted

Season 1, WRIGHT STATE (11/4/24)
Career 1, WRIGHT STATE (11/4/24)

3-Point Field Goals

Season -Career -

3-Point Field Goals Attempted

Season 1, WRIGHT STATE (11/4/24)
Career 1, WRIGHT STATE (11/4/24)

Free Throws
Season Career -

Free Throws Attempted

Season -Career -Assists

Season -Career -

Steals
Season Career Blocked Shots

Season

Career -

Minutes Played
Season 4, WRIGH

Season 4, WRIGHT STATE (11/4/24) Career 4, WRIGHT STATE (11/4/24)

MISCELLANEOUS	2024-25	CAREER
Dunks	0	0
Double-Figure		
Scoring Games	0	0
Double-Figure		
Rebounding Games	0	0
Games With		
Double-Double	0	0
Games Led UK		
in Scoring	0	0
Games Led UK		
in Rebounding	0	0
Games Led UK		
in Assists	0	0
Games Led UK		
in Steals	0	0
Games Led UK		
in Blocks	0	0
Games With		
3+ Assists	0	0
Games With		
3+ Blocks	0	0
Games With		
3+ Steals	0	0
Games With		
3+ Three-Pointers	0	0

- Made collegiate debut in opening night win vs. Wright State
- Errupted for 12 points -- all off of 3-pointers -- in the second half of UK's win over Kentucky Wesleyan
- Played high school basketball at Harlan County, where he became the fifth all-time leading scorer in Kentucky high school basketball state history with 3,707 points
- Led Harlan County to state-runner up finish as a senior, scoring 32.3
 points per game during the state tournament and hitting a Sweet 16
 record 19 3-pointers
- Grandfather, Charles Bryant, played football at Kentucky from 1961-63



					Game	e-By-C	iame	Stat	istic	5						
Opponent	Date	GS	Min	FG-A	Pct.	3FG-A	Pct.	FT-A	Pct.	Off-Def-Tot	PF	Ast	то	Blk	Stl	Pts
WRIGHT STATE	11/4		4	0-1	.000	0-1	.000	0-0	.000	0-1-1	1	0	0	0	0	0

							Caree	r Stat	istics							
Year 2024-25		Min-Avg 4-3.5	FG-FGA 0-1		3FG-FGA 0-1		FT-FTA 0-0	Pct .000	Off-Def-Tot-Avg 0-1-1-1.0				Blk 0	Stl 0	Pts 0	Avg 0.0
TOTAL	1.0	/ 2 E	0.1	000	0.1	000	0.0	000	01110	1.0	0	0	0	0	0	0.0

BRANDON GARRISON So. | Center | 6-10 | 245 | Oklahoma City | Oklahoma State

WRIGHT STATE

11/4

19

2-6

.333

0-0

2024-25 SEASON/CAREER HIGHS* Points

OIIILS

Season 6, WRIGHT STATE (11/4/24) Career 21, BYU (2/17/24)

Rebounds

Season 4, WRIGHT STATE (11/4/24)
Career 10, 2x last S. CAROLINA ST. (12/31/23)

Field Goals

Season 2, WRIGHT STATE (11/4/24) Career 7, 2x last BYU (2/17/24)

Field Goals Attempted

Season 6, WRIGHT STATE (11/4/24) Career 9, KANSAS STATE (2/3/24)

3-Point Field Goals

Season Career

3-Point Field Goals Attempted

Season -Career -Free Throws

Season 2, WRIGHT STATE (11/4/24) Career 8, WEST VIRGINIA (1/27/24)

Free Throws Attempted

Season 2, WRIGHT STATE (11/4/24)

Career 12, BYU (2/17/24)

Assists Season

Season 5, WRIGHT STATE (11/4/24)
Career 6, ORAL ROBERTS (12/17/23)

Steals

 Season
 2, WRIGHT STATE (11/4/24)

 Career
 4, WEST VIRGINIA (1/27/24)

Blocked Shots

Season

Career 6, HOUSTON CHRISTIAN (11/24/23)

Minutes Played

Season 19, WRIGHT STATE (11/4/24) Career 38, BAYLOR (1/6/24)

MISCELLANEOUS	2024-25	CAREER*
Dunks	2	24
Double-Figure		
Scoring Games	0	10
Double-Figure		
Rebounding Games	0	2
Games With		
Double-Double	0	1
Games Led UK		
in Scoring	0	2
Games Led UK		
in Rebounding	0	12
Games Led UK		
in Assists	1	4
Games Led UK		
in Steals	0	9
Games Led UK		
in Blocks	0	19
Games With		
3+ Assists	1	6
Games With		
3+ Blocks	0	88
Games With		
3+ Steals	0	1
Games With		
3+ Three-Pointers	0	0
*includes Oklahoma Sta	te statistics	

- Scored six points and dished out a team-high-tying five assists vs. Wright State, while also snatching four boards and two steals
- Posted 12 points and four rebounds against Minnesota State
- Had four boards, two assists and a block in the exhibition opener
- Finished Blue-White preseason event with 10 points on 4-4 shooting and six rebounds
- Spent his freshman season at Oklahoma State, starting the final 29 games of the season and averaging 7.5 points to go with 5.3 rebounds
- Had 47 total blocks, the fifth-most ever by a Cowboy freshman
- Increased his production during conference play, averaging 9.9 points in Big 12 action, including three 20-point outings
- 2023 McDonald's High School All-American
- Ranked as high as No. 30 by Rivals as a high school prospect and was also inside the top 50 in rankings by 247Sports, ESPN and On3
- 2023 Gatorade and MaxPreps Player of the Year in the state of Oklahoma



.000

2-2

1.000 2-2-4

5 0 0

							Caree	r Stati	istics								
Year 2023- 2024-	24 32-29	Min-Avg 721-22.5 19-18.7	FG-FGA 91-159 2-6	Pct .572 .333	3FG-FGA 0-0 0-0	Pct .000 .000	FT-FTA 59-91 2-2	Pct .648 1.000	Off-Def-Tot-Avg 43-125-168-5.3 2-2-4-4.0	PF-FO 89-3 4-0	Ast 47 5	TO 52	Blk 47 0	Stl 26 2	Pts 241 6	Avg 7.5 6.0	
TOTAL	L 33-29	745-22.6	93-165	.564	0-0	.000	61-93	.656	45-128-173-5.2	93-3	52	53	47	28	247	7.5	

TRAVIS **PERRY**

Fr. | Guard | 6-1 | 178 | Eddyville, Ky. | Lyon County HS

2024	-25 Season/Career Highs
Points	
Season	-
Career	-
Rebounds	
Season	2, WRIGHT STATE (11/4/24)
Career	2, WRIGHT STATE (11/4/24)
Field Goals	
Season	-

Career Field Goals Attempted

Season 2, WRIGHT STATE (11/4/24) 2, WRIGHT STATE (11/4/24) Career

3-Point Field Goals Season

Career

3-Point Field Goals Attempted 1. WRIGHT STATE (11/4/24) Season Career 1, WRIGHT STATE (11/4/24)

Free Throws Season Career

Free Throws Attempted Season

Career Assists Season Career Steals Season Career

Blocked Shots Season Career Minutes Played

Season 4, WRIGHT STATE (11/4/24) Career 4, WRIGHT STATE (11/4/24)

MISCELLANEOUS	2024-25	CAREER
Dunks	0	0
Double-Figure		
Scoring Games	0	0
Double-Figure		
Rebounding Games	0	0
Games With		
Double-Double	0	0
Games Led UK		
in Scoring	0	0
Games Led UK		
in Rebounding	0	0
Games Led UK		
in Assists	0	0
Games Led UK		
in Steals	0	0
Games Led UK		
in Blocks	0	0
Games With		
3+ Assists	0	0
Games With		
3+ Blocks	0	0
Games With		
3+ Steals	0	0
Games With		
3+ Three-Pointers	0	0

- Made first college appearance vs. Wright State, playing the final 3:30 of the contest and grabbing two rebounds
- Picked up two steals in six minutes of action in exhibition victory over Minnesota State
- Played 15 minutes and contributed five points, five boards, three assists and a steal in the exhibition vs. Kentucky Wesleyan
- Made game-winning free throw for Blue team during the Blue-White preseason event
- All-time leading scorer in Kentucky high school basketball history with 5,381 points while playing for Lyon County
- Won state championship with Lyon Country his senior year and was named Sweet 16 MVP
- 2024 Mr. Kentucky Basketball and two-time Gatorade State Player of the Year
- Four-star prospect ranked as high as No. 75 by Rivals and No. 77 by ESPN and 247Sports

					Game	e-By-C	iame	Stat	istic	5						
Opponent	Date	GS	Min	FG-A	Pct.	3FG-A	Pct.	FT-A	Pct.	Off-Def-Tot	PF	Ast	то	Blk	Stl	Pts
WRIGHT STATE	11/4		4	0-2	.000	0-1	.000	0-0	.000	1-1-2	0	0	0	0	0	0

							Caree	r Stat	istics							
Year 2024-25			FG-FGA 0-2		3FG-FGA 0-1		FT-FTA 0-0	Pct .000	Off-Def-Tot-Avg 1-1-2-2.0	PF-FO 0-0			Blk 0	Stl 0	Pts 0	Avg 0.0
TOTAL	1.0	/ 2 E	0.2	000	0.1	000	0.0	000	11220	0.0	0	0	0	0	0	0.0

13

GRANT DARBYSHIRE

Jr. | Guard | 6-2 | 188 | Cincinnati | Sycamore HS

GS

DNP

2024-25 Season/Career Highs

 Points

 Season - Career - Rebounds

 Season - Career - Rebounds

Career Field Goals
Season Career -

Field Goals Attempted

Season Career

3-Point Field Goals

Season -Career -

3-Point Field Goals Attempted

Season Career Free Throws
Season Career -

Free Throws Attempted

Season -Career -Assists Season -

Career -Steals Season -

Career -Blocked Shots

Season -Career -

Minutes Played Season -

Career 1, 4x last at Vanderbilt (2/6/23)

Opponent

WRIGHT STATE

MISCELLANEOUS	2024-25	CAREER	
Dunks	0	0	
Double-Figure			
Scoring Games	0	0	
Double-Figure			
Rebounding Games	0	0	_
Games With			
Double-Double	0	0	_
Games Led UK			
in Scoring	0	0	
Games Led UK			
in Rebounding	0	0	_
Games Led UK			
in Assists	0	0	_
Games Led UK			
in Steals	0	0	
Games Led UK			
in Blocks	0	0	
Games With			
3+ Assists	0	0	
Games With			
3+ Blocks	0	0	
Games With			
3+ Steals	0	0	
Games With			
3+ Three-Pointers	0	0	

- One of two returning members from the 2023-24 roster
- Appeared in four games as a sophomore last season seeing action against Marshall, Louisville, Illinois State and Vanderbilt
- Served as the captain for Sycamore High School his senior year and helped lead the team to the Greater Miami Conference Championship
- Was a summa cum laude graduate and National Merit Scholar Commended, a member of the National Honor Society and the Spanish National Honor Society



(iame	e-By-G	iame	Stat	istic	5						
FG-A	Pct.	3FG-A	Pct.	FT-A	Pct.	Off-Def-Tot PF	Ast	то	Blk	Stl	Pts	

							Caree	r Stat	istics							
Year	GP-GS	Min-Avg	FG-FGA	Pct	3FG-FGA	Pct	FT-FTA	Pct	Off-Def-Tot-Avg	PF-FO	Ast	то	Blk	Stl	Pts	Avg
2023-24	4-0	3.0-7	0-0	.000	0-0	.000	0-0	.000	0-0-0-0.0	0-0	0	0	0	0	0	0.0
Career	4-0	3.0-7	0-0	.000	0-0	.000	0-0	.000	0-0-0-0.0	0-0	0	0	0	0	0	0.0

ANSLEY ALMONOR Sr. | Forward | 6-7 | 232 | Spring Valley, N.Y. | Fairleigh Dickinson

2024-25 SEASON/CAREER HIGHS* Points 11, WRIGHT STATE (11/4/24) Season Career 30, at Le Moyne (2/24/24) Rebounds 2, WRIGHT STATE (11/4/24) Season 10, at Buffalo (11/6/23) Career Field Goals Season 5, WRIGHT STATE (11/4/24) Career 11, vs. Jacksonville (11/25/23) **Field Goals Attempted** 7. WRIGHT STATE (11/4/24) Season

- Career 20, vs. Jacksonville (11/25/23)

 3-Point Field Goals
- Season 1, WRIGHT STATE (11/4/24)
 Career 6, 5x last at C. Connecticut (1/25/24)
 3-Point Field Goals Attempted
- Season 3, Wright State, (11/4/24)
 Career 12, 2x last at C. Connecticut (1/25/24)
 Free Throws
- Season Career 9, at Stonehill (1/19/24)
- Free Throws Attempted
- Season -

Career

- Career 9, at Stonehill (1/19/24)
 Assists
 Season 1. WRIGHT STATE (11/4/24)
- Career 4, 5x last at Sacred Heart (2/22/24)

 Steals
- Season -Career 2, 6x last LONG ISLAND (2/1/24)
- Blocked Shots
 Season Career 3, 3x last at Long Island (2/15/24)
- Minutes Played
 Season 13, WRIGHT STATE (11/4/24)

39, at Long Island (2/15/24)

MISCELLANEOUS 2024-25 CAREER* **Dunks** Double-Figure Scoring Games 54 Double-Figure Rebounding Games 0 Games With 0 Double-Double 0 Games Led UK in Scoring 0 26 Games Led UK in Rebounding Games Led UK in Assists Games Led UK in Steals 0 Games Led UK in Blocks 0 34 Games With 3+ Assists 0 15 Games With 3+ Blocks Games With 3+ Steals 0 Games With 3+ Three-Pointers 0

*includes Fairleigh Dickinson statistics

- Was one of six Wildcats in double-figures in season-opening win over Wright State, finishing with 11 points on 5-of-7 shooting
- Finished with seven points vs. Minnesota State to go along with five boards
- Drained five 3-pointers and added four rebounds in the win over Kentucky Wesleyan
- Spent first three seasons of college career at Fairleigh Dickinson where he was a 1,000-point scorer
- First-Team All-NEC in 2023-24 averaging 16.4 points per game and draining 93 3-pointers, tying a single-season FDU record and leading the conference in made threes
- Was the NEC's Most Improved Player, a Third Team All-NEC selection and a member of the NEC All-Tournament Team in 2022-23
- Was part of FDU team that became just the second-ever No. 16 seed to knock off a No. 1 seed in the NCAA Tournament as the Knights beat Purdue in the first round of the 2023 NCAA Tournament
- Made 180 threes while at Fairleigh Dickinson, the fourth most in program history

					Game	:-By-C	iame	Stat	istic	5						
Opponent	Date	GS	Min	FG-A	Pct.	3FG-A	Pct.	FT-A	Pct.	Off-Def-Tot	PF	Ast	то	Blk	Stl	Pts
WRIGHT STATE	11/4		13	5-7	.714	1-3	.333	0-0	.000	0-2-2	1	1	0	0	0	11

	Career Statistics															
Year 2021-22	GP-GS 24-4	Min-Avg 232-9.7	FG-FGA 30-63	Pct .476	3FG-FGA 12-35	Pct .343	FT-FTA 11-15	Pct .733	Off-Def-Tot-Avg 12-29-41-1.7	PF-FO 23-0	Ast 6	TO 9	Blk 4	Stl 3	Pts 83	Avg 3.5
2022-23	36-34	1003-27.9	173-399	.434	75-197	.381	68-79	.861	53-119-172-4.8	106-4	49	60	24	20	489	13.6
2023-24	32-31	1025-32.0	178-408	.436	93-236	.394	76-95	.800	28-134-162-5.1	72-0	54	50	22	15	525	16.4
2024-25	1-0	13-12.9	5-7	.714	1-3	.333	0-0	.000	0-2-2-2.0	1-0	1	0	0	0	11	11.0
TOTAL	93-69	2273-24.4	386-877	.440	181-471	.384	155-189	.820	93-284-377-4.1	202-4	110	119	50	38	1,108	11.9

WALKER HORN Jr. | Guard | 6-3 | 183 | Austin, Texas | Westlake HS

2024-25 Season/Career Highs

Points Season Career

Rebounds Season

Career 1, S. CAROLINA ST. (11/17/22)

Field Goals
Season Career -

Field Goals Attempted

Season Career

1, NORTH FLORIDA (11/23/22)

3-Point Field Goals
Season -

Career

3-Point Field Goals Attempted

Season

Career 1, NORTH FLORIDA (11/23/22)

Free Throws Season -

Career

Free Throws Attempted

Season -Career -

Assists Season -

Career 1, S. CAROLINA ST. (11/17/22)

Steals
Season Career Blocked Shots
Season -


Minutes Played

Career

Season 1, WRIGHT STATE (11/4/24)
Career 2, 5x, last at Louisville (12/21/23)

MISCELLANEOUS	2024-25	CAREER*
Dunks	0	0
Double-Figure		
Scoring Games	0	0
Double-Figure		
Rebounding Games	0	0
Games With		
Double-Double	0	0
Games Led UK		
in Scoring	0	0
Games Led UK		
in Rebounding	0	0
Games Led UK		
in Assists	0	0
Games Led UK		
in Steals	0	0
Games Led UK		
in Blocks	0	0
Games With		
3+ Assists	0	0
Games With		
3+ Blocks	0	0
Games With		
3+ Steals	0	0
Games With		
3+ Three-Pointers	0	0

- Played final minute in win over Wright State to begin the season
- Contributed an assist against Minnesota State
- Dished out an assist and snared a steal in two minutes of action vs.
 Kentucky Wesleyan
- One of two returning members from the 2023-24 roster
- Has appeared in eight games in college career inluding four last season
- Son of Darrin Horn, the current head men's basketball coach at Northern Kentucky University
- State semifinalist at Westlake as a senior, helping team to a 38-2 record while averaging 9.3 points, 5.2 assists and 2.4 rebounds
- · Graduated high school cum laude and was a recipient of a Kentucky Provost Academic Scholarship



	Game-By-Game Statistics															
Opponent	Date	GS	Min	FG-A	Pct.	3FG-A	Pct.	FT-A	Pct.	Off-Def-Tot	PF	Ast	то	Blk	Stl	Pts
WRIGHT STATE	11/4		1	0-0	.000	0-0	.000	0-0	.000	0-0-0	0	0	0	0	0	0

Career Statistics																
Year	GP-GS	Min-Avg	FG-FGA	Pct	3FG-FGA	Pct	FT-FTA	Pct	Off-Def-Tot-Avg	PF-FO	Ast	то	Blk	Stl	Pts	Avg
2022-23	4-0	8-2.0	0-1	.000	0-1	.000	0-0	.000	0-1-1-0.3	1-0	1	4	0	0	0	0.0
2023-24	4-0	3-0.8	0-0	.000	0-0	.000	0-0	.000	0-0-0-0.0	0-0	0	0	0	0	0	0.0
2024-25	1-0	1-1.1	0-0	.000	0-0	.000	0-0	.000	0-0-0-0.0	0-0	0	0	0	0	0	0.0
TOTAL	9-0	12-1.4	0-1	.000	0-1	.000	0-0	.000	0-1-1-0.1	1-0	1	4	0	0	0	0.0

AMARI WILLIAMS Gr. | Center | 7-0 | 265 | Nottingham, England | Drexel

2024-25 SEASON/CAREER HIGHS* Points Season 12, WRIGHT STATE (11/4/24) Career 23, at Elon (1/28/23) Rebounds Season 13, WRIGHT STATE (11/4/24) Career 19, UNC WILMINGTON (2/24/22) Field Goals

- Season
 5, WRIGHT STATE (11/4/24)

 Career
 9, 2x last at Col. of Charleston (2/10/24)
- Season 6, WRIGHT STATE (11/4/24)
 Career 18, at College of Charleston (2/10/24)
 3-Point Field Goals
- Career 1, 8x last vs. Villanova (12/2/23)

 3-Point Field Goals Attempted

Field Goals Attempted

- Season -Career 3, at Northeastern (1/14/23)
- Free Throws

Season

- Season 2, WRIGHT STATE (11/4/24)
 Career 9, 2x last MONMOUTH (1/18/24)
- Free Throws Attempted
- Season 6, WRIGHT STATE (11/4/24)
 Career 13, MONMOUTH (1/18/24)
- Assists
 Season 3, WRIGHT STATE (11/4/24)
- Career 6, PENN ST.-GR. ALLEGHENY (12/18/23)
 Steals
- Season 1, WRIGHT STATE (11/4/24)
 Career 4, 2x last LAFAYETTE (11/30/22)
- Blocked Shots
 Season 1, WRIGHT STATE (11/4/24)
 Career 6, 3x last at Old Dominion (11/26/23)
- Minutes Played
 Season 20, WRIGHT STATE (11/4/24)
 Career 35, 2x last TOWSON (2/11/23)
- MISCELLANEOUS 2024-25 CAREER* Dunks 92 Double-Figure Scoring Games 64 Double-Figure Rebounding Games 31 Games With Double-Double 25 Games Led UK in Scoring 0 27 Games Led UK in Rebounding 63 Games Led UK in Assists 0 16 Games Led UK in Steals 0 35 Games Led UK in Blocks Games With 3+ Assists 28 Games With 3+ Blocks 0 29 Games With 3+ Steals 6 Games With 3+ Three-Pointers 0 0

*includes Drexel statistics

- Registered a double-double in UK debut, going for 12 points and 13 rebounds vs. Wright State
- Had 12 points, a team-high-tying six assists, five rebounds and a blocked shot in 20 minutes vs. Kentucky Wesleyan
- Scored 15 points and had six rebounds in Blue-White preseason event
- Played four seasons at Drexel where he was the first ever player to be named CAA Defensive Player of the Year in three straight seasons (2022, 2023, 2024) and a 1,000-point scorer
- First Team All-CAA in 2023-24 after averaging 12.2 points, 7.8 rebounds and 1.8 blocks
- First Team All-CAA pick in 2022-23 when he averaged a career-best 13.7 points per game to go along with 69 assists, 67 blocks and 41 steals
- Finished Drexel career with 186 blocks, fifth all-time in school history
- Third Team All-CAA in 2021-22 as a sophomore

	Game-By-Game Statistics															
Opponent	Opponent Date GS Min FG-A Pct. 3FG-A Pct. FT-A Pct. Off-Def-Tot PF Ast TO Blk Stl Pts															
WRIGHT STATE	11/4	*	20	5-6	.833	0-0	.000	2-6	.333	1-12-13	2	3	4	1	1	12

	Career Statistics															
Year 2020-21 2021-22 2022-23 2023-24 2024-25	GP-GS 15-0 28-17 30-30 32-32 1-1	Min-Avg 60-4.0 577-20.6 820-27.3 731-22.8 20-19.9	FG-FGA 6-14 98-188 156-298 139-269 5-6	Pct .429 .521 .523 .517	3FG-FGA 0-2 3-6 4-15 1-3 0-0	Pct .000 .500 .267 .333	FT-FTA 4-7 67-106 94-155 110-168 2-6	Pct .571 .632 .606 .655	Off-Def-Tot-Avg 2-13-15-1.0 63-141-204-7.3 64-200-264-8.8 79-170-249-7.8 1-12-13-13.0	PF-FO 8-0 56-2 51-0 45-0 2-0	Ast 9 31 69 62 3	TO 5 51 86 76 4	Blk 5 57 67 57	Stl 1 17 41 27	Pts 16 266 410 389 12	Avg 1.1 9.5 13.7 12.2 12.0
TOTAL	106-80	2211-20.9	404-775	.521	8-26	.308	277-442	.627	209-536-745-7.0	162-2	174	222	187	87	1,093	10.3

KERR KRIISA Sr. | Guard | 6-3 | 190 | Tartu, Estonia | West Virginia

2024-25 Season/Career Highs* Points

Season

Career 25, at Kansas State (2/26/24)

Rebounds

1, WRIGHT STATE (11/4/24) Season

11, SOUTHERN (11/11/22) Career

Field Goals Season

Career 8, 2x last at Kansas State (2/26/24)

Field Goals Attempted

2. WRIGHT STATE (11/4/24) Season Career 20, at Kansas State (2/26/24)

3-Point Field Goals

Season

7, at Utah (2/24/22)

Career 3-Point Field Goals Attempted

2, WRIGHT STATE (11/4/24) 15, vs. UMass (12/16/23)

Career Free Throws

Season

6, 3x last at Arizona State (12/31/22) Career

Free Throws Attempted

Season

Career 7, at Arizona State (12/31/22)

Assists 5. WRIGHT STATE (11/4/24)

Season Career

12, SOUTHERN (11/11/22) Steals

Season 1, WRIGHT STATE (11/4/24) 4, vs. Michigan (11/21/21) Career

Blocked Shots

Season

1, 5x last TOLEDO (12/23/23) Career

Minutes Played

14, WRIGHT STATE (11/4/24) Season Career 40, at Kansas State (2/26/24)

MISCELLANEOUS	2024-25	CAREER*
Dunks	0	0
Double-Figure		
Scoring Games	0	47
Double-Figure		
Rebounding Games	0	2
Games With		
Double-Double	0	4
Games Led UK		
in Scoring	0	10
Games Led UK		
in Rebounding	0	3
Games Led UK		
in Assists	1	59
Games Led UK		
in Steals	0	22
Games Led UK		
in Blocks	0	0
Games With		
3+ Assists	1	76
Games With		
3+ Blocks	0	0
Games With		
3+ Steals	0	5
Games With		
3+ Three-Pointers	0	42
*includes Arizona/Wes	st Virainia sta	tistics

- Shared team lead with five assists in season-opener vs. Wright State
- Played 16 minutes against Minnesota State, registering six assists, four rebounds and three points
- Played at West Virginia in 2023-24, averaging 11.0 points and 4.7 assists per game while hitting 61 3s at a 42.4% clip
- Scored a career-high 25 points against Kansas State last season
- Played first three seasons of college career at Arizona
- Led the Pac-12 in total assists in back-to-back seasons (2022 and 2023), the first Pac-12 player to do so since Brandon Granville of USC in 2000 and 2001
- Had two triple-doubles while at Arizona, one of five players in Pac-12 history to record multiple triple-doubles
- First career triple-double came on Feb. 24, 2022 against Utah when he totaled 21 points, 10 rebounds and 10 assists. Posted second career triple-double on Nov. 11, 2022 against Southern with 14 points, 12 assists and 11 rebounds
- Bob Cousy Award Preseason Watch List in 2022-23

	Game-By-Game Statistics															
Opponent	Opponent Date GS Min FG-A Pct. 3FG-A Pct. FT-A Pct. Off-Def-Tot PF Ast TO Blk Stl Pts															
WRIGHT STATE	11/4		14	0-2	.000	0-2	.000	0-0	.000	1-0-1	0	5	1	0	1	0

Career Statistics																
Year 2020-21	GP-GS 8-5	Min-Avg 185-23.1	FG-FGA 14-42	Pct .333	3FG-FGA 14-38	Pct .368	FT-FTA 2-2	Pct 1.000	Off-Def-Tot-Avg 1-3-4-0.5	PF-FO 12-0	Ast 19	TO 10	Blk 0	Stl 3	Pts 44	Avg 5.5
2021-22 2022-23	33-31 35-34	975-29.5 1090-31.2	100-287 109-293	.348 .372	80-238 83-227	.336 .366	40-49 46-60	.816 .767	17-67-84-2.5 12-71-83-2.4	59-1 82-2	155 180	72 91	3 1	19 20	320 347	9.7 9.9
2023-24 2024-25	23-23 1-0	768-33.4 14-14.4	81-189 0-2	.429	61-144 0-2	.424	31-40 0-0	.775 .000	1-56-57-2.5 1-0-1-1.0	58-2 0-0	109	67 1	1	19 1	254 0	11.0 0.0
TOTAL	100-93	3032-30.3	304-813	.374	238-649	.367	119-151	.788	32-197-229-2.3	211-5	468	241	5	62	965	9.7

BOX SCORES

GAME 2 BUCKNELL AT KENTUCKY

GAME 1 #23/23 KENTUCKY 103, WRIGHT STATE 62



Official Basketball Box Score - Final Wright St. at Kentucky 11/04/24 Rupp Arena, Lexington 2024-25 Men's Basketball

ciale: Todd	Auetin	Jacon Raker	Michael Wallace	

Wrigh	Vright St 62 Record: 0-1																	
				FG	3P	FT	Re	bοι	ınds	Fo	uls	ΤP	40	то	СТ	Blo	cks	+/-
NO.	Name		Min	M-A	M-A	M-A	OR	DR	TOT	PF	FD	IP	AS	10	31	BS	BA	+/-
14	Brandon Noel	F	33:30	8-21	1-8	3-3	2	6	8	0	4	20	0	2	1	0	0	-32
33	Michael Imariagbe	F	12:45	0-2	0-0	1-2	1	1	2	1	2	1	1	0	0	0	0	-14
3	Alex Huibregtse	G	33:54	6-12	2-7	2-3	0	3	3	1	3	16	2	2	0	0	1	-37
4	Keaton Norris	G	26:54	0-9	0-3	0-0	1	0	1	3	1	0	3	1	2	0	1	-28
21	Logan Woods	G	17:38	1-2	0-1	2-2	0	2	2	2	1	4	0	3	0	1	1	-14
2	Drey Carter		17:16	1-3	1-2	0-0	1	0	1	0	0	3	1	0	1	0	0	-18
13	Solomon Callaghan		18:26	7-9	1-3	0-0	0	2	2	1	1	15	0	1	0	0	0	-18
22	Andrew Welage		14:04	1-6	0-3	0-0	3	1	4	1	0	2	1	1	0	0	1	-14
23	Jack Doumbia		10:36	0-2	0-0	0-0	0	2	2	2	0	0	0	2	0	0	0	-19
51	Ayden Davis		12:47	0-1	0-0	1-2	2	1	3	1	2	1	0	0	0	0	0	-11
15	Braden Grant		01:05	0-1	0-0	0-0	0	1	1	0	0	0	0	0	0	0	0	0
24	Ben Southerland		01:05	0-0	0-0	0-0	0	1	1	0	0	0	0	0	0	0	0	0
Tear	n						1	1	2			0		0				
Tota	ls			24-68	5-27	9-12	11	21	32	12	14	62	8	12	4	1	4	-41
Technical Fouls::NONE																		

	Shooti	ng By Pe	riod
1 st	FG%	10-36	27.8%
	3PT%	3-17	17.6%
	FT%	1-1	100%
2 nd	FG%	14-32	43.8%
	3PT%	2-10	20.0%
	FT%	8-11	72.7%
GN	IFG%	24-68	35.3%
	3PT%	5-27	18.5%
	FT%	9-12	75.0%

Centucky - 103	Record: 1-0

			FG	3P	FT	Re	bοι	ınds	Fo	uls	TP	۸.	то	ет	Blo	cks	+/-
NO.	Name	Min	M-A	M-A	M-A	OR	DR	тот	PF	FD	IP	AS	10	31	BS	BA	+/-
7	Andrew Carr F	20:53	3-5	1-2	4-4	0	2	2	1	2	11	3	0	0	0	0	32
22	Amari Williams F	19:56	5-6	0-0	2-6	1	12	13	2	3	12	3	4	1	1	0	30
00	Otega Oweh G	27:10	8-9	3-3	2-2	0	3	3	2	1	21	1	0	3	1	0	31
1	Lamont Butler G	22:08	6-12	0-2	2-3	1	4	5	2	2	14	5	1	3	1	0	24
2	Jaxson Robinson G	21:04	3-6	2-5	0-0	1	4	5	0	1	8	3	1	0	1	0	24
4	Koby Brea	20:08	7-8	4-4	0-0	0	2	2	0	0	18	2	0	0	0	0	14
10	Brandon Garrison	18:39	2-6	0-0	2-2	2	2	4	4	1	6	5	0	2	0	0	11
5	Collin Chandler	14:41	0-1	0-1	2-2	0	0	0	1	2	2	2	0	1	0	0	15
15	Ansley Almonor	12:54	5-7	1-3	0-0	0	2	2	1	0	11	1	0	0	0	0	6
77	Kerr Kriisa	14:22	0-2	0-2	0-0	1	0	1	0	0	0	5	1	1	0	0	16
9	Trent Noah	03:30	0-1	0-1	0-0	0	1	1	1	0	0	0	0	0	0	0	1
11	Travis Perry	03:30	0-2	0-1	0-0	1	1	2	0	0	0	0	0	0	0	1	1
21	Walker Horn	01:05	0-0	0-0	0-0	0	0	0	0	0	0	0	0	0	0	0	0
Tear	Team 0 1 1 0 0																
Tota	ils		39-65	11-24	14-19	7	34	41	14	12	103	30	7	11	4	1	41
	Technical Fouls::NONE																

Shooting By Period											
1 st	FG%	18-31	58.1%								
	3PT%	4-9	44.4%								
	FT%	6-6	100%								
2 nd	FG%	21-34	61.8%								
	3PT%	7-15	46.7%								
	FT%	8-13	61.5%								
GM	FG%	39-65	60.0%								
	3PT%	11-24	45.8%								
	FT%	14-19	73.7%								

	WSU	UKY	F
Biggest lead	0 (1 st 20:00)	44 (2 nd 4:57)	İ
Rest Scoring Run	Erond a.aa)	14/ond 15-10)	ı li

	WSU	UKY	
			Poin
ggest lead	0 (1st 20:00)	44 (2 nd 4:57)	Turn
est Scoring Run			Paint
ad Changes		Seco	
mes Tied		1	Fast
me with Lead	00:00	39:44	Benc

Points from	WSU	UKY	Period by Period Scoring									
Turnovers	8	18		TOT								
Paint	26	56	wsu	24	38	62						
Second Chance	10	8	WSU	24	38	62						
Fast Breaks	5	36	UKY	46	57	103						
Bench	21	37	UKT	46	5/	103						

GAME 3 DUKE VS. KENTUCKY

GAME 4 LIPSCOMB AT KENTUCKY



2024-25 Kentucky Men's Basketball Combined Team Statistics All games

Page 1/1 as of Nov 05, 2024

Game Records

Record	Overall	Home	Away	Neutral
ALL GAMES	1-0	1-0	0-0	0-0
CONFERENCE	0-0	0-0	0-0	0-0
NON-CONFERENCE	1-0	1-0	0-0	0-0

Score by Periods

Team	1st	2nd	ОТ	тот
Kentucky	46	57	0	103
Opponents	24	38	0	62

Team Box Score

···	III BOX SCORE																					
Na	Player				Tota	al	3-Poi	nt	F-Th	row		Rebo	ound	S								
NO.	riayei	GP-GS	MIN	AVG	FG-FGA	FG%	3FG-3FGA	3FG%	FT-FTA	FT%	OFF	DEF	тот	AVG	PF	DQ	Α	то	BLK	STL	PTS	AVG
00	OWEH, Otega	1-1	27:10	27.2	8-9	.889	3-3	1.000	2-2	1.000	0	3	3	3.0	2	0	1	0	1	3	21	21.0
4	BREA, Koby	1-0	20:08	20.1	7-8	.875	4-4	1.000	0-0	.000	0	2	2	2.0	0	0	2	0	0	0	18	18.0
1	BUTLER, Lamont	1-1	22:08	22.1	6-12	.500	0-2	.000	2-3	.667	1	4	5	5.0	2	0	5	1	1	3	14	14.0
22	WILLIAMS, Amari	1-1	19:56	19.9	5-6	.833	0-0	.000	2-6	.333	1	12	13	13.0	2	0	3	4	1	1	12	12.0
7	CARR, Andrew	1-1	20:53	20.9	3-5	.600	1-2	.500	4-4	1.000	0	2	2	2.0	1	0	3	0	0	0	11	11.0
15	ALMONOR, Ansley	1-0	12:54	12.9	5-7	.714	1-3	.333	0-0	.000	0	2	2	2.0	1	0	1	0	0	0	11	11.0
2	ROBINSON, Jaxson	1-1	21:04	21.1	3-6	.500	2-5	.400	0-0	.000	1	4	5	5.0	0	0	3	1	1	0	8	8.0
10	GARRISON, Brandon	1-0	18:39	18.7	2-6	.333	0-0	.000	2-2	1.000	2	2	4	4.0	4	0	5	0	0	2	6	6.0
5	CHANDLER, Collin	1-0	14:41	14.7	0-1	.000	0-1	.000	2-2	1.000	0	0	0	0.0	1	0	2	0	0	1	2	2.0
77	KRIISA, Kerr	1-0	14:22	14.4	0-2	.000	0-2	.000	0-0	.000	1	0	1	1.0	0	0	5	1	0	1	0	0.0
21	HORN, Walker	1-0	01:05	1.1	0-0	.000	0-0	.000	0-0	.000	0	0	0	0.0	0	0	0	0	0	0	0	0.0
9	NOAH, Trent	1-0	03:30	3.5	0-1	.000	0-1	.000	0-0	.000	0	1	1	1.0	1	0	0	0	0	0	0	0.0
11	PERRY, Travis	1-0	03:30	3.5	0-2	.000	0-1	.000	0-0	.000	1	1	2	2.0	0	0	0	0	0	0	0	0.0
Tea	im											1	1									
Tot	:al	1	200		39-65	.600	11-24	.458	14-19	.737	7	34	41	41.0	14	0	30	7	4	11	103	103.0
Op	ponents	1	200		24-68	.353	5-27	.185	9-12	.750	11	21	32	32.0	12	0	8	12	1	4	62	62.0

Team Statistics

	UK	OPP
Scoring	103	62
Points per game	103.0	62.0
Scoring margin	+41.0	-
Field goals-att	39-65	24-68
Field goal pct	.600	.353
3 point fg-att	11-24	5-27
3-point FG pct	.458	.185
3-pt FG made per game	11.0	5.0
Free throws-att	14-19	9-12
Free throw pct	.737	.750
F-Throws made per game	14.0	9.0
Rebounds	41	32
Rebounds per game	41.0	32.0
Rebounding margin	+9.0	-
Assists	30	8
Assists per game	30.0	8.0
Turnovers	7	12
Turnovers per game	7.0	12.0
Turnover margin	+5.0	-
Assist/turnover ratio	4.3	0.7
Steals	11	4
Steals per game	11.0	4.0
Blocks	4	1
Blocks per game	4.0	1.0
Winning streak	1	-
Home win streak	1	-
Attendance	19635	0
Home games-Avg/Game	1-19635	0-0
Neutral site-Avg/Game	-	0-0

Team Results

Date	Opponent		Score	Att.
11/04/2024	Wright St.	W	103-62	19635

