



In 2021, UNFPA continued to respond to the needs of women and girls with speed and ingenuity, despite the ongoing challenges of the COVID-19 pandemic. In defiance of serious disruptions to family planning supply chains and services, overburdened health systems, and a rising tide of gender-based violence, the organization recorded its highest performance in achieving key outputs of its four-year strategic plan. UNFPA's humanitarian operations alone reached more than 29 million women with sexual and reproductive health information and services, supported 1.5 million safe deliveries, and assisted millions of survivors of gender-based violence this year. Telehealth services, online and phone-based psychosocial support, and digital learning have been seamlessly integrated into many programmes and operations, allowing UNFPA to reach more people, in more demanding environments, than ever before.

These successes are a testament to the insight, vision and leadership of our field offices around the world. They also highlight UNFPA's strengthened collaboration with and support for community-based, women-led and feminist-driven organizations. We saw this in the East and Southern Africa region, where UNFPA worked with diverse stakeholders to ensure ownership of, and buy-in to, programmes at all levels — from collaborating with faith leaders to prevent female genital mutilation, to advocating for minimum age of consent in marriage laws and training government agencies on data collection. In Latin America and the Caribbean, UNFPA focused on national, regional and international efforts to uphold the rights of excluded people, including through comprehensive strategies to reach and empower marginalized groups.

UNFPA also rose to the challenge amid increasing calls for support on demographic issues. In Eastern Europe and Central Asia, UNFPA's priorities included responding to demographic challenges, culminating in the launch of the Decade of Demographic Resilience, which aims to galvanize action based on evidence and human rights. In West and Central Africa, UNFPA worked through the Sahel Women's Empowerment and Demographic Dividend project to address issues affecting education and employment,

universal access to sexual and reproductive health and rights, and gender equality. In the Arab States region, there was a focus on public advocacy and service provision, along with the launch of a tool to track and measure progress in securing sexual and reproductive health and rights. And in the Asia and the Pacific region, UNFPA was able to ensure life-saving services for women and girls in Afghanistan, Bangladesh, Myanmar and more, while also intensifying advocacy for population policies embedded in human rights.

UNFPA is now closing the chapter on its 2018-2021 Strategic Plan, a period that saw both unprecedented ambition — in the form of UNFPA's transformative results — and unprecedented tumult. That experience has strengthened our organization. We are undeterred in our goals and secure in the knowledge that we can, and we will, continue to deliver for women and girls.





12.7 MILLION

unintended pregnancies were prevented*

39,000

maternal deaths were averted*

1.9 MILLION

survivors of female genital mutilation received essential services

5 MILLION

unsafe abortions were prevented*

4.9 MILLION

marginalized girls were reached by life-skills programmes

2.3 MILLION

survivors of genderbased violence received essential services

82,000

new HIV infections were averted*

31,000

gender-based violence survivors with disabilities received essential services

1.5 MILLION

safe deliveries assisted in 29 humanitarian crisis-affected countries

3 MILLION

girls received UNFPA-supported prevention or protection services and care related to child, early and forced marriage

^{*}Global impact of contraceptives supplied by UNFPA



© UNFPA Zambia

CONTRACEPTION PROVIDED BY UNFPA WORLDWIDE

MALE CONDOMS	744,371,136
FEMALE CONDOMS	7,930,300
ORAL CONTRACEPTIVES/THE PILL (IN MONTHLY CYCLES)	64,614,408
DOSES OF INJECTABLES	36,734,143
IMPLANTS	6,365,089
INTRAUTERINE DEVICES	1,146,666
EMERGENCY CONTRACEPTIVES	1,883,900
TUBES OF LUBRICANTS	175,414,935

RESOURCES AND EXPENSES **2021**

Donor	US\$
Sweden	64,105,586
Norway	54,271,357
Germany	47,769,765
Netherlands	40,490,798
Finland	39,379,475
Denmark	37,134,841
United States of America	30,800,000
Switzerland	17,410,229
Japan	16,000,000
Canada	12,206,573

Donor	US\$
United Kingdom of Great Britain and Northern Ireland	10,936,994
Belgium	10,701,546
Australia	6,564,651
New Zealand	4,297,994
Ireland	4,103,165
Luxembourg	3,631,961
Italy	3,026,634
Pakistan	1,677,108
China	1,480,000
France	1,232,311

Donor	US\$
United Nations and Interorganizational transfers	247,443,828
Canada	73,239,960
United States of America	62,533,445
Sweden	61,559,737
European Commission	58,936,882
Norway	54,398,825
Netherlands	51,846,851
Denmark	50,244,072
Bangladesh	38,800,000
Korea, Republic of	36,695,868

Donor	US\$
Australia	34,287,105
Bill & Melinda Gates Foundation	26,057,558
France	24,764,604
Anonymous	20,000,000
Japan	19,507,127
United Kingdom of Great Britain and Northern Ireland	17,828,945
Democratic Republic of the Congo	17,589,919
Switzerland	16,270,711
Western African Health Organization	15,980,000
Finland	14,614,447

¹ These amounts represent the contribution revenue recorded for 2021 core resources.

ALL CONTRIBUTIONS TOWARDS CORE RESOURCES

Donor	US\$	Donor	US\$	Donor	US\$
Afghanistan	1,000	Iraq	50,000	Russian Federation	300,000
Albania	5,000	Ireland	4,103,165	Rwanda	5,000
Algeria	10,000	Israel	10,000	Saint Kitts and Nevis	1,000
Armenia	3,000	Italy	3,026,634	Saudi Arabia	500,000
Australia	6,564,651	Japan	16,000,000	Senegal	11,870
Austria	232,558	Jordan	49,930	Serbia	5,000
Bangladesh	35,000	Kazakhstan	10,000	Singapore	5,000
Belgium	10,701,546	Kenya	10,000	Slovakia	6,036
Bhutan	5,925	Korea, Republic of	195,608	South Africa	41,859
Bolivia (Plurinational State of)	6,000	Kyrgyzstan	50	Sri Lanka	18,000
Botswana	4,675	Liechtenstein	27,115	Sudan	30,000
Bulgaria	11,723	Luxembourg	3,631,961	Sweden	64,105,586
Burkina Faso	10,911	Madagascar	14,091	Switzerland	17,410,229
Canada	12,206,573	Malawi	11,993	Tajikistan	797
China	1,480,000	Malaysia	15,000	Thailand	150,000
Comoros	942	Mauritania	3,449	Togo	21,471
Costa Rica	4,614	Mauritius	2,503	Tonga	995
Cuba	5,000	Mexico	55,583	Trinidad and Tobago	5,000
Denmark	37,134,841	Micronesia (Federated States of)	3,000	Turkmenistan	7,000
Egypt	24,762	Mongolia	4,000	Uganda	10,147
Eritrea	5,000	Morocco	11,742	Ukraine	25,000
Estonia	70,505	Myanmar	2,760	United Kingdom of Great Britain	
Eswatini	60,000	Nepal	5,010	and Northern Ireland	10,936,994
Ethiopia	1,390	Netherlands	40,490,798	United Arab Emirates	10,000
Finland	39,379,475	New Zealand	4,297,994	United States of America	30,800,000
France	1,232,311	Nicaragua	2,500	UpSpring LLC	55,944
Gambia	3,868	Niger	118,952	Uzbekistan	10,000
Georgia	20,000	Norway	54,271,357	Viet Nam	40,000
Germany	47,769,765	Pakistan	1,677,108	Zambia	5,308
Ghana	30,000	Panama	10,000	Zimbabwe	30,000
Guinea-Bissau	2,000	Peru	1,082	Private contributions	1,230,170
Guyana	2,815	Philippines	23,827	Subtotal	412,283,428
Honduras	2,671	Portugal	242,117	Government contributions to local office costs	294,192
Iceland	541,084	Qatar	29,960	Total	412,577,621
India	500,000	Republic of Moldova	3,000		,,
Indonesia	13,131	Romania	10,000		

REVENUE AND EXPENSES **2021**

In millions of US dollars

REVENUE

CORE RESOURCES	
Contributions to core resources	412.6
Less: transfer to other revenue for reimbursement of tax charges	(4.7
Other revenue	103.9
Total core resources revenue	511.8
NON-CORE RESOURCES	
Contributions to non-core resources – gross	1,051.5
Less: refunds to donors	(6.4
Less: indirect costs	(58.9
Less: allowance for doubtful contributions receivable	(1.2
Other revenue	8.5
Total non-core resources revenue	993.5
TOTAL REVENUE	1,505.3

CORE RESOURCES

TOTAL EXPENSES

Institutional budget	186.7
Corporate	13.8
Total core resources expenses	449.7
NON-CORE RESOURCES	
Country programmes, Global and Regional Interventions (GRI) and other programme activities	837.2
Corporate	13.8
Total non-core resources expenses	851.0

249.2

1,300.7

Country programmes, Global and Regional Interventions (GRI) and other programme activities

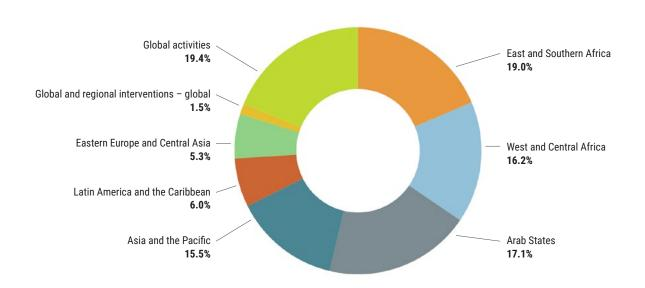
^{*}All figures are provisional, subject to external audit and, as a result of rounding, may not add up to the totals.

PROGRAMME AND INSTITUTIONAL BUDGET **EXPENSES BY REGION**

In millions of US dollars

COUNTRY PROGRAMMES, GRI AND OTHER PROGRAMME ACTIVITIES

REGION	Core resources	Non-core resources	Institutional budget	Total	Per cent
East and Southern Africa	55.1	165.2	21.2	241.5	19.0
West and Central Africa	49.0	137.5	19.8	206.3	16.2
Arab States	27.9	176.6	13.1	217.6	17.1
Asia and the Pacific	56.4	121.6	19.9	197.9	15.5
Latin America and the Caribbean	26.3	36.9	13.7	76.9	6.0
Eastern Europe and Central Asia	16.1	43.6	7.4	67.1	5.3
Global and regional interventions—global	18.4	-	-	18.4	1.5
Global activities	-	155.8	91.6	247.4	19.4
Total	249.2	837.2	186.7	1,273.1	100.0



PROGRAMME EXPENSES BY COUNTRY

Includes core and non-core resources



AFRICA, EAST AND SOUTHERN

COUNTRY/TERRITORY	MILLIONS OF US\$
Angola	3.3
Botswana	1.2
Burundi	4.1
Comoros	1.4
Congo, Democratic Republic of the	26.9
Eritrea	1.3
Eswatini	1.4
Ethiopia	21.3
Kenya	6.9
Lesotho	1.4
Madagascar	7.9
Malawi	16.2
Mauritius	0.2

COUNTRY/TERRITORY	MILLIONS OF US\$
Mozambique	22.9
Namibia	1.6
Rwanda	3.4
South Africa	2.5
South Sudan	20.8
Uganda	24.1
United Republic of Tanzania	17.3
Zambia	10.1
Zimbabwe	15
Total country/territory activities	211.2
Regional activities	9.1
Total for East and Southern Africa	220.30

© UNFPA Mozambique / Mbuto Machili





© UNFPA Senegal



COUNTRY/TERRITORY	MILLIONS OF US\$
Benin	7.3
Burkina Faso	12.9
Cabo Verde	0.7
Cameroon	10.5
Central African Republic	4.4
Chad	8.1
Congo, Republic of the	2.3
Côte d'ivoire	10.1
Equatorial Guinea	1.5
Gabon	1
Gambia	3.4
Ghana	7.1
Guinea	7.6

COUNTRY/TERRITORY	MILLIONS OF US\$
Guinea-Bissau	2.3
Liberia	7.9
Mali	17.6
Mauritania	2.3
Niger	22.2
Nigeria	25.3
São Tomé and Príncipe	0.7
Senegal	7.5
Sierra Leone	8.9
Togo	5
Total country/territory activities	176.6
Regional activities	9.9
Total for West and Central Africa	186.5




COUNTRY/TERRITORY	MILLIONS OF US\$
Algeria	0.5
Djibouti	1.5
Egypt	13.4
Iraq	24.8
Jordan	11.1
Lebanon	6.6
Libya	6.1
Morocco	2.2
Oman	1.2

COUNTRY/TERRITORY	MILLIONS OF US\$
Somalia	26.4
State of Palestine	7.4
Sudan	16.4
Syrian Arab Republic	29.4
Tunisia	1.2
Yemen	50.4
Total country/territory activities	198.6
Regional activities	5.9
Total for Arab States	204.5

© UNFPA Morocco





© UNFPA Fiji



COUNTRY/TERRITORY	MILLIONS OF US\$
Afghanistan	13.7
Bangladesh	50.5
Bhutan	0.6
Cambodia	2.6
China	2.5
India	9
Indonesia	7.1
Iran (Islamic Republic of)	4
Korea, Democratic People's Republic of	0.8
Lao People's Democratic Republic	2.7
Malaysia	0.4
Maldives	0.6
Mongolia	3

COUNTRY/TERRITORY	MILLIONS OF US\$
Myanmar	14.2
Nepal	8.6
Pacific Islands (multi-country) ¹	11.2
Pakistan	13.4
Papua New Guinea	5
Philippines	7.5
Sri Lanka	2
Thailand	1
Timor-Leste	2.3
Viet Nam	7.7
Total country/territory activities	170.4
Regional activites	7.6
Total for Asia and the Pacific	178.0


¹ Figures for the Pacific Islands (multi-country) covers the following countries: Cook Islands; Fiji; Kiribati; Marshall Islands; Federated States of Micronesia; Nauru; Niue; Palau; Samoa; Solomon Islands; Tokelau; Tonga; Tuvalu; and Vanuatu.



EASTERN EUROPE AND CENTRAL ASIA

COUNTRY/TERRITORY	MILLIONS OF US\$	COUNTRY/TERRITORY	MILLIONS OF US\$
Albania	1.3	Republic of Moldova	2.5
Armenia	1.1	Serbia	0.6
Azerbaijan	1.4	Tajikistan	2.6
Belarus	1.1	Türkiye	23.2
Bosnia and Herzegovina	1.9	Turkmenistan	1.1
Georgia	1.4	Ukraine	7.8
Kazakhstan	1.3	Uzbekistan	3.1
Kosovo*	1.1	Total country/territory activities	54.1
Kyrgyzstan	2	Regional activities	5.6
North Macedonia	0.6	Total for Eastern Europe and Central Asia	59.7

^{*}References to Kosovo shall be understood to be in the context of Security Council resolution 1244 (1999)





©UNFPA Haiti/Ralph Tedy Erol



LATIN AMERICA AND THE CARIBBEAN

MILLIONS OF US\$	
1	
3.1	
3	
4.1	
0.1	
4.5	
0.7	
0.8	
1.2	
2.2	
2.6	
3.3	

COUNTRY/TERRITORY	MILLIONS OF US\$
Haiti	11.6
Honduras	3.9
Mexico	5
Nicaragua	2.4
Panama	0.9
Paraguay	1.5
Peru	1.5
Uruguay	1.5
Venezuela (Bolivarian Republic of)	2.4
Total country/territory activities	57.3
Regional projects	5.9
Total for Latin America and the Caribbean	63.2

² Figures for the Caribbean (multi-country) covers the following countries and territories: Anguilla; Antigua and Barbuda; Aruba; Bahamas; Barbados; Belize; Bermuda; British Virgin Islands; Cayman Islands; Curaçao; Dominica; Grenada; Guyana; Jamaica, Montserrat; Netherlands Antilles; St. Lucia; St. Kitts and Nevis; Saint Vincent and the Grenadines; Sint Maarten (Dutch part); Suriname; Turks and Caicos; and Trinidad and Tobago.



The 2018-2021 Strategic Plan was the first of three consecutive strategic plans designed to guide UNFPA in contributing to the achievement of the three transformative results and Sustainable Development Goals. Yet these four years also saw the emergence of serious obstacles to this mission. In addition to the global pandemic, the world witnessed widening inequalities, rising threats from climate change and mutiple, overlapping humanitarian crises. Opposition to sexual and reproductive health and rights remained strong around the world, and levels of official development assistance to support sexual and reproductive health and rights fell. Available data indicate that progress towards achieving the Sustainable Development Goals has been insufficient.

Despite the adversity, UNFPA did make significant cumulative progress in achieving its intended results and targets: Humanitarian response and reach increased. The number of deliveries attended by skilled birth attendants increased by 17 per cent in 2014-2020 compared to 2007-2013, and in UNFPA priority countries, the number increased by 44 per cent. Seventy-three per cent of countries now have laws and regulations that guarantee full and equal access to sexual and reproductive health care, information and services for women and men aged 15 years and older; these countries achieved the end-of-plan target by 97 per cent.

Progress was also made towards achieving UNFPA's three transformative results – ending preventable maternal deaths, ending unmet need for family planning, and ending gender-based violence and harmful practices. In some cases, the pace of progress even accelerated over rates seen the previous decade. However, further acceleration is needed to meet our objectives.

Ending preventable maternal deaths

Between 2000 and 2017, the world saw a 35 per cent reduction in maternal mortality. New global estimates are not yet available to show progress made in 2017-2021. Still, there are indications that increased investments in maternal health and health system strengthening are having an impact — including the growing number of midwives trained to international standards.

Tragically, even before the COVID-19 pandemic, progress proved too slow to reach the Sustainable Development Goal target on reducing maternal mortality, and there is evidence that the pandemic may have negatively affected these efforts.

Ending the unmet need for family planning

Unmet need for family planning declined between 2018-2021, and the rate of decline was slightly greater in some regions compared to the previous four-year period. Globally, 49 per cent of women or their partners were using at least one method of contraception, representing an achievement of 77 per cent of the strategic plan target. And by 2021, 77 per cent of women of reproductive age were meeting their family planning needs with modern methods, representing an achievement of 93 per cent of the strategic plan target.

Still, the rate of reduction is not sufficient to end the unmet need for family planning by 2030.

Globally, the proportion of women of reproductive age who have an unmet need for family planning remained around 9 per cent in the past two decades. The most recent data show that nearly half of all pregnancies worldwide are unintended, and many result in unsafe abortions; this contributes to the high number of maternal deaths.

Ending gender-based violence and all harmful practices, including female genital mutilation and child, early and forced marriage

Data on the global prevalence of gender-based violence remains scarce, and pandemic-related disruptions have hindered the collection of reliable data during the past four years. Data from 2000 to 2018 indicates that an estimated 736 million women - almost 1 in 3 - have been subjected to intimate partner violence, non-partner sexual violence or both at least once during their lifetime. Further evidence during the pandemic, such as calls to helplines and online search results, point to the rise of a so-called shadow pandemic of gender-based violence during COVID-19 lockdowns. Despite these grim facts, there are promising signs that attitudes and norms are changing around the world. Global commitments at the Nairobi Summit on ICPD in 2019 and at the Generation Equality forum in 2021 showed strong international conviction that progress for humanity cannot be achieved without the safety and participation of women and girls.

Since 2000, the prevalence of female genital mutilation has declined by 25 per cent, with a faster rate of reduction seen between 2015 and 2020 compared to the period from 2010 to 2015. Additionally, data show us that 25 million child marriages were averted in the past decade, thanks to accelerated progress in eliminating the practice. Still, as is the case with all of UNFPA's transformative results, the pace of decline has been uneven, and it remains insufficient to meet the 2030 target.

As the organization embarks on the next phase of its journey to 2030, its 2022-2025 strategic plan, the lessons from these last four years will be critical. They show us that progress can be made even under seemingly impossible conditions. Now we must dramatically accelerate that progress with investment and action.

CUMULATIVE RESULTS 2018-2021

unintended pregnancies were prevented*

were averted*

safe deliveries were assisted in humanitarian crisis-affected countries

from female genital mutilation

women and girls living with obstetric fistula received treatment

couple years of protections for contraceptives procured by UNFPA

*Global impact of contraceptives supplied by UNFPA.







Ensuring rights and choices for all

United Nations Population Fund 605 Third Avenue, New York, NY 10158 1-212-297-5000 • www.unfpa.org • @UNFPA