

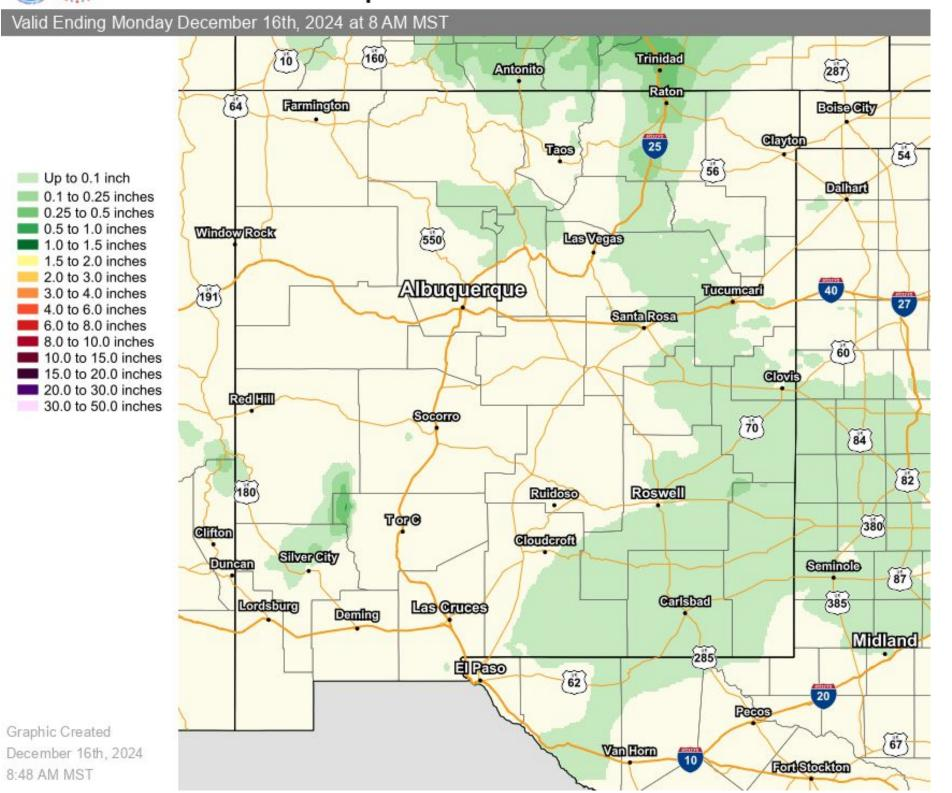
TWAS THE WEEK BEFORE CHRISTMAS AND ALL THROUGH NEW MEXICO NOT A STORM SYSTEM WAS STIRRING...

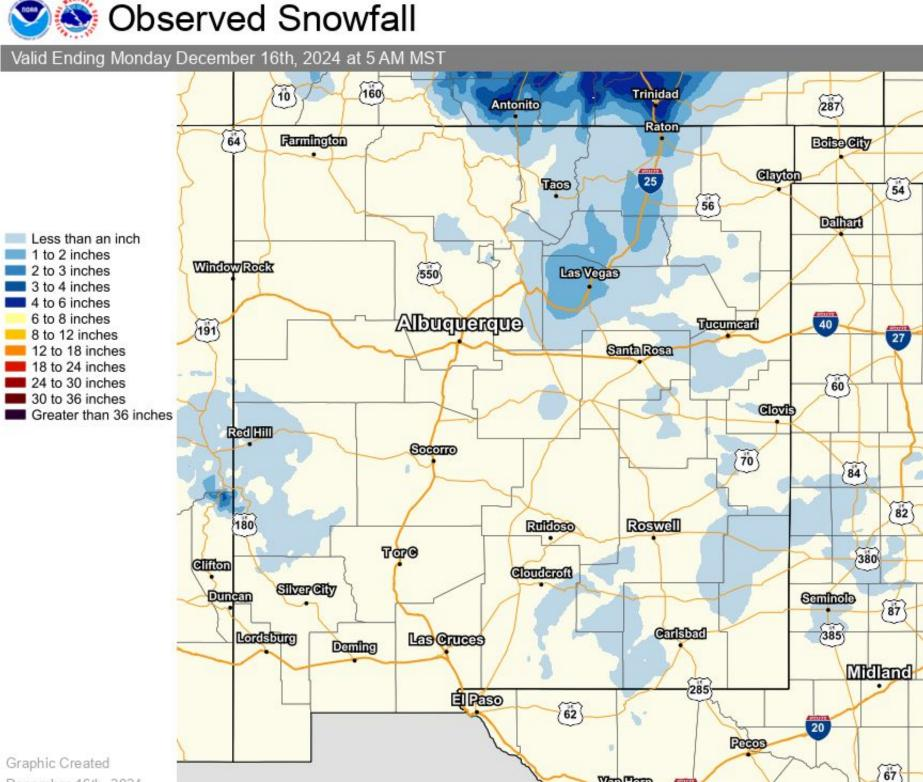




Observations of Last Week







December 16th, 2024

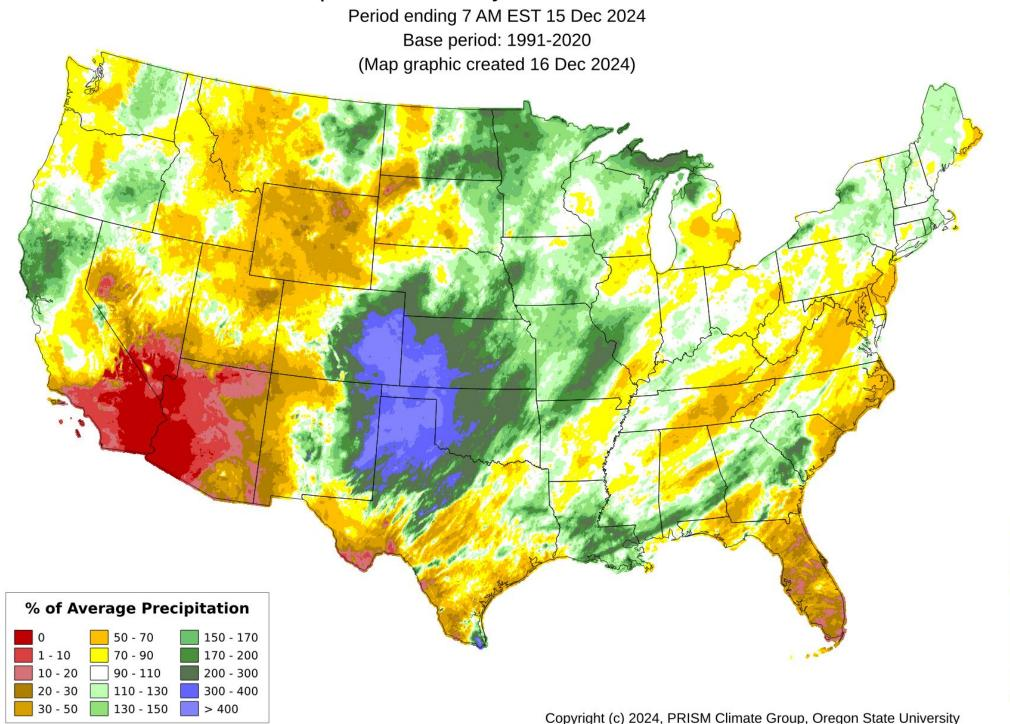
8:47 AM MST



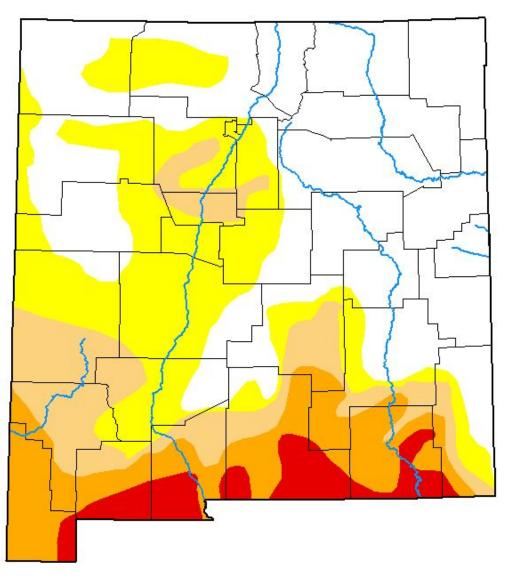


Drought Conditions

Total Precipitation Anomaly: Nov 2024 - 15 Dec 2024



U.S. Drought Monitor New Mexico



December 10, 2024

(Released Thursday, Dec. 12, 2024)
Valid 7 a.m. EST

Drought Conditions (Percent Area)

	None	D0-D4	D1-D4	D2-D4	D3-D4	D4
Current	46.49	53.51	29.05	16.25	5.19	0.00
Last Week 12-03-2024	46.49	53.51	29.05	16.25	5.19	0.00
3 Month's Ago 09-10-2024	22.80	77.20	38.63	17.54	2.65	0.00
Start of Calendar Year 01-02-2024	0.71	99.29	94.04	79.22	38.39	6.48
Start of Water Year 10-01-2024	28.35	71.65	34.73	17.54	2.80	0.00
One Year Ago 12-12-2023	0.39	99.61	96.83	85.41	43.00	6.48

Intensity:



The Drought Monitor focuses on broad-scale conditions.

Local conditions may vary. For more information on the

Drought Monitor, go to https://droughtmonitor.unl.edu/About.aspx

Author

Curtis Riganti National Drought Mitigation Center









droughtmonitor.unl.edu



Temperature and Precipitation Outlook

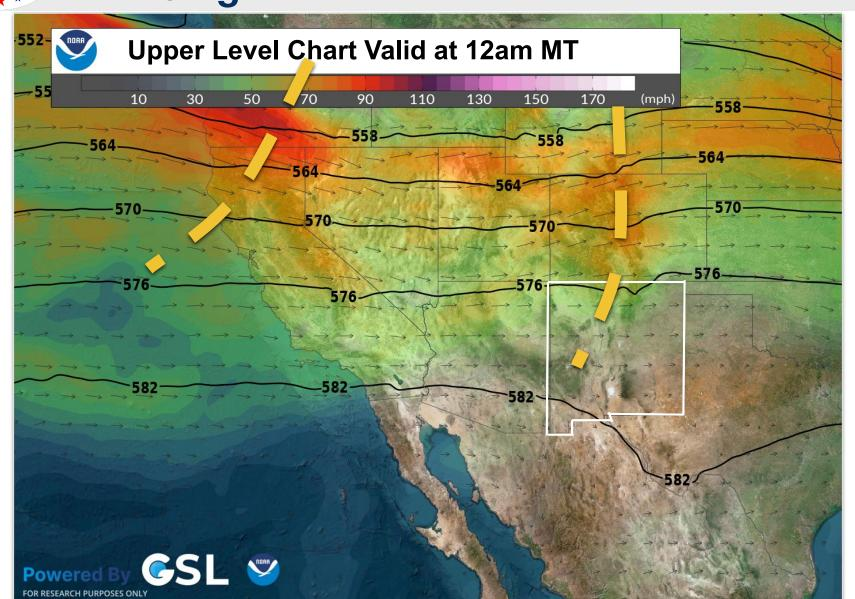
Maximum Temperature					Minimum Temperature									
	Mon	Tue	Wed	Thu	Fri	Sat	Sun	Tue	Wed	Thu	Fri	Sat	Sun	Mon
Location	12/16	12/17	12/18	12/19	12/20	12/21	12/22	12/17	12/18	12/19	12/20	12/21	12/22	12/23
Albuquerque	56	55	54	57	57	58	56	28	28	29	30	30	30	32
Santa Fe	53	54	51	55	54	56	54	23	21	24	24	26	25	27
Farmington	50	50	50	51	53	53	53	19	19	20	20	20	21	26
Gallup	57	57	55	57	59	60	57	13	14	16	13	14	15	20
Grants	58	58	52	58	59	59	58	13	16	18	16	17	19	20
Clayton	52	61	51	65	58	59	61	33	27	33	28	31	29	32
Raton	52	57	48	62	55	56	58	20	20	23	20	24	21	24
Las Vegas	56	59	49	62	56	56	56	27	24	28	26	28	27	27
Moriarty	58	58	51	58	56	57	58	16	19	18	18	20	21	22
Tucumcari	55	65	53	64	60	60	61	30	29	31	26	28	27	30
Clovis	57	65	55	65	58	61	60	29	33	32	32	32	32	34
Roswell	63	67	58	65	62	64	62	29	36	30	34	33	33	35
Socorro	58	61	58	61	62	63	61	26	30	28	31	30	31	32
Chama	47	48	48	54	54	54	48	17	17	20	18	22	20	19
Taos	50	51	48	54	54	55	50	14	15	17	15	18	17	19
Angel Fire	46	46	45	53	50	51	46	15	3	9	5	3	6	16
Los Alamos	49	50	46	53	52	53	50	31	28	30	30	31	31	32
Ruidoso	57	60	52	59	56	57	58	35	28	30	30	33	33	36
Quemado	60	59	58	60	62	61	58	20	20	22	21	23	23	24

- **High/Low Temps:** About 5-15 degrees above normal this week with a front for Wednesday
- Precipitation: No chances of precipitation

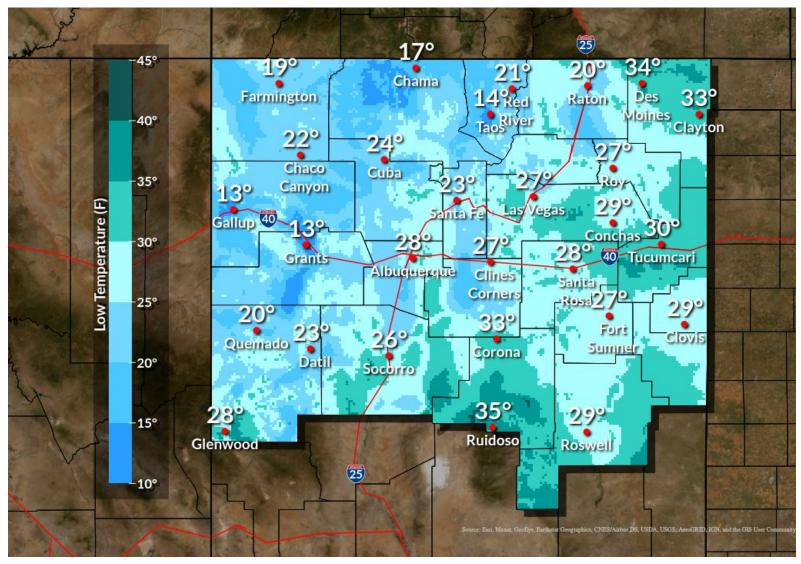




Tonight



Low Temperatures



Wind & Fire Weather	No significant impacts
Thunderstorms	No significant impacts
Hydrology	No significant impacts
Temperatures	No significant impacts
Winter Weather	No significant impacts
Additional Information	No significant impacts

Potential Impact Levels

No Impacts

Minor

Moderate

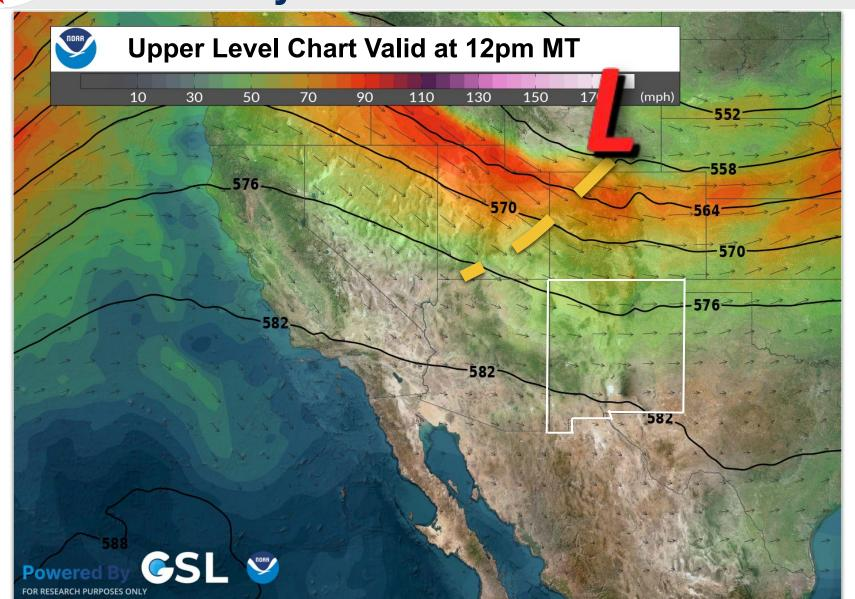
Major

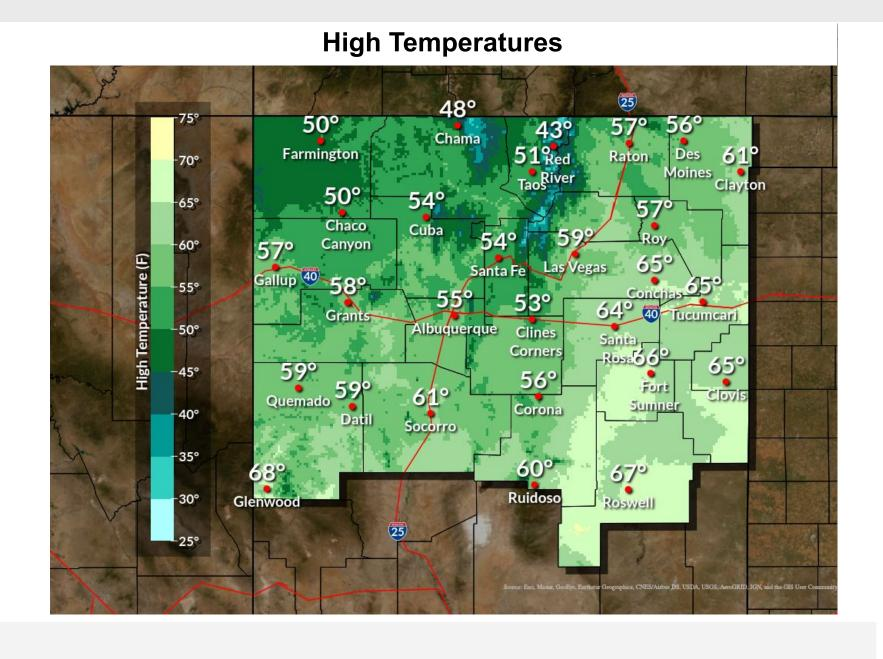
Extreme

National Weather Service Albuquerque, NM



Tuesday





Wind & Fire Weather	No significant impacts
Thunderstorms	No significant impacts
Hydrology	No significant impacts
Temperatures	No significant impacts
Winter Weather	No significant impacts
Additional Information	No significant impacts

Potential Impact Levels

No Impacts

Minor

Moderate

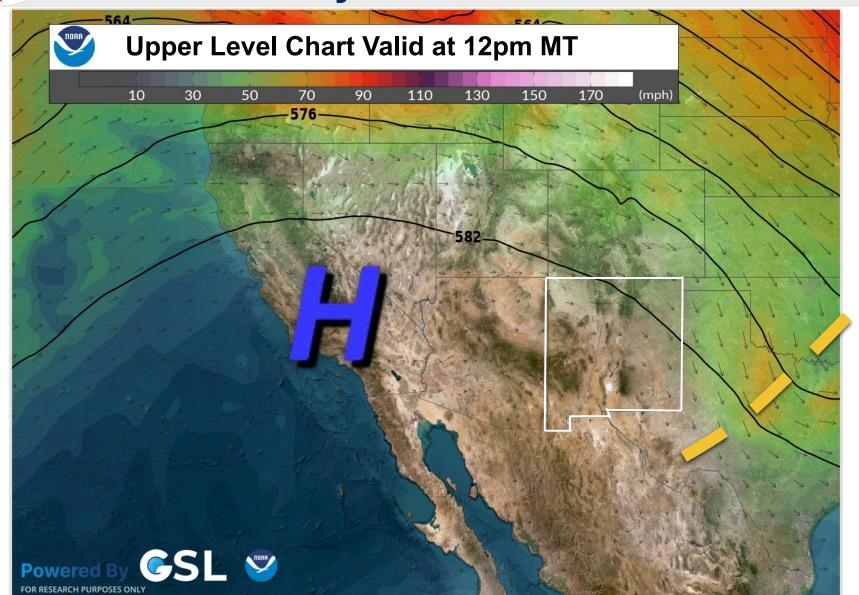
Major

Extreme

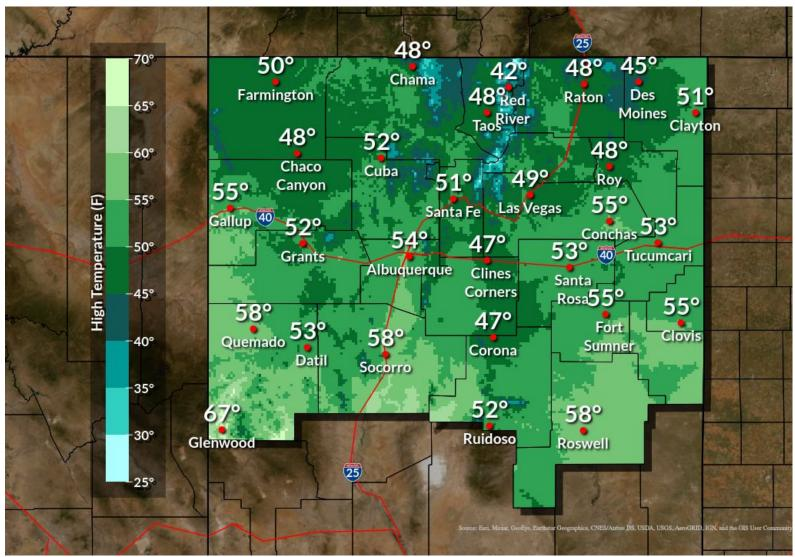
National Weather Service Albuquerque, NM



Wednesday



High Temperatures



Wind & Fire Weather	No significant impacts
Thunderstorms	No significant impacts
Hydrology	No significant impacts
Temperatures	No significant impacts
Winter Weather	No significant impacts
Additional Information	Cold front pushes through early Wednesday morning



Potential Impact Levels

No Impacts Minor

Mod

Moderate

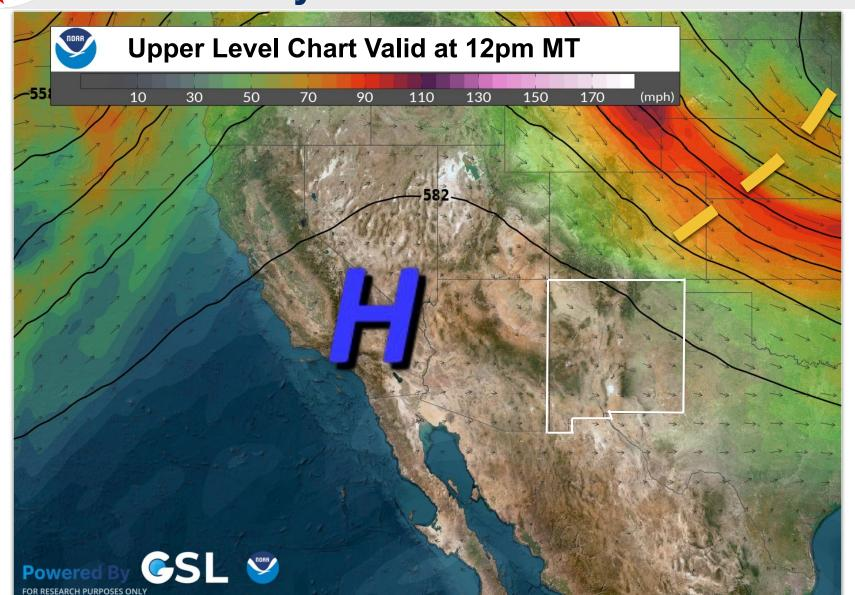
Major

Extreme

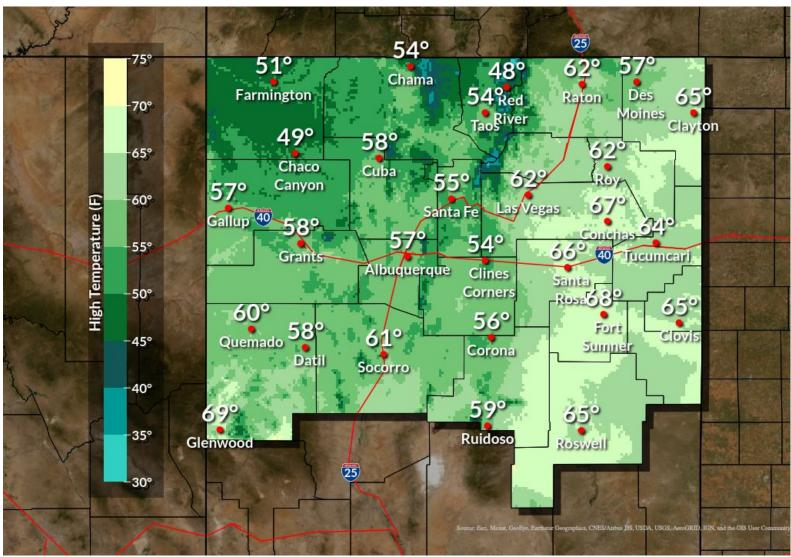
National Weather Service Albuquerque, NM



Thursday



High Temperatures



Wind & Fire Weather	No significant impacts
Thunderstorms	No significant impacts
Hydrology	No significant impacts
Temperatures	No significant impacts
Winter Weather	No significant impacts
Additional Information	No significant impacts

Potential Impact Levels

No Impacts

Minor

Moderate

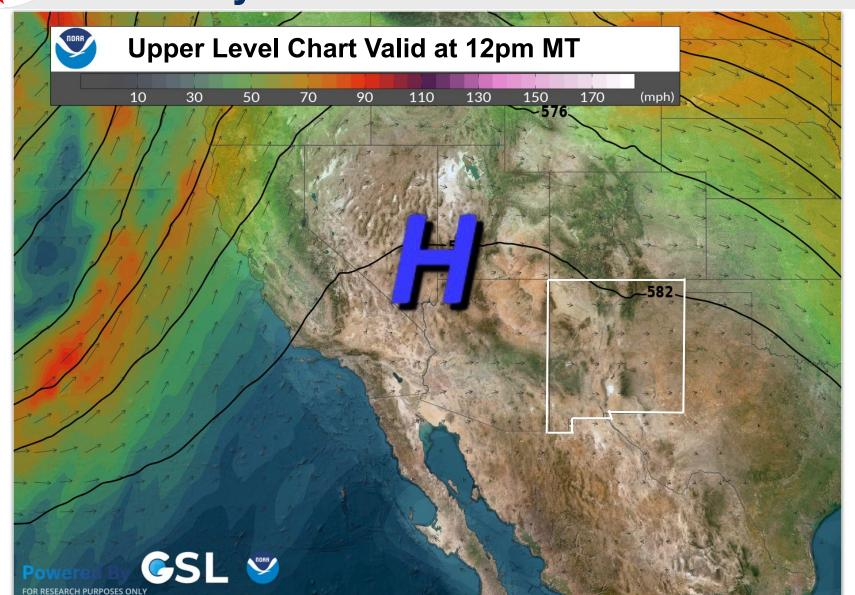
Major

Extreme

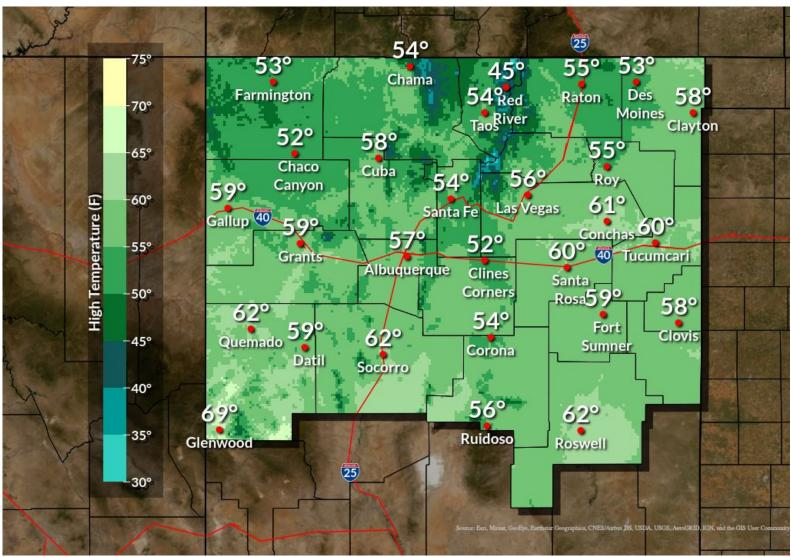
National Weather Service Albuquerque, NM



Friday



High Temperatures

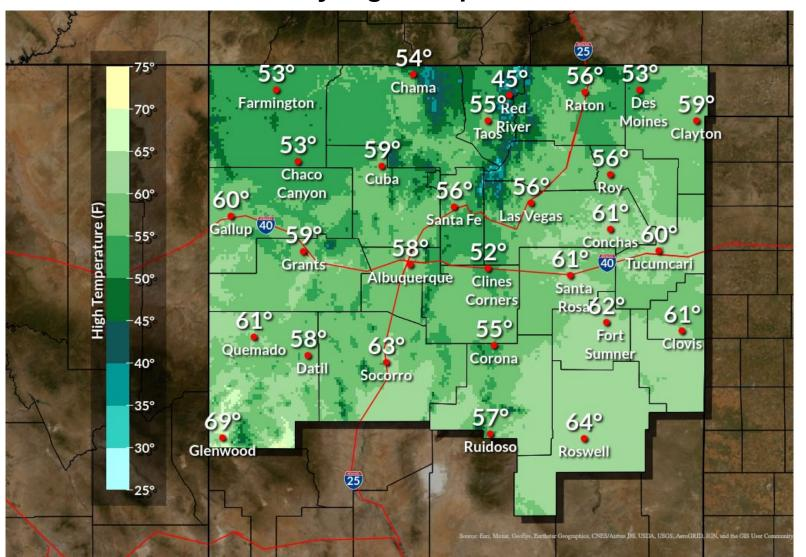


Wind & Fire Weather	No significant impacts
Thunderstorms	No significant impacts
Hydrology	No significant impacts
Temperatures	No significant impacts
Winter Weather	No significant impacts
Additional Information	No significant impacts

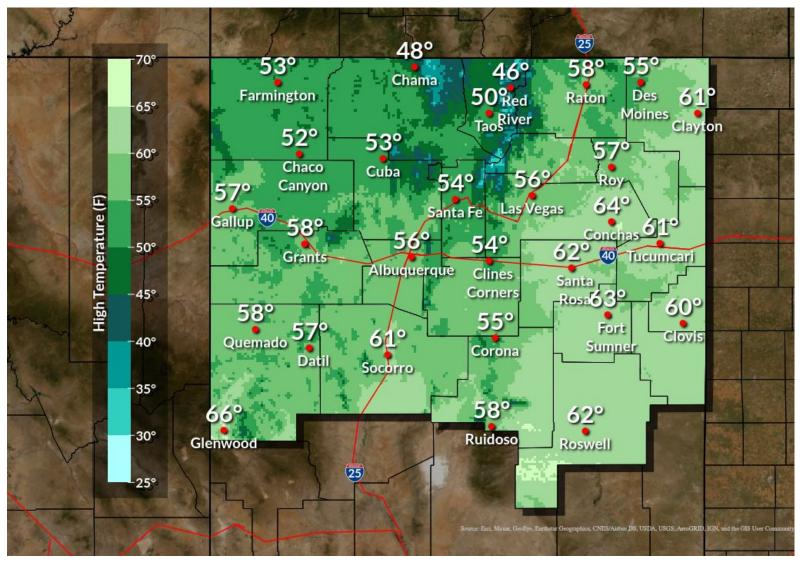


Weekend: Winter Solstice, Saturday, December 21st, 2:20 am MST

Saturday High Temperatures



Sunday High Temperatures



No significant impacts
No significant impacts



Weather Overview

Updated: December 16, 2024

Monday, Dec 16 Wednesday, Dec 18 Thursday, Dec 19 Friday, Dec 20 Saturday, Dec 21 Tuesday, Dec 17 <u>= 37993</u>y No impacts No impacts No Impacts No impacts No Impacts No Impacts

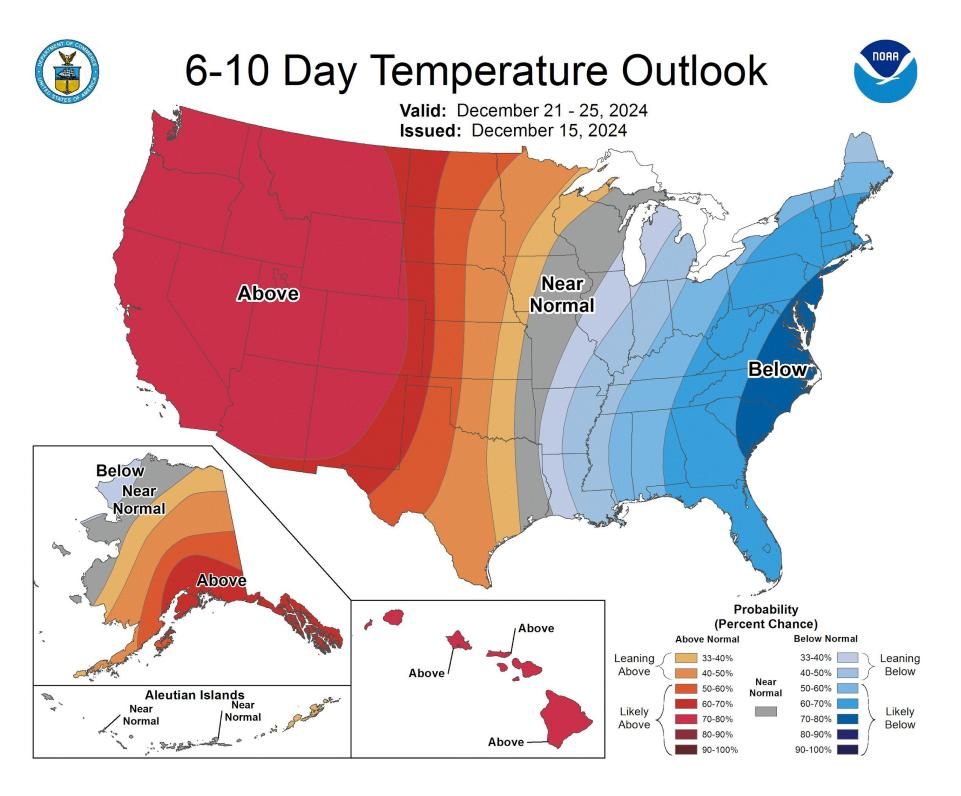
This product is for situational awareness and intended to be used alongside more detailed products at http://weather.gov/abq

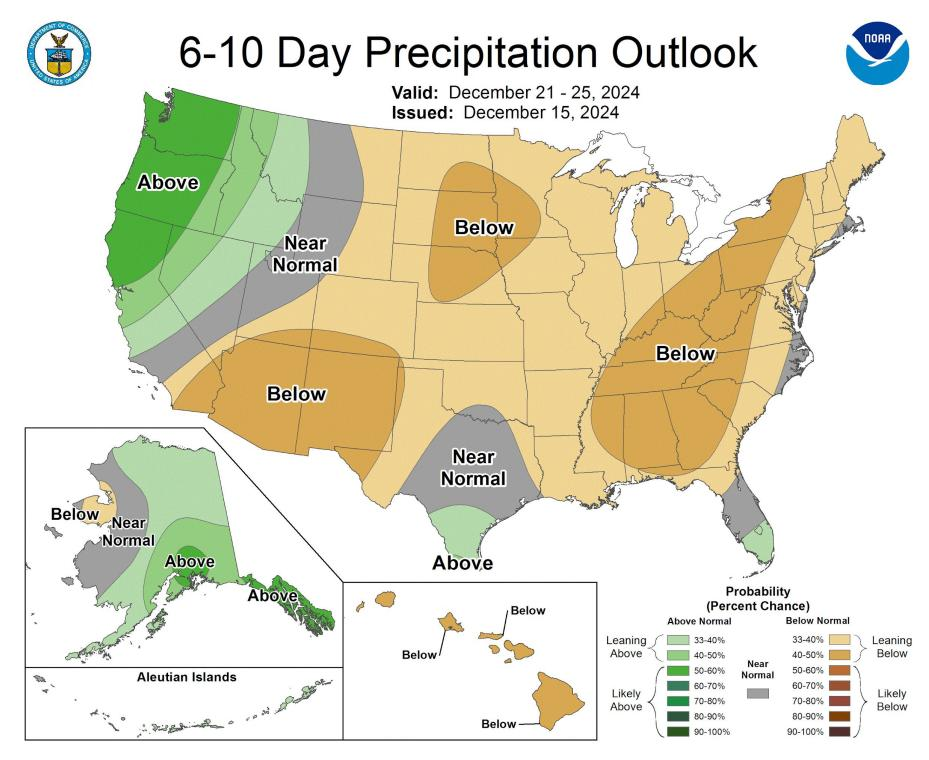


Major



Extended Outlook from Climate Prediction Center









Contact and Next Briefing Information

For Central and Northern New Mexico

