

NWS Paducah Weekly Partner Call

Monday, December 16th, 2024 - 11 AM CST

Welcome!

Christine Wielgos
WCM
christine.wielgos@noaa.gov



https://www.weather.gov/media/pah/WeeklyPartnerBriefing.pdf



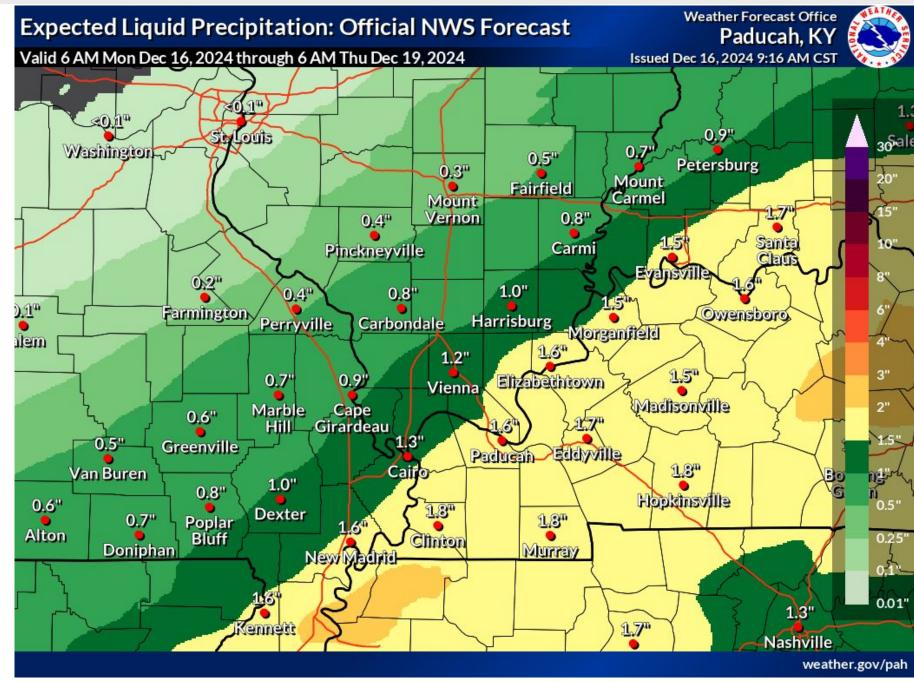


Key Messages for This Week

Valid Monday, December 16 to Monday, December 23, 2024.

Key Messages

- Widespread showers and thunderstorms forecast through this afternoon. Locally heavy rain is possible with minor flooding issues.
- Dry and cooler on Tuesday.
- Another round of light to moderate rain is forecast Tuesday night through Wednesday afternoon.
- Rainfall amount will range from 0.10-0.25" to 1.00 to 1.25" from northwest to southeast, respectively from today through Wednesday.
- Turning much colder and drier for the end of the week into next weekend.





Weekly Planner

High and Low Temperature, Precipitation Chances, and Weather Type Shown Below

Highs

Lows

Weather & Precipitation Chances

9	12/16 12/17 12/18 12/19 12/20			12/16 12/17 12/18 12/19 12/20				Mon	Tue		Wed		Thu		Fri		Sat		Sun				
0	Mon	Tue	Wed	Thu	Fri	Mon	Tue	Wed	Thu	Fri	12pm	12am	12pm	12am	12pm		12pm		12pm		12pm	100000000000000000000000000000000000000	12pm
Cape Girardeau	64	55	52	45	39	43	34	37	30	29	△ 40%		△ 65%	△ 80%									
Carbondale	65	55	50	44	39	42	33	35	26	29	△ 40%		△ 70%	△ 80%									
Evansville	63	53	51	42	39	46	36	37	28	30	△ 80%		△ 35%	△ 80%	△ 15%								
Harrisburg	63	54	50	43	37	44	36	35	26	28	△ 40%		△ 55%	△ 80%									
Henderson	62	52	50	42	38	45	36	38	28	30	△ 80%		△ 35%	-	△ 15%								
Hopkinsville	62	57	54	46	42	50	38	39	30	29	85%		△ 40%										
Madisonville	62	55	54	44	39	46	37	38	28	29	95%		△ 35%		△ 25%								
Marion	64	55	50	44	38	44	35	35	26	28	△ 40%		△ 65%										
Mount Carmel	62	52	49	41	37	42	35	34	27	29	△ 65%		△ 40%		△ 15%								
Mount Vernon	63	53	48	42	36	39	32	32	25	27	△ 20%		△ 60%										
Murray	63	57	57	47	41	50	40	39	31	29	95%		△ 50%	The second second	△ 25%								
New Madrid	63	55	53	46	41	46	38	39	30	30	90%			²⁰ 80%									
Owensboro	62	54	53	44	39	46	36	38	29	30	△ 90%		△ 30%	△ 80%									
Paducah	65	57	55	47	41	46	36	37	28	28	90%		△ 50%	△ 80%									
Poplar Bluff	66	55	55	47	42	46	38	37	28	29	△ 40%		The second second	75%									



- Thunderstorms + - Snow +

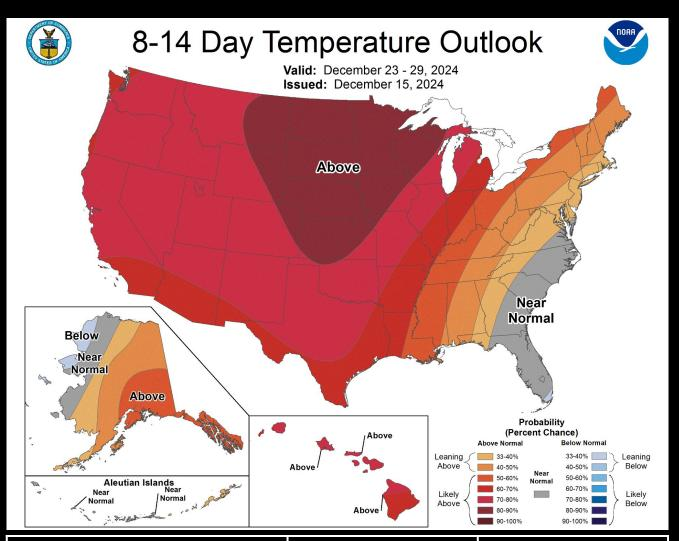
- Rain +



Temperature & Precipitation Outlook

December 16, 2024 11:00 AM

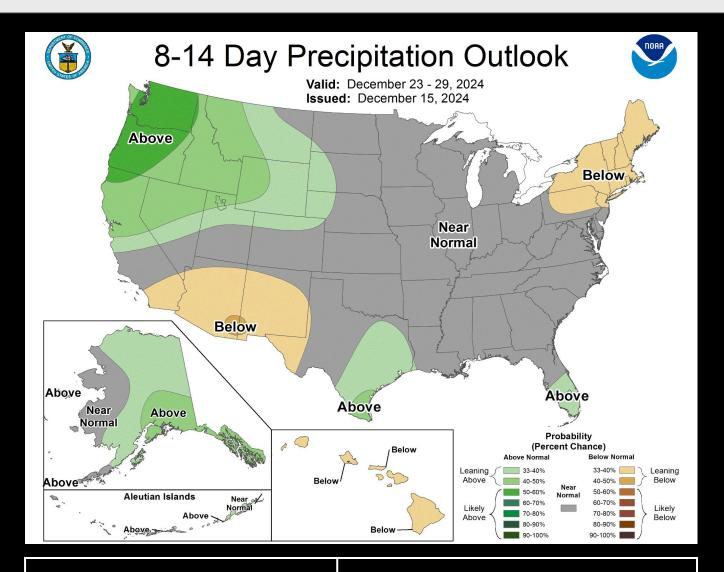
Valid December 23 to December 30, 2024



Forecast
Odds strongly favor
above normal
temperatures

Normal Highs
Lower to
Middle 40s

Normal Lows
Upper 20s to
Lower 30s



Forecast
Odds favor near normal
precipitation

Normal Precipitation
Around 1.00"





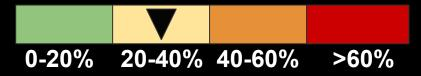
Temperature, Snowfall, & Travel Information

Valid December 23 to December 30, 2024

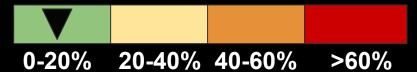
Temperature Probabilities



Highs Below 40°F



Highs Below 32°F



Highs Below 20°F

0.200/	20-40%	40 G09/	>600/

Weather Threats Probability Category Snow Very Low Mixed Precipitation Very Low Freezing Rain Very Low Flash Freeze Very Low Winds Over 30 MPH Very Low

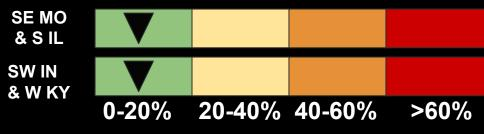
Travel Impacts							
	Probability Category						
Minor (Inconvenient)	Very Low						
Moderate (Disruptive)	Very Low						
Major (Very Disruptive)	Very Low						

Snow and Ice Probabilities

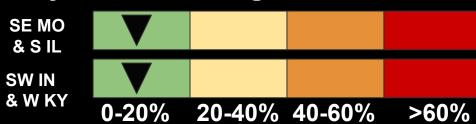




Any Accumulating Freezing Rain



Any Accumulating Sleet or Mix





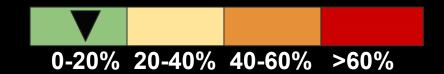




Valid December 23 to December 30, 2024

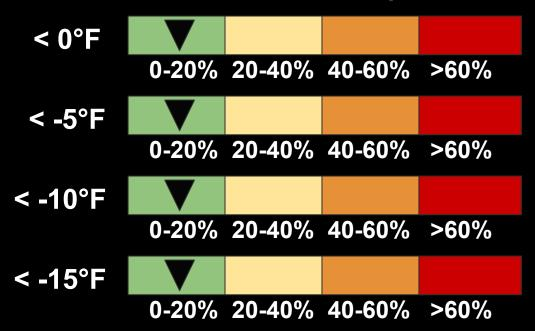
Extreme Cold

The probability of experiencing temperatures cold enough to rank in the top 10% for this time of year



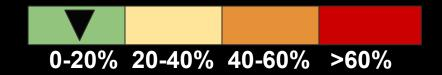
Lowest Wind Chill

Combines the effects of temperature and wind



Heavy Wintry Precipitation

The probability of receiving snow, sleet, or ice accumulations that rank in the top 10% for this time of year



Timeframe

None

Location

None

Details/Precipitation Type

None

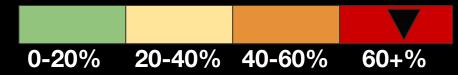


Rainfall and Thunderstorm Probabilities 11:00 AM

Valid December 23 to December 30, 2024

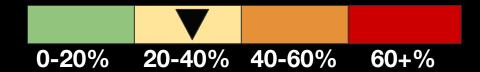
Rainfall Probabilities

Any Rainfall

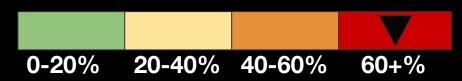


Thunderstorms

Probability for Thunderstorms

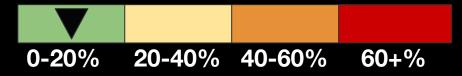


At least 1"



Extreme Rainfall Risk

(At Least 2" of Rain + Ranking in Top 10% For This Period)



Probability Category Severe Potential?



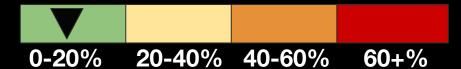


Fire Weather & River Flooding Concerns

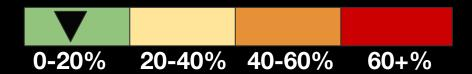
Valid December 2 to December 8, 2024

Fire Weather Probabilities

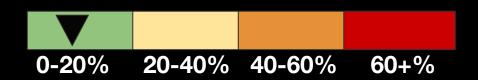
Relative Humidity Values Below 25%



Potential for Rapid Drying of Fuels

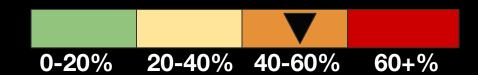


Potential for Elevated/Critical Conditions

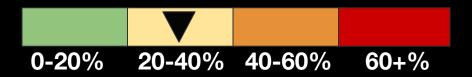


River Flooding Probabilities

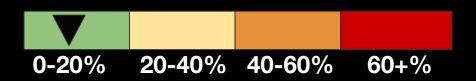
Rivers Reaching Bankfull (Action Stage)



Rivers Reaching Minor Flood Stage



Rivers Reaching Moderate or Higher Stage





Reminders and Notes

Spotter Training Webinars/Classes

- Severe Weather Spotter Training Classes
 - Several classes have been scheduled. More on the way! EMs - email Christine to schedule a class.
 - Webinars scheduled for Jan, Feb, Mar.
- Registration Link for all classes:
 - https://www.weather.gov/pah/spottertraining

Severe Weather Workshop

Paducah, KY: March 25, 2025 9 AM - 12 PM CST

Tri-State Tornado 100th Anniversary Event

- March 15, 2025, in Murphysboro, IL
 - Registration Link:
 - https://www.weather.gov/pah/Tri-StateTornadoEvent

DSS Events/Weather Support

 Please send in your requests for weather support through either our online form or by contacting Christine.





NWS Paducah Weekly Partner Call

Next Weekly Partner Call: Monday, December 23rd.

Have a great week!!!



https://www.weather.gov/media/pah/WeeklyPartnerBriefing.pdf