

6312 NW 18th Drive Suite 100 Gainesville, FL 32653

352.378.0332 PHONE 352.378.0354 FAX

www.TRCsolutions.com

September 2, 2015

Ms. Lori Simmons Arkansas Department of Health 4815 West Markham Street Little Rock, Arkansas 72205 Via email Lori.Simmons@arkansas.gov

Re: Georgia-Pacific, Crossett Mill - Biweekly Air Monitoring Report for Hydrogen Sulfide

Dear Ms. Simmons,

Following is the biweekly data summary for the Georgia-Pacific (GP) hydrogen sulfide (H₂S) and meteorological monitoring program, at the GP Crossett mill, covering the calendar period of August 12th through 25th.

Summary of Results

Included in this report are three plots presenting H_2S concentrations calculated with varied rolling average periods (30-minute, 8-hour, and 24-hour). Also included in this report is a summary of results from the daily 1-point QC checks performed during this biweekly period. The QAPP establishes goals for precision and bias as a coefficient of variation (CV) <10% and \pm 10%, respectively. Precision and bias are calculated in accordance with 40 CFR Part 58 Appendix A, Section 4.1.

Fourteen-day time series plots for all recorded meteorological (met) parameters are presented in the final table. All met parameters have 100% data capture for this report period.

There was a single occurrence of data loss during this two week period, in addition to those resulting from automated daily 1-point QC and weekly calibration checks. There was a brief power outage on August 25th, resulting in a period of data loss of approximately 40 minutes. Results for all available automated daily 1-point QC checks fall within the acceptable range, indicating the H₂S monitor was operating in accordance with the QAPP.

Please feel free to contact me if you have any questions or need any additional data.

Sincerely,





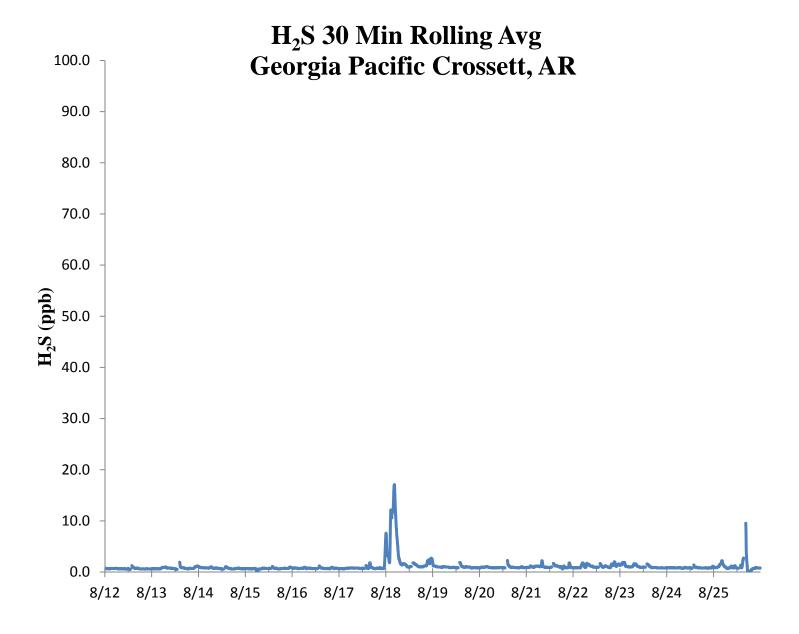
Jonathan Bowser Manager, Air Quality and Meteorological Monitoring

Air Measurements – Gainesville Office 6312 NW 18th Drive, Suite 100 Gainesville, Florida 32653 (352) 260-1162

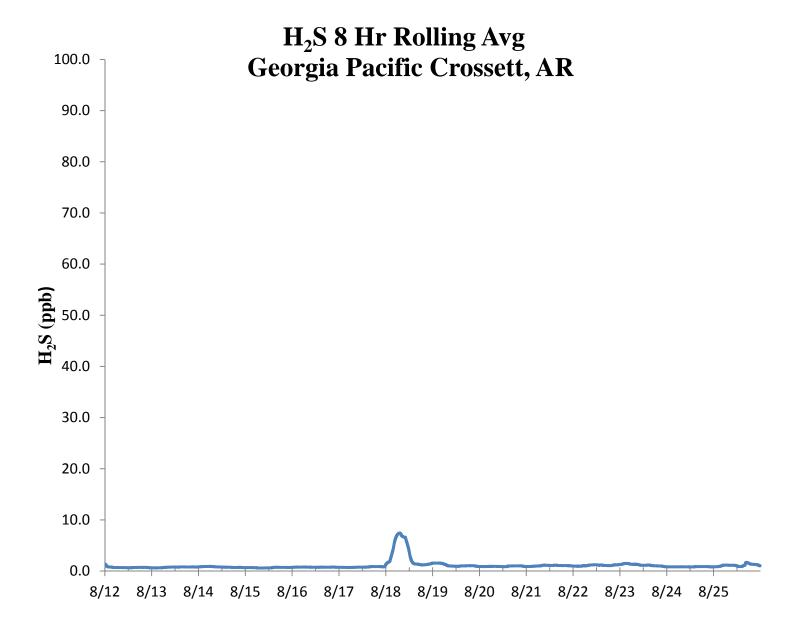
Email: jbowser@trcsolutions.com

CC: Becky Keough, ADEQ Director via email: keogh@adeq.state.ar.us Kara Allen, Environmental Engineer, USEPA Region 6 via email <u>Allen.Kara@epa.gov</u>

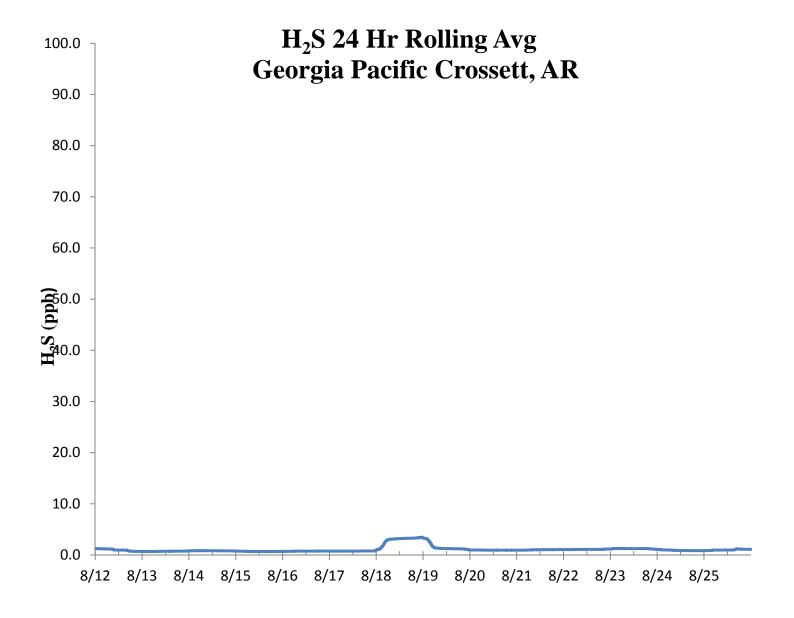














					H_2S	Asses	ssment	t				
GP - Crossett, AR			Constituent type: H ₂ S						CV _{ub} (%)		Bias (%)	
Date	Meas Val (Y)	Audit Val (X)		25th Percentile	d²	d	d ²					
8/12/2015 13:00	70.8	70.0	1.1	0.714	1.306	1.143	1.306					
8/13/2015 13:00	70.4	70.0	0.6	75th Percentile	0.327	0.571	0.327	n	S _d	S _{d2}	∑ d	"AB" (Eqn 4)
8/14/2015 13:00	71.7	70.0	2.4	2.393	5.898	2.429	5.898	14	1.005	2.466	23.143	1.653
8/15/2015 13:00	71.6	70.0	2.3		5.224	2.286	5.224	n-1	∑d	$\sum d^2$	$\sum d ^2$	"AS" (Eqn 5)
8/16/2015 13:00	70.4	70.0	0.6		0.327	0.571	0.327	13	21.714	46.816	46.816	0.811
8/17/2015 13:00	70.3	70.0	0.4		0.184	0.429	0.184					
8/18/2015 13:00	71.4	70.0	2.0		4.000	2.000	4.000				Bias (%) (Eqn 3)	Both Signs Positive
8/19/2015 13:00	71.8	70.0	2.6		6.612	2.571	6.612				2.04	TRUE
8/20/2015 13:00	71.7	70.0	2.4		5.898	2.429	5.898		CV (%) (Eqn 2)		Signed Bias (%)	Both Signs Negative
8/21/2015 13:00	71.6	70.0	2.3		5.224	2.286	5.224		1.37		+2.04	FALSE
8/22/2015 13:00	71.7	70.0	2.4		5.898	2.429	5.898					
8/23/2015 13:00	71.1	70.0	1.6		2.469	1.571	2.469		Upper Probabil	ity Limit	Lower Probabilit	y Limit
8/24/2015 13:00	71.2	70.0	1.7		2.939	1.714	2.939		3.52		-0.42	
8/25/2015 13:00	69.5	70.0	-0.7		0.510	0.714	0.510					
						15.0 -7 10.0 -7 5.0 -7 -5.0 -7 -10.0 -7 -15.0 -7		•	Percent Di	1 1		



