

Agricultural Marketing Service Livestock, Poultry, and Grain Market News

Thu Jan 9, 2025

Email us with accessibility issues with this report.

Report For: 12/30/2024 - 1/3/2025

Special Note: ** There will be no import livestock data until further notice due to New World Screwworm in Mexico.** First report of

2025

			al Crossings		
IMPORTS					
		Current Week (12/30/2024)	Previous Week (12/23/2024)	Current YTD 2024	Previous YTD 2023
Mexico to U.S.		0	0	1,242,833	1,247,833
	Feeder Cattle	0	0	1,229,957	1,234,525
	Cattle Other	0	0	8,478	8,705
	Horses	0	0	4,398	4,603
Total		0	0	1,242,833	1,247,833
EXPORTS					
		Current Week (12/30/2024)	Previous Week (12/23/2024)	Current YTD 2024	Previous YTD 2023
U.S. to Mexico		467	398	80,199	66,882
	Beef Cattle	77	25	12,388	30,262
	Dairy Cattle	0	38	1,959	4,224
	Exotics	0	0	517	179
	Goats	0	0	0	16
	Hogs	137	0	43,035	6,237
	Horses	253	335	22,300	23,551
	Sheep	0	0	0	2,413
Canada to Mexi	ico	51	0	4,865	1,780
	Beef Cattle	0	0	84	6
	Dairy Cattle	0	0	0	210
	Hogs	51	0	4,781	1,564
Total :		518	398	85,064	68,662

ARIZONA

Class Crossing Point Current Week Previous Week Current YTD Previous YTD

Source: USDA AMS Livestock, Poultry & Grain Market News

Las Cruces, NM | (575) 373-5791

www.ams.usda.gov/lpgmn

https://mymarketnews.ams.usda.gov/ https://mymarketnews.ams.usda.gov/viewReport/3629

Page 1 of 9



Agricultural Marketing Service Livestock, Poultry, and Grain Market News

	Email us with	accessibility i	ssues with	this report.
--	---------------	-----------------	------------	--------------

	Heifers (Spayed)		0	0	121,765	68,575
		Douglas	0	0	77,329	47,232
		Nogales	0	0	44,436	21,343
	Steers		0	0	235,425	269,639
		Douglas	0	0	119,138	134,768
		Nogales	0	0	116,287	134,871
Total:		,	0	0	357,190	338,214
NEW MEXICO						
	<u>Class</u>	Crossing Point	Current Week	Previous Week	Current YTD	<u>Previous YTD</u>
	Heifers (Spayed)		0	0	260,274	230,094
		Columbus	0	0	57,272	46,768
		Santa Teresa	0	0	203,002	183,326
	Steers		0	0	370,024	430,295
		Columbus	0	0	80,132	85,385
		Santa Teresa	0	0	289,892	344,910
Total:			0	0	630,298	660,389
TEXAS						
	<u>Class</u>	Crossing Point	Current Week	Previous Week	Current YTD	<u>Previous YTD</u>
	Heifers (Spayed)		0	0	81,749	56,215
	Heifers (Spayed)	Colombia Bridge	0 0	0 0	81,749 0	56,215 6,206
	Heifers (Spayed)	Colombia Bridge Del Rio				
	Heifers (Spayed)	_	0	0	0	6,206
	Heifers (Spayed)	Del Rio	0	0	0 6,526	6,206 4,841
	Heifers (Spayed)	Del Rio Eagle Pass	0 0 0	0 0 0	0 6,526 6,224	6,206 4,841 8,567
	Heifers (Spayed)	Del Rio Eagle Pass Laredo	0 0 0	0 0 0 0	0 6,526 6,224 8,982	6,206 4,841 8,567 2,416
	Heifers (Spayed) Steers	Del Rio Eagle Pass Laredo Pharr/Hidalgo	0 0 0 0	0 0 0 0	0 6,526 6,224 8,982 11,380	6,206 4,841 8,567 2,416 7,466
		Del Rio Eagle Pass Laredo Pharr/Hidalgo	0 0 0 0 0	0 0 0 0 0	0 6,526 6,224 8,982 11,380 48,637	6,206 4,841 8,567 2,416 7,466 26,719
		Del Rio Eagle Pass Laredo Pharr/Hidalgo Presidio	0 0 0 0 0	0 0 0 0 0	0 6,526 6,224 8,982 11,380 48,637 160,720	6,206 4,841 8,567 2,416 7,466 26,719 179,707
		Del Rio Eagle Pass Laredo Pharr/Hidalgo Presidio Colombia Bridge	0 0 0 0 0 0	0 0 0 0 0 0 0	0 6,526 6,224 8,982 11,380 48,637 160,720 0	6,206 4,841 8,567 2,416 7,466 26,719 179,707 29,056
		Del Rio Eagle Pass Laredo Pharr/Hidalgo Presidio Colombia Bridge Del Rio	0 0 0 0 0 0 0	0 0 0 0 0 0 0	0 6,526 6,224 8,982 11,380 48,637 160,720 0 20,032	6,206 4,841 8,567 2,416 7,466 26,719 179,707 29,056 15,791
		Del Rio Eagle Pass Laredo Pharr/Hidalgo Presidio Colombia Bridge Del Rio Eagle Pass	0 0 0 0 0 0 0	0 0 0 0 0 0 0	0 6,526 6,224 8,982 11,380 48,637 160,720 0 20,032 13,996	6,206 4,841 8,567 2,416 7,466 26,719 179,707 29,056 15,791 22,053
		Del Rio Eagle Pass Laredo Pharr/Hidalgo Presidio Colombia Bridge Del Rio Eagle Pass Laredo	0 0 0 0 0 0 0 0	0 0 0 0 0 0 0 0	0 6,526 6,224 8,982 11,380 48,637 160,720 0 20,032 13,996 21,740	6,206 4,841 8,567 2,416 7,466 26,719 179,707 29,056 15,791 22,053 11,068

USDA AMS Livestock, Poultry & Grain Market News

Las Cruces, NM | (575) 373-5791

www.ams.usda.gov/lpgmn

Source:

https://mymarketnews.ams.usda.gov/ | https://mymarketnews.ams.usda.gov/viewReport/3629

Page 2 of 9

Thu Jan 9, 2025



Agricultural Marketing Service Livestock, Poultry, and Grain Market News

Thu Jan 9, 2025

Email us with accessibility issues with this report.

		Cattle	Other			
NEW MEXICO						
	<u>Class</u>	Crossing Point	Current Week	Previous Week	Current YTD	Previous YTD
	Breeding Females		0	0	748	0
		Santa Teresa	0	0	748	0
	Roping Stock		0	0	6,754	8,195
		Columbus	0	0	3,123	2,542
		Santa Teresa	0	0	3,631	5,653
Total:			0	0	7,502	8,195
TEXAS						
	<u>Class</u>	Crossing Point	Current Week	<u>Previous Week</u>	Current YTD	Previous YTD
	Breeding Females		0	0	11	0
		Del Rio	0	0	11	0
	Breeding Males		0	0	4	0
		Del Rio	0	0	4	0
	Roping Stock		0	0	961	510
		Presidio	0	0	961	510
Total:			0	0	976	510
		Но	rses			
ARIZONA						
	<u>Class</u>	Crossing Point	Current Week	Previous Week	Current YTD	Previous YTD
	Breeding Males		0	0	5	0
		Douglas	0	0	5	0
	Miscellaneous		0	0	293	321
		Douglas	0	0	186	225
		Nogales	0	0	107	83
		San Luis	0	0	0	13
Total:			0	0	298	321
NEW MEXICO						
	<u>Class</u>	Crossing Point	Current Week	<u>Previous Week</u>	Current YTD	Previous YTD
	Breeding Females		0	0	26	0
		Santa Teresa	0	0	26	0
	Miscellaneous		0	0	2,413	2,031

Source: USDA AMS Livestock, Poultry & Grain Market News

Las Cruces, NM | (575) 373-5791

www.ams.usda.gov/lpgmn

https://mymarketnews.ams.usda.gov/ | https://mymarketnews.ams.usda.gov/viewReport/3629

Page 3 of 9



Agricultural Marketing Service Livestock, Poultry, and Grain Market News

Thu Jan 9, 2025

Email us with accessibility issues with this report.

		Columbus	0	0	761	326
		Santa Teresa	0	0	1,652	1,705
Total:			0	0	2,439	2,031
TEXAS						
	<u>Class</u>	Crossing Point	Current Week	Previous Week	Current YTD	<u>Previous YTD</u>
	Breeding Females		0	0	15	0
		Houston	0	0	15	0
	Breeding Males		0	0	5	0
		Houston	0	0	5	0
	Geldings		0	0	4	0
		Houston	0	0	4	0
	Miscellaneous		0	0	1,637	2,251
		Colombia Bridge	0	0	17	74
		Del Rio	0	0	1,463	1,897
		Eagle Pass	0	0	18	0
		Laredo	0	0	122	183
		Pharr/Hidalgo	0	0	17	97
Total:			0	0	1,661	2,251

		Beef Cattle			
ARIZONA					
	<u>Class</u>	Current Week	<u>Previous Week</u>	Current YTD	Previous YTD
	Breeding Females	0	0	494	0
	Breeding Males	23	0	24	0
	Slaughter	0	0	4,776	4,372
Total:		23	0	5,294	4,372
NEW MEXICO					
	<u>Class</u>	Current Week	<u>Previous Week</u>	Current YTD	Previous YTD
	Breeding Females	51	9	162	157
	Breeding Males	3	16	449	256
	Slaughter	0	0	118	72
Total:	,	54	25	729	485

Source: USDA AMS Livestock, Poultry & Grain Market News

Las Cruces, NM | (575) 373-5791

www.ams.usda.gov/lpgmn

https://mymarketnews.ams.usda.gov/ | https://mymarketnews.ams.usda.gov/viewReport/3629

Page 4 of 9



Agricultural Marketing Service Livestock, Poultry, and Grain Market News

Thu Jan 9, 2025

Email us with accessibility issues with this report.

	<u>Class</u>	<u>Current Week</u>	<u>Previous Week</u>	Current YTD	<u>Previous YTD</u>
	Breeding Females	0	0	1,434	1,239
	Breeding Males	0	0	2,092	2,450
	Slaughter	0	0	2,839	21,716
Total:		0	0	6,365	25,405
		Dairy Cattle			
NEW MEXICO		•			
	<u>Class</u>	Current Week	Previous Week	Current YTD	<u>Previous YTD</u>
	Breeding Females	0	38	806	2,314
Total:		0	38	806	2,314
TEXAS					
	<u>Class</u>	Current Week	<u>Previous Week</u>	Current YTD	<u>Previous YTD</u>
	Breeding Females	0	0	1,125	1,894
	Breeding Males	0	0	28	16
Total:		0	0	1,153	1,910
		Exotics			
TEXAS					
	<u>Class</u>	Current Week	<u>Previous Week</u>	Current YTD	<u>Previous YTD</u>
	Exotics	0	0	517	179
Total:		0	0	517	179
		Goats			
TEXAS					
	<u>Class</u>	Current Week	<u>Previous Week</u>	Current YTD	<u>Previous YTD</u>
	Spanish	0	0	0	16
Total:		0	0	0	16
		Hogs			
ARIZONA					
	<u>Class</u>	Current Week	Previous Week	Current YTD	<u>Previous YTD</u>
	Breeding Females	0	0	38,160	0
	Breeding Males	137	0	426	0
Total:		137	0	38,586	0

Source: USDA AMS Livestock, Poultry & Grain Market News

Las Cruces, NM | (575) 373-5791

www.ams.usda.gov/lpgmn

https://mymarketnews.ams.usda.gov/ | https://mymarketnews.ams.usda.gov/viewReport/3629

Page 5 of 9



Agricultural Marketing Service Livestock, Poultry, and Grain Market News

Email us with accessibility issues with this report.

Thu Jan 9, 2025

TEXAS					
	<u>Class</u>	Current Week	Previous Week	Current YTD	Previous YTD
	Breeding Females	0	0	3,482	4,969
	Breeding Males	0	0	967	1,268
Total:	,	0	0	4,449	6,237
		Horses			
ARIZONA		погзез			
AMZONA	<u>Class</u>	Current Week	<u>Previous Week</u>	Current YTD	Previous YTD
				20	26
	Breeding Females Breeding Males	0 40	0 0	268	26 41
	Burro/Mule/Pony	0	0	0	2
	Geldings	0	0	8	9
	Slaughter	0	0	0	76
 Total:		40	0	296	154
NEW MEXICO					
MENT MEXICO	<u>Class</u>	Current Week	<u>Previous Week</u>	Current YTD	Previous YTD
	Breeding Females	0	0	71	284
	Breeding Males	0	0	109	139
	Geldings	0	0	5	116
	Slaughter	55	123	3,538	4,291
Total:		55	123	3,723	4,830
TEXAS					
	<u>Class</u>	Current Week	Previous Week	Current YTD	Previous YTD
	Breeding Females	1	43	2,079	2,243
	Breeding Males	4	11	2,047	1,730
	Burro/Mule/Pony	0	0	14	12
	Geldings	3	8	471	707
	Slaughter	150	150	13,670	13,875
Total:		158	212	18,281	18,567
		Sheep			
TEXAS					

USDA AMS Livestock, Poultry & Grain Market News

Las Cruces, NM | (575) 373-5791

www.ams.usda.gov/lpgmn

Source:

https://mymarketnews.ams.usda.gov/ | https://mymarketnews.ams.usda.gov/viewReport/3629

Page 6 of 9



Agricultural Marketing Service Livestock, Poultry, and Grain Market News

Thu Jan 9, 2025

Email us with accessibility issues with this report.

	Slaughter Ewes	0	0	0	2,413
Total:		0	0	0	2,413

EXPORTS - Canada to	o Mexico				
		Beef Cattle			
ARIZONA					
	<u>Class</u>	Current Week	<u>Previous Week</u>	Current YTD	<u>Previous YTD</u>
	Slaughter	0	0	84	0
Total:		0	0	84	0
NEW MEXICO					
	<u>Class</u>	Current Week	<u>Previous Week</u>	Current YTD	<u>Previous YTD</u>
	Breeding Females	0	0	0	6
Total:		0	0	0	6
		Dairy Cattle			
NEW MEXICO					
	<u>Class</u>	Current Week	<u>Previous Week</u>	Current YTD	<u>Previous YTD</u>
	Breeding Females	0	0	0	210
Total:		0	0	0	210
		Цодс.			
ARIZONA		Hogs			
ANIZONA	<u>Class</u>	Current Week	Previous Week	Current YTD	Previous YTD
	Breeding Females	0	0	1,712	0
	Breeding Males	51	0	157	72
Total:		51	0	1,869	72
TEXAS					
	<u>Class</u>	Current Week	<u>Previous Week</u>	Current YTD	<u>Previous YTD</u>
	Breeding Females	0	0	2,256	1,035
	Breeding Males	0	0	656	457
Total:		0	0	2,912	1,492

Current Year to Date Breakdown

Source:

USDA AMS Livestock, Poultry & Grain Market News

Las Cruces, NM | (575) 373-5791

www.ams.usda.gov/lpgmn

https://mymarketnews.ams.usda.gov/ https://mymarketnews.ams.usda.gov/viewReport/3629

Page 7 of 9

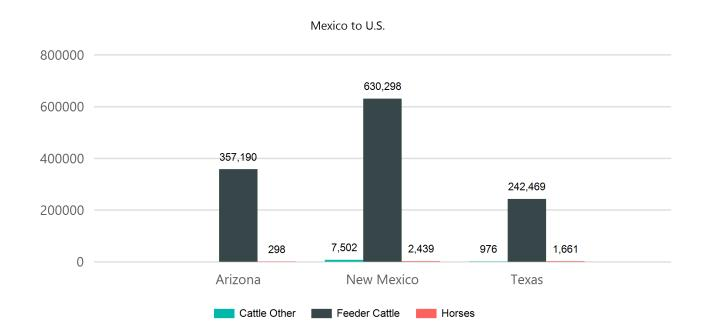


Agricultural Marketing Service Livestock, Poultry, and Grain Market News

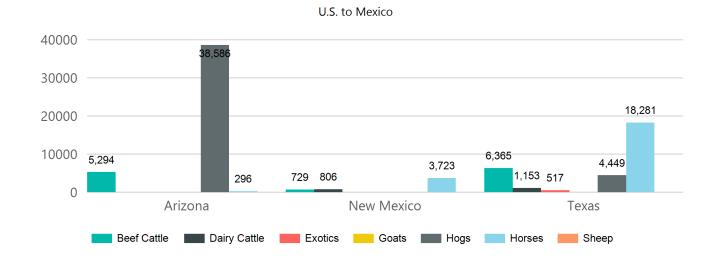
Thu Jan 9, 2025

Email us with accessibility issues with this report.

Imports - Current Year to Date



Exports - Current Year to Date



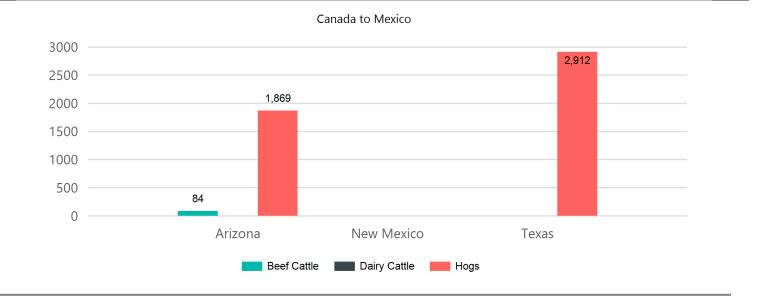
Source:



Agricultural Marketing Service Livestock, Poultry, and Grain Market News

Email us with accessibility issues with this report.

Thu Jan 9, 2025



Source: