

Feeding Laramie Valley Community Gardens
Guidebook & Forms





Table of Contents

Introduction	4
Feeding Laramie Valley Information	5
Gardens	6
FLV Building Plot Map	7
KPCG Parking Map	8
KPCG Plot Map	9
KPCG Garden Features	10
Suggested Garden Guidelines	12
Plot Steward Agreement	14
Forms	
Plot Stewardship Agreement Form	17
Liability Waiver	
Contact Information	19



Introduction

Thank you for your interest in being a plot steward for our community gardens.

Our gardens are designed to not only serve garden plot stewards, but to provide an attractive, inspirational and educational resource for all visitors and Albany County residents.

Once you have applied to steward or volunteer at either the FLV Building Community Garden or Kiwanis Park Community Garden and been assigned a garden plot or work area, there are terms and guidelines you will be expected to honor in order to ensure safety, enjoyment and success for everyone involved. We encourage all gardeners to use organic practices in the preparation, planting, and care of their gardens. A list of suggested, permitted, and excluded plants and practices will be provided to each garden plot steward.

Feeding Laramie Valley is committed to accessibility and diversity. We especially encourage individuals who are not familiar with personal gardening to become involved as garden plot stewards and invite you to be in touch with the coordinators for any assistance or guidance you might need. If you like, we can match you up with a volunteer gardening mentor. We also want to hear about any problems you encounter, and to learn of ideas you have that might help us improve the community garden overall.

In order to participate in our Community Garden Program, please read this guidebook, sign the agreement form and liability waiver, and send these forms back to the Feeding Laramie Valley's Community Garden Coordinator Katie Case.

All of us working to help nourish our little part of the world, look forward to growing with you!

Managed by Feeding Laramie Valley, Kiwanis Park community garden is a cooperative effort between Feeding Laramie Valley, the City of Laramie and Laramie Parks and Recreation, with key funding support from an AARP Challenge Grant, Prevention Management Organization of Wyoming, USDA-NIFA Community Food Project Grant, and community donors to Feeding Laramie Valley.

















Feeding Laramie Valley Information



307.223.4399



communitygardens@feedinglaramievalley.org



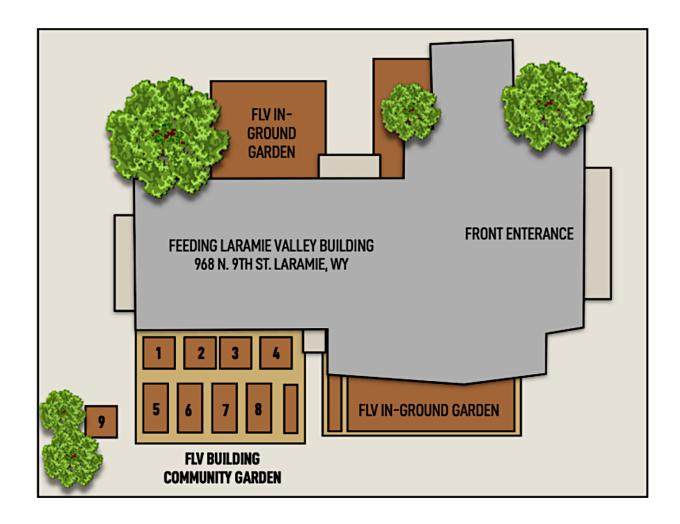
968 N. 9th St. Laramie, WY 82072



FLV Building Plot Map

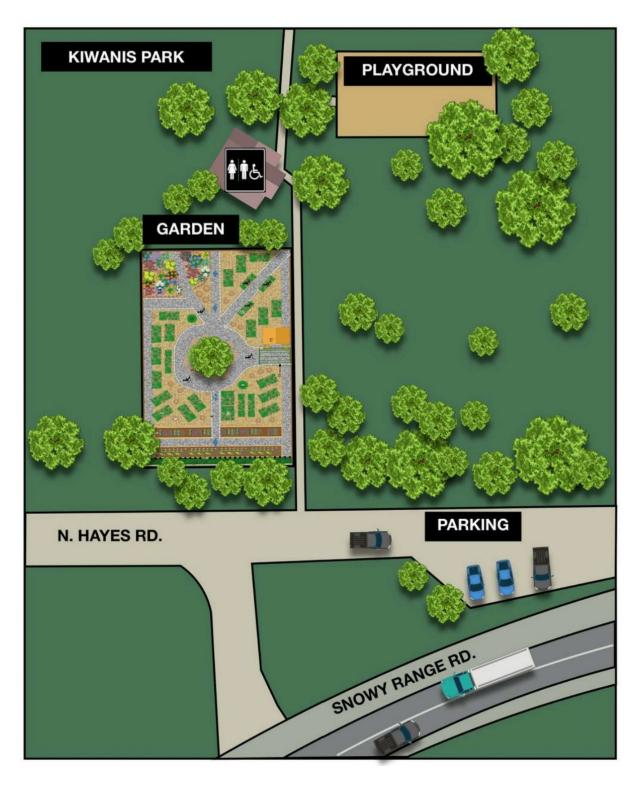


Feeding Laramie Valley has been working with community members like you, to bring fresh healthy food to Albany County since 2009.



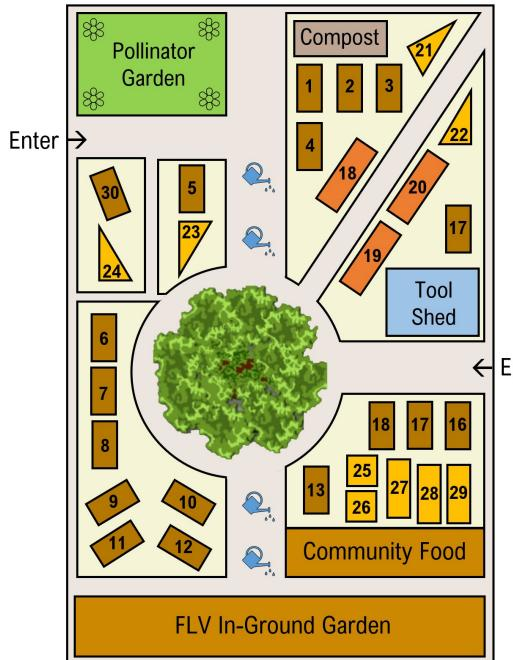
KPCG Parking Map





KPCG Plot Map





Tool Shed:

The code for the tool shed is sent out at the beginning of growing season. It contains extra liability waivers for when you have guests attending to your garden and some community tools.

Enter

Community Food and FLV In-Ground Gardens:

These In-Ground gardens and planted and maintained by FLV staff. Community Food is for the public to harvest and the FLV Garden is used for our Shares Program.

KPCG Garden Features



Plot Numbers

All garden plots are numbered for our plot steward's convenience.





Pollinator Garden

Kiwanis Park includes a pollinator garden to attract our local pollinators and is complete with a walkway.





Kiwanis Park Community Garden

Pollinator Garden


What is a Pollinator Garden?

A pollinator garden is made up of native and non-native plants chosen to attract and provide habitat for our **Very Important Pollinators.**



Who are our VIPs?

Our <u>V</u>ery <u>I</u>mportant <u>P</u>ollinators are bugs and animals who help pollinate a variety of plants by transferring pollen from plant to plant, which help the surrounding ecosystem thrive. Without them, most plants could not produce seeds and fruit.





Why are they Important?

uith nectar and pollen

Over 1/3 of all the world's food crops and 90% of all the worlds flowering plants depend on pollinators.



Suggested Garden Guidelines

Organic Practices

Though you are not required to practice organic methods in the garden, we strongly encourage you to do so, and will be happy to connect you with one of our gardening mentors if you have questions. At the very least, we recommend you try to minimize your use of chemicals since there are others in the garden who are using organic methods. Here are some recommendations:





Weed Control

Pull them by hand or remove with a hoe.

Apply mulch around your plants to limit weed-seed germination.

Try using: compost, newspaper, straw, grass clippings, leaves.

Pest Control

Repel them by planting marigolds or basil in your garden.

Wash aphids off with water.

Attract beneficial insects: Plant dill, fennel, buckwheat, or clover in garden borders

If you need chemical controls, try: Insecticidal oils, Insecticidal soap, Neem Pyrethrins.

What not to plant

Some plants can escape your control and invade your neighbors' plots.

Please do not plant the following plants in the community garden: Yarrow, Hollyhocks, Cornflower/Bachelor's Buttons, Flax.





Water Conservation

Overhead sprinkling is an inefficient way to deliver water to plant roots. The key is delivering water to plant's roots. Better options include watering by hand at each plant, watering less frequently, but watering deeply (i.e. for a longer time), or soaking the root zone of the plants rather than the whole garden. Use mulch to help hold moisture in soil (this also helps reduce weeds)!



Compost Bin (KPCG)

We have provided the garden with a brand-new compost bin system, which is labeled with instructions for its use. Please follow those instructions and contact us if you have any questions.

Sticks & Stones (KPCG)

While gardening, you'll probably find rocks and sticks. Please place in the "Sticks & Stones" bin near the compost. We'll use them in the Kid's Garden, or feel free to use them yourself.



Soil Fertility

We have incorporated composted manure into the topsoil in the garden. As you amend the soil in your plot consider the following organic options:

- Compost
- Manure (fabulous llama manure has been used to fertilize our raised beds but you can also contact us to request more; any other manures must be aged by at least two years)
- Cover crops
- Legumes (peas, alfalfa, sainfoin, clover, vetch)
- Buckwheat
- Grasses (oats, rye, ryegrass)
- Add organic matter

Plot Steward Agreement



What is a plot steward?

A plot steward assumes responsibility for one large, medium, or small raised bed. Plot stewards are responsible for the food production, harvest, and maintenance of the raised bed they reserve.

As a plot steward in the Feeding Laramie Valley Building Community Garden, I agree to the following terms:

- 1. I acknowledge a sliding-scale annual plot fee is requested of \$20.00 for each large raised bed, \$15.00 for each medium raised bed, \$10.00 for each small raised bed. All donations are used to help cover general garden maintenance expenses. No one is denied access to a community garden plot because of an inability to pay please let the garden coordinator know if you need for us to waive your fee.
- 2. I understand that my donation is not refundable if I abandon my plot.
- 3. I will sign and return the following documents to the Garden Coordinator (either online, by mail or in person) before beginning any work on my garden plot, and return a signed liability waiver <u>for each individual person who works on my garden plot</u> with or for me: a) Feeding Laramie Valley Community Garden Plot Stewardship Agreement Form. b) Feeding Laramie Valley Community Garden Liability Waiver.
- 4. I will provide and be responsible for my own seeds, seedlings, and gardening tools. I understand that hoses will be provided by the Community Garden, and that I am expected to use them as directed and return them to their storage location immediately after use. If I need assistance in obtaining tools, seeds, or seedlings, I will contact the garden coordinator.
- 5. The city of Laramie is providing non-potable water for irrigation of seasonal plant materials. I understand that this water is acceptable for irrigation but should not be used as drinking water.
- 6. VERY IMPORTANT. I agree to follow water conservation practices, watering only while I, or a helper with my plot, is personally and immediately in attendance. I understand that sprinklers and drip irrigation systems of any kind are prohibited in FLV community garden plots. I will be certain that any hoses running to/from my plot are rewound and disconnected when I leave the gardens.

- 7. I understand that I am responsible for planning, planting, harvesting and all other phases of gardening, including weeding.
- 8. I agree to work cooperatively with the coordinator, staff, and other plot stewards for a successful garden.
- 9. I will keep my current address, phone number and email with the community Garden Coordinator.
- 10. I will notify the coordinator by phone or email immediately if I must abandon my plot during the growing season, regardless of the reason. I understand the coordinator will reassign or clean out the plot as they see fit, and that I am not permitted to transfer or sell my assigned plot to another person.
- 11. If I am unable to care for my plot for a time because of illness or vacation, I will ask a fellow gardener or the coordinator for help with watering, weeding, and harvesting.
- 12. I agree to maintain my plot and the surrounding common areas by keeping it watered, neat, weed-free, and pest-free as much as is reasonably possible.
- 13. If my plot is overgrown with weeds, I understand that I will receive a warning. After two weeks of no action, my plot may be cleared out and/or reassigned.
- 14. I will notify the coordinator if I see or have any problems with the Feeding Laramie Valley Community Garden or KPCG Community Garden.
- 15. I will not grow plants that are illegal or invasive, and will do my best to follow the organic practices and suggestions given to me by the FLV Staff and Garden Coordinator, including all pest control and other standards it recommends.
- 16. I will keep my plot clear of all waste materials including, but not limited to, weeds, dead plants and decaying fruits and vegetables. I understand that all waste must be removed from the garden area, and that compost bins for community garden participants are provided with instructions for proper use.
- 17. I will keep courtesy and aesthetics in mind (including the avoidance of making shade that will cover other plots) in the design and care of my garden.
- 18. I understand that with the exception of certified service animals, no pets are allowed within the gardens. Certified service animals must wear an official service dog vest, remain on leash and under my direct control at all times.
- 19. I will notify the coordinator of any disabilities I have that require accommodation, use of the raised garden beds on casters, or other considerations.
- 20. I agree to the noncommercial use of the bounty my garden and labors provide (i.e. I will not sell anything produced in the community gardens).
- 21. I understand that as a community garden participant, I have the right to equal opportunity and non-discrimination.

Forms

Attached on the following pages are the signature page of the: Feeding Laramie Valley Community Garden Stewardship Agreement Form and the Feeding Laramie Valley Community Garden Liability Waiver.

Feeding Laramie Valley must have a signed signature page of both documents for the plot steward in hand before you or anyone with you begins any work on your garden plot.

These can be emailed to communitygardens@feedinglaramievalley.org, mailed to P.O. Box 536 Laramie, WY 82073, or dropped off at the Feeding Laramie Valley Building, 968 N 9th St. Laramie WY 82072. Please note, mail is not received at our building and must go through the P.O. Box.



Plot Stewardship Agreement Form

I have read, understood, and agree to abide by the Feeding Laramie Valley Community Gardens guidelines.
Printed Name:
Mailing Address:
Email Address:
Personal Phone:
Work Phone:
*Please circle your preferred method of contact.
Signature:
Date:

THIS AGREEMENT IS FOR THE DESIGNATED PLOT STEWARD ONLY.

IN ADDITION, <u>SUBMIT A SIGNED FEEDING LARAMIE VALLEY COMMUNITY GARDEN LIABILITY WAIVER</u> FOR EVERY PERSON WHO WILL WORK ON YOUR PLOT OR IN THE GARDENS. CONTACT US FOR MORE INFORMATION OR MORE COPIES OF THE LIABILITY WAIVER.

Liability Waiver

We hope your gardening experience is safe and rewarding, but accidents can happen. The following waiver must be signed by <u>all</u> gardeners and volunteers – regardless of gardening frequency – to protect Action Resources International, Feeding Laramie Valley, the City of Laramie, and their partners from liability.

community garden I, for myself, n covenant not to sue Action Resou volunteers and agents from liabilit death), and property loss arising f Community Garden and/or the Kix I also agree to indemnify and hold Laramie Valley, or the City of Lara actions, suits, procedures, costs, involvement in the Feeding Laram incurred (Initials). Sever assumption of risks agreement is	ny heirs, personal representatives of rees International, Feeding Laramie by from any and all claims resulting from, but not limited to, participation wanis Park Community Garden. (Initial Action Resources International, the same and its employees, volunteers expenses, damages and liabilities, nie Valley Building Community Gardrability: The undersigned further exintended to be as broad and inclus of is held invalid, it is agreed that the	in any Feeding Laramie Valley-sponsored or assigns, do hereby release, waive, discharge, and Valley, or the City of Laramie; their employees, in personal injury, accidents or illnesses (including n in the Feeding Laramie Valley Building itials). Indemnification and Hold Harmles are legal entity for Feeding Laramie Valley, Feeding and agents harmless from any and all claims, including attorney's fees brought as a result of my den and to reimburse them for any such expenses pressly agrees that the foregoing waiver and sive as is permitted by the law of the State of the balance shall, notwithstanding, continue in full	ng ss:
Photo Release: Select Option A. <u>o.</u>	,		
Option A. I authorize Feeding Lara	amie Valley to use my or my child's	s photo in any manner Feeding Laramie Valley hibition or editorial use (Initials).	
Valley Community Garden desires Acknowledgment of Understandin am giving up substantial rights, in	s, for advertising, display, audio-vis g: I have read this waiver of liability cluding my right to sue. I acknowle	child's photo in any manner Feeding Laramie aual, exhibition or editorial use (Initials). Gray, fully understand its terms, and understand that I edge that I am signing the agreement freely and itional release of all liability to the greatest extent	
Print Name	Signature	 Date	
such, I am authorized to enter into terms of this agreement. I underst and covenant not to sue Action Re and its employees, volunteers and	o this agreement. I agree that my matand that my signature here reflects esources International, the legal end agents from liability from any and	al guardian of the above-named minor child and, a ninor child and I are bound by and subject to the my agreement to hereby release, waive, discharge tity of Feeding Laramie Valley, or the City of Laram all claims resulting in personal injury, accidents o mited to, participation in the Feeding Laramie Valle	e, nie or
Print Name	Signature	Date	

Contact Information

Need extra assistance? Stop by our FLV Office!

978 N 9th Street Laramie, WY 82072

307.223.4399

communitygardens@feedinglaramievalley.org

Program Coordinator



Food Production Coordinator



Candace Teems
candace@feedinglaramievalley.org



Taylor Stewart taylor@feedinglaramievalley.org



Reece Owens
reece@feedinglaramievalley.org


Feeding Laramie Valley CEO

Gayle Woodsum
307.223.4399
gayle@feedinglaramievalley.org

Parks Manager

Scott Hunter
307.721.5257
shunter@cityoflaramie.org







978 N. 9th St. Laramie, WY 82072 feedinglaramievalley.org Designed by Feeding Laramie Valley Summer Associate Lucy Bennett.